

Table of Contents

General Conference Information

Housing	4
Special Events	
Featured Speakers	
Washington State Convention Center Floor Plans	
The Conference Center	
Grand Hyatt Floor Plans	
Sheraton Seattle Floor Plans	27

What You Need to Know

EXPO 2015 Floor Plan	
Who's Who at EXPO 2015	
Career Service	
Technical Sessions at a Glance	
JSM 2015 Program Committee	

General Program

Friday, August 7	
Saturday, August 8	
Sunday, August 9	
Monday, August 10	
Tuesday, August 11	
Wednesday, August 12	
Thursday, August 13	
<i>,</i> ,	

Indexes

Index of JSM Participants and CE Instructors	
Index of Advertisers	304



NEED TO KNOW

Convention Housing

Sheraton Seattle Hotel (HQ)	(206) 621-9000
Grand Hyatt Seattle	(206) 774-1234
Hyatt at Olive 8	(206) 695-1234
Homewood Suites Seattle	(206) 682-8282
Motif Seattle	(206) 971-8000
Hilton Seattle	(206) 624-0500
Crowne Plaza Hotel Seattle	(206) 464-1980
Fairmont Olympic Hotel	(206) 621-1700
Renaissance Seattle Hotel	(206) 583-0300
Seattle University (Economy Housing)	(206) 296-5620
W Hotel Seattle	(206) 264-6000
Warwick Hotel	(206) 443-4300

Policies

ELECTRONIC DEVICES

All cell phones and other electronic devices should be silenced before attending any session or meeting.

SMOKING

Smoking is not permitted at any JSM function, unless the event is held outside.

VIDEOTAPING

Using video equipment during any JSM session or event is prohibited.

RECYCLING

Please use the paper, plastic, and aluminum trash containers located throughout the Washington State Convention Center.

Also, participating in the towel and linen programs at area hotels makes a significant difference in the amount of energy and water used.

Finally, place JSM badges and badge holders in one of the designated bins in the registration area when leaving.



JSM App 🔺

Download the official JSM 2015 app! Get lastminute updates, create your own schedule, play the JSM Challenge for prizes, and more. Available on Google Play and the App Store; free.

WiFi

COMPLIMENTARY WIFI AT THE WASHINGTON STATE CONVENTION CENTER Network: JSM2015

No password needed

COMPLIMENTARY WIFI AT THE SHERATON SEATTLE HOTEL

Network: Sheraton-Seattle-Meeting-Room Password: JSM2015

Emergency Telephone Messages

In case of emergency, messages may be left during registration hours by calling (206) 219-4503. Messages will be posted at the Cyber Center, located in the registration area.

Assistance for Those with Disabilities

Please contact a staff member at the Help Desk in the registration area of the Washington State Convention Center if you have a disability that may impede your participation.

Child Care

KiddieCorp is the official child care provider for JSM 2015. Arrangements should have been made in advance. Please contact KiddieCorp at (858) 455-1718 or *info@ kiddiecorp.com* with any questions or to check possible availability.

JSM Proceedings

Eligibility guidelines and author instructions for JSM 2015 presenters are available at *www.amstat.org/meetings/jsm/2015/ proceedings.cfm*. The submission site will open on August 27, 2015, and close on October 2, 2015.

JSM 2016

The 2016 Joint Statistical Meetings will be held in Chicago, Illinois, July 30 – August 4 at McCormick Place. Check out the details at Booth # 514 in the exhibit hall.

Membership

Information about the ASA, WNAR, IMS, SSC, ICSA, IISA, and KISS is available at the society booths in the registration area and exhibit hall. Each society provides a variety of publications and activities to anyone interested in applied and or theoretical statistics, and student membership is offered at substantially reduced rates.



NEED TO KNOW

Hours of Operation

REGISTRATION AND ASA MEMBERSHIP/ HELP DESK/PRESS DESK CC-ATRIUM LOBBY

JSM registration includes the Program Book; access to the exhibit hall; and admission to the Opening Mixer, Student Mixer (students only), and JSM Dance Party.

Saturday	7:30 a.m. – 6:00 p.m.
Sunday	7:30 a.m. – 8:30 p.m.
Monday	7:30 a.m. – 6:00 p.m.
Tuesday – Wednesday	7:30 a.m. – 4:30 p.m.
Thursday	7:30 a.m. – 10:30 a.m.

SATELLITE REGISTRATION S-SECOND FLOOR

Saturday	7:30 a.m. – 6:00 p.m.
Sunday	7:30 a.m. – 1:30 p.m.

SPEAKER MANAGEMENT ROOM CC-604

Speakers are required to check in four hours prior to their presentations to upload their materials to the speaker management system or confirm their materials were uploaded correctly. Session chairs also should check in to confirm all speakers have uploaded their materials.

Saturday	12:00 p.m. – 6:00 p.m.
Sunday	9:00 a.m. – 7:00 p.m.
Monday – Wednesday	7:00 a.m. – 6:00 p.m.
Thursday	7:00 a.m. – 10:30 a.m.

CAREER SERVICE CC-HALL 4A

Saturday	9:00 a.m. – 5:00 p.m. (job posting and résumé submission only)
Sunday	1:00 p.m. – 6:00 p.m.
Monday – Tuesday	8:00 a.m. – 5:30 p.m.
Wednesday	8:00 a.m. – 2:30 p.m. (onsite registration closes at noon)

EXPO 2015 CC-HALL 4B

Visit publishers, software companies, and recruiters. See state-of-the-art products designed for the statistical community.

Sunday	1:00 p.m. – 6:00 p.m.
Monday – Tuesday	9:00 a.m. – 5:30 p.m.
Wednesday	9:00 a.m. – 2:30 p.m.

CYBER CENTER CC- ATRIUM LOBBY

There are 15 terminals with Internet access available for your emailing needs, as well as three printers.

Saturday	7:30 a.m. – 6:00 p.m.
Sunday	7:30 a.m. – 10:30 p.m.
Monday – Tuesday	7:30 a.m. – 10:00 p.m.
Wednesday	7:30 a.m. – 6:00 p.m.
Thursday	7:30 a.m. – 10:30 a.m.

ASA MARKETPLACE (INSIDE EXPO 2015) CC-HALL 4B

The ASA Marketplace is your store for the official JSM 2015 T-shirt and other JSM and ASA souvenirs.

Sunday	1:00 p.m. – 6:00 p.m., 8:30 p.m. – 10:30 p.m.
Monday – Tuesday	9:00 a.m. – 5:30 p.m.
Wednesday	9:00 a.m. – 2:30 p.m.

SEATTLE RESTAURANT & TOURISM INFORMATION CENTER CC-UPPER PIKE STREET LOBBY

Operated by Visit Seattle, this center provides extensive information and referrals for restaurants and sightseeing. Stop by the desk and pick up current maps and travel information.

Sunday	9:00 a.m. – 5:00 p.m.
Monday – Wednesday	9:00 a.m. – 6:00 p.m.

Meetings Conduct Policy

As a professional society, the American Statistical Association (ASA) is committed to providing an atmosphere that encourages the free expression and exchange of ideas. Consistent with this commitment, it is the policy of the ASA that all participants in ASA activities will enjoy a welcoming environment free from unlawful discrimination, harassment, and retaliation. All participants in ASA activities also agree to comply with all rules and conditions of the activities, which are subject to change without notice.

Please read the complete Conduct Policy before attending: www.amstat. org/meetings/jsm/2015/ registration.cfm.

Questions?

New to JSM? Find a JSM docent to help you learn the ropes. JSM docents are experienced JSM attendees wearing purple ribbons on their badges who can help you make the most of your experience.



Spotlight Seattle

Spotlight Seattle is an exciting new addition to the JSM EXPO! With a variety of events throughout the week, we give you a little taste of the city in case you are too busy to get away from the convention center.



Sunday, August 9

1:00 P.M. – SPOTLIGHT SEATTLE KICK-OFF

Find out what this new area is all about. Bring a pen and be prepared to make it known you were at JSM 2015!

3:30 P.M. – TASTE OF THE MARKET

Get a taste of what is available at the Pike Place market with light samples (while supplies last).

Monday, August 10

9:00 A.M. – SEATTLE INSIDER TIPS

Whether you are here for the first time or have explored Seattle before, find out what Seattle has to offer and enter to win cool prizes, too!

10:00 A.M. – JSM COFFEE HOUSE Sponsored by SANOFI

Refresh with a cup of coffee or tea and take this chance to tag the wall!


11:00 A.M. - 3:00 P.M. -JSM PHOTO BOOTH

Stop by and create memories with your friends with fun stats and Seattle props!

1:30 P.M. – POPCORN BREAK Sponsored by **XLSTAT**

3:30 P.M. – NORTHWEST MICROBREW TASTING BAR Sponsored by Capital One

Taste local microbrews (while supplies last).



Tuesday, August 11

10:00 A.M. – JSM COFFEE HOUSE

Grab a cup of coffee and take a break with some live local Seattle entertainment. Also check out information about area nightspots and live music venues.

1:30 P.M. – POPCORN BREAK Sponsored by **XLSTAT**

3:30 P.M. – NORTHWEST WINE TASTING BAR

Don't miss this chance to taste local wines (while supplies last).





Wednesday, August 12 10:00 A.M. – JSM COFFEE HOUSE

1:30 P.M. – POPCORN BREAK Sponsored by **XLSTAT**



NEED TO KNOW

Special Events

First-Time Attendee Orientation & Reception Sunday, August 9, 12:30 p.m. – 2:00 p.m. CC-6A

Join fellow first-timers at this orientation reception and learn how to become involved at JSM. Hear about the benefits of membership and get tips about the conference.

Opening Mixer,

Sponsored by Fred Hutch & Westat

Sunday, August 9, 8:30 p.m. - 10:30 p.m. CC-Hall 4B

All conference attendees are encouraged to come together for the kick-off social event of JSM.

JSM Student Mixer, Sponsored by Monsanto

Monday, August 10, 6:00 p.m. – 8:00 p.m. S-Metropolitan A

The Student Mixer provides an opportunity for students to join their contemporaries for a fun-filled time.

ASA Longtime Member Reception (by invitation only), Sponsored by RTI International & Westat


Monday, August 10, 6:30 p.m. – 7:30 p.m. S-Metropolitan B

This annual reception is held to honor ASA members who have shown dedication to the association for 35 years or more.

JSM Dance Party

Tuesday, August 11, 9:30 p.m. – 12:00 a.m. S-Metropolitan

A fun highlight of JSM, the dance party is held after the ASA Presidential Address and Founders & Fellows Recognition. There are snacks, a cash bar, and a live band.



Late-Breaking Sessions

SESSION 147

Late-Breaking Session I: The VA Secretary Bans a Statistics Book

Monday, August 10 10:30 a.m. – 12:20 p.m. CC-Ballroom 6E

SESSION 462

Late-Breaking Session II: Meeting the Challenges of a Pandemic: The Statistical Aspects of Dealing with Ebola

Wednesday, August 12 8:30 a.m. – 10:20 p.m. CC-Ballroom 6E

Introductory Overview Lectures

SESSION 46

Personalized Medicine Sunday, August 9 4:00 p.m. – 5:50 p.m. CC-4C2

SESSION 102

New Perspectives in Spatial and Spatio-Temporal Data Analysis

Monday, August 10 8:30 a.m. – 10:20 a.m. CC-Ballroom 6E

SESSION 282

Statistical Issues in Computational Neuroscience

Tuesday, August 11 8:30 a.m. – 10:20 a.m. CC-Ballroom 6E

SESSION 461

Recent Advances in Machine Learning and Data Mining

Wednesday, August 12 8:30 a.m. – 10:20 a.m. CC-4C2

#**JSM2015**

Join the Joint Statistical Meetings conversation by using #JSM2015 on social media. Also follow the official ASA social media accounts for news, pictures, or last-minute updates.





www.facebook. www.twitter.com/ com/AmstatNews AmstatNews

www.instagram .com/AmstatNews

JSM Challenge

Participate in our firstever JSM Challenge via the JSM 2015 app! Earn points for each question and task you complete!

The challenge runs from Saturday through Thursday. Prizes will be



awarded to the top five participants on the leaderboard within the JSM app as of noon on Thursday.

Prizes include:

- Noise-cancelling headphones
- Fitbit Flex
- 🔳 Roku 3
- Jambox Bluetooth Speaker
- Apple iPad Air 2

Don't miss out on the opportunity to have fun and win one of these great prizes!

Download the JSM App on **Google Play** or the **App Store**.

Speakers!

NEED TO UPLOAD YOUR PRESENTATION?

At least 30 minutes prior to your session, find a speaker management kiosk or visit the Speaker Management Room **CC-604** to upload your presentation.

Speaker Management Kiosks sponsored by:










ASA President's Invited Address

Monday, August 10, 4:00 p.m. CC-Ballroom 6ABC

The Role of Analysis in Supporting Strategic Decisions

Christine H. Fox, Johns Hopkins University Applied Physics Laboratory



ASA Presidential Address and Founders & Fellows Recognition Tuesday, August 11,

8:00 p.m. CC-Ballroom 6ABC

Statistics: Making Better Decisions David Morganstein, Westat



ASA Deming Lecture Tuesday, August 11, 4:00 p.m. CC-Ballroom 6ABC Reliability: The Other Dimension of Quality William Q. Meeker, Iowa State

University



COPSS Fisher Lecture Wednesday, August 12, 4:00 p.m. CC-Ballroom

6ABC R.A. Fisher and the Statistical ABCs Stephen Fienberg,

Carnegie Mellon University



IMS Presidential Address and Awards Ceremony

Monday, August 10, 8:00 p.m. CC-Ballroom 6E

Some Thoughts About the Relations Between Statistics and Probability Theory Erwin Bolthausen, University of Zurich



IMS Medallion Lecture I Sunday, August 9, 2:00 p.m. CC-4C2 Computational Tradeoffs in Statistical Estimation John Lafferty, The University of Chicago

Wald Lecture II

Wednesday, August 12, 10:30 a.m. CC-Ballroom 6E

Offline Data Analysis Methods and Learning Algorithms for Constructing Mobile Treatment Policies Susan A. Murphy, University of Michigan

Wald III

Thursday, August 13, 10:30 a.m. CC-4C2

Continual, Online Learning in Sequential Decision-Making Susan A. Murphy, University of Michigan

IMS Medallion Lecture II

Monday, August 10, 2:00 p.m. CC-Ballroom 6E

Causal Discovery with Confidence Using Invariance Principles Nicolai Meinshausen, ETH Zurich



IMS Medallion Lecture III

Tuesday, August 11, 2:00 p.m. CC-Ballroom 6F

Recent Developments in Machine Learning for Personalized Medicine Michael Kosorok, The University of North Carolina at Chapel Hill



IMS Medallion Lecture IV Wednesday, August

12, 2:00 p.m. CC-Ballroom 6E

Spectral Clustering, with Applications in Gene Microarrays and Social Networks Jiashun Jin, Carnegie Mellon University




Le Cam Lecture Monday, August 10, 10:30 a.m. CC-4C3

Maximum Likelihood in Modern Times: The Ugly, the Bad, and the Good Jon Wellner, University of Washington



Wald Lecture I Tuesday, August 11, 4:00 p.m. CC-Ballroom 6E

Sequential Decision-Making and Personalized Treatment: The Future Is Now! Susan A. Murphy, University of Michigan



EXHIBITOR CHECK-IN





AAAS Science & Technology Policy Fellowships		
a truly better clinical trial experience. For more than 20 years, Advance		Advanced Clinical is a global clinical outsourcing organization built around delivering a truly better clinical trial experience. For more than 20 years, Advanced Clinical has been providing global full-service CRO, FSP, and strategic staffing solutions.
		The American Institutes for Research (AIR) is a leading behavioral and social science research organization. We pride ourselves in conducting high-impact, high-stakes projects for significant federal, state, and private organizations.
American Mathematical Society	415	The American Mathematical Society fulfills its mission through programs and services that promote research and scholarship in the mathematical sciences, strengthen mathematics education, and foster awareness of and appreciation for mathematics.
		Come visit the ASA exhibit booth! Participate in our JSM Challenge and be entered to win daily prizes. Make sure to visit every day to see what we have to offer! Learn what the American Statistical Association is all about.
wide GAUSS user community. From physics to finance, Ap		Aptech Systems is a supportive team of experts dedicated to the success of the world- wide GAUSS user community. From physics to finance, Aptech is committed to helping people achieve their goals by offering flexible products and applications.
Axio Research, LLC306At Axio, we focus on delivering timely and thoughtful analysis to help clier scientific questions confidently and efficiently.		At Axio, we focus on delivering timely and thoughtful analysis to help clients address scientific questions confidently and efficiently.
		Berry Consultants is a statistical consulting company specializing in the Bayesian ap- proach that is radically changing the way research is done throughout the medical industry in both device and drug development.
Analysis (BEA) cies, recognized throughout the United States and around the v		The Bureau of Economic Analysis (BEA) is one of the world's leading statistical agen- cies, recognized throughout the United States and around the world as a key source for the best and most comprehensive economic statistics available.
		The Bureau of Labor Statistics is the federal government's principal fact-finding agency in the field of labor economics and statistics. Visit our booth for free informa- tion and a demo of our data query tools.
CRC Press/Taylor & Francis Group	105, 107, 109, 204, 206	Chapman & Hall/CRC - Taylor & Francis Group is a premier books and journals pub- lisher, as well as a publishing partner with the ASA for its journals. Stop by our booth to browse our newest books at a discount of up to 50% or to pick up a journal sample.
California University of Pennsylvania	125	



427 with the highest standards of scholarship		Cambridge's publishing in books and journals combines state-of-the-art content with the highest standards of scholarship, writing, and production. Visit our stand to browse new titles, available at a 20% discount, and to pick up sample issues of our journals.
		Cengage Learning is a leading educational content, software, and services company for the K-12, higher education, professional, and library markets with operations in more than 20 countries around the world.
Cytel, Inc.	431, 530	Cytel is shaping the future of drug development. Best known for our pioneering work in adaptive clinical trials, we leverage our statistical expertise toward cutting-edge trial design and implementation software.
Deloitte Consulting, LLP	423	Deloitte analytics creates value for clients by helping them transform data and make power-informed decisions. Spanning Deloitte's portfolio of businesses, our analytics professionals work with organizations to help identify and address their requirements.
Elsevier BV	226	Elsevier publishes world-class statistics content, from journals and books to online solutions. Visit booth #226 to discover our latest issues, pick up giveaways, and more!
		Fred Hutchinson, home of three Nobel laureates, is an independent, nonprofit re- search institution dedicated to the development and advancement of biomedical research to eliminate cancer and other potentially fatal diseases.
statistical analysis, optimization, and simulation/risk analysis		Frontline Systems (Solver.com) is democratizing analytics through our free tools for statistical analysis, optimization, and simulation/risk analysis in Excel Online and Google Sheets; our powerful XLMiner data mining; text mining; and predictive analytics.
GCE Solutions, Inc.	210	GCE Solutions is a global service provider specializing in "clinical services." Since 2006, we have been proud to serve pharma in diverse therapeutic areas and different aspects of clinical trials. Key services: biostatistics, SAS programming, data management
biostatistics, statistical programmi		GenPro is a CRO with a mission to provide the highest-quality services in areas of biostatistics, statistical programming, medical writing, and regulatory submissions to clients in pharmaceutical, biotechnology, and medical device industries.
Gilead Sciences	520	Gilead is a science-driven organization with a focus on providing therapies that con- tinually improve the quality of life for patients who have unmet medical needs.
offering a complete portfolio of staffing solutions, including perma		Green Key Resources is one of the fastest-growing professional recruitment firms offering a complete portfolio of staffing solutions, including permanent placement, temporary and contract staffing, executive search, and payroll services.
Hawkes Learning provides the best learning tools to help student		With more than 30 years of experience specializing in mathematics courseware, Hawkes Learning provides the best learning tools to help students succeed. Hawkes' unique approach to mastery learning motivates students and promotes grade im- provement.



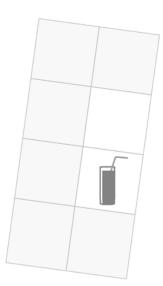


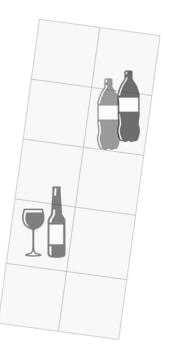
IBM	212, 214	IBM SPSS predictive analytics software is a recognized leader in helping organizations predict what will happen next to drive better business outcomes. IBM SPSS Predictive Analytics Solutions enable organizations to align structured and unstructured data.	
Institute of Mathematical Statistics (IMS)	511	The Institute of Mathematical Statistics (IMS) is a nonprofit scholarly society. The purpose of the IMS is to foster the development and dissemination of the theory and applications of statistics and probability.	
JMP Software from SAS	404, 406, 408	JMP® statistical discovery software from SAS is the tool of choice for scientists, engi- neers, and other data explorers worldwide. JMP links dynamic data visualization with powerful statistics, in memory and on the desktop.	
JSM 2016	514	From the towering skyscrapers of the Loop to the city's colorful mosaic of unique neigh- borhoods, Chicago buzzes with energy and excitement. While attending JSM 2016, you will find world-class dining, shopping, entertainment, and hotels.	
Liberty Mutual Insurance	534	At Liberty Mutual Insurance, doing the right thing is essential to all we do. A talented and diverse workforce has helped us become a global property and casualty insurance leader.	
Marketplace	508, 510, 512	Make sure to stop by the JSM EXPO to visit the onsite ASA Store. Don't miss your chance to grab a statistical T-shirt or souvenir! We also offer children's clothing and onesies for even the youngest of statisticians.	
MathWorks 537			
		The University of Michigan Program in Survey Methodology seeks to train future gen- erations of survey methodologists. The program offers doctorate and master of science degrees and a certificate through the University of Michigan.	
Minitab	Minitab311,Minitab® is the leading software for statistics education, used at more than 4,0313leges and universities worldwide. Its user-friendly design helps students learn concepts.		
North Carolina State Univer- sity Department of Statistics	112	North Carolina State University's Department of Statistics is committed to providing outstanding training both on campus and worldwide. We offer traditional statistics doctorate, master's, and undergraduate degrees.	
NCSS, Inc.	305, 307	NCSS is showing new versions of our statistical software and PASS, our power analysis and sample size software. PASS is recognized the world over as the leader in sample size software, since it offers calculations for more than 650 statistical tests.	
National Science Foundation	Idation 110 The National Science Foundation Division of Mathematical Sciences (DMS) support innovative research in all areas of the mathematical and statistical sciences. Most a support individuals or small groups of investigators working with students and po docs.		
National Security Agency	524, 526	The National Security Agency/Central Security Service (NSA/CSS) leads the U.S. govern- ment in cryptology that encompasses both signals intelligence (SIGINT) and informa- tion assurance (IA) products and services and enables computer network operations (CNO).	

New this year! The JSM OPENING MIXER will take place in the EXPO!

Calling all attendees!! The kick-off event of JSM is Sunday at 8:30 in the EXPO! Preview the EXPO and all-new SPOTLIGHT Seattle while mingling with other attendees and exhibitors.









Special thanks to Westat for their support of this event



Oxford University Press	124	Oxford University Press is the publisher of some of the most respected and prestigious books and journals in the world. They include Bayesian Theory and Applications and Analysis of Longitudinal Data.
Penfield Search Partners	535	We are a seasoned team of specialists with knowledge of the influencers, thought lead- ers, and decision-makers in the industry. Our strength is our niche expertise in biostatis- tics, statistical programming, health economics, market access, and outcomes research.
Penn State World Campus of The Pennsylvania State University	224	Penn State World Campus, backed by more than a century of distance education and 15+ years of outstanding online instruction, offers more than 100 programs, awarding degrees and transcripts identical to those earned by on-campus students.
Personify	536	Personify is an award-winning, global (20 countries/ 5 continents) recruitment solutions provider. We continue to make a splash in the statistics industry with our subject-matter experts and the analytics behind the recruiting process.
Piazza Technologies, Inc.	137	Piazza is a completely free, easy-to-use Q&A platform used by 30,000 professors and 700,000 students to eliminate redundant student email and increase course engage- ment. Students spend on average 3 hours per day on Piazza, which is used by 1,000 universities.
Project Euclid	114	Project Euclid is a not-for-profit online publishing service that provides access to jour- nals, monographs, and conference proceedings in the fields of theoretical and applied mathematics and statistics.
breaking qualitative and quantitative analysis programs such as QDA Miner,		Provalis Research is a world-leading developer of text analytics software with ground- breaking qualitative and quantitative analysis programs such as QDA Miner, an in- novative mixed-methods qualitative data analysis software, and WordStat, a powerful add-on.
Revolution Analytics	421	Revolution Analytics is the leading commercial provider of software and services based on open source R for statistical computing. The Revolution R product and services suite delivers high performance, productivity, and enterprise readiness.
Royal Statistical Society	234	The Royal Statistical Society was founded in 1834 and is one of the world's leading orga- nizations promoting the importance of statistics and data. The society is a professional body for all statisticians and data analysts, wherever they may live.
RStudio	435, 437	RStudio has a mission to provide the most widely used open source and enterprise- ready professional software for the R statistical computing environment. These tools will further the use of R in the field of data science.
SAS Institute EDU	411, 413	SAS Global Academic Program supports teaching and learning in education through workshops and the sharing of SAS' teaching materials. Works with institutions such as high schools, community colleges, colleges, and universities.
SAS Institute R&D	405, 407, 409	SAS will exhibit its analytical software for statistics, data mining, text analytics, econo- metrics, and statistical quality control. Please visit the SAS booth to learn more about recent and upcoming software, including SAS/STAT and SAS/ETS releases.
SAS Institute PUBS	410, 412	Information, Resources, and Opportunities



SIAM	515	The mission of SIAM's book program is to make relevant research accessible and to promote the interaction between applied mathematics and other disciplines such as statistics, engineering, science, and computing. Visit our booth for 20-30% discounts.		
STAT-HAWKERS	128 STAT-HAWKERS: Come and learn about a new concept introduced by five researce in survey sampling. Do not forget to ask for a desk copy of today's prestigious jou Model Assisted Statistics and Applications. Come and have fun with us.			
Salford Systems	419	Salford Systems is a pioneering, award-winning analytics software developer. Salford introduced the world to gradient boosting (TreeNet®), RandomForests®, CART® decist tree, and MARS® spline regression.		
Springer	218, 220	Visit the Springer booths to get further acquainted with an abundant selection of top- notch titles by award-winning authors. Plus, we have giveaways, contests, and more! Follow us on Twitter-@SpringerStats.		
StataCorp LP	308, 310, 312	Stata statistical software provides everything research professionals need for statistical analysis, data management, graphics, and statistical programming.		





Find a JSM docent to help you learn the ropes. JSM docents are experienced JSM attendees who can help you make the most of your experience.



Statistical Cociety	E12	The SSC's mission is to promote the development of statistical methodology and on
Statistical Society of Canada (SSC)	513	The SSC's mission is to promote the development of statistical methodology and en- courage the highest possible standards for statistical education and practice in Canada.
Statistics & Data Corp (SDC)	131	SDC is committed to providing experienced teams who will take ownership of your needs and are positively engaged in your projects. We deliver leading-edge statistical analysis and data management services to pharmaceutical, biotechnology, and medical device companies.
Statistics.com	309	The Institute for Statistics Education at Statistics.com is a pioneer and the leading pro- vider of online education in statistics with 100+ courses in introductory and advanced analytics and statistics, including certificate programs.
The Lotus Group, LLC	116	The Lotus Group is a recruiting firm that specializes in statistician, programming, and data management positions within the pharmaceutical industry. We pride ourselves in serving as a strong bridge between top-quality candidates and our solid company clients.
U.S. Census Bureau	433	The U.S. Census Bureau measures America's people, places, and economy. We produce economic and demographic statistics on business, industry, income, poverty, popula-tion, housing, transportation, and more.
USDA/NASS	119	USDA's National Agricultural Statistics Service (NASS) disseminates data on every facet of U.S. agriculture. The agency conducts hundreds of surveys and issues 400 reports an- nually. NASS also conducts the Census of Agriculture every five years.
Department of Biostatistics center of excellence for development and application of statistical methodol		The UW Department of Biostatistics is a recognized leader in the statistical sciences. It's a center of excellence for development and application of statistical methodology across the health sciences and has partnerships with Fred Hutchinson Cancer Research Center.
		Valesta Clinical Research Solutions is a proven industry leader in placing skilled clinical research professionals at all career levels in project-based, contract-to-hire, and direct-hire opportunities.
		Macmillan Higher Education publishes high-quality textbooks, including titles in intro- ductory statistics, business statistics, and statistics for life sciences. See a live demonstra- tion of homework platform LaunchPad.
Westat	304 Westat, an employee-owned corporation, has provided research services to feder state government agencies and private organizations since 1963.	
Wiley	Wiley521,Wiley publishes a vast array of leading text, journal, and digital content in stati523,publish more than 20 statistics journals and partner with leading societies. Visi525booth to browse our titles and discuss publishing with us.	
Wolfram Research	Tolfram Research 518 Wolfram has been defining the computational future for more than 25 years. A ators of Mathematica, WolframAlpha, and the Wolfram Language, we are the le developing technology and tools that inject sophisticated computation and kr	
XLSTAT	522	XLSTAT is a modular statistical software that uses MS Excel as its interface. User-friendly, intuitive, and boasting excellent customer service, XLSTAT software makes teachers' and students' lives easier.

FIFTH SEATTLE SYMPOSIUM IN BIOSTATISTICS: BIOMARKERS FOR DIAGNOSIS, PROGNOSIS, AND THERAPY GUIDANCE

Grand Hyatt, Seattle, Washington, USA November 21-24, 2015



UW Biostatistics presents the Fifth Seattle Symposium in Biostatistics: Biomarkers for Diagnosis, Prognosis, and Therapy Guidance. Short Courses will precede the Symposium on Saturday and Sunday, November 21-22.

SHORT COURSES: November 21-22 (Fees: \$675 Full Day; \$350 Half Day; \$975 for Two Full Days)

Saturday:	<i>High-Dimensional Statistical Learning</i> Instructors: Ali Shojaie and Daniela Witten
Sunday Track 1:	Basic Statistics of Biomarkers and Clinical Trials
Morning:	Statistical Evaluation of Biomarkers
	Instructor: Patrick Heagerty
Afternoon:	Addressing the Role of Biomarkers in Clinical Trials Design
	Instructors: Thomas Fleming, David DeMets, Lisa McShane
Sunday Track 2:	Technology of Omics Data
Morning:	Overview of Omics Data
-	Instructor: Bruce Weir
Afternoon:	Nuts and Bolts of Omics Data, and Reproducible Research"
	Instructor: Raphael Gottardo

SYMPOSIUM: November 23-24

(Fees: On or before 10/01/2015, \$325 Attendee, \$90 Student; After 10/01/2015, \$375 Attendee, \$105 Student)

Monday, November 23, Morning: Development/Discovery of Candidate Biomarkers

Charles Perou (keynote): Development and Validation of Genomic Biomarkers for the Clinic John Quackenbush: Can We Use Inferred Networks to Discover Biomarkers? Rob Tibshirani: Assessment of Internally Derived Predictors Using Selective Inference Holly Janes: Methods for Evaluating Biomarkers for Guiding Therapy Rafael Irizarry: Overcoming Bias, Systematic Error and Unwanted Variability in High Throughput Measurement Invited Panel: "What Makes a Discovery Study Compelling?" Panelists: Steve Friend, Frank Harrell, Dan Hayes, and Bruce Weir

Monday, November 23, Afternoon: Clinical Trials for Diagnosis, Prognosis, and Intervention David Parkinson (keynote): Challenges and Opportunities Rich Simon: Genomics Driven Clinical Trials Dan Hayes: Clinical Trials for Biomarkers in Breast Cancer Qi Xia: A Retrospective Look at Development of MetMAb with Companion Diagnostic

Tuesday, November 23, Morning: Related Issues: Regulatory Considerations, Responsible Parties, and Ethics

Lisa McShane (keynote): Best Practices to Promote Reproducibility and Ensure Integrity of Omics Research Gail Geller: Trust, Integrity and Ethics in Omics Thomas Fleming: Insights from IOM Omics and the Duke Experience Michael Pacanowski: Regulatory Considerations for Targeted Drug Development Elizabeth Daley: Public Perception and Use of Genomic Tests Invited Panel: "Responsible Parties." Panelists: Gil Omenn, Hank Greely, Wylie Burke, Jane Fridlyand, and Michael Pacanowski

More Symposium and Short Course information available online at: symposium.biostat.washington.edu





Join us for the 2015 JSM Career Service, located in Hall 4A of the convention center. Access is for registered applicants and employers only. To register, go to the main JSM Registration Desk and add the Career Service to your registration.

- AbbVie*
- Amgen*
- Axio Research
- Bank of America*
- Bank of the West
- Boehringer Ingelheim Pharmaceuticals
- Bucknell University
- California State
 University Fullerton
- Capital One*
- FDA, Center for Biologics Evaluation and Research*
- FDA, Center for Drug Evaluation and Research*

- CluePoints
- CNA
- Eli Lilly and Company*
- Exponent
- Fred Hutch
- IBM T. J. Watson Research Center
- KPMG*
- Lawrence Livermore National Laboratory
- Novartis Oncology*
- Pacific Northwest National Laboratory*
- Precima

- Sandia National Laboratories
- SAS Institute*
- StataCorp*
- The EMMES Corporation*
- The Hartford Insurance Group
- The Walt Disney Company
- Travelers
- University of Florida, Center for Health Equity and Quality Research
- University of Massachusetts, Lowell
- University of Mississippi Medical Center, Center for Biostatistics & Bioinformatics
- University of South Florida, Health Informatics Institute
- W.L. Gore & Associates*
- Westat*

* denotes an Executive Suite

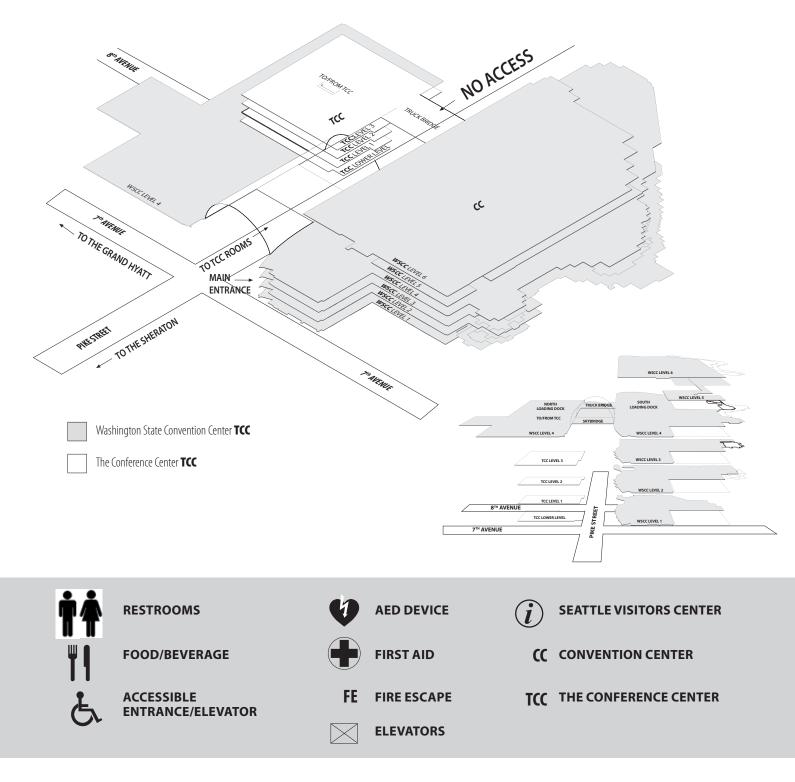


Overview

(The Conference Center **TCC** and Convention Center **CC**)

LOST?

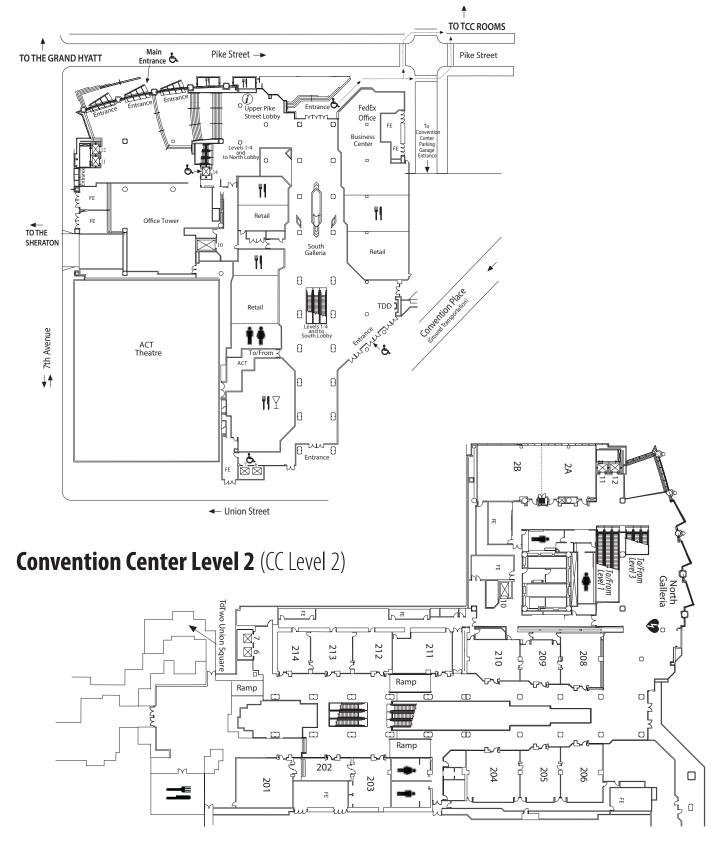
TCC ROOMS ARE ACROSS THE STREET FROM THE MAIN CC BUILDING.

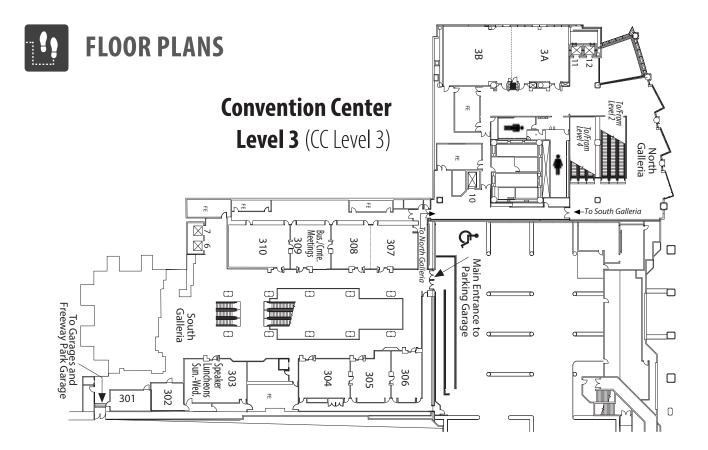


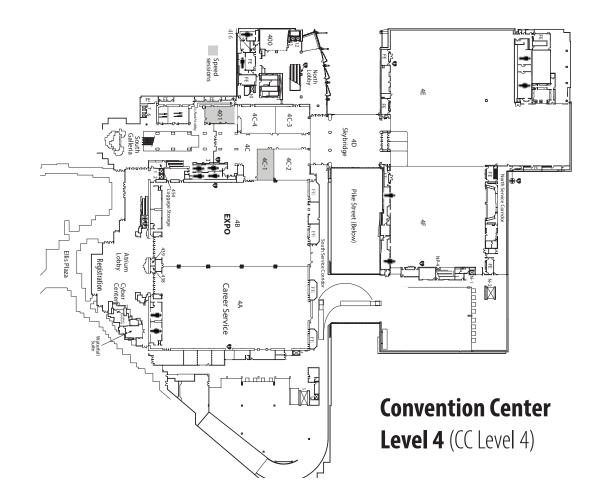




Convention Center Level 1 (CC Level 1)

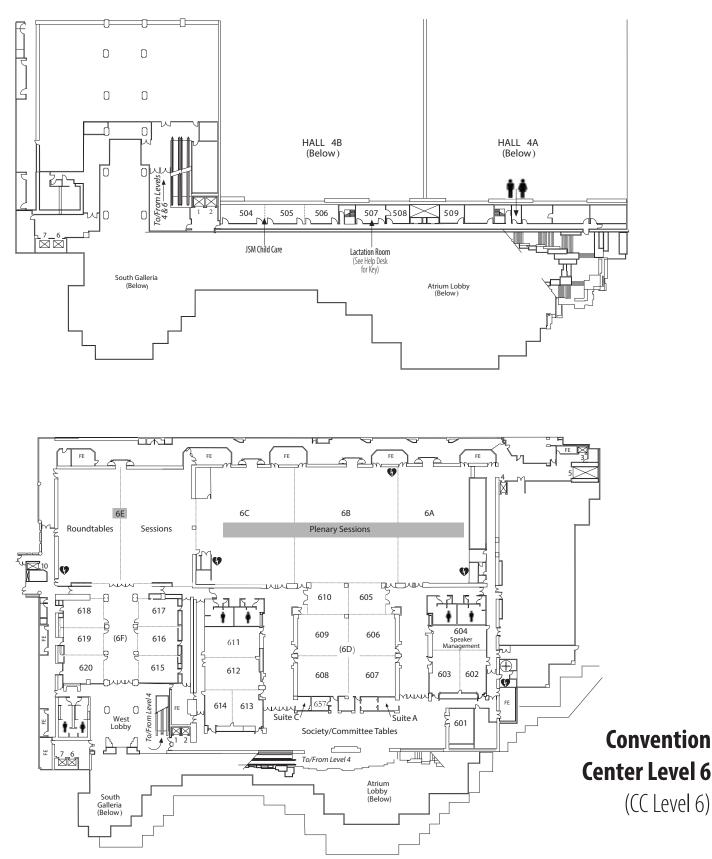








Convention Center Level 5 (CC Level 5)





New From Annual Reviews:

Annual Review of Statistics and Its Application

statistics.annualreviews.org · Volume 2 · April 2015

Editor: **Stephen E. Fienberg**, *Carnegie Mellon University* Associate Editors: **Nancy Reid**, *University of Toronto* **Stephen M. Stigler**, *University of Chicago*


The Annual Review of Statistics and Its Application, in publication since 2014, informs statisticians, quantitative methodologists, and users of statistics about major methodological advances and the computational tools that allow for their implementation. It includes developments in the field of statistics, including theoretical statistical underpinnings of new methodology, as well as developments in specific application domains such as biostatistics and bioinformatics, economics, machine learning, psychology, sociology, and aspects of the physical sciences.

Access all Annual Reviews journals via your institution at www.annualreviews.org

TABLE OF CONTENTS:

- A Framework for Statistical Inference in Astrophysics, Chad M. Schafer
- Agent-Based Models and Microsimulation, Daniel P. Heard, Gelonia Dent, Tracy Schifeling, David L. Banks
- Functional Regression Analysis, Jeffrey S. Morris
- How to See More in Observational Studies: Some New Quasi-Experimental Devices, Paul R. Rosenbaum
- Incorporating Both Randomized and Observational Data into a Single Analysis, Eloise E. Kaizar
- Learning Deep Generative Models, Ruslan Salakhutdinov
- Microbiome, Metagenomics, and High-Dimensional Compositional Data Analysis, Hongzhe Li
- Modern Statistical Challenges in High Resolution Fluorescence Microscopy, Timo Aspelmeier, Alexander Egner, Axel Munk

- *Multiset Statistics for Gene Set Analysis,* Michael A. Newton, Zhishi Wang
- *Multivariate Order Statistics: Theory and Application,* Grant B. Weller, William F. Eddy
- Probabilistic Record Linkage in Astronomy: Directional Cross-Identification and Beyond, Tamás Budavári, Thomas J. Loredo
- Reproducing Statistical Results, Victoria Stodden
- Statistical Causality from a Decision-Theoretic Perspective, A. Philip Dawid
- Statistics of Extremes, A.C. Davison, R. Huser
- Using Longitudinal Complex Survey Data, Mary E. Thompson

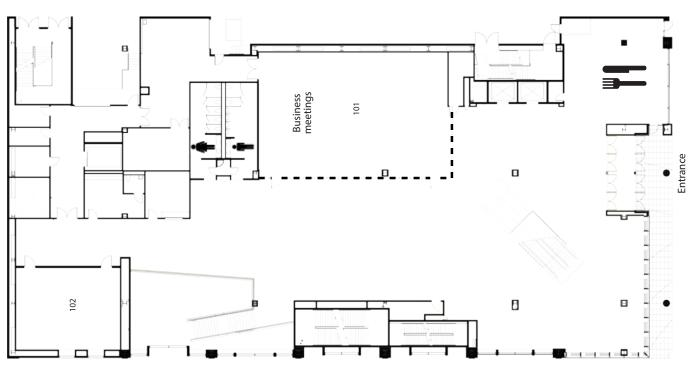




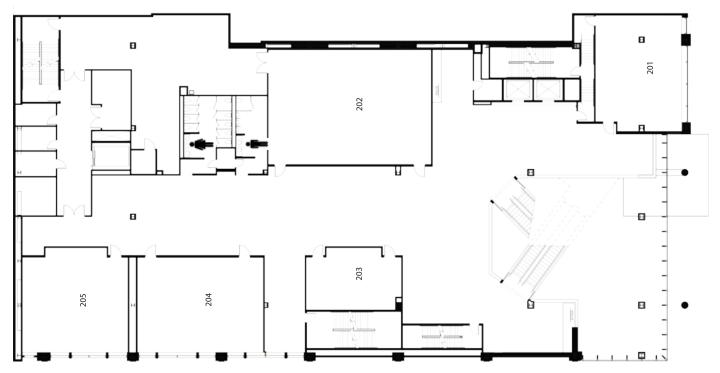




The Conference Center Level 1 (TCC Level 1)

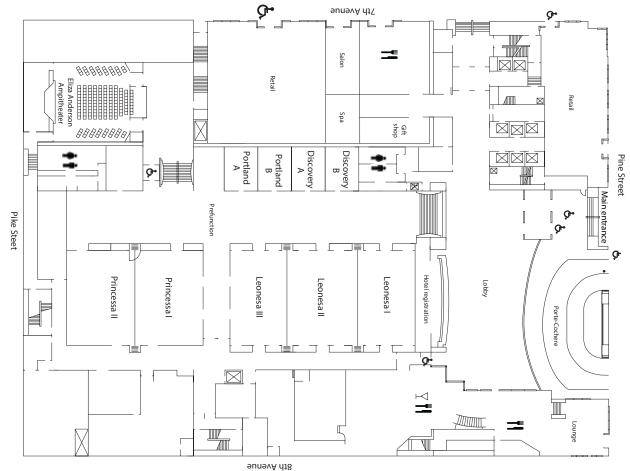


The Conference Center Level 2 (TCC Level 2)

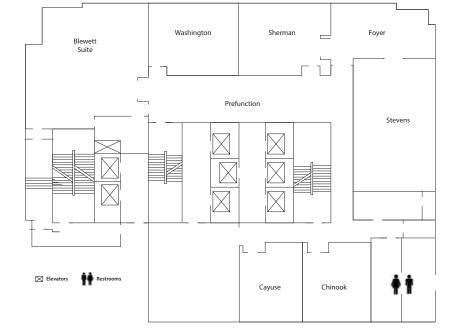




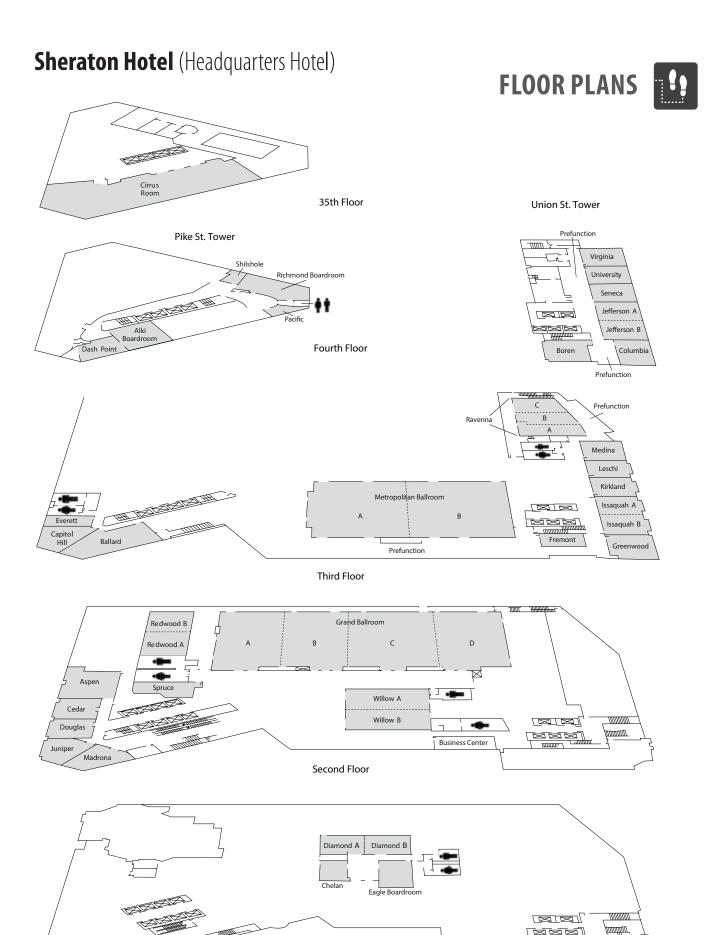




Grand Hyatt Seventh Floor (GH)



26 JSM 2015

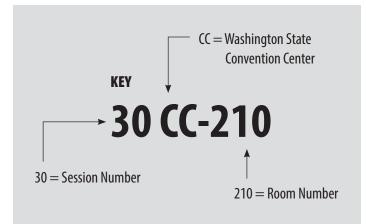


First Floor

[v v v mmm

TECHNICAL SESSIONS AT A GLANCE SUNDAY

	· · · ·			
Sponsor	2:00 p.m.	4:00 p.m.	8:30 p.m.	9:30 p.m.
B&E	23 CC-2B	49 CC-2B / 70 CC-205		
BIOM	3 CC-617 / 25 CC-616 / 36 CC-615 / 37 CC-614 / 38 CC-613	61 CC-609 /64 CC-606 / 80 CC-618 / 81 CC-617 / 82 CC-616		
BIOP	15 CC-612 / 16 CC-611 / 42 CC-620 / 44 CC-619 / 45 CC-618	60 CC-4C4 / 62 CC-612 / 88 CC-619 / 85 CC-611 / 86 CC-620		
CAUWOM	14 CC-3B			
CHANCE		56 CC-214		
COC	11 CC-4C3			
Computing	39 CC-213	84 CC-605		
EDUC	12 CC-607 / 40 CC-603	65 CC-610		
ENAR	5 CC-608	51 CC-608		
ENVR	24 CC-304 / 32 CC-306	48 CC-3B	91 CC-4B	
EPI	7 CC-606 / 33 CC-605	67 CC-615 / 75 CC-614 / 76 CC-613		
GOVT	30 CC-210	57 CC-206		
HPSS	10 CC-610	59 CC-213 / 73 CC-212		
ICSA	18 TCC-202			
IMS	2 CC-4C2 / 8 CC-4C1 / 28 CC-307	47 CC-310 / 52 CC-3A / 71 CC-308		
ISBA	4 CC-401 / 19 CC-3A			
ISI		55 CC-210		
KISS			89 CC-4B	
MEM		58 TCC-202		
NPAR	20 CC-308 / 31 CC-310	66 CC-401 / 74 CC-4C1	90 CC-4B	92 CC-4B
SBS	4 CC-401 / 19 CC-3A / 29 CC-214	54 CC-4C3 / 69 CC-304 / 72 CC-307		
SDM	17 CC-212 / 41 CC-201 / 43 CC-211	50 CC-607 / 87 CC-603		
SIS	22 TCC-101			
SMDD	13 CC-609			
SOC	27 CC-203	79 CC-203		
SPES	6 TCC-204	83 TCC-204		
SRMS	21 CC-206 / 34 CC-2A / 35 CC-204	63 CC-211 / 68 CC-2A / 77 CC-201 / 78 CC-204		
SSC		53 TCC-101		
StatImage	26 CC-205			
WNAR	9 CC-4C4			



LOST? TCC ROOMS ARE ACROSS THE STREET FROM THE MAIN CC BUILDING. SEE THE MAP ON **PAGE 20**.

TECHNICAL	SESSIONS /	AT A GLANCE	MONDAY
-----------	------------	-------------	--------

Sponsor	8:30 a.m.	10:30 a.m.	2:00 p.m.	4:00 p.m.	8:00 p.m.
ASA	102 CC- Ballroom 6E	147 CC- Ballroom 6E		272 CC-Ballroom 6ABC	Sitte pline
B&E	113 CC-4C4	169 CC-610 / 176 CC-611	242 CC-214		
BIOM	107 CC-619 / 117 CC-618 / 125 CC-615 /	162 CC-204 / 168 CC-304 / 175 CC-4C1 /	254 CC-616 / 253 CC-615 / 219		
bioim	139 CC-614	187 CC-306 / 193 CC-4B	CC-4C2 / 271 CC-4B **		
BIOP	118 CC-608 / 144 CC-610 / 145 CC-617	160 CC-3B / 164 CC-3A / 191 CC-310 /	260 CC-614 / 259 CC-613 / 232		
5101		192 CC-308	CC-609 / 231 CC-607		
CESR	108 CC-4C3				
CNSL		171 TCC-202	225 CC-617		
Computing	142 CC-205	189 CC-605 / 166 CC-606	229 TCC-101		
DEF	146 CC-203	105 CC 0057 100 CC 000			
EDUC	128 CC-401 / 143 CC-306	202 CC-4B	256 CC-605 / 240 CC-606		
ENAR	102 CC- Ballroom 6E / 103 CC-4C2	147 CC- Ballroom 6E / 170 CC-205 /	222 CC-4C3	272 CC-Ballroom 6ABC	
LINAN		177 CC-210 / 194 CC-4B			
ENVR	116 CC-213 / 128 CC-401 / 129 CC-4C1	150 CC-2A / 182 CC-206 / 202 CC-4B /	247 CC-306 / 271 CC-4B**		
LINVIN		203 CC-4B/ 203 CC-4B *	247 66 50072716640		
EPI	106 CC-616 / 129 CC-4C1 / 136 CC-620 /	174 CC-401 / 183 CC-620/	234 CC-620 / 248 CC-619 / 270		
211	100 00 0107 127 00 1017 150 00 0207	203 CC-4B*	CC-4B		
GOVT	112 CC-308 / 134 CC-310	163 CC-613	245 CC-210 / 241 CC-206		
GRPH		158 CC-608	257 TCC-204		
HPSS	122 CC-304	150 CC-000	246 CC-611 / 227 CC-608		
ICSA	102 CC- Ballroom 6E / 131 CC-2B	147 CC- Ballroom 6E	233 CC-201	272 CC-Ballroom 6ABC	
IISA	102 CC- Ballroom 6E	147 CC- Ballroom 6E	226 CC-2B	272 CC-Ballroom 6ABC	
IMS	102 CC- Ballroom 6E / 105 CC-607 /	147 CC- Ballroom 6E / 148 CC-4C3 /	218 CC-310 / 216 CC- Ballroom 6E	272 CC-Ballroom 6ABC	273 CC- Ballroom 6E
CIVIL	109 CC-611 / 111 CC-603 / 130 CC-605	155 CC-4C4 / 161 CC-201 / 178 CC-203	218 CC-310 / 210 CC- Daillooni OL		275 CC- Dalifootit OL
ISBA	102 CC- Ballroom 6E	147 CC- Ballroom 6E	235 CC-3A	272 CC-Ballroom 6ABC	
ISI	102 CC- Ballroom 6E	147 CC- Ballroom 6E	255 CC-58		
JASA		159 CC-4C2			
KISS	102 CC- Ballroom 6E / 132 CC-210	147 CC- Ballroom 6E / 156 CC-618		272 CC-Ballroom 6ABC	
MEM	102 CC- Dalifootit 0E / 132 CC-210	147 CC- Dalifoolit 02 / 150 CC-018	221 CC-618	Z/Z CC-Ddilloofii OADC	
MLM		152 CC-615	243 CC-610		
	120 (C 4C1	203 CC-4B*			
MKTG NPAR	129 CC-4C1 119 CC-211 /135 CC-212		228 CC-203		
PRIV	115 CC-206	180 CC-211 / 181 CC-212	220 CC-3B		
PKIV	115 CC-206		228.66.461		
	140100 204		238 CC-4C1		
Q&P	140 TCC-204	172.00 40	217 CC-4C4		
RISK	141 TCC-202 102 CC- Ballroom 6E	173 CC-4B			
RSS		147 CC- Ballroom 6E	244.00 200 (220.00 207	272 CC-Ballroom 6ABC	
SBS	123 CC-201 / 133 CC-214	149 CC-213 / 179 CC-214	244 CC-308 / 230 CC-307		
SDM	126 CC-204	157 CC-607 / 190 CC-603	258 TCC-202		
SGG	124 CC-609	104 TCC 101	224.00 (02		
SIS	121 (6 (12	184 TCC-101	224 CC-603		
SMDD	121 CC-612	188 CC-307	252 (6 212 / 227 66 211		
SOC	104 TCC 101	151 CC-609	252 CC-212 / 237 CC-211		
SPES	104 TCC-101	165 TCC-204	255 CC-401		
SRMS	114 CC-3B / 120 CC-307 / 129 CC-4C1 / 137 CC-3A	167 CC-612, 203 CC-4B*	251 CC-2A / 250 CC-204 / 239 CC-205		
SSC	102 CC- Ballroom 6E	147 CC- Ballroom 6E / 154 CC-619 / 199 CC-4B	236 CC-304	272 CC-Ballroom 6ABC	
SSPA	128 CC-401	202 CC-4B			
Stat Bord		200 CC-4B			
Stat Bus		186 CC-617			
StatImage	110 CC-2A		249 CC-213		
TSHS	127 CC-606	185 CC-616	223 CC-612		
TSIG		172 CC-614			
WNAR	102 CC- Ballroom 6E / 138 CC-613	147 CC- Ballroom 6E / 153 CC-2B		272 CC-Ballroom 6ABC	
		* 11:35 start time	** 3:05 start time		



TECHNICAL SESSIONS AT A GLANCE TUESDAY

Sponsor	8:30 a.m.	10:30 a.m.	2:00 p.m.	4:00 p.m.	8:00 p.m.
ASA				451 CC-Ballroom 6ABC	453 CC-Ballroom 6ABC
B&E	310 TCC-202	334 TCC-101 /373 CC-4B	414 CC-4C1 / 419 CC-308		
BIOM	319 CC-614 / 320 CC-615	327 CC-611 / 353 CC-4C1 / 363 CC-617	407 CC-620 / 417 CC-606 / 428 CC-619 / 429		
		/ 367 CC-618	CC-618 / 431 CC-616 / 449 CC-4B		
BIOP	290 CC-4C4 / 300 CC-612 /	345 CC-619 / 353 CC-4C1 / 368 CC-616 /	412 CC-610 / 416 CC-612 / 435 CC-613 / 437		
	324 CC-611 / 325 CC-613	371 CC-615 / 372 CC-4B	CC-614 / 449 CC-4B		
CNSL	323 CC-616	352 CC-206	405 TCC-204 / 442 CC-4B		
COC		340 TCC-204			
Computing	289 CC-2B / 322 CC-307	365 CC-613	410 CC-211		
DEF	304 CC-3A	370 CC-603	397 CC-214		
DEM				451 CC-Ballroom 6ABC	
EDUC	294 CC-609	366 CC-310	408 CC-205 / 443 CC-4B		
ENAR	285 CC-4C3	346 CC-612	420 CC-611 / 399 CC-608	451 CC-Ballroom 6ABC	453 CC-Ballroom 6ABC
ENVR	302 CC-214 / 314 CC-213	332 CC-2B / 354 CC-401	424 CC-210 / 450 CC-4B**		
EPI	301 CC-610 / 315 CC-605	359 CC-614	425 CC-617 / 401 CC-609		
ETHICS	295 CC-3B				
GM			400 CC-4C3		
GOVT		351 CC-3B	411 CC-307 / 422 CC-306 / 423 CC-304 / 444		
			CC-4B		
GRPH	306 CC-308		432 CC-212		
HPSS	307 CC-606 / 308 CC-4C1	358 CC-304 / 377 CC-4B	398 CC-2B		
ICSA	291 CC-4C2	350 CC-610	446 CC-4B	451 CC-Ballroom 6ABC	453 CC-Ballroom 6ABC
IISA	292 CC-310			451 CC-Ballroom 6ABC	453 CC-Ballroom 6ABC
IMS	283 CC-603 / 284 CC-201 /	328 CC-607 / 336 CC- Ballroom 6E /	393 CC- Ballroom 6E / 392 CC-615	452 CC- Ballroom 6E /	453 CC-Ballroom 6ABC
	286 CC-607 / 311 CC-203	355 CC-203		451 CC-Ballroom 6ABC	
ISBA	305 CC-212	339 CC-2A		451 CC-Ballroom 6ABC	453 CC-Ballroom 6ABC
JABES			396 CC-4C2		
KISS		344 CC-201		451 CC-Ballroom 6ABC	453 CC-Ballroom 6ABC
MHR	308 CC-4C1 / 296 CC-617	354 CC-401 / 356 CC-306 / 377 CC-4B	402 CC-2A / 450 CC-4B**		
MKTG			436 TCC-101/438 CC-4B		
NPAR	318 CC-205 / 287 CC-206	347 CC-204	427 CC-603		
PUB			418 CC-4B		
Q&P		342 CC-214	430 TCC-202		
RISK	293 CC-608	364 CC-212			
RSS				451 CC-Ballroom 6ABC	453 CC-Ballroom 6ABC
SBS	305 CC-212 / 313 CC-210	349 CC-210 / 354 CC-401 / 357 CC-205	421 CC-605 / 395 CC-204 / 450 CC-4B**		
SDM	297 CC-2A / 309 CC-401 / 326 CC-211	331 CC-606 / 369 CC-605 / 378 CC-4B *	434 CC-213 / 433 CC-203		
SGG		343 CC-609 / 353 CC-4C1	449 CC-4B		
SIS	316 CC-204		439 CC-4B		
SMDD		333 CC-4C3	406 CC-607		
SOC		362 CC-308	413 CC-4C4 / 441 CC-4B		
SPES	298 CC-620 / 321 CC-619	335 CC-213			
SRMS	299 TCC-204	338 CC-4C2 / 361 CC-3A	409 CC-310 / 426 CC-401 / 445 CC-4B		
SSC	317 CC-306	330 CC-211	447 CC-4B	451 CC-Ballroom 6ABC	453 CC-Ballroom 6ABC
SSPA	309 CC-401 / 312 CC-304	378 CC-4B *	394 CC-201 / 448 CC-4B		
StatImage	288 TCC-101	360 CC-307 / 375 CC-4B	415 CC-3A		
TECH		329 CC-608			
TSHS	303 CC-618		404 CC-206 / 440 CC-4B		
TSIG		376 CC-4B			
WJYA		341 TCC-202			
WNAR		337 CC-4C4 / 348 CC-620 / 353 CC-4C1	449 CC-4B	451 CC-Ballroom 6ABC	453 CC-Ballroom 6ABC

* 11:35 start time

** 3:05 start time

TECHNICAL SESSIONS AT A GLANCE WEDNESDAY



Sponsor ASA B&E BIOM BIOP CARCH CCD CNSL COPSS Computing EDUC ENAR ENVR EPI GM GOVT GRPH HCPS HPSS ICSA IISA IISA IISA IISA SI SBA SI SI JASAAPP JNS	8:30:00 AM 461 CC-4C2 / 462 CC- Ballroom 6E 486 CC-206 / 489 CC-210 483 CC-615 / 499 CC-616 / 503 CC-617 505 CC-205 / 479 CC-3A / 474 CC-3B 482 TCC-202 480 CC-204 / 502 CC-203 487 CC-401 462 CC- Ballroom 6E / 461 CC-4C2 / 464 CC-608 / 475 CC-613 471 CC-213 477 CC-614 484 CC-304 / 488 CC-4C1 472 CC-2B 493 CC-306	10:30:00 AM 525 T(C-202/ 532 T(C-204 506 CC-608 / 543 CC-613 / 544 CC-614 526 CC-615 / 546 CC-616 / 549 CC-617 / 550 CC-618 517 CC-4C4 511 CC-2A 529 CC-204 / 545 CC-211 / 560 CC-4B / 562 CC-4B 507 CC-609 521 CC-310 / 538 CC-308 539 CC-619 / 540 CC-620 / 554 CC-4B 514 CC-2B 516 CC-4C2 / 536 CC-611 / 563 CC-4B *	2:00:00 PM 576 T(C-202 / 599 C(-203 588 C(-620 / 594 C(-619 / 608 C(- 618 / 609 C(-617 / 610 C(-616 592 C(-615 / 595 C(-614 / 615 C(- 611 / 616 C(-605 / 617 C(-603 585 C(-3B 598 C(-204 613 C(-308 575 C(-4C4 577 C(-609 591 C(-213 / 602 C(-214 574 C(-608 / 603 C(-613	4:00:00 PM 618 CC-Ballroom 6ABC 618 CC-Ballroom 6ABC 618 CC-Ballroom 6ABC
B&E BIOM BIOP CARCH CCD CNSL COPSS COMPUTING EDUC ENAR ENVR ENVR ENVR ENVR ENVR ENVR ENVR ENV	486 CC-206 / 489 CC-210 483 CC-615 / 499 CC-616 / 503 CC-617 505 CC-205 / 479 CC-3A / 474 CC-3B 482 TCC-202 480 CC-204 / 502 CC-203 487 CC-401 462 CC- Ballroom 6E / 461 CC-4C2 / 464 CC-608 / 475 CC-613 471 CC-213 477 CC-614 484 CC-304 / 488 CC-4C1 472 CC-2B	506 CC-608 / 543 CC-613 / 544 CC-614 526 CC-615 / 546 CC-616 / 549 CC-617 / 550 CC-618 517 CC-4C4 511 CC-2A 529 CC-204 / 545 CC-211 / 560 CC-4B / 562 CC-4B 507 CC-609 521 CC-310 / 538 CC-308 539 CC-619 / 540 CC-620 / 554 CC-4B 514 CC-2B 516 CC-4C2 / 536 CC-611 / 563 CC-4B *	588 CC-620 / 594 CC-619 / 608 CC- 618 / 609 CC-617 / 610 CC-616 592 CC-615 / 595 CC-614 / 615 CC- 611 / 616 CC-605 / 617 CC-603 585 CC-38 598 CC-204 613 CC-308 575 CC-4C4 577 CC-609 591 CC-213 / 602 CC-214	618 CC-Ballroom 6ABC
BIOM BIOP CARCH CCD CNSL COPSS COMPUTING EDUC ENAR ENVR ENVR ENVR ENVR ENVR ENVR ENVR GOVT GRPH HCPS ICSA IISA IISA IISA IISBA ISBA ISI JASAAPP JNS	483 CC-615 / 499 CC-616 / 503 CC-617 505 CC-205 / 479 CC-3A / 474 CC-3B 482 TCC-202 480 CC-204 / 502 CC-203 487 CC-401 462 CC- Ballroom 6E / 461 CC-4C2 / 464 CC-608 / 475 CC-613 471 CC-213 477 CC-614 484 CC-304 / 488 CC-4C1 472 CC-2B	506 CC-608 / 543 CC-613 / 544 CC-614 526 CC-615 / 546 CC-616 / 549 CC-617 / 550 CC-618 517 CC-4C4 511 CC-2A 529 CC-204 / 545 CC-211 / 560 CC-4B / 562 CC-4B 507 CC-609 521 CC-310 / 538 CC-308 539 CC-619 / 540 CC-620 / 554 CC-4B 514 CC-2B 516 CC-4C2 / 536 CC-611 / 563 CC-4B *	588 CC-620 / 594 CC-619 / 608 CC- 618 / 609 CC-617 / 610 CC-616 592 CC-615 / 595 CC-614 / 615 CC- 611 / 616 CC-605 / 617 CC-603 585 CC-38 598 CC-204 613 CC-308 575 CC-4C4 577 CC-609 591 CC-213 / 602 CC-214	
BIOP CARCH CCD CNSL COPSS COMPUTING EDUC ENAR ENVR ENVR ENVR ENVR GOVT GRPH HCPS GM GOVT GRPH HCPS ICSA IISA IISA IISA IISBA ISBA SISBA	505 CC-205 / 479 CC-3A / 474 CC-3B 482 TCC-202 480 CC-204 / 502 CC-203 487 CC-401 462 CC- Ballroom 6E / 461 CC-4C2 / 464 CC-608 / 475 CC-613 471 CC-213 477 CC-614 484 CC-304 / 488 CC-4C1 472 CC-2B	526 CC-615 / 546 CC-616 / 549 CC-617 / 550 CC-618 517 CC-4C4 511 CC-2A 529 CC-204 / 545 CC-211 / 560 CC-4B / 562 CC-4B 507 CC-609 521 CC-310 / 538 CC-308 539 CC-619 / 540 CC-620 / 554 CC-4B 514 CC-2B 516 CC-4C2 / 536 CC-611 / 563 CC-4B *	618 / 609 CC-617 / 610 CC-616 592 CC-615 / 595 CC-614 / 615 CC- 611 / 616 CC-605 / 617 CC-603 585 CC-38 598 CC-204 613 CC-308 575 CC-4C4 577 CC-609 591 CC-213 / 602 CC-214	
CARCH CCD CNSL COPSS Computing EDUC ENAR EPI GM GVT GRPH HCPS ICSA HPSS ICSA IISA IISA IISA IISBA ISBA SI SAAPP JASAAPP JNS	482 TCC-202 480 CC-204 / 502 CC-203 487 CC-401 462 CC- Ballroom 6E / 461 CC-4C2 / 464 CC-608 / 475 CC-613 471 CC-213 477 CC-614 484 CC-304 / 488 CC-4C1 472 CC-2B	CC-618 517 CC-4C4 511 CC-2A 529 CC-204 / 545 CC-211 / 560 CC-4B / 562 CC-4B 507 CC-609 521 CC-310 / 538 CC-308 539 CC-619 / 540 CC-620 / 554 CC-4B 514 CC-2B 516 CC-4C2 / 536 CC-611 / 563 CC-4B *	592 CC-615 / 595 CC-614 / 615 CC- 611 / 616 CC-605 / 617 CC-603 585 CC-38 598 CC-204 613 CC-308 575 CC-4C4 577 CC-609 591 CC-213 / 602 CC-214	
CARCH CCD CNSL COPSS Computing EDUC ENAR EPI GM GVT GRPH HCPS ICSA HPSS ICSA IISA IISA IISA IISBA ISBA SI SAAPP JASAAPP JNS	482 TCC-202 480 CC-204 / 502 CC-203 487 CC-401 462 CC- Ballroom 6E / 461 CC-4C2 / 464 CC-608 / 475 CC-613 471 CC-213 477 CC-614 484 CC-304 / 488 CC-4C1 472 CC-2B	CC-618 517 CC-4C4 511 CC-2A 529 CC-204 / 545 CC-211 / 560 CC-4B / 562 CC-4B 507 CC-609 521 CC-310 / 538 CC-308 539 CC-619 / 540 CC-620 / 554 CC-4B 514 CC-2B 516 CC-4C2 / 536 CC-611 / 563 CC-4B *	611 / 616 CC-605 / 617 CC-603 585 CC-3B 598 CC-204 613 CC-308 575 CC-4C4 577 CC-609 591 CC-213 / 602 CC-214	
CCD CNSL COPSS Computing EDUC ENAR ENVR EPI GM GOVT GRPH HCPS ICSA ICSA IISA IISA IISA ISBA ISBA SI SI SAAPP JNS	480 CC-204 / 502 CC-203 487 CC-401 462 CC- Ballroom 6E / 461 CC-4C2 / 464 CC-608 / 475 CC-613 471 CC-213 477 CC-614 484 CC-304 / 488 CC-4C1 472 CC-2B	517 CC-4C4 511 CC-2A 529 CC-204 / 545 CC-211 / 560 CC-4B / 562 CC-4B 507 CC-609 521 CC-310 / 538 CC-308 539 CC-619 / 540 CC-620 / 554 CC-4B 514 CC-2B 516 CC-4C2 / 536 CC-611 / 563 CC-4B *	585 CC-38 598 CC-204 613 CC-308 575 CC-4C4 577 CC-609 591 CC-213 / 602 CC-214	
CCD CNSL COPSS Computing EDUC ENAR ENVR EPI GM GOVT GRPH HCPS ICSA ICSA IISA IISA IISA ISBA ISBA SI SI SAAPP JNS	480 CC-204 / 502 CC-203 487 CC-401 462 CC- Ballroom 6E / 461 CC-4C2 / 464 CC-608 / 475 CC-613 471 CC-213 477 CC-614 484 CC-304 / 488 CC-4C1 472 CC-2B	511 CC-2A 529 CC-204 / 545 CC-211 / 560 CC-4B / 562 CC-4B 507 CC-609 521 CC-310 / 538 CC-308 539 CC-619 / 540 CC-620 / 554 CC-4B 514 CC-2B 516 CC-4C2 / 536 CC-611 / 563 CC-4B *	598 CC-204 613 CC-308 575 CC-4C4 577 CC-609 591 CC-213 / 602 CC-214	
CNSL COPSS Computing EDUC ENAR ENVR EPI GM GOVT GRPH HCPS ICSA IISA IISA IISA IISA IISBA ISBA ISI JASAAPP JNS	487 CC-401 462 CC- Ballroom 6E / 461 CC-4C2 / 464 CC-608 / 475 CC-613 471 CC-213 477 CC-614 484 CC-304 / 488 CC-4C1 472 CC-2B	511 CC-2A 529 CC-204 / 545 CC-211 / 560 CC-4B / 562 CC-4B 507 CC-609 521 CC-310 / 538 CC-308 539 CC-619 / 540 CC-620 / 554 CC-4B 514 CC-2B 516 CC-4C2 / 536 CC-611 / 563 CC-4B *	598 CC-204 613 CC-308 575 CC-4C4 577 CC-609 591 CC-213 / 602 CC-214	
COPSS Computing EDUC ENAR ENVR EPI GM GOVT GRPH HCPS ICSA IISA IISA IISA IISA ISBA ISI JASAAPP JNS	487 CC-401 462 CC- Ballroom 6E / 461 CC-4C2 / 464 CC-608 / 475 CC-613 471 CC-213 477 CC-614 484 CC-304 / 488 CC-4C1 472 CC-2B	511 CC-2A 529 CC-204 / 545 CC-211 / 560 CC-4B / 562 CC-4B 507 CC-609 521 CC-310 / 538 CC-308 539 CC-619 / 540 CC-620 / 554 CC-4B 514 CC-2B 516 CC-4C2 / 536 CC-611 / 563 CC-4B *	613 CC-308 575 CC-4C4 577 CC-609 591 CC-213 / 602 CC-214	
Computing EDUC ENAR ENVR EPI GM GOVT GRPH HCPS ICSA ICSA IISA IISA IMS ISBA ISI JASAAPP JNS	487 CC-401 462 CC- Ballroom 6E / 461 CC-4C2 / 464 CC-608 / 475 CC-613 471 CC-213 477 CC-614 484 CC-304 / 488 CC-4C1 472 CC-2B	529 CC-204 / 545 CC-211 / 560 CC-4B / 562 CC-4B 507 CC-609 521 CC-310 / 538 CC-308 539 CC-619 / 540 CC-620 / 554 CC-4B 514 CC-2B 516 CC-4C2 / 536 CC-611 / 563 CC-4B *	575 CC-4C4 577 CC-609 591 CC-213 / 602 CC-214	
EDUC ENAR ENVR EPI GM GOVT GRPH HCPS HPSS ICSA IISA IISA IISA IISB ISBA ISI JASAAPP JNS	487 CC-401 462 CC- Ballroom 6E / 461 CC-4C2 / 464 CC-608 / 475 CC-613 471 CC-213 477 CC-614 484 CC-304 / 488 CC-4C1 472 CC-2B	529 CC-204 / 545 CC-211 / 560 CC-4B / 562 CC-4B 507 CC-609 521 CC-310 / 538 CC-308 539 CC-619 / 540 CC-620 / 554 CC-4B 514 CC-2B 516 CC-4C2 / 536 CC-611 / 563 CC-4B *	575 CC-4C4 577 CC-609 591 CC-213 / 602 CC-214	618 CC-Ballroom 6ABC
ENAR ENVR EPI GM GOVT GRPH HCPS ICSA IISA IISA IISA IMS ISBA ISI JASAAPP JNS	462 CC- Ballroom 6E / 461 CC-4C2 / 464 CC-608 / 475 CC-613 471 CC-213 477 CC-614 484 CC-304 / 488 CC-4C1 472 CC-2B	507 CC-609 521 CC-310 / 538 CC-308 539 CC-619 / 540 CC-620 / 554 CC-48 514 CC-2B 516 CC-4C2 / 536 CC-611 / 563 CC-4B *	577 CC-609 591 CC-213 / 602 CC-214	618 CC-Ballroom 6ABC
ENVR EPI GM GOVT GRPH HCPS ICSA IISA IISA IMS ISBA ISI JASAAPP JNS	CC-613 471 CC-213 477 CC-614 484 CC-304 / 488 CC-4C1 472 CC-2B	521 CC-310 / 538 CC-308 539 CC-619 / 540 CC-620 / 554 CC-4B 514 CC-2B 516 CC-4C2 / 536 CC-611 / 563 CC-4B *	591 CC-213 / 602 CC-214	618 CC-Ballroom 6ABC
EPI GM GOVT GRPH HCPS HPSS ICSA IISA IMS ISBA ISI JASAAPP JNS	471 CC-213 477 CC-614 484 CC-304 / 488 CC-4C1 472 CC-2B	539 CC-619 / 540 CC-620 / 554 CC-4B 514 CC-2B 516 CC-4C2 / 536 CC-611 / 563 CC-4B *		
EPI GM GOVT GRPH HCPS HPSS ICSA IISA IMS ISBA ISI JASAAPP JNS	477 CC-614 484 CC-304 / 488 CC-4C1 472 CC-2B	539 CC-619 / 540 CC-620 / 554 CC-4B 514 CC-2B 516 CC-4C2 / 536 CC-611 / 563 CC-4B *		
EPI GM GOVT GRPH HCPS HPSS ICSA IISA IMS ISBA ISI JASAAPP JNS	484 CC-304 / 488 CC-4C1 472 CC-2B	539 CC-619 / 540 CC-620 / 554 CC-4B 514 CC-2B 516 CC-4C2 / 536 CC-611 / 563 CC-4B *		
GM GOVT GRPH HCPS ICSA IISA IMS ISBA ISI JASAAPP JNS	484 CC-304 / 488 CC-4C1 472 CC-2B	514 CC-2B 516 CC-4C2 / 536 CC-611 / 563 CC-4B *		
GOVT GRPH HCPS ICSA IISA IMS ISBA ISI JASAAPP JNS	472 CC-2B	516 CC-4C2 / 536 CC-611 / 563 CC-4B *		
GRPH HCPS HPSS ICSA IISA IMS ISBA ISI JASAAPP JNS	472 CC-2B		593 CC-4C3	
HCPS HPSS ICSA IISA IMS ISBA ISI JASAAPP JNS		551 CC-4B		
HPSS ICSA IISA IMS ISBA ISI JASAAPP JNS	493 CC-306	557 CC-4B		
ICSA IISA IMS ISBA ISI JASAAPP JNS		531 CC-606	579 CC-4C1	
IISA IMS ISBA ISI JASAAPP JNS	461 CC-4C2 / 462 CC- Ballroom 6E / 476 TCC-204	533 CC-603 / 558 CC-4B	581 CC-4C2	618 CC-Ballroom 6ABC
IMS ISBA ISI JASAAPP JNS	461 CC-4C2 / 462 CC- Ballroom 6E / 491 CC-204	528 CC-304	581 CC-4CZ	618 CC-Ballroom 6ABC
ISBA ISI JASAAPP JNS			573 CC- Ballroom 6E / 578 CC-310 /	
ISI JASAAPP JNS	462 CC- Ballroom 6E / 490 CC-618 / 461 CC-4C2 / 467 CC-611 / 465 CC-610	508 CC- Ballroom 6E / 509 CC-205 / 524 CC-210	600 CC-304	618 CC-Ballroom 6ABC
JASAAPP JNS	461 CC-4C2 / 462 CC- Ballroom 6E / 463 CC-607		589 CC-211	618 CC-Ballroom 6ABC
JNS	461 CC-4C2 / 462 CC- Ballroom 6E			
			583 CC-2B	
		518 CC-203		
KISS	461 CC-4C2 / 462 CC- Ballroom 6E	559 CC-4B		618 CC-Ballroom 6ABC
MEM			584 CC-606	
MHR		523 CC-201		
MKTG		537 CC-306	582 TCC-101	
NOETHER		519 CC-3B		
NPAR	470 CC-612 / 497 CC-619 / 498 CC-620	527 CC-212	607 CC-210	
PUB		510 CC-4C3		
Q&P			612 TCC-204	
RISK		520 CC-307		
RSS	461 CC-4C2 / 462 CC- Ballroom 6E / 466 CC-4C3			618 CC-Ballroom 6ABC
SA		515 CC-3A		
SBS	492 CC-605	534 CC-213 / 535 CC-214	601 CC-212	
SDM	468 CC-4C4 / 504 CC-211	547 CC-401 / 548 CC-4C1 / 552 CC-4B	587 CC-201 / 614 CC-205	
SGG	100 CC-4C47 J04 CC-211	555 CC-48	367 CC-2017 014 CC-203	
SIS	487 CC-401	513 TCC-101 / 562 CC-4B		
SMDD	500 CC-2A	515 ICC 101/ J02 CC TD	596 CC-610 / 611 CC-612	
		542 (C 605		
SOC	469 (C-307	542 CC-605	597 CC-607	
SPES	485 CC-606 / 501 CC-603	522 66 612 / 541 66 610		
SRMS	478 CC-308 / 494 CC-310	522 CC-612 / 541 CC-610	580 CC-307 / 605 CC-2A / 606 CC-3A	
SSC	461 CC-4C2 / 462 CC- Ballroom 6E / 495 CC-214	556 CC-4B	500 66 401	618 CC-Ballroom 6ABC
SSPA			590 CC-401	
Stat Bord			586 CC-206	
StatImage	481 CC-201	512 CC-607	604 CC-306	
TSHS		530 CC-206		
TSIG	496 TCC-101			
WNAR	461 CC-4C2 / 462 CC- Ballroom 6E / 473 CC-609 /			618 CC-Ballroom 6ABC
	561 CC-4B			

* 11:35 start time

** 3:05 start time



TECHNICAL SESSIONS AT A GLANCE THURSDAY

Sponsor	8:30:00 AM	10:30:00 AM
B&E	640 CC-204 / 643 CC-211	683 CC-211
BIOM	637 CC-609 / 651 CC-616 / 652 CC-617 / 653 CC-618	661 CC-609 / 678 CC-610 / 695 CC-613 / 697 CC-614 / 702 CC-620 /
BIOP	659 CC-613 / 658 CC-605 / 657 CC-603 / 639 CC-611 / 636 CC-607 / 635 CC-606	664 CC-608 / 680 CC-611 / 699 CC-617 / 700 CC-619 / 701 CC-618
Computing	638 CC-205 / 660 CC-210	662 CC-4C3 / 696 CC-401
EDUC	654 CC-401	
ENAR	620 CC-608 / 641 CC-615	672 CC-603
ENVR	646 CC-213	675 CC-615 / 687 CC-616
EPI	631 CC-612 / 647 CC-610/ 648 CC-614	671 CC-606 / 688 CC-605
ETHICS		665 TCC-202
GOVT	645 CC-212	682 CC-206
GRPH	623 CC-206	
HPSS	628 CC-619 / 632 CC-620	
ICSA	625 TCC-202	
IMS	619 CC-4C4 / 622 CC-310	663 CC-4C2 / 668 CC-310 / 684 CC-304
ISBA	633 CC-307	
MEM		669 TCC-101
NPAR	650 CC-308	670 CC-201 / 674 CC-213 / 692 CC-212 /
SAMSI	626 TCC-101	
SBS	629 CC-4C3 / 633 CC-307 / 644 CC-304	677 CC-4C1 / 685 CC-307 / 686 CC-308
SDM	656 CC-3A / 655 CC-2A / 627 CC-2B	673 CC-3A / 698 CC-4C4
SMDD		693 CC-612
SOC	642 CC-3B	667 CC-204 / 679 CC-205 / 691 CC-203
SPES		694 TCC-204
SRMS	624 CC-4C1 / 634 CC-203 / 649 CC-201	676 CC-2B / 689 CC-2A / 690 CC-210
SSPA		681 CC-3B

DOWNLOAD THE All-New **JSM APP**!

The official JSM 2015 app provides everything you need to stay up to date while in Seattle.

- Get last-minute updates
- Create your own schedule
- Play the JSM Challenge for prizes
- And more!

Available on Google Play and the App Store; free.



GENERAL PROGRAM SCHEDULE

● Themed Session 🔳 Applied Session 🔶 Presenter 🛛 CC-Washington State Convention Center S-Sheraton Seattle GH-Grand Hyatt TCC-The Conference Center

Session Tag Descriptions

We expect both theme and applied sessions to draw a diverse audience.

• THEME

JSM theme sessions are directly relevant to the JSM 2015 theme, "Statistics: Making Better Decisions." Theme sessions are designed to expand the frontiers of statistical thought, emphasize new directions, and promote interdisciplinary collaboration.

APPLIED

JSM applied sessions have applications at the heart of the presentations. Because these sessions are grounded in applications across many areas of science and engineering, they may involve interdisciplinary work and include presentations by nonstatisticians. Applied sessions vary in scope, ranging from presentations on state-of-the-art statistical methodology applied to realworld problems to those that are tutorial in nature.

FRIDAY AUGUST 7

7:00 a.m.—6:00 p.m. Speaker Management Room TKTKTKTKTKTKTKTKT

S-Redwood

S-Juniper

S-Madrona

Committee/Business Meetings & Other Activities

7:00 a.m.—3:00 p.m. **Friday Board Meeting** Chair(s): Pam Craven, ASA; Pam Craven, ASA

7:00 a.m.—5:30 p.m. Friday Board Meeting Break-Out Room 1 Chair(s): Pam Craven, ASA

7:30 a.m.—5:30 p.m. Friday Board Meeting Break-Out Room 2 Chair(s): Pam Craven, ASA

SATURDAY AUGUST 8

Seattle JSM 2015

JSM Hours

7:30 a.m.—6:00 p.m. ASA Membership/Help Desk/Press Desk	CC-Atrium Lobby
7:30 a.m.—6:00 p.m. JSM Main Registration	CC-Atrium Lobby
7:30 a.m.—6:00 p.m. Cyber Center—Other	CC-Atrium Lobby
7:30 a.m.—6:00 p.m. JSM Satellite Registration	S-Spruce
8:00 a.m.—5:00 p.m. Exhibitor Move-In and Lounge	CC-4B
9:00 a.m.—5:00 p.m. JSM Career Service (Job Posting and Resume	CC-4A Submission Only)

Committee/Business Meetings & Other Activities

7:00 a.m.—3:00 p.m. Saturday Board Meeting Chair(s): Pam Craven, ASA; Pam Craven, ASA	S-Redwood
7:30 a.m.—6:00 p.m. ACTStat Annual Meeting—Other Organizer(s): Matthew Mayo, ACTStat	S-Ravenna
7:30 a.m.—5:30 p.m. Saturday Board Meeting Break-Out 1 Chair(s): Pam Craven, ASA	S-Juniper
7:30 a.m.—5:30 p.m. Saturday Board Meeting Break-Out 2 Chair(s): Pam Craven, ASA	S-Madrona
7:30 a.m.—6:00 p.m. ACTStat Annual Meeting Organizer(s): Matthew Mayo, ACTStat	S-Ravenna
4:00 p.m.—5:30 p.m. Working Group on Statistical Ambassadors Roundtable (Closed) Chair(s): Wendy Lou, University of Toronto	S-Diamond

JSM 2015 Seattle GENERAL PROGRAM SCHEDULE

● Themed Session 🖿 Applied Session 🔶 Presenter CC-Washington State Convention Center S-Sheraton Seattle GH-Grand Hyatt TCC-The Conference Center

CC-Atrium Lobby

CC-Atrium Lobby

CC-Atrium Lobby

CC-Upper Pike Street Lobby

S-Spruce

CC-4B

CC-604

SUNDAY AUGUST 9

1:00 p.m.—6:00 p.m. CC-4B EXPO 2015 1:00 p.m.—6:00 p.m. CC-4B American Statistical Association Booth #504 CC-4B 1:00 p.m.—6:00 p.m. CC-4B ASA Store CC-4B 1:00 p.m.—6:00 p.m. CC-4B ASA Store CC-4A I:00 p.m.—6:00 p.m. CC-4A

Committee/Business Meetings & Other Activities

(Full Placement Service Open)

7:30 a.m.—10:00 a.m.	S-Issaquah
Joint COP-Editors Meeting	
Chair(s): David Banks, Duke University;	
Hal Stern, University of California	
7:30 a.m.—3:30 p.m.	S-Ravenna
ACTStat Annual Meeting	
Organizer(s): Matthew Mayo, ACTStat	
8:00 a.m.—9:30 a.m.	CC-303
Statistics Initiative for the Math Alliance	
Organizer(s): Leslie Ain McClure, The University of	f Alabama
at Birmingham	
8:00 a.m.—12:00 p.m.	S-Ballard
Council of Sections Governing Board Openin	g Business
Meeting (Closed)	-
Chair(s): Stephen Gulyas, Optum Inc.	
8:30 a.m.—1:30 p.m.	S-Diamond
Caucus of Academic Representatives Officers	Meeting
Chair(s): David R. Hunter, Penn State	0
9:00 a.m.—10:30 a.m.	CC-309
Caucus for Women in Statistics Governing Co	uncil Meeting
(Closed)	
Organizer(s): Paula Roberson, University of Arkans	as for Medical
Sciences	
9:00 a.m.—5:00 p.m.	TCC-102
NISS/ASA/IMS Writing Workshop (Closed)	
Chair(s): Keith Crank, Retired	
10:30 a.m.—12:30 p.m.	CC-4C2
JSM Presentation Skills Workshop (Open to JS	SM Speakers)
_ ` _ `	- ,

JSM201

Speaker Management Room

JSM Hours

Cyber Center

7:30 a.m.—10:30 p.m.

7:30 a.m.—8:30 p.m.

7:30 a.m.—8:30 p.m.

7:30 a.m.—1:30 p.m.

8:00 a.m.—11:00 a.m.

Exhibitor Move In

9:00 a.m.—5:00 p.m.

9:00 a.m.—7:00 p.m.

Seattle Restaurant and Tourism Information Center

JSM Satellite Registration

JSM Main Registration

ASA Membership/Help Desk/Press Desk



FIRST TIMER

... then the First-Time Attendee Orientation and Reception

Sunday at 12:30 p.m. is for you!

Don't let JSM overwhelm you—docents will be on hand to help you navigate the meeting. Refreshments will be served.

GENERAL PROGRAM SCHEDULE Seattle JSM 2015

11:00 a.m.—12:30 p.m.S-BorenAccreditation Committee Meeting (Closed)S-BorenChair(s): Theresa Utlaut, Intel Corporation	4:30 p.m.—8:00 p.m. S-Boren ENAR Executive Committee Meeting (By Invitation Only) Organizer(s): Jianwen Cai, ENAR; Jose' Pinheiro, ENAR
12:30 p.m.—2:00 p.m. CC-Ballroom 6ABC First-Time Attendee Orientation and Reception	5:30 p.m.—7:00 p.m. S-Ravenna A KISS Annual Board Meeting (Closed) Organizer(s): Dongseok Choi, Oregon Health & Science University
12:30 p.m.—2:00 p.m. S-Kirkland Leadership Support Council Meeting (Closed) Chair(s): Jessica Utts, UC Irvine	5:30 p.m.—8:30 p.m. CC-303 NISS/SAMSI Affiliates Meeting (Closed) Organizer(s): Nell Sedransk, NISS
1:00 p.m.CC-4B, Spotlight SeattleSpotlight Seattle Kick-offS-Medina	6:00 p.m.—7:00 p.m. S-Ravenna B ASA Caucus of Academic Representatives Business and
GAISE Committee Meeting Chair(s): Nicholas Horton, Amherst College	Executive Committee Meeting Chair(s): Paul J. Rathouz, University of Wisconsin - Madison 6:00 p.m.—7:00 p.m. S-Ravenna C
1:00 p.m.—5:00 p.m. S-Issaquah Council of Sections Opening Business Meeting (Closed) Chair(s): Stephen Gulyas, Optum Inc.	Section on Medical Devices and Diagnostics Officers Meeting (Closed) Chair(s): Peter Lam, Boston Scientific
1:30 p.m.S-AspenIMS Executive Committee MeetingOrganizer(s): Elyse Gustafson, IMS; Elyse Gustafson, IMS	6:00 p.m.—7:30 p.m. S-Ballard University of Minnesota Alumni and Friends Reception Organizer(s): Sally Olander, University of Minnesota, Twin Cities
2:30 p.m.—4:00 p.m. S-Ballard Professional Issues and Visibility Council Meeting (Closed) Chair(s): Rob Santos, The Urban Institute	6:00 p.m.—8:00 p.m. S-Redwood RTI International Reception Organizer(s): Margo Jordan, RTI International
3:30 p.m. CC-4B, Spotlight Seattle Spotlight Seattle: Taste of the Market 3:30 p.m.—5:00 p.m. S-Diamond Section for Statistical Programmers and Analysts Executive Committee Meeting (Closed) Chair(s): Nancy Petersen, 4:00 p.m.—5:00 p.m. S-Ravenna B	6:00 p.m.—8:00 p.m. S-Greenwood Section on Quality and Productivity Executive Committee Meeting Chair(s): David Edwards, Virginia Commonwealth University 6:00 p.m.—9:00 p.m. CC-309 Section on Physical and Engineering Sciences Executive Committee Meeting (Closed) Chair(s): Stephanie DeHart, DuPont
Education Council Meeting (Closed) Chair(s): Jeri Metzger Mulrow, National Science Foundation	6:00 p.m.—9:00 p.m. S-Diamond ICSA Board Meeting (Closed) Organizer(s): Zhezhen Jin, Columbia University
4:00 p.m.—5:00 p.m.S-Ravenna CMembership Council Meeting (Closed)Chair(s): James L. Rosenberger, Penn State4:00 p.m.—5:30 p.m.S-Leschi	6:30 p.m.—8:00 p.m. S-Grand Ballroom A Google Faculty Reception Organizer(s): Tim Hesterberg, Google
Awards Council Meeting (Closed) Chair(s): Nathaniel Schenker, ASA	6:30 p.m.—8:00 p.m. S-Medina CHANCE Editor Meeting Chair(s): Scott R. Evans, Harvard University
4:00 p.m.—5:30 p.m. S-Kirkland KISS Career Development and Mentoring Organizer(s): Dongseok Choi, Oregon Health & Science University	6:30 p.m.—8:30 p.m. S-Grand Ballroom B JMP Reception for Friends and Users Organizer(s): Robin Moran, JMP (A Division of SAS, Inc.)

Sunday

JSM 2015 Seattle GENERAL PROGRAM SCHEDULE

● Themed Session ■ Applied Session ◆ Presenter CC-Washington State Convention Center S-Sheraton Seattle GH-Grand Hyatt TCC-The Conference Center

	8:30 p.m. . mni Reception : Aaron Kosdrosky, Purdue University	S-Willow A	Invited	Sessions 2:00 p.m.—3:50 p.m.
6:30 p.m.— Biometrics		Off Site	2 CC-4C2 Medallion Lecture I: Computational Tradeoffs in Statistical Estimation—Invited IMS, International Chinese Statistical Association, Internationa Indian Statistical Association Organizer(s): Igor Pruenster, University of Torino Chair(s): Mathias Drton, University of Washington	
—	8:30 p.m. f or Members of the Royal Statistical So : Nicola Emmerson, Royal Statistical Society	-		
	8:30 p.m. Business Meeting 3. Boomer, Bucknell University	S-Issaquah	2:05 p.m. 3:35 p.m.	Computational Tradeoffs in Statistical Estimation— ✦John Lafferty, The University of Chicago Floor Discussion
8:30 p.m.— JSM Openi	10:30 p.m. ng Mixer, sponsored by Westat and Fr e	CC-4B ed Hutch	3	CC-617
11:30 p.m. CC-309 Journal of Statistics Education Editorial Board Meeting Chair(s): Michelle Everson, The Ohio State University			■ ● Making Better Decisions: Recent Statistical Advances and Challenges in Aging and Dementia Research—Invited Biometrics Section, ENAR, Mental Health Statistics Section, International Indian Statistical Association, Statistics Without Borders	
Speake	r with Lunch 12:30 p.m.—1	:50 p.m.	Washington	: Dandan Liu, Vanderbilt University; Chengjie Xiong, University in St. Louis ndan Liu, Vanderbilt University
SPAIG Committee Speaker with Lunch (Added fee \$\$\$)—Speaker with Lunch			2:05 p.m.	Selection and Evaluation of Weighted Composite Outcome Measures for Clinical Trials in Alzheimer's Disease— ♦ M. Colin Ard, UC San Diego; Steven D. Edland, UC San Diego
SPAIG Comn Organizer(s): SL01	nmittee s): Kelly H. Zou, Pfizer Inc. Challenges in Risk Analysis of Complex Syste Space Shuttle Challenger and Dirty Bombs to Drugs and Chemicals— Siddhartha Dalal,	s to Medical	2:30 p.m.	Alzheimer's Disease Neuroimaging Initiative: Statistical Challenges and Solutions—✦Sharon X. Xie, University of Pennsylvania; Matthew Thomas White, Boston Children's Hospital; Jarcy Zee, Arbor Research Collaborative for Health
			2:55 p.m.	Semi-Markov Models for Interval-Censored Transient Cognitive States with Backward Transition and Unknown Initial Time— Shaoceng Wei, University of Kentucky; Richard J. Kryscio, University of Kentucky
			3:20 p.m.	Disc: Chengjie Xiong, Washington University in St. Louis
			3:45 p.m.	Floor Discussion

Sunday

● Themed Session ■ Applied Session ◆ Presenter CC-Washington State Convention Center S-Sheraton Seattle GH-Grand Hyatt TCC-The Conference Center

Section on for Bayesian Association	CC-401 Its from Bayesian Analysis—Invited Bayesian Statistical Science, International Society In Analysis (ISBA), International Indian Statistical	Geostatis —Invite Section on	TCC-204 Up Response Surface Models for Big stical and Computer Simulation Data d Physical and Engineering Sciences, Quality and Pro- ection, Section on Statistics and the Environment,
	rina Vannucci, Rice University	Conference Organizer(s)	e on Statistical Practice Steering Committee): Robert B. Gramacy, The University of Chicago
2:05 p.m.	A Tractable State-Space Model for Symmetric Positive-Definite Matrices— Jesse Windle, Duke University; Carlos M. Carvalho, The University of Texas at Austin	Chair(s): Rol 2:05 p.m.	bert B. Gramacy, The University of Chicago Parallelizing Gaussian Process Calculations in R— ◆Christopher J. Paciorek, UC Berkeley; Benjamin
2:30 p.m.	Inference in Two-Piece Location-Scale Models with Jeffreys Priors—✦ Mark Steel, University of Warwick; Francisco Javier Rubio, University of Warwick		Lipshitz, UC Berkeley; Wei Zhu, IBM; Mr. Prabhat, Lawrence Berkeley National Laboratory; Cari Kaufman, UC Berkeley; Rollin Thomas, Lawrence Berkeley National Laboratory
2:55 p.m.	Bayesian Structure Learning in Sparse Graphical Models— Abdolreza Mohammadi , University of Groningen; Ernst C. Wit, University of Groningen	2:30 p.m.	Multi-Resolution Spatial Methods for Large Data Sets— \Rightarrow Doug Nychka, National Center for Atmospheric Research; Dorit Hammerling,
3:20 p.m.	Fixed-Form Variational Posterior Approximation Through Stochastic Linear Regression—◆ David A. Knowles, Stanford University; Tim Salimans, Algoritmica		National Center for Atmospheric Research; Zachary Thomas, The Ohio State University; William Kleiber, University of Colorado
3:45 p.m.	Floor Discussion	2:55 p.m.	Nearest-Neighbor Gaussian Process Models for Bayesian Inference on Large Spatio-Temporal Data—✦ Sudipto Banerjee, UCLA; Abhirup Datta, University of Minnesota; Andrew O. Finley,
5 CC-608 ■ ● Emerging Statistical Challenges in Revealing Hidden Heritability—Invited ENAR, Biometrics Section, International Indian Statistical As-		3:20 p.m.	Michigan State University Fast Methods for Creating Accurate Emulators via Sparse Grid Designs— Matthew Plumlee, Georgia Institute of Technology
sociation Organizer(s): Jung-Ying Tzeng, North Carolina State University Chair(s): Yun Li, The University of North Carolina at Chapel Hill		3:45 p.m.	Floor Discussion
2:05 p.m.	Integrative Genomic Analysis via Sparse Simultaneous Signal Detection— Hongzhe Li, University of Pennsylvania		CC-606 cent Developments in Regression with Predictors Subject to Censoring d
2:30 p.m.	Uncovering Genetic Architecture for Complex Diseases from Integrated Functional Genomics Analysis— ✦ Hongyu Zhao, Yale School of Public Health; Dongjun Chung, Medical University of South Carolina; Can Yang, Hong Kong Baptist University; Cong Li, Yale University; Qian Wang, Yale University; Joel Gelernter, Yale School of Medicine	tion on Star Organizer(s)	Statistics in Epidemiology, Biometrics Section, Sec- tistical Consulting): Jing Qian, University of Massachusetts Amherst ephine Asafu-Adjei, The University of North Carolina ill Biomarker Discovery with Highly Left-Censored Multiplex Immunoassay Data—✦Elizabeth Hill,
2:55 p.m.	A Method to Exploit the Structure of Genetic Ancestry Space to Enhance Case-Control Studies— ◆ Kathryn Roeder, ASA, IMS; Corneliu Bodea,	2:30 p.m.	Multiplex minutoassay Data—
3:20 p.m.	ASA, IMS Set-Based Inference for Gene-Environment Interaction in Longitudinal Studies—Seunggeun Lee, University of Michigan; Zihuai He, University of Michigan; Min Zhang, University of Michigan; ♦Bhramar Mukherjee, University of Michigan	2:50 p.m.	Random Censoring—
3:45 p.m.	Floor Discussion		Rochester

● Themed Session ■ Applied Session ◆ Presenter CC-Washington State Convention Center S-Sheraton Seattle GH-Grand Hyatt TCC-The Conference Center

A Big Data Approach for Integrative Analysis of

Two Different High-Throughput Genomic Data

Hopkins Bloomberg School of Public Health;

Bing He, Johns Hopkins Bloomberg School of

Types— Hongkai Ji, Johns Hopkins Bloomberg School of Public Health; Weigiang Zhou, Johns

- Semiparametric Approach for Regression with 3:20 p.m. Covariate Subject to Limit of Detection-+Bin Nan, University of Michigan; Shengchun Kong, Purdue University
- Floor Discussion 3:45 p.m.

8

CC-4C1

Floor Discussion

Public Health

10

3:35 p.m.

3:05 p.m.

CC-610

CC-4C3

Causal Estimates in Survival Analysis Using Instrumental Variables—Invited

Health Policy Statistics Section, Biometrics Section

Organizer(s): Todd MacKenzie, Dartmouth College

Chair(s): Christine Mauro, Columbia University

- 2:05 p.m. Simple Instrumental Variable Regression for Censored Data with Exposure-Dependent Censoring — Kwun Chuen Gary Chan, University of Washington; Dylan Small, University of Pennsylvania; Yijian Huang, Emory University 2:25 p.m. A Unifying Framework for Assessing Bias in Two-Stage Instrumental Variable Models-+Nandita Mitra, University of Pennsylvania; Fei Wan, University of Pennsylvania; Dylan Small, University of Pennsylvania 2:45 p.m. Using Instrumental Variables to Estimate a Cox's Proportional Hazards Regression Subject to Additive Confounding— Todd MacKenzie, Dartmouth College 3:05 p.m. Instrumental Variable Additive Hazard Models-✦ Jason Fine, The University of North Carolina Disc: Eric Tchetgen, Harvard University 3:25 p.m.
 - Floor Discussion 3:45 p.m.

11

Big Data in Seattle—Invited

Council of Chapters, International Indian Statistical Association, Conference on Statistical Practice Steering Committee, Section on Statistical Consulting, Committee on Applied **Statisticians**

Organizer(s): Steven Millard, Probability, Statistics, & Information Chair(s): Steven Millard, Probability, Statistics, & Information

2:05 p.m.	Trends in Computational Television Advertising— ✦ Brendan Kitts, Adap.tv
2:35 p.m.	Building a Big Data Visual Analytics System for Everyone— + Leland Wilkinson, Tableau Software
3:05 p.m.	The Truth Is Out There, but How Do We Dig It Out?—✦Mikhail Traskin, Amazon
3:35 p.m.	Floor Discussion

Bayesian Computation I—Invited

IMS, Section on Bayesian Statistical Science, International Society for Bayesian Analysis (ISBA)

Organizer(s): Christian P. Robert, Université Paris-Dauphine Chair(s): Mark Girolami, University of Warwick

2:05 p.m.	Rapid Mixing of Parallel MCMC— + Douglas VanDerwerken, Duke University; Scott Schmidler, Duke University
2:30 p.m.	Accelerating MCMC Schemes—
2:55 p.m.	Firefly Monte Carlo: Exact MCMC with Subsets of Data—✦Ryan P. Adams, Harvard University; Dougal Maclaurin, Harvard University
3:20 p.m.	Scalable Bayesian Inference with Hamiltonian Monte Carlo—✦Michael Betancourt, University of Warwick
3:45 p.m.	Floor Discussion

9 **CC-4C4** Computational/Statistical Methods for Integrative -Omics—Invited

WNAR, Biometrics Section

Organizer(s): Xianlong Sean Wang, Fred Hutchinson Cancer Research Center

Chair(s): Pei Wang, The Mount Sinai Hospital

- Tandem Mass Spectrum Identification via Cascaded 2:05 p.m. Search—♦William Stafford Noble, University of Washington; Attila Kertesz-Farkas, University of Washington; Uri Keich, University of Sydney
- Reconstructing Integrative Molecular Bayesian 2:35 p.m. Networks from Diverse Omics-+Jun Zhu, Icahn School of Medicine at Mount Sinai; Seungyeul Yoo, Icahn School of Medicine at Mount Sinai; Luan Lin, Icahn School of Medicine at Mount Sinai

Sunday

● Themed Session 🔳 Applied Session 🔶 Presenter 🛛 CC-Washington State Convention Center S-Sheraton Seattle GH-Grand Hyatt TCC-The Conference Center

12

CC-607 Undergraduate Curriculum: The Pathway to Sustainable Growth in Our Discipline—Invited Section on Statistical Education, Section on Teaching of Statis-

tics in the Health Sciences, Scientific and Public Affairs Advisory Committee

Organizer(s): Christopher J. Malone, Winona State University Chair(s): Nicholas Horton, Amherst College

- 2:05 p.m. The Undergraduate Curriculum of the Future-◆ Johanna Hardin, Pomona College
- 2:25 p.m. Using the Guidelines to Develop a New Undergraduate Program—◆ Stacey Hancock, UC Irvine
- Impact of the New ASA Undergraduate Curriculum 2:45 p.m. Guidelines on the Hiring of Future Undergraduates-◆ Robert Alan Vierkant, Mayo Clinic
- Common Themes in the Recently Adopted 3:05 p.m. Undergraduate and Master's Curriculum Recommendations-+John Bailer, Miami University
- Disc: Xiao-Li Meng, Harvard University 3:25 p.m.
- Floor Discussion 3:45 p.m.

13

CC-609

Recent Developments in Bayesian Medical Device and Drug Trials—Invited

Section on Medical Devices and Diagnostics, Section on Bavesian Statistical Science, Biometrics Section, International Society for Bayesian Analysis (ISBA)

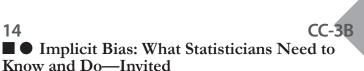
Organizer(s): Laura Thompson, FDA

Chair(s): Gene Anthony Pennello, FDA

2:05 p.m.	Detecting and Accounting for Violations of the
	Constancy Assumption in Noninferiority Clinical
	Trials—♦Joe Koopmeiners, University of
	Minnesota; Brian Hobbs, MD Anderson Cancer
	Center

- 2:35 p.m. Bayesian Nonparametric Models for Comparative Effectiveness—**♦**Gary L. Rosner, Johns Hopkins Medical Institution; Chenguang Wang, Johns Hopkins Medical Institution
- 3:05 p.m. Bayesian Analysis of Heterogeneous Treatment Effect in Patient-Centered Outcomes Research-◆ Ravi Varadhan, The Johns Hopkins University; Thomas A. Louis, Johns Hopkins Bloomberg School of Public Health/U.S. Census Bureau; Chenguang Wang, Johns Hopkins Medical Institution
- Disc: David Draper, UC Santa Cruz/eBay Research 3:05 p.m. Labs
- Floor Discussion 3:35 p.m.

Invited Panels 2:00 p.m.—3:50 p.m.



Caucus for Women in Statistics, Joint Committee on Women in the Mathematical Sciences, International Chinese Statistical Association, International Indian Statistical Association, Statistics Without Borders, Section on Statistical Consulting, Scientific and Public Affairs Advisory Committee

Organizer(s): Amanda Golbeck, University of Montana; Yulia R. Gel, The University of Texas at Dallas

Chair(s): Amanda Golbeck, University of Montana Panelists: ◆Nicholas P. Jewell, UC Berkeley

- ✦Judith Singer, Harvard University
- ✦Arlene Ash, University of Massachusetts
- ✦Jon Kettenring, Drew University

◆ Marcia Gumpertz, North Carolina State University

♦ Mary W. Gray, American University

Floor Discussion 3:45 p.m.

Topic-Contributed Sessions 2:00 p.m.—3:50 p.m.

15

CC-612

Novel Computational Approaches in Drug Safety Surveillance—Topic-Contributed **Biopharmaceutical Section, Biometrics Section**

Organizer(s): Susan Gruber, Reagan-Udall Foundation for the FDA Chair(s): Susan Gruber, Reagan-Udall Foundation for the FDA

- 2:05 p.m. Exploratory Data Analysis in Observational Data Utilizing Machine Learning-Based Approaches-◆Andrew Bate, Pfizer Inc. Which Needles Are Not in the Haystack? Linking 2:25 p.m. Evidence to Support the Establishment of a Reference Standard of Negative Controls for Pharmacovigilance— Aichard D. Boyce, University
 - of Pittsburgh; Erica Voss, Janssen R&D; Christian Reich, AstraZeneca; Nicholas Tatonetti, Columbia University; Patrick Ryan, Observational Health Data Sciences and Informatics
- Bayesian Assessment of Safety Profiles in Clinical 2:45 p.m. Trial Studies-+Judy Li, FDA; Wei-Chen Chen, FDA; Paul Mintz, FDA

● Themed Session ■ Applied Session ◆ Presenter CC-Washington State Convention Center S-Sheraton Seattle GH-Grand Hyatt TCC-The Conference Center

3:05 p.m.	Use of Design-Driven Automated Drug Safety Monitoring Systems to Obtain Causal, Multidatabase Estimates of Safety Risks— Jeremy Rassen, Aetion, Inc.	17 CC-212 ■ ● Theory and Methods for Massive Spatial Data—Topic-Contributed		
3:25 p.m.	Monstrous MCMC: Fully Bayesian Inference in Cyclops for Massive Observational Data Sets— ◆Trevor Shaddox, UCLA; Marc A. Suchard, UCLA	Section on Statistical Learning and Data Mining, International Indian Statistical Association, Korean International Statistical Society		
3:45 a.m.	Floor Discussion	Organizer(s): Soutir Bandyopadhyay, Lehigh University Chair(s): Steve Sain, National Center for Atmospheric Research		
 16 CC-611 Exploring Bayesian Approaches in Drug Clinical Trials—Topic-Contributed Biopharmaceutical Section, Section on Bayesian Statistical Science, International Society for Bayesian Analysis (ISBA), International Chinese Statistical Association, Biometrics Section Organizer(s): Freda Cooner, FDA/CDER Chair(s): Kathleen Fritsch, FDA 		2:05 p.m.	Spatial Modeling of the American Community Survey—✦Soutir Bandyopadhyay, Lehigh University; Tucker Sprague McElroy, U.S. Census Bureau; Doug Nychka, National Center for Atmospheric Research	
		2:25 p.m.	Likelihood Approximation and Model Quality Assessment for Large Environmental Data Sets— ✦Ying Sun, King Abdullah University of Science and Technology ; Michael L. Stein, The University of Chicago	
2:05 p.m.	Bayesian Adaptive Commensurate Prior Methods for Rare Disease and Pediatric Clinical Trials— Bradley	2:45 p.m.	Local Asymptotics for Kriging—✦William Kleiber, University of Colorado; Doug Nychka, National Center for Atmospheric Research	
	P. Carlin, University of Minnesota; Cynthia Basu, University of Minnesota; Brian Hobbs, MD Anderson Cancer Center	3:05 p.m.	Estimating a Low-Rank Covariance Matrix for Spatial Data— ◆ Tapabrata Maiti, Michigan State University; Siddhartha Nandy, Michigan State	
2:25 p.m.	The Role of Simulation in Designing Rare Disease Trials— ↓ Jason Connor, Berry Consultants		University; Chae Young Lim, Michigan State University	
2:45 p.m.	Bayesian Approaches for Benefit-Risk Assessment— ✦Ram Tiwari, FDA/CDER/OT/OB	3:25 p.m.	Computing Exact Gaussian Likelihoods for Markov Random Field Models— 4 Joseph Guinness, North Carolina State University; Ilse C.F. Ipsen, North	
3:05 p.m.	Bayesian Opportunities in Clinical Trials from an Industry Perspective—◆Fanni Natanegara, Eli Lilly and Company; Karen Price, Eli Lilly and Company	3:45 p.m.	Carolina State University Floor Discussion	
3:25 p.m.	Disc: Freda Cooner, FDA/CDER			
3:45 p.m.	Floor Discussion	18	TCC-202	
		■ ● No Complex Internation	on- and Semiparametric Methods for x Medical Data—Topic-Contributed hal Chinese Statistical Association, Biometrics Section b): Yuan Jiang, Oregon State University	
			ian Jiang, Oregon State University	
		2:05 p.m.	Accounting for Time Series Errors in Partially Linear Model with Single- or Multiple-Run—◆Chunming Zhang, University of Wisconsin - Madison; Yu Han, University of Wisconsin - Madison; Shengji Jia, University of Wisconsin - Madison	
		2:25 p.m.	Support Vector Classification with Missing Covariates—✦Michael C. Wu, Fred Hutchinson Cancer Research Center; Thomas G. Stewart, The University of North Carolina at Chapel Hill; Donglin Zeng, The University of North Carolina	
		2:45 p.m.	Covariate-Adjusted Genetic Association Testing	

for Binary Traits in the Presence of Population Structure— Duo Jiang, Oregon State University;

GENERAL PROGRAM SCHEDULE

Sheng Zhong, The University of Chicago; Mary Sara McPeek, The University of Chicago

- 3:05 p.m. Density Estimation in the Two-Sample Problem with Likelihood Ratio Ordering-+Tao Yu, National University of Singapore; Pengfei Li, University of Waterloo; Jing Qin, National Institute of Allergy and Infectious Diseases
- Partially Time-Varying Coefficient Proportional 3:25 p.m. Hazards Models with Time-Dependent Covariates Measured with Error— Xiao Song, University of Georgia; Lily Wang, Iowa State University
- Floor Discussion 3:45 p.m.

CC-3A 19

Bayesian Methods for Complex and High-Dimensional Data with Application to Analysis of RNA-Seq Data—Topic-Contributed Section on Bayesian Statistical Science, International Society for Bayesian Analysis (ISBA), Biometrics Section Organizer(s): Kin Fai Au, The University of Iowa

Chair(s): Kin Fai Au, The University of Iowa

2:05 p.m.	Bayesian Nonparametric Tests via Sliced Inverse
	Modeling—◆Jun S. Liu, Harvard University; Bo Jiang, Two-Sigma Investments Inc.; Chao Ye,
	Tsinghua University

- 2:25 p.m. Bayesian Variable Selection for Binary Outcomes in High-Dimensional Settings-+Wenyi Wang, MD Anderson Cancer Center; Amir Nikooienejad, Texas A&M University; Valen E. Johnson, Texas A&M University
- Statistical Inference Problems Arising from the 2:45 p.m. Availability of Multiple RNA-Seq Data Sets-✦Jingyi (Jessica) Li, UCLA
- Statistical Modeling of Splice Junction Expression in 3:05 p.m. RNA-Seq—◆Julia Salzman, Stanford University; Linda Szabo, Stanford University
- Identifying Genetic Variants That Regulate Gene 3:25 p.m. Expression: How to Ensure Reproducibility-♦ Chiara Sabatti, Stanford University
- Floor Discussion 3:45 p.m.

CC-308 20 Modern Advancements in Modeling and Inference of Correlated Functional Data -Topic-Contributed

Section on Nonparametric Statistics, Biometrics Section Organizer(s): Ana-Maria Staicu, North Carolina State University Chair(s): Arnab Maity, North Carolina State University

- 2:05 p.m. Generalized Multilevel Function-on-Scalar Regression and Principal Component Analysis-◆ Jeff Goldsmith, Columbia University; Vadim Zipunnikov, Johns Hopkins Bloomberg School of Public Health; Jennifer Schrack, Johns Hopkins Bloomberg School of Public Health
- Simple Fixed-Effects Inference for Complex 2:25 p.m. Functional Models-+So Young Park, North Carolina State University; Ana-Maria Staicu, North Carolina State University; Luo Xiao, The Johns Hopkins University; Ciprian Crainiceanu, The Johns Hopkins University
- Principal-Component-Based Functional Linear Mixed 2:45 p.m. Models—**♦** Sonja Greven, LMU; Jona Cederbaum, Ludwig Maximilians University Munich; Haochang Shou, University of Pennsylvania
- 3:05 p.m. Semiparametric Functional Mixed Models for Longitudinal Functional Data, with Application to Glaucoma Data-+Wonyul Lee; Jeffrey Morris, MD Anderson Cancer Center; Veera Baladandayuthapani, MD Anderson Cancer Center
- Bayesian Nonparametric Functional Models for 3:25 p.m. High-Dimensional Genomics Data—+Veera Baladandayuthapani, MD Anderson Cancer Center; Jeffrey Morris, MD Anderson Cancer Center; Lin Zhang, MD Anderson Cancer Center; Keith Baggerly, MD Anderson Cancer Center; Hongxiao Zhu, Virginia Tech

Floor Discussion 3:45 p.m.

CC-206

21 Methodological Challenges in Consumer Payment Surveys—Topic-Contributed

Survey Research Methods Section, SSC, Business and Economic Statistics Section

Organizer(s): Kyle Vincent, Bank of Canada

Chair(s): Kyle Vincent, Bank of Canada

2:05 p.m.	Variance Estimation for Survey-Weighted Data Using Bootstrap Resampling Methods: 2013 Methods-of- Payment Survey Questionnaire— Heng Chen; Rallye Shen, Bank of Canada
2:25 p.m.	Estimation and Calibration from Multiple Data Sources: Linking Payment Volumes and User Type Allocations from Different Survey Vantage Points— ◆Geoffrey Gerdes, Federal Reserve Board
2:45 p.m.	Assimilating Dual-Panel Surveys to Generate Population Estimates— ♦Marcin Hitczenko ,
3:05 p.m.	Validating Survey Data Using Benford's Law— ✦Kevin Foster, Federal Reserve Bank of Boston

- In Love with the Debit Card, but Still Married to 3:25 p.m. Cash—**Carin Van Der Cruijsen; Nicole Jonker**, De Nederlandsche Bank; Lola Hernandez, De Nederlandsche Bank
- Floor Discussion 3:45 p.m.

22 **TCC-101** Statistical Analysis of Women's Sports -Topic-Contributed

Section on Statistics in Sports

Organizer(s): Michael Schuckers, St. Lawrence University Chair(s): Ben Baumer, Smith College

2:05 p.m.	Senior Swim Competition Times— David Doane , Oakland University; Kevin Murphy, Oakland University
2:25 p.m.	Are Women Professional Tennis Players Really Less Consistent Than Male Players?— Stephanie Kovalchik, RAND Corporation
2:45 p.m.	A Comparison of Probabilistic Rating Systems for Women's Beach Volleyball— Ark Glickman , Boston University; Jonathan Hennessy, The Houston Rockets
3:05 p.m.	Floor Discussion

23

CC-2B

The Fed's Forecasts—Topic-Contributed

Business and Economic Statistics Section, Scientific and Public Affairs Advisory Committee

Organizer(s): Neil R. Ericsson, Federal Reserve Board Chair(s): Carol Corrado, The Conference Board

Washington University

2:05 p.m.	Forecast Error Monetary Policy Shocks—◆Tara Sinclair, The George Washington University; Pao-Lin Tien, Wesleyan University; Edward N. Gamber, Congressional Budget Office
2:25 p.m.	The Distribution of Inflation Forecast Errors— ✦Julie K. Smith, Lafayette College; Edward N. Gamber, Lafayette College; Jeffrey Liebner, Lafayette College
2:45 p.m.	Evaluating the Efficiency of the FOMC's New Economic Projections— Natsuki Arai, National Chengchi University
3:05 p.m.	Greenbook Forecasts and the Business Cycle— ✦ Frederick Joutz; Neil R. Ericsson, Federal Reserve Board; Tara Sinclair, The George

3:25 p.m. Detecting and Estimating Time-Varying Bias in the Fed's International Greenbook Forecasts-+Neil R. Ericsson, Federal Reserve Board; Emilio J. Fiallos, Rutgers University; J. E. Seymour, Federal Reserve Board

Floor Discussion 3:45 p.m.

24

CC-304

CC-616

Statistical Methods for Remote Sensing of the Environment II: The Carbon Cycle —Topic-Contributed

Section on Statistics and the Environment

Organizer(s): Amy Braverman, Jet Propulsion Laboratory Chair(s): Amy Braverman, Jet Propulsion Laboratory

- 2:05 p.m. Uncertainty Quantification for the Orbiting Carbon Observatory-2 Remote Sensing Retrieval-◆ Jonathan Hobbs, California Institute of Technology; Amy Braverman, Jet Propulsion Laboratory; Noel Cressie, University of Wollongong; Robert Granat, Jet Propulsion Laboratory, California Institute of Technology; Michael Gunson, Jet Propulsion Laboratory, California Institute of Technology
- Bayesian Approach to CO₂ Retrievals for the OCO-2 2:25 p.m. Instrument Using a Surrogate Forward-Model-◆ Jenny Brynjarsdottir, Case Western Reserve University; Amy Braverman, Jet Propulsion Laboratory; Jonathan Hobbs, California Institute of Technology
- 2:45 p.m. Spatio-Temporal Data Fusion for Massive Multivariate Remote Sensing Data-+Hai Nguyen, Jet Propulsion Laboratory; Matthias Katzfuss, Texas A&M University; Noel Cressie, University of Wollongong; Amy Braverman, Jet Propulsion Laboratory
- 3:05 p.m. Sources and Sinks of Carbon Dioxide from Remote Sensing: A Spatial Analysis— Sandy Burden, University of Wollongong; Noel Cressie, University of Wollongong
- Disc: Snigdhansu Chatterjee, University of 3:25 p.m. Minnesota

Floor Discussion 3:45 p.m.

25

Recent Development in Personalized Medicine—Topic-Contributed

Biometrics Section, ENAR, International Indian Statistical Association

Organizer(s): Rui Song, North Carolina State University Chair(s): J. McLean Sloughter, Seattle University

GENERAL PROGRAM SCHEDULE

Seattle JSM 2015

● Themed Session ■ Applied Session ◆ Presenter CC-Washington State Convention Center S-Sheraton Seattle GH-Grand Hyatt TCC-The Conference Center

2:05 p.m. On Estimation of Optimal Treatment Regimes for Maximizing T-Year Survival Probability—✦ Rui Song, North Carolina State University; Runchao Jiang, North Carolina State University; Wenbin Lu, North Carolina State University; Marie Davidian, North Carolina State University

2:25 p.m. Regression Analysis for Cumulative Incidence Function Under Two-Stage Randomization—✦Yu Cheng, University of Pittsburgh; Idil Yavuz, Dokuz Eylul University

2:45 p.m. Estimating the Optimal Treatment Sequence for Graft-Versus-Host Disease Following Stem Cell Transplantation—♦ Erica Moodie, McGill University; David Stephens, McGill University; Elizabeth Krakow, McGill University

- 3:05 p.m. Q-Learning Residual Analysis—✦ Bibhas Chakraborty, Duke University; Ashkan Ertefaie, University of Pennsylvania; Susan Shortreed, Group Health Research Institute
- 3:25 p.m. Building Treatment Policies with Incomplete Data from SMART Studies—✦Min Qian, Columbia University; Eric Laber, North Carolina State University
- 3:45 p.m. Floor Discussion

26

CC-205

Recent Advances in Neuroimaging Data Analysis—Topic-Contributed

Section on Statistics in Imaging, Biometrics Section Organizer(s): Jian Kang, Emory University

Chair(s): Jian Kang, Emory University

- 2:05 p.m. Improved Activation Detection in fMRI—✦Ranjan Maitra, Iowa State University; Alejandro Murua, University of Montreal
- 2:25 p.m. Bayesian Hierarchical Variable Selection for Genome-Wide Association Studies—◆Yize Zhao, SAMSI; Hongtu Zhu, The University of North Carolina at Chapel Hill; Zhaohua Lu, Penn State; Rebecca C. Knickmeyer, The University of North Carolina; Fei Zou, The University of North Carolina
- 2:45 p.m. Incorporating Spatial Dependence into Bayesian Multiple Testing of Statistical Parametric Maps in Functional Neuroimaging—✦Andrew Brown, Clemson University; Nicole A. Lazar, University of Georgia; Gauri S. Datta, University of Georgia/U.S. Census Bureau; Woncheol Jang, Seoul National University; Jennifer E. McDowell, University of Georgia
- 3:05 p.m. Semiparametric Bayes Graphical Models Incorporating Covariates with Applications to Imaging Genetics—✦ Suprateek Kundu, Emory University; Jian Kang, Emory University

3:25 p.m.	A Parsimonious Differential Brain Connectivity Network Detection Method— ◆Shuo Chen, University of Maryland
3:45 p.m.	Floor Discussion

27

CANCELLED: Health Insurance and Medicare—Topic-Contributed

Social Statistics Section, Health Policy Statistics Section, Biometrics Section

Organizer(s): James Noon, U.S. Census Bureau

3:25 p.m. Floor Discussion

Contributed Sessions 2:00 p.m.—3:50 p.m.

28

CC-307

CC-203

Semiparametric Inference—Contributed

Chair(s): Jacob Konikoff, UCLA

2:05 p.m.	Survival Time Estimates Deduced from Integral Equations— + Gerhard Dikta, Fachhochschule Aachen
2:20 p.m.	Empirical Likelihood Ratio for Differentiable Statistical Functional in Terms of Cumulative Hazard—◆Zhiyuan Shen, University of Kentucky; Mai Zhou, University of Kentucky
2:35 p.m.	Weighted Bootstrap and Kernel Density Estimation— ◆ Bo Liu; Majid Mojirsheibani, California State University at Northridge
2:50 p.m.	Kernel Regression Estimation for Incomplete Data— ✦Timothy Reese; Majid Mojirsheibani, California State University at Northridge
3:05 p.m.	Symmetric Log-Concave Density Estimation and Mixture Modeling— Charles Doss, University of Minnesota; Fadoua Balabdaoui, Ceremade, Universite Paris Dauphine
3:20 p.m.	Nonparametric Identifiability of Finite Mixture Models with Covariates—◆Zheyu Wang, The Johns Hopkins University; Xiao-Hua Zhou, University of Washington
3:35 p.m.	Efficient Estimation in a Heteroskedastic Single- Index Model— Junli Lin, Penn State

● Themed Session ■ Applied Session ◆ Presenter CC-Washington State Convention Center S-Sheraton Seattle GH-Grand Hyatt TCC-The Conference Center

29	CC-214		Ruth Jajosky, CDC; Willie Anderson, CDC; Dey Achintya, CDC; Umed Ajani, CDC
Bayesian Theory and Foundations— Contributed Section on Bayesian Statistical Science, International Society for Bayesian Analysis (ISBA), International Indian Statistical Association		2:50 p.m.	Parametric Tests of Equality of Several Univariate and/or Multivariate Frequency Distributions and Several Transition Frequency Matrices and Several Contingency Tables—✦Mian Adnan, Ball State University
Chair(s): Na	tesh Pillai, Harvard University	3:05 p.m.	Sieve Maximum Likelihood Estimation Using B-Spline Smoothing in the Generalized Linear Models with an
2:05 p.m.	An Efficient Method for Model Selection—✦Arnab Maity, Northern Illinois University; Sanjib Basu, Northern Illinois University	3:20 p.m.	Unknown Link Function— + Mengdie Yuan, FDA Statistical Analysis of Sparse Bioequivalence Study
2:20 p.m.	Risk Factors Assessment and Bayesian Model Averaging with Hyperprior Structures in Matched Case-Control Studies—✦Yi Mu, CDC		with Pharmacokinetics Endpoints—
2:35 p.m.	On the Use of Grouped Covariate Regression in Oversaturated Models—✦ Stephen Loftus, Virginia Tech; Leanna House, Virginia Tech; Lisa Belden, Virginia Tech; Jeni Walke, Virginia Tech; Matt Becker, Virginia Tech	3:35 p.m.	Multidimensional Classification with Semiparametric Mixture Model—✦Ao Yuan, NIH; Chunxiao Zhou, NIH
2:50 p.m.	Bayesian Variable Selection in Quantile Regression	31	CC-310
2.50 p.m.	Using the Savage-Dickey Density Ratio—Man-Suk Oh, Ewha Womans University; ◆Jungsoon Choi, Hanyang University	Special Session: Student Paper Award—Contributed Section on Nonparametric Statistics, International Indian Sta- tistical Association	
3:05 p.m.	Standard Errors and Selection of Tuning Parameters for Bayesian Lassos Using Geometrically Ergodic	Chair(s): Ursula U. Müller, Texas A&M University	
	Gibbs Samplers—✦Sounak Chakraborty, University of Missouri - Columbia	2:05 p.m.	A Subsampled Double Bootstrap for Massive Data— Srijan Sengupta, University of Illinois at Urbana-
3:20 p.m.	Methods for Comparing and Improving Low- Dimensional Embeddings— ♦ Chris DuBois, Dato		Champaign; Stanislav Volgushev, Ruhr University Bochum; Xiaofeng Shao, University of Illinois at Urbana-Champaign
3:35 p.m.	On the Null Distribution of Bayes Factors for Bayesian Linear Regression—◆QUAN Zhou, Baylor College of Medicine; Yongtao Guan, Baylor College of Medicine	2:20 p.m.	Post-Regularization Confidence Bands for High- Dimensional Nonparametric Models with Local Sparsity—✦Junwei Lu, Princeton University; Mladen Kolar, The University of Chicago; Han Liu, Princeton University
30	CC-210	2:35 p.m.	Variable Selection in Function-on-Scalar
30 CC-210 Statistical Inference—Contributed Government Statistics Section			Regression—✦Yakuan Chen, Columbia University; Jeff Goldsmith, Columbia University; Todd Ogden, Columbia University
Chair(s): Jeffrey Gonzalez, Bureau of Labor Statistics		2:50 p.m.	Efficient and Adaptive Linear Regression in Semi- Supervised Settings—✦Abhishek Chakrabortty, Harvard University; Tianxi Cai, Harvard University
2:05 p.m.	Comparison of Frequentist and Bayesian Methods for Testing Measurement Invariance Between Groups— ◆ Dmitriy Poznyak, Mathematica Policy Research	3:05 p.m.	Two-Way Hazards Model for Call Center Waiting Times— ♦ Gen Li, The University of North Carolina
2:20 p.m.	Tolerance Limits Under Normal Mixtures: Application to the Evaluation of Nuclear Power Plant Safety and to the Assessment of Circular Error		at Chapel Hill; Jianhua Huang, Texas A&M University; Haipeng Shen, The University of North Carolina at Chapel Hill
	Probable—✦Zachary Zimmer; Thomas Mathew, University of Maryland, Baltimore County; DoHwan Park, University of Maryland, Baltimore County	3:20 p.m.	Fused Lasso Additive Model—✦Ashley Petersen, University of Washington; Daniela Witten, University of Washington; Noah Simon, University of Washington
2:35 p.m.	Comparing Aberration Detection Algorithms for Robust Weekly Monitoring of Notifiable Diseases— ✦ Hong Zhou, CDC; Howard Burkom, The Johns Hopkins University; Susan Katz, CDC;	3:35 p.m.	A New Notion of Depth and Central Regions for Functional Data— ♦ Naveen Narisetty, University of Michigan; Vijay Nair, University of Michigan

● Themed Session ■ Applied Session ◆ Presenter CC-Washington State Convention Center S-Sheraton Seattle GH-Grand Hyatt TCC-The Conference Center

32 Analysis	CC-306 of Extreme Values—Contributed		✦Tomohiro Shinozaki, The University of Tokyo; Yutaka Matsuyama, The University of Tokyo
Section on	Statistics and the Environment ward Boone, Virginia Commonwealth University	3:05 p.m.	Doubly Robust Estimation of Causal Effects Using Primal-Dual Optimization—◆Qingyuan Zhao, Stanford University; Daniel Percival, Google
2:05 p.m.	Downscaling Extremes for Fire Risk Assessment— ✦ Benjamin Shaby, Penn State	3:20 p.m.	Exact Confidence Intervals in the Presence of Interference— Joseph Rigdon, Stanford University; Michael Hudgens, The University of
2:20 p.m.	Assessing Regional Climate Models' Ability to Produce Extreme Precipitation—Dan Cooley, Colorado State University; Grant Weller, Savvysherpa, Inc.	3:35 p.m.	North Carolina at Chapel Hill Floor Discussion
2:35 p.m.	Quantifying Distributional Changes Daily Surface Temperature Observations— + Martin Tingley,	34 Mode F	CC-2/
2:50 p.m.	Bayesian Hierarchical Modeling of Extreme Low Temperatures in Northern Finland— + Emeric Thibaud, Colorado State University; Anthony C. Davison, Ecole Polytechnique Fédèrale de Lausanne	Mode Effects—Contributed Survey Research Methods Section, Committee on Applied Statisticians Chair(s): Frank Potter, Mathematica Policy Research	
3:05 p.m.	Probabilistic Modeling and Inference for Extreme Rainfall Episodes in Central America— + Luis Cid- Serrano, Universidad del Bio Bio	2:05 p.m.	Mode Effects in American Trends Panel: A Closer Look at the Person-Level and Item-Level Characteristics— \$ Stanislav Kolenikov, Abt SRBI;
3:20 p.m.	Changes in Extreme Temperatures Under Increased CO2 in Millennial-Scale Climate Simulations— ✦Whitney Huang, Purdue University; Michael		Kyley McGeeney, Pew Research Center; Scott Keeter, Pew Research Center; Courtney Kennedy, Abt SRBI
	L. Stein, The University of Chicago; Elisabeth Moyer, The University of Chicago; Shanshan Sun, The University of Chicago; David McInerney, University of Adelaide	2:20 p.m.	A Close Look at the Interview Length for Cell and Landline Telephone Surveys: The Case of the California Health Interview Survey—✦Jennifer Kali Westat; Ismael Flores-Cervantes, Westat
3:35 p.m. 33 • SIE C	Floor Discussion CC-605 C1: Causal Inference—Contributed	2:35 p.m.	Analyzing Mode Effects by Using R-Indicators of Propensity Models—✦Ying Li, NORC at the University of Chicago; Michael Stern, NORC at th University of Chicago; Fang Wang, NORC at the University of Chicago; Ipek Bilgen, NORC at the
	Statistics in Epidemiology, Biometrics Section cole Carnegie, University of Wisconsin - Milwaukee		University of Chicago
2:05 p.m.	Nonparametric Methods for Doubly Robust Estimation of Continuous Treatment Effects—	2:50 p.m.	Comparison of Landline and Cell Phone Response Patterns from a Call-Back Telephone Survey: Behavioral Risk Factor Surveillance System (BRFSS) and Asthma Call-Back Survey (ACBS)— * Xiaoting Qin, CDC
	Perelman School of Medicine; Zongming Ma, The Wharton School; Matthew McHugh, University of Pennsylvania; Dylan Small, University of Pennsylvania	3:05 p.m.	Does the Timing of the Mode Switch Matter in a Mixed-Mode Survey? Results from an Experiment— ◆James Wagner, University of Michigan; Heather M. Schroeder, Institute for Social Research; Andrew Piskorowski, University of Michigan
2:20 p.m.	Robust Confidence Intervals with Invalid Instruments—	3:20 p.m.	Survey Treatments and Response Modes: Bayesian Survival Analysis with Competing Risks—✦Hiroaki Minato, U.S. Energy Information Administration
2:35 p.m.	Extending Heckman's Treatment Model to Nonadditive Treatment Effects—✦Andrew Justin Spieker, University of Washington; Joseph Chris Delaney, University of Washington; Robyn McClelland, University of Washington	3:35 p.m.	Effect of Data-Collection Mode on Response Rates and Data Quality in Voting Survey of Active Duty Military— David McGrath, DOD/DMDC; Tim Markham, Research, Surveys, and Statistics Center; Eric Falk, Research, Surveys, and Statistics
2:50 p.m.	Doubly Robust Standardization in Cohort Studies with a Binary Exposure and Censored Events—		Center; Kim Hylton, Research, Surveys, and Statistics Center; Fawzi Al Nassir, Research, Surveys, and Statistics Center

● Themed Session ■ Applied Session ◆ Presenter CC-Washington State Convention Center S-Sheraton Seattle GH-Grand Hyatt TCC-The Conference Center

Survey Res	CC-204 and Coverage Issues—Contributed search Methods Section, Government Statistics Section, Vithout Borders, Committee on Applied Statisticians	2:05 p.m.
	enneth Pick, U.S. Census Bureau	2:20 p.m.
2:05 p.m.	How Can We Produce Estimates When We Can't Call You? Revisiting Methods to Adjust for the Phoneless Population— Meena Khare, National Center for Health Statistics; Nadarajasundaram Ganesh,	2:35 p.m.
	NORC at the University of Chicago; Kennon Copeland, NORC at the University of Chicago; Wei Zeng, NORC at the University of Chicago; Xian Tao, NORC at the University of Chicago; James A. Singleton, NCIRD/CDC	2:50 p.m.
2:20 p.m.	Got a Phone Number? Examining the Reliability and Accuracy of Phone Number Append Propensity Models for ABS Samples— Trent Buskirk , Marketing Systems Group; Kristen Olson, University of Nebraska - Lincoln	3:05 p.m.
2:35 p.m.	ABS Coverage Evaluation: Recommendations for Evaluating the Household Coverage of Address- Based Sampling (ABS) Frames— Joseph McMichael, RTI International	3:20 p.m.
2:50 p.m.	Assessing the Impact of Using a Single-Frame Cell Phone Sample Design for the National Immunization Survey—✦ Wei Zeng, NORC at the University of Chicago; Kirk Wolter, NORC at the University of Chicago; Xian Tao, NORC at the University of Chicago; Elizabeth Ormson, NORC at the University of Chicago; Nadarajasundaram Ganesh, NORC at the University of Chicago; Zhen Zhao, CDC; Meena Khare, National Center for Health Statistics; Laurie Elam-Evans, CDC; David Yankey, CDC; Jenny Jeyarajah, CDC; Holly A. Hill, CDC	3:35 p.m. 37 Modern Data
3:05 p.m.	Can We Hit the Mark? Using Commercial and Publicly Available Data to Target Specific Populations— Ned English, NORC at the University of Chicago; Alicia Frasier, NORC at the University of Chicago; Trent Buskirk, Marketing Systems Group; Davod Malarek, MSG	Data Biometric Chair(s): Yu 2:05 p.m.
3:20 p.m.	An Evaluation of Ported Telephone Numbers in the 2013 California Health Interview Survey—✦Greg Norman, Westat; Ismael Flores Cervantes, Westat	
3:35 p.m.	2016 Sample Redesign of the National Health Interview Survey— Chris Moriarity, National Center for Health Statistics; Van Parsons, National Center for Health Statistics	2:20 p.m.
Applica	CC-615 nces in Survival Analysis with Health tions—Contributed s Section, International Indian Statistical Association	2:35 p.m.
	ndy (Ai) Ni, The University of North Carolina at Chapel Hill	2:50 p.m.

2:35 p.m.	A Predictive Biomarker Model for Subgroup Selection—✦Yu-Chuan Chen, FDA/NCTR; James J. Chen, FDA/NCTR
2:50 p.m.	Efficient Likelihood-Based Estimation Approach for an Accelerated Failure Time Model with Case-Cohort and Nested Case-Control Sampling—◆Suhyun Kang, North Carolina State University; Wenbin Lu, North Carolina State University
3:05 p.m.	On Matching Strategies and Absolute Risk Estimation for Nested Case Control Studies in Survival Analysis—✦Hongying Li, UC San Diego; Ruth Patterson, UC San Diego Moores Cancer Center; Loki Natarajan, UC San Diego Moores Cancer Center
3:20 p.m.	Bayesian Dynamic Survival Model with Covariate- Varying Coefficients and Its Applications to Epidemiologic Research— Jianghua He, University of Kansas Medical Center
3:35 p.m.	An Improved Two-Stage Procedure to Compare Two or More Hazard Curves—◆Zhongxue Chen, Indiana University - Bloomington; Hanwen Huang, University of Georgia; Peihua Qiu, University of Florida

An Examination of Spatial Scan Statistics Based on Time-to-Event Data—✦Iram Usman, University of Alberta; Rhonda Jean Rosychuk, University of

Changepoint— Sayan Dasgupta; Ying Qing Chen,

Methods for Time-to-Event Analysis with

Fred Hutchinson Cancer Research Center

Alberta

37 CC-614 Modern Approaches to Analysis of Correlated Data—Contributed

Biometrics Section, International Indian Statistical Association Chair(s): Yue Zhang, University of Utah

Misspecification in Generalized Linear Mixed Models with Correlated Random Effects Based on Randomization-+Mohammad Zakir Hossain, University of London; Heiko Grossmann, University of London; Steven G. Gilmour, University of Southampton A PRESS Statistic for Working Correlation Structure Selection in Generalized Estimating Equations-A.H.M. Mahbub Latif, University of Dhaka; + John Preisser, The University of North Carolina Analysis of Intraclass Correlation Coefficients for Correlated Binomial Data from Several Treatment Groups—**♦** Krishna Saha, Central Connecticut State University; Debaraj Sen, Concordia University Model Selection for Longitudinal Data with Time-Dependent Covariates Using Generalized Method

of Moments— Maryann Shane, University of Northern Colorado

- Modeling the Change in the Multivariate Relationship 3:05 p.m. Between a Binary and a Continuous Response Over Time-Scott Kreider,
- Modeling Clustered Bivariate Binary Outcome: 3:20 p.m. Application to the Joint Modeling of HCV and HIV University; Paul Bezandry, Howard University; Victor Apprey, Howard University; John Kwagyan, Howard University
- Identifying the Mean-Variance Relationship in 3:35 p.m. Logistic Regression Models— Katherine Cai, Arizona State University

38 **CC-613** Applications in Biological and Health Data— Contributed

Biometrics Section, Section on Statistics and the Environment, **Statistics Without Borders**

Chair(s): Kenneth Wilkins, NIH

2:05 p.m.	Nonlinear Time Series Analysis of Aphid
	Dynamics-Bahman Shafii, University of Idaho;
	◆ John Merickel, University of Idaho

- A Discriminant Function for Renal Inflammatory 2:20 p.m. Activity Associated with Lupus Nephritis— Alice Hinton, The Ohio State University; H.N. Nagaraja, The Ohio State University; Brad Rovin, The Ohio State University Medical Center
- Regional Analysis of the Cancer Mortality Rates in 2:35 p.m. the United States-+ Doo Young Kim, University of South Florida; Chris P. Tsokos, University of South Florida
- Evaluation of the Evolution of Survival for Two 2:50 p.m. Groups of Breast Cancer Patients-+Sandra Ramirez, Pontificia Universidad Javeriana Seccional Cali; Luis Cid-Serrano, Universidad del Bio Bio; Marcela Valdes Guerra, Universidad del Bio Bio; Jose Steinberg, Hospital Las Higueras
- 50-Year Trends and State Variation in Socioeconomic 3:05 p.m. and Racial/Ethnic Inequalities in U.S. Infant Death Rates, 1960 to 2010— Yuen Yi Lee, University of Technology, Sydney; Jarvis Chen, Harvard University; Brent Coull, Harvard University; Linda Valeri, Harvard University; Nakul Singh, Harvard University; Sofia Gruskin, Harvard University; Jason Beckfield, Harvard University; Nancy Krieger, Harvard University
- 3:20 p.m. Universal and Individual Characteristics of Postural Sway During Quiet Stance in Healthy Young Adults— Charles Smith, North Carolina State University; Tomohisa Yamamoto, Osaka University; Taishin Nomura, Osaka University

Effects of Beta Blockers on Hospital Admission 3:35 p.m. Rates and Cost-+Naihui Zhou, Columbia University; Ronald Low, MetroPlus; Shunsuke Ito, New York City Health and Hospitals Corporation; Van Dunn, MetroPlus

39

CC-213 Computing with Graph, Process, and Other Nonstandard Data—Contributed

Section on Statistical Computing, Section on Statistics in Defense and National Security

Chair(s): Xiaoqiang Xue, Quintiles

- 2:05 p.m. Spatiotemporal Detection of Unusual Human Population Behavior Using Mobile Phone Data-✦Adrian Dobra, University of Washington
- Guidelines for Generating Right-Censored Outcomes 2:20 p.m. from a Cox Model Extended to Accommodate Time-Varying Covariates-+Maria Montez-Rath, Stanford University School of Medicine; Kristopher Kapphahn, Stanford University; Maya Mathur, Stanford University School of Medicine; Aya Mitani, Boston University; David Hendry, Aarhus Universitet Institut for Statskundskab; Manisha Desai, Stanford University
- Spatial Distribution of Line Faults and Its 2:35 p.m. Applications-+Toshinari Kamakura, Chuo University

2:50 p.m. Mixture Link Models for Binomial Data with Overdispersion-+Andrew M. Raim, U.S. Census Bureau; Nagaraj K. Neerchal, University of Maryland, Baltimore County; Jorge G. Morel, University of Maryland, Baltimore County

- A Normal-Mixture Model with Random Effects 3:05 p.m. for Analyzing Heart Rate Variability-+Jessica Ketchum, Georgia Regents University; Alvin Best, Virginia Commonwealth University; Viswanathan Ramakrishnan, Medical University of South Carolina
- A Comparison of Methods for Correlating Two 3:20 p.m. Variables in the Presence of Nondetects-+Stephen Looney, Georgia Regents University; Courtney E. McCracken, Emory University
- A User Study Evaluating Recommender Systems in a 3:35 p.m. Digital Library for Older Adults-+Amy K. Atwood, University of Wisconsin - Madison; Adam Maus, University of Wisconsin - Madison

40

Student/GTA Attitudes and Performance: **Research Findings—Contributed** Section on Statistical Education

Chair(s): Aimee Schwab, Xavier University

● Themed Session ■ Applied Session ◆ Presenter CC-Washington State Convention Center S-Sheraton Seattle GH-Grand Hyatt TCC-The Conference Center

2:05 p.m.	Statistics Graduate Teaching Assistants: What
	Research Suggests About Their Training and
	Development as Teachers—♦Nicola Justice,
	University of Minnesota

- 2:20 p.m. Comparing Student Performance in Blended and Traditional Courses: Does Prior Academic Achievement Matter?—◆James R. Schmidt, University of Nebraska - Lincoln; Carlos J. Asarta, University of Delaware
- 2:35 p.m. Active Learning Techniques with Applications to a Statistics Classroom—✦ Ashlyn Munson; John Hutchinson, Rice University; Carrie Obenland Owens, Rice University; Lesa Tran, Rice University; Kristi Kincaid, Rice University
- 2:50 p.m. Using the SATS (Survey of Attitudes Toward Statistics) to Predict Student Grades—✦Anne Michele Millar, Mount Saint Vincent University; Marjorie E. Bond, Monmouth College
- 3:05 p.m. Looking Deeper into Student's Engagement, Learning Style, and Attitudes—✦ Chand Chauhan, Indiana University Purdue University Fort Wayne; Yvonne Zubovic, Indiana University Purdue University Fort Wayne
- 3:20 p.m. Students' Perception on Challenge-Based Instruction—✦ Fernando Flor; Xiaohui Wang, The University of Texas Pan American
- 3:35 p.m. Floor Discussion

41

CC-201

High-Dimensional Applications—Contributed

Section on Statistical Learning and Data Mining, Section on Statistics in Defense and National Security

Chair(s): Hsin-Cheng Huang, Institute of Statistical Science

2:05 p.m.	Mapping Epistasis and Plasticity for Quantitative
	Genetic Shape Variation Using Tree-Structured
	Models— • Xiaotian Dai; Guifang Fu, Utah State
	University

- 2:20 p.m. An Actor-Critic Contextual Bandit Algorithm for Personalized Interventions Using Mobile Devices— ◆Huitian Lei, University of Michigan; Ambuj Tewari, University of Michigan; Susan A. Murphy, University of Michigan
- 2:35 p.m. Getting Your Photo 'Explored' on Flickr: A Predictive Model Using Photo Metadata—◆Enayetur Raheem, University of Northern Colorado; Niloofar Ramezani, University of Northern Colorado
- 2:50 p.m. Comparison of R and Vowpal Wabbit for Click Prediction in Display Advertising—✦ Jaimyoung Kwon, AOL Advertising; Bin Ren, AOL Platforms; Rajasekhar Cherukuri, AOL Platforms; Marius Holtan, AOL Platforms

- 3:05 p.m. Judgement Post-Stratification to Improve Inference of Link-Tracing Samples with Applications to Network Data—✦ Ran Wei, The Ohio State University; Elizabeth Stasny, The Ohio State University; David Sivakoff, The Ohio State University
- **3:20 p.m.** Album Recommendation System Based on Random Forest Method and Mixed Effect Model—◆Taikgun Song; Sanghoon Cho, Iowa State University; Hyeongseon Jeon, Iowa State University
- 3:35 p.m. Bayesian Estimation of Sufficient Dimension-Reduction Space—✦Moumita Karmakar, University of Maryland, Baltimore County; Kofi Placid Adragni, University of Maryland, Baltimore County

42 CC-620 Adaptive Design 1—Contributed

Biopharmaceutical Section, Biometrics Section

Chair(s): Grace West, Amgen

e e	2:05 p.m.	Estimation of Treatment Effect in a Sub-Population: An Empirical Bayes Approach—✦Changyu Shen, Indiana University; Xiaochun Li, Indiana University School of Medicine; Jaesik Jeong, Chonnam National University
_	2:20 p.m.	An Innovative Solution to Address Missing Data Problem to Estimate the Immune Response in Vaccine Trials—✦Manoj Thakur, Sanofi Pasteur; John Jezorwski, Sanofi Pasteur; Robert D. Small, Sanofi Pasteur
1	2:35 p.m.	Evaluation of Stability in Thresholds Based on ROC Analysis—✦Jingjing Gao, AbbVie; Narinder Nangia, AbbVie
	2:50 p.m.	Two-Stage Phase IIa to Phase IIb Seamless Transition Design—✦ Haolun Shi, The University of Hong Kong; Guosheng Yin, The University of Hong Kong
	3:05 p.m.	General Semiparametric AUC Regression Model with Discrete Covariates—✦Yan Zhao, The University of Oklahoma Health Sciences Center; Som Bohora, The University of Oklahoma Health Sciences Center; Taniana Balachova, The University of Oklahoma Health Sciences Center
ve n,	3:20 p.m.	Testing Hypotheses of Continuous-Covariate- Adaptive Randomized Clinical Trials—✦Xiaoming Li, University of Virginia; Jianhui Zhou, University of Virginia; Feifang Hu, The George Washington University
	3:35 p.m.	Power and Sample Size Calculation for the Additive Hazard Model— ♦ Pei-Fang Su ,

● Themed Session 🔳 Applied Session 🔶 Presenter 🛛 CC-Washington State Convention Center S-Sheraton Seattle 🛛 GH-Grand Hyatt TCC-The Conference Center

Sunday

CC-211 Larry Shen, Pharmapace, Inc. 43 **Topics in Dimension Reduction—Contributed** Optimality Considerations in an Adaptive Phase 2:50 p.m. Section on Statistical Learning and Data Mining, Section on II Trial for a Novel Therapeutic Indication-◆Yuping Li, Theravance Biopharma US, Inc.; Alex **Statistics and the Environment** Dmitrienko, Quintiles ; Whedy Wang, Theravance Chair(s): Adele Cutler, Utah State University Biopharma US, Inc. 3:05 p.m. Continual Reassessment Method Under Model The Estimation of the Noise Variance in High-2:05 p.m. Uncertainty-+Tobias Mielke, ICON PLC Dimensional PPCA Model and Its Applications-◆Zhaoyuan Li, The University of Hong Kong Testing Multiple Endpoints in Multiple Prespecified 3:20 p.m. ; Jianfeng Yao, The University of Hong Kong; Subgroups Using Group Sequential Procedures-Damien Passemier, The Hong Kong University of ◆ Christine Gause, Merck; Keaven Anderson, Science and Technology Merck BRIC and MINT: Statistical Learning of Expert 2:20 p.m. 3:35 p.m. Stopping for Futility on Progression-Free Survival Opinion on Emerging Markets— **Eftychia Solea**; in Oncology Clinical Trials-+Qiming Liao, Bing Li, Penn State; Aleksandra B. Slavkovic, Penn GlaxoSmithKline State A New Estimator for Efficient Dimension Reduction 2:35 p.m. **CC-618** 45 in Regression— Wei Luo, Baruch College; Xizhen Topics in Clinical Trials 1—Contributed Cai, Carnegie Mellon University **Biopharmaceutical Section, Biometrics Section** Online PCA in High Dimension: A Comparative 2:50 p.m. Study—◆David Degras, DePaul University; Hervè Chair(s): Lisa Chen, Amgen Cardot, Universitè de Bourgogne Inference and Analysis of Climate Sensitivity via 2:05 p.m. Missing Data Analysis in Crossover Studies with 3:05 p.m. Data-Reduction Techniques: A Detailed Approach-Baseline Measurements and Small Sample Sizes-Gabriel Huerta, University of New Mexico; ◆Zifang Guo, Merck; Yue Liu, Merck; Devan ◆ Mohammad Hattab, University of New Mexico; Mehrotra, Merck Charles Jackson, The University of Texas at Austin 2:20 p.m. Bayesian Adaptive Designs in the Presence of Pseudo-Sufficient Dimension Reduction and Multiple Factors: Hyperbaric Oxygen Brain Injury 3:20 p.m. Treatment (HOBIT) Phase II Trial— + Byron J. Sufficient Variable Selection-+Wenbo Wu, Gajewski, University of Kansas Medical Center; On the Penalty Functions for Two-Way Regularized 3:35 p.m. Scott M. Berry, Berry Consultants; Gaylan L. Matrix Decomposition-+Senmao Liu, Texas A&M Rockswold, Hennepin County Medical Center University 2:35 p.m. A Bayesian Adaptive Design for Phase IIb Dose-Finding Using a Composite Endpoint— + Norman Bohidar; Kyle Wathen, Johnson & Johnson 44 **CC-619** • Statistical Issues Specific to Therapeutic Dose-Finding Methods Based on Cure Model 2:50 p.m. Approach in Phase I Cancer Clinical Trials-Areas I—Contributed ◆ Menghui Chen, Merck; Yong Lin, Rutgers **Biopharmaceutical Section, Section for Statistical Program-**University; Weichung Joe Shih, Rutgers University mers and Analysts, Biometrics Section Challenges on Pediatrics Clinical Trials— Annpey Chair(s): Kuolong Hu, Amgen 3:05 p.m. Pong 3:20 p.m. Improve the Prediction of Landmark Event Time Ruling Out a Safety Margin-+Kunthel By; Thomas 2:05 p.m. Ly, FDA; John Yap, FDA; Jessica Kim, FDA by Incorporating Actual Enrollment Data—**+**Yong Zhang, Novartis Pharmaceuticals; Zhichao Sun, Practical Considerations for Consistency 2:20 p.m. University of Michigan; Kalyanee Appanna, Assessment in Multiregional Clinical Trials with Novartis Pharmaceuticals; Cheng Zheng, Oncology Examples-+Jianchang Lin, Takeda Novartis Pharmaceuticals; Kaushal Mishra, Pharmaceutical International Co.; Zhaoyang Teng, Novartis Pharmaceuticals; Feng Tai, Novartis Takeda Pharmaceutical International Co.; Guohui Pharmaceuticals; Can Cai, Novartis Oncology Liu, Takeda Pharmaceutical International Co.; Missing Data Issue for Sedative Products in Human 3:35 p.m. Xuedong Chi, Takeda Pharmaceuticals; Mingxiu Abuse Potential Studies-+Ling Chen, FDA Hu, Takeda Pharmaceuticals One Sample Group Sequential Trial Design for 2:35 p.m. Correlated Binary Data— + Ming Zhou; Yang Zhao,

University of Tennessee Health Science Center;

Special Presentation 4:00 p.m.—5:50 p.m.

46

CC-4C2

Introductory Overview Lecture: Personalized Medicine—Invited

ASA, ENAR, WNAR, IMS, SSC, International Indian Statistical Association, International Chinese Statistical Association, Korean International Statistical Society, International Society for Bayesian Analysis (ISBA), Royal Statistical Society, International Statistical Institute

Organizer(s): Michael Kosorok, The University of North Carolina at Chapel Hill

Chair(s): TBD

- **4:05 p.m.** Individualized Treatment Rules: An Introduction to the Principles of Treatment Tailoring—**♦** Erica Moodie, McGill University
- 4:35 p.m. Estimating Dynamic Treatment Regimens Using SMARTs and Reinforcement Learning—✦ Michael Kosorok, The University of North Carolina at Chapel Hill
- 5:05 p.m. Estimation of Optimal Treatment Regimens with Competing Outcomes—◆ Eric Laber, North Carolina State University
- **5:35 p.m.** Floor Discussion

Invited Sessions 4:00 p.m.—5:50 p.m.

47 CC-310 ● Recent Developments in Machine Learning and Data Mining—Invited

IMS, International Indian Statistical Association, Conference on Statistical Practice Steering Committee

Organizer(s): Xiaotong Shen, University of Minnesota Chair(s): Annie Qu, University of Illinois at Urbana-Champaign

- 4:05 p.m. Adaptive Estimation of the Copula Correlation Matrix for Semiparametric Elliptical Copulas— Marten Wegkamp, Cornell University; ◆Yue Zhao, Cornell University
- **4:30 p.m.** Local Identifiability of L_1-Minimization Dictionary Learning: A Sufficient and Almost Necessary Condition—◆Siqi Wu, UC Berkeley; Bin Yu, UC Berkeley
- 4:55 p.m. Classification with Unstructured Predictors with an Application to Sentiment Analysis—✦Annie Qu, University of Illinois at Urbana-Champaign; Xiaotong Shen, University of Minnesota; Junhui

Wang, University of Illinois at Chicago; Yiwen Sun, University of Minnesota

- 5:20 p.m. Maximum Likelihood Inference for a Large Precision Matrix—✦Yunzhang Zhu, The Ohio State University; Xiaotong Shen, University of Minnesota
- **5:45 p.m.** Floor Discussion

48

CC-3B

CC-2B

■ ● Novel Spatial and Spatio-Temporal Approaches for Health Applications—Invited

Section on Statistics and the Environment, Korean International Statistical Society, Health Policy Statistics Section, Government Statistics Section, SSC, Biometrics Section

Organizer(s): Mikyoung Jun, Texas A&M University Chair(s): Mikyoung Jun, Texas A&M University

- 4:30 p.m. Latent Cluster Modeling of Spatio-Temporal Variation in Small-Area Health Data—♦Andrew
 B. Lawson, Medical University of South Carolina; Duncan Lee, University of Glasgow
- 4:55 p.m. Joint Modeling of Spatial Outcomes: Benefits to Understanding the Underlying Process and Power Gains—✦Charmaine Dean, University of Western Ontario; Cindy Feng, University of Saskatchewan; Alisha Albert-Green, University of Western Ontario
- 5:20 p.m. The Modeling of Incomplete Disease Counts in Time and Space—✦Jon Wakefield, University of Washington; Laina Mercer, University of Washington
- 5:45 p.m. Floor Discussion
- 49

■ ● Volatility and Dependence: Recent Results and Outlook—Invited

Business and Economic Statistics Section

Organizer(s): Jan Beran, University of Konstanz Chair(s): Jan Beran, University of Konstanz

- 4:05 p.m. Tail Risk, Volatility, and Return Predictability—
 ♦ Viktor Todorov, Northwestern University
 4:30 p.m. Dependence and Nonstationarity in Time Series—
- **4:30 p.m.** Dependence and Nonstationarity in Time Series— ◆ Peter Robinson, LSE

GENERAL PROGRAM SCHEDULE

Seattle JSM 2015

● Themed Session ■ Applied Session ◆ Presenter CC-Washington State Convention Center S-Sheraton Seattle GH-Grand Hyatt TCC-The Conference Center

4:55 p.m.	Testing Mean Stability of Heteroscedastic Time	3:20 p.m.	Disc: Rajeshwari Sridhara, FDA
	Series— Liudas Giraitis, University of London	3:40 p.m.	Floor Discussion
5:20 p.m.	Estimation of the Continuous and Discontinuous		
	Leverage Effect—		
	University	52	CC-3A
5:45 p.m.	Floor Discussion		Computation II—Invited
			n on Bayesian Statistical Science, International
50	CC-607	-	Bayesian Analysis (ISBA)
	l Learning Using Convex	0	: Omiros Papaspiliopoulos, ICREA-UPF
	ation—Invited	Chair(s): On	niros Papaspiliopoulos, ICREA-UPF
	Statistical Learning and Data Mining		
	Jacob Bien, Cornell University	4:05 p.m.	Estimation of the Score Vector and Observed Information Matrix in Intractable Models—◆Pierre
0 ()	well Grazier G'Sell, Carnegie Mellon University		Etienne Jacob, University of Oxford; Arnaud
011111(0)1111	inen orantei o ota, ourregeo menori oranteitaty		Doucet, University of Oxford; Sylvain Rubenthaler,
4:05 n m	Iteratively Reweighted Least Squares: New Insights		Universitè Nice Sophia Antipolis
4:05 p.m.	from an Old Paradigm— ♦ Ryan Joseph Tibshirani,	4:30 p.m.	Travel Time Reliability Prediction for Mapping
	Carnegie Mellon University; Piotr Fryzlewicz,		Services— Dawn Woodard, Cornell University
	London School of Economics; Yining Wang,	4:55 p.m.	Stratification of Markov Processes for Rare Event
	Carnegie Mellon University		Simulation— Jonathan Weare, The University of
4:25 p.m.	Individualized Rank Aggregation Using Nuclear		Chicago
	Norm Regularization— Sahand N. Negahban, Yale University	5:20 p.m.	Quantifying Epistemic Uncertainty in ODE and
	·		PDE Numerical Solutions via Gaussian Measures
4:45 p.m.	Two Novel Applications of Selective Inference—Sam		and Feynman-Kac Identities— ♦ Mark Girolami, University of Warwick
	Gross, Stanford University; Stephen Reid, Stanford University; ✦ Rob Tibshirani, Stanford University		
		5:45 p.m.	Floor Discussion
5:05 p.m.	Generalized Convex Banding for Covariance Estimation— Jacob Bien, Cornell University		
		53	TCC-101
5:25 p.m.	Fused Lasso Additive Model—Ashley Petersen, University of Washington; ◆ Daniela Witten,		ter Statistical Learning for Complex
	University of Washington; Noah Simon, University	Data—I1	
	of Washington	SSC, Government Statistics Section	
5:45 p.m.	Floor Discussion	Organizer(s)	: Chong Zhang, University of Waterloo; Xingye Qiao,
		Binghamton University	
	_	Chair(s): Cho	ong Zhang, University of Waterloo
51	CC-608		
Can	cer Genomics and Translational	4.05	L'anne and Orendantia Discriminant Analance for

ics and Translational **Research**—Invited

ENAR, Biometrics Section, Section on Medical Devices and Diagnostics

Organizer(s): Wei Sun, The University of North Carolina at Chapel Hill

Chair(s): Wei Sun, The University of North Carolina at Chapel Hill

4:05 p.m.	Applications of Genomic Data in Novartis Clinical
	Development— Douglas Michael Robinson,
	Novartis Pharmaceuticals

- 4:30 p.m. Some Experience with Biomarker-Driven Cancer Clinical Trials— Michael LeBlanc, Fred Hutchinson Cancer Research Center
- 4:55 p.m. Bayesian Models for Heterogeneity in Human Cancers-+Yuan Ji, The University of Chicago

	Su
20	nda
-3A	Ÿ

4:05 p.m.	Linear and Quadratic Discriminant Analyses for High-Dimensional Data— + Yingli Qin, University of Waterloo; Yilei Wu, University of Waterloo; Mu Zhu, University of Waterloo
4:30 p.m.	Angle Breakdown Point for Classification— + Yufeng Liu, The University of North Carolina
4:55 p.m.	Link Prediction for Partially Observed Networks— Yunpeng Zhao, George Mason University; Yun- Jhong Wu, University of Michigan; Elizaveta Levina, University of Michigan; ✦Ji Zhu, University of Michigan
5:20 p.m.	A New Approach to Variable Selection via Algorithmic Regularization Paths—Yue Hu, Rice University; ♦ Genevera I. Allen, Rice University/ Baylor College of Medicine
5:45 p.m.	Floor Discussion

● Themed Session ■ Applied Session ◆ Presenter CC-Washington State Convention Center S-Sheraton Seattle GH-Grand Hyatt TCC-The Conference Center

56

54 CC-4C3 ■ ● Mixed Membership Models and Their Applications: Past, Present, and Future—Invited Section on Bayesian Statistical Science, Section on Statistical Learning and Data Mining, International Society for Bayesian Analysis (ISBA), Committee on Applied Statisticians		
University of	Edo Airoldi, Harvard University; Elena Erosheva, Washington	
Chair(s): Edo	Airoldi, Harvard University	
4:05 p.m.	Mixed Membership Modeling: De Finetti and Nonparametrics— Michael Jordan, UC Berkeley; Tamara Broderick, UC Berkeley; Ashia Wilson, UC Berkeley	
4:30 p.m.	An Overview of Mixed Membership Models: Some History and a General Formulation—	
4:55 p.m.	Interpretability and A Priori Constraints in Mixed Membership Models— Burton Singer, University of Florida; Marcia Castro, Harvard University	
5:20 p.m.	Disc: David Blei, Columbia University	
5:45 p.m.	Floor Discussion	

CC-210 55 Recent Development in Gene Mapping for **Complex Trait Association Studies—Invited**

International Statistical Institute, Biometrics Section Organizer(s): Yun Li, The University of North Carolina at Chapel

Hill Chair(s): Jung-Ying Tzeng, North Carolina State University

4:05 p.m.	Empirical Bayes Scan Statistics for Detecting Clusters of Disease Risk Variants in Genetic Studies— + Iuliana Ionita-Laza, Columbia University
4:30 p.m.	Robust Partial Likelihood for Detecting Imprinting and Maternal Effects Using Case-Control Families— ✦Shili Lin, The Ohio State University
4:55 p.m.	Genetic Association Mapping of Binary Traits in Samples with Related Individuals—✦ Mary Sara McPeek, The University of Chicago; Sheng Zhong, The University of Chicago; Duo Jiang, Oregon State University
5:20 p.m.	Detecting and Exploiting Relatedness in Large-Scale Genotype Data—◆Brian Browning, University of Washington; Sharon Browning, University of Washington
5:45 p.m.	Floor Discussion

CC-214 Superbugs: Fighting Nightmare Bacteria with

Statistics—Invited CHANCE, Biometrics Section, Statistics Without Borders, Conference on Statistical Practice Steering Committee, Committee on Applied Statisticians

Organizer(s): Scott R. Evans, Harvard University Chair(s): Scott R. Evans, Harvard University

4:05 p.m.	Meeting the Challenges to Address Superbugs— ◆Thomas Fleming, University of Washington
4:25 p.m.	Changing the TB Drug Development Paradigm: Contributions of Statistical Science— ◆ Lori Dodd, NIAID/NIH
4:45 p.m.	Discordant MIC Analysis: A New Path to Licensure of Anti-Infective Drugs— Dean Follmann, National Institute of Allergy and Infectious Diseases ; Erica Brittain, National Institute of Allergy and Infectious Diseases
5:05 p.m.	Statistical Considerations for Antibacterial Drugs Targeting Unmet Medical Needs— ◆ Daniel Rubin, FDA
5:25 p.m.	Superbugs: Fighting Nightmare Bacteria with Statistics— ◆ John Powers, NIH
5:45 p.m.	Floor Discussion

57

CC-206

Poverty, Government Program Receipt, and Measurement Using Administrative and Survey Data—Invited

Government Statistics Section, Health Policy Statistics Section, Statistics Without Borders, Business and Economic Statistics Section, Scientific and Public Affairs Advisory Committee

Organizer(s): Bruce Meyer, Harris School

Chair(s): Marie Kraska, Auburn University

- How Do Safety Net Participation Rates from 4:05 p.m. Administrative Data and Survey Data Respond to Policy Variation and the Business Cycle? Evidence from the CPS ASEC— Marianne Bitler, UC Irvine; Hilary Hoynes, UC Berkeley Using Linked Survey and Administrative Data to 4:25 p.m. Better Measure Income: Implications for Poverty, Program Effectiveness, and Holes in the Safety Net-◆ Bruce Meyer, Harris School; Nikolas Mittag, CERGE-EI/Charles University 4:45 p.m. Bias from Unit Nonresponse in the Measurement of Household Income in CPS and SIPP-Bruce Meyer, Harris School; Adam Bee, U.S. Census Bureau; ◆Graton M.R. Gathright, U.S. Census Bureau
 - Supplemental Poverty Measure Thresholds: Imputing 5:05 p.m. Noncash Benefits to the Consumer Expenditure

	Survey—Kathleen S. Short, U.S. Census Bureau; ◆Thesia Garner, Bureau of Labor Statistics; Marisa Gudrais, Bureau of Labor Statistics	5:05 p.m.	An Empirical Comparison of Univariate and Multivariate Meta-Analyses for Categorical Outcomes— Thomas Trikalinos, Brown University; Christopher Schmid, Brown University;
5:25 p.m.	Disc: David Johnson, Bureau of Economic Analysis		David Hoaglin, Consulting Statistician
5:45 p.m. 58 ■ ● Me	Floor Discussion TCC-202 emorial Session for Dennis Lindley—	5:25 p.m.	Multivariate Meta-Analysis with an Increasing Number of Parameters—Simina M. Boca, Georgetown University Medical Center; Ruth Pfeiffer, National Cancer Institute; ✦ Joshua Sampson, National Cancer Institute
Invited		5:45 p.m.	Floor Discussion
	International Society for Bayesian Analysis (ISBA), Bayesian Statistical Science, IMS, Committee on atisticians	60	CC-4C4
Organizer(s	s): David Draper, UC Santa Cruz/eBay Research Labs Idim von Brzeski, UC Santa Cruz/eBay Research Labs	■ ● Ad for Conf	vanced Multiple Testing Methodologies firmatory Trials—Topic-Contributed aceutical Section, ENAR
4:05 p.m.	Dennis Lindley: The Man and the Magic— + Philip Dawid, University of Cambridge		s): Freda Cooner, FDA/CDER eda Cooner, FDA/CDER
4:35 p.m.	Keeping It Simple—✦Anthony O'Hagan, University of Sheffield	4:05 p.m.	Power and Sample Size Calculation Using Graphical
5:05 p.m.	The Influence of Dennis Lindley's Work on Applied Statistical Practice—✦David Draper, UC Santa Cruz/eBay Research Labs		Approaches—✦ Dong Xi, Novartis; Willi Maurer, Novartis; Ekkehard Glimm, Novartis; Frank Bretz, Novartis
5:35 p.m.	Floor Discussion	4:25 p.m.	Global-Test-Based Closed Testing Procedures for Multiple Comparisons—✦Xuan Liu, AbbVie; Qi Jiang, AbbVie; Jane Qian, AbbVie
-	Contributed Sessions m.—5:50 p.m.	4:45 p.m.	Flexible Alpha Spending Functions for Type I Error Control in Clinical Trials with Interim Analysis and Multiple Endpoints—Abdul Sankoh, Synageva BioPharma; \bigstar Xueying Chen, Novartis Pharmaceuticals
59	CC-213	5:05 p.m.	Confidence Regions Corresponding to Multiple Comparisons Procedures— ♦ Brian Wiens, Portola Pharmaceuticals
	ultivariate Meta-Analysis: Approaches, tions, Assessments—Topic-Contributed	5:25 p.m.	Disc: Walt Offen, AbbVie
. .	icy Statistics Section	5:45 p.m.	Floor Discussion
): Simina M. Boca, Georgetown University Medical Center nristopher Schmid, Brown University	61	CC-609
4:05 p.m.	Sensitivity to Excluding Treatments in Network Meta- Analysis—Lifeng Lin, University of Minnesota; ✦Haitao Chu, University of Minnesota, Twin Cities; James Hodges, University of Minnesota	Discover Topic-C Biometrics	assifier Development for Biomarker ry from Complex Feature Spaces— contributed s Section, International Indian Statistical Association
4:25 p.m.	A Bayesian Nonparametric Meta-Analysis Model— ✦George Karabatsos, University of Illinois at Chicago	National La	bbie-Jo Webb-Robertson, Pacific Northwest National
4:45 p.m.	Testing for Publication Bias in Multivariate Random- Effects Meta-Analysis— Yong Chen , The University of Texas School of Public Health; Chuan Hong, The University of Texas School of Public Health; Haitao Chu, University of Minnesota, Twin Cities	4:05 p.m.	Mediation Analysis for Survival Data Using Semiparametric Probit Models—✦Yen-Tsung Huang, Brown University; Tianxi Cai, Harvard University

● Themed Session 📱 Applied Session 🔶 Presenter CC-Washington State Convention Center S-Sheraton Seattle GH-Grand Hyatt TCC-The Conference Center

4:25 p.m.	25 p.m. Classification of Protein-Binding Ligands Using Their Structural Information—✦Galkande Arachige Iresha Chamanthi Premarathna, Texas Tech University; Leif Ellingson, Texas Tech University	
4:45 p.m.	Integrative Clustering of High-Dimensional Data Using Non-Negative Matrix Factorization— ◆ Prabhakar Chalise, University of Kansas Medical Center ; Brooke Fridley, University of Kansas Medical Center	
5:05 p.m.	Analysis of FTICR-MS Features from a Reciprocal Soil Transplant Experiment—✦Alejandro Heredia- Langner, PNNL; Nancy J. Hess, PNNL; Kristin H. Jarman, PNNL; Lee Ann McCue, PNNL; Malak Tfaily, PNNL; Vanessa L. Bailey, PNNL	
5:25 p.m.	A Meta-Analysis Approach to Exploratory Data Analysis and Feature Exploration for Complex Omics Data Through Computational Statistics— + Lisa Bramer, Pacific Northwest National Laboratory; Bobbie-Jo Webb-Robertson, Pacific Northwest National Laboratory; Jon Jacobs, Pacific Northwest National Laboratory; Eric Orwoll, Oregon Health & Science University; Jodi Lapidus, Oregon Health & Science University	
5:45 a.m.	Floor Discussion	
62	CC-612	
	allenges and Opportunities for	
Contrib	nent Design of Clinical Trials—Topic- uted	
	aceutical Section, Biometrics Section	
	s): Lanju Zhang, AbbVie; Xiaolong Luo, Celgene mju Zhang, AbbVie	
4:05 p.m.	Informational Design for Biomarker Population Selection and Alpha Allocation— Aiaoyun Li , Merck; Cong Chen, Merck Research Laboratories	
4:25 p.m.	A Bootstrap Test Procedure for Treatment-Biomarker Interaction in Phase III Clinical Trials— + Bingshu Chen, Queens University; Wenyu Jiang, Queen's University	
4:45 p.m.	Enrichment Design for Targeted Therapy—✦Bo Yang, AbbVie Pharmaceutical Research & Development; Yijie Zhou, AbbVie; Lanju Zhang, AbbVie; Lu Cui, AbbVie	
5:05 p.m.	Regulatory Challenges in Reviewing Targeted Therapy Trial—✦ Kun He, DBV/OB/CDER/FDA; Rajeshwari Sridhara, FDA	

5:25 p.m. Disc: Xiaolong Luo, Celgene

5:45 p.m. Floor Discussion

63 CC-211 ■ ● Advancing Research in Total Survey Error: Establishing New Links Between Multiple Sources of Survey Error—Topic-Contributed Survey Research Methods Section, Government Statistics Section, Statistics Without Borders, Section on Statistical Consulting Organizer(s): Brady T. West, University of Michigan Institute for Social Research Chail (A) Back T. West, University of Michigan Institute for Social Research

Chair(s): Brady T. West, University of Michigan Institute for Social Research

CS	4:05 p.m.	Do Interviewers with High Cooperation Rates Behave Differently? Interviewer Cooperation Rates and Interview Behaviors—
	4:25 p.m.	Decomposing Mobile Versus PC Web Mode Effects in a Probability Web Panel— ♦ Christopher Antoun,
ls,	4:45 p.m.	The Effects of Nonresponse Error and Measurement Error on Estimates of Regression Coefficients— ✦Antje Kirchner; Barbara Felderer, University of Mannheim
2	5:05 p.m.	To Allow or Disallow Smartphone Participation in Web Surveys: Choosing Between the Potential for Coverage and Measurement Error—◆Gregg Peterson, Institute for Social Research; Jamie Griffin, Institute for Social Research; John LaFrance, Market Strategies International; JiaoJiao Li, Market Strategies International
	5:25 p.m.	Disc: Jill Dever, RTI International
	5:45 p.m.	Floor Discussion

CC-606

■ ● Four Approaches to Treatment Effect Heterogeneity—Topic-Contributed Biometrics Section

Organizer(s): Luke W. Miratrix, Harvard University Chair(s): Luke W. Miratrix, Harvard University

4:05 p.m. Identification in Regression Discontinuity Designs with Multiple Cutoffs—◆ Luke Keele, Penn State
4:25 p.m. Weighting Methods for Assessing Mediation Effect Variation in Multi-Site Trials with an Application to the National Job Corps Study—◆ Xu Qin, The University of Chicago; Guanglei Hong, The University of Chicago
4:45 p.m. Efficient Augmentation and Relaxation Learning for Treatment Regimes Using Observational Data—
◆ Yingqi Zhao, University of Wisconsin - Madison; Eric Laber, North Carolina State University; Sumona Saha, University of Wisconsin - Madison

● Themed Session 🔳 Applied Session 🔶 Presenter 🛛 CC-Washington State Convention Center S-Sheraton Seattle 🛛 GH-Grand Hyatt TCC-The Conference Center

Sunday

5:05 p.m. Estimating Heterogeneous Treatment Effects by Combining Experimental with Observational Data-✦Jasjeet Sekhon, UC Berkeley

5:25 p.m.	Floor Discussion
-----------	------------------

65

CC-610

Statistics with Computing in the Evolving Undergraduate Curriculum—Topic-Contributed Section on Statistical Education, Section on Teaching of

Statistics in the Health Sciences Organizer(s): John D. Emerson, Middlebury College

Chair(s): Bill Peterson, Middlebury College

4:05 p.m.	Learning Statistics with R, from the Ground Up— ♦Xiaofei Wang
4:25 p.m.	Statistical Computation Using Student Collaborative Work—✦John D. Emerson, Middlebury College
4:45 p.m.	Preparing Our Students for the Future of Statistics— ✦John W. Emerson, Yale University
5:05 p.m.	Intro Stats in the 21st Century— + Richard De Veaux, Williams College
5:25 p.m.	Introducing Probability and Statistics to Students Who Have Had Calculus: A Bayesian Approach with Computing— 4 Joseph Chang, Yale University
5:45 p.m.	Floor Discussion

66

CC-401

• New Developments in Nonparametric Analysis of Multivariate and Functional Data: Data Depth and Beyond—Topic-Contributed Section on Nonparametric Statistics, Section on Statistics and the Environment

Organizer(s): Regina Y. Liu, Rutgers University Chair(s): Aurore Delaigle, The University of Melbourne

- 4:05 p.m. Detecting Trends in Functional Time Series Data: Antarctic Climate Study— + Pamela Llop, IMAL(UNL-CONICET)/FIQ (UNL); Ricardo Fraiman, Universidad de la República; Ana Justel, Universidad Autónoma de Madrid; Regina Y. Liu, **Rutgers University**
- Antipodal Reflection Depth (ARD) and Its 4:25 p.m. Application to Nonparametric Outlier Detection in Multivariate and Functional Data-+Yi Fan, Rutgers University; Regina Y. Liu, Rutgers University
- Extremal Notion of Depth for Functional Data with 4:45 p.m. Applications to Simultaneous Inference-+Naveen Narisetty, University of Michigan; Vijay Nair, University of Michigan

-	5:05 p.m.	The Properties of Functional Depth—✦Alicia Nieto-Reyes, Universidad de Cantabria; Heather Battey, Princeton University
	5:25 p.m.	Depth-Based Statistical Methods for Random Graphs—✦Ricardo Fraiman, Universidad de la República
)	5:45 p.m.	Floor Discussion

67

CC-615

Fresh Perspectives in Causal Inference, III-**Topic-Contributed**

Section on Statistics in Epidemiology, Health Policy Statistics Section, Biometrics Section

Organizer(s): Jessica Young, Harvard School of Public Health; Susan Gruber, Reagan-Udall Foundation for the FDA Chair(s): Lan Liu, Harvard University

- Bias-Reduced (BR) Doubly Robust (DR) 4:05 p.m. Estimation—**♦** Karel Vermeulen, Ghent University; Stijn Vansteelandt, Ghent University Statistics in the Twilight Zone: Component-Specific 4:25 p.m. Inference in Finite Mixture Models-+Avi Feller, Harvard University; Luke W. Miratrix, Harvard University; Natesh Pillai, Harvard University; Evan Greif, Harvard University 4:45 p.m. Causal Inference in Environmental Science and Agriculture: Opportunities and Challenges-+Molly Davies,
- 5:05 p.m. Non-Collapsibility and Selection Bias of Hazard Ratio-+ Menglan Pang; Michal Abrahamowicz, McGill University; Robert Platt, McGill University
- 5:25 p.m. Comparison of a Targeted Maximum Likelihood Estimator to Other Estimation Techniques for the One-Year Risk of Recurrent MI Among New Users of High vs. Low Potency Statins-+Jonathan Todd, The University of North Carolina Gillings School of Global Public Health; Michele Jonsson Funk, The University of North Carolina Gillings School of Global Public Health; Alan Brookhart, The University of North Carolina at Chapel Hill

Floor Discussion 5:45 p.m.

68

CC-2A

Survey Nonresponse: Investigation and Practice—Topic-Contributed

Survey Research Methods Section, Government Statistics Section, Statistics Without Borders

Organizer(s): Daniel Yang, Bureau of Labor Statistics Chair(s): William Cecere, Westat

Effective Strategies for Collecting Interviewer 4:05 p.m. Observations to Be Used for Nonresponse

Adjustment— Dan Li, The Search Agency; Brady T. West, University of Michigan Institute for Social Research

4:25 p.m. Imputation of Missing Data in the State Inpatient Databases—✦Yan Ma, The George Washington University; Wei Zhang, The George Washington University; Stephen Lyman, Hospital for Special Surgery; Andrew Gelman, Columbia University

4:45 p.m. Optimal Sample Allocation to Maximize Number of Publishable Cells in the Survey of Occupational Injuries and Illnesses—◆ Diem-Tran Kratzke, Bureau of Labor Statistics; Daniell Toth, Bureau of Labor Statistics

- 5:05 p.m. Investigating the Effect of Mode Assignment on the Response Rate in the Current Population Survey—
 ◆ Polly Phipps, Bureau of Labor Statistics; Daniel Yang, Bureau of Labor Statistics; Brian Meekins, Bureau of Labor Statistics; Daniell Toth, Bureau of Labor Statistics
- 5:25 p.m. Exploring Regional Effects on Establishment Nonresponse Using Hierarchical Linear Modeling—
 ♦ Morgan Earp, Bureau of Labor Statistics; Polly Phipps, Bureau of Labor Statistics; Daniell Toth, Bureau of Labor Statistics; Charlotte Oslund, Bureau of Labor Statistics
- 5:45 p.m. Floor Discussion

69

CC-304

Emulating Complex Computer Models— Topic-Contributed

Section on Bayesian Statistical Science, International Society for Bayesian Analysis (ISBA), Section on Statistics and the Environment

Organizer(s): Jarrett Barber, Arizona State University

Chair(s): Mark C. Greenwood, Montana State University

4:05 p.m.	Optimization Under Constraints by Applying an
	Asymmetric Entropy Measure— + Herbert Lee, UC
	Santa Cruz; David Lindberg, Norwegian University
	of Science and Technology

- **4:25 p.m.** Multivariate Stochastic Process Models for Joint Regression and Classification—◆ Tony Pourmohamad, UC Santa Cruz; Herbert Lee, UC Santa Cruz
- 4:45 p.m. Calibration of Computer Models with Informative Failures—✦Peter Marcy, Los Alamos National Laboratory; Curtis Storlie, Los Alamos National Laboratory
- 5:05 p.m. Speeding Up Neighborhood Searches in Local Gaussian Process Fitting of Large-Scale Computer Experiments—✦ Ben Haaland, Georgia Tech, ISyE; Chih-Li Sung, Georgia Tech, ISyE
- **5:25 p.m.** An Emulator for an Individual-Based Model of Tree Growth—✦Jarrett Barber, Arizona State

University; Kiona Ogle, Arizona State University; Michael Fell, Arizona State University

5:45 p.m. Floor Discussion

Contributed Sessions 4:00 p.m.—5:50 p.m.

70 CC-205 Panel Data, Linear Models, and Testing— Contributed

Business and Economic Statistics Section, International Indian Statistical Association

Chair(s): Juana Sanchez, UCLA

Minimum Wages and Employment: A Factor Model 4:05 p.m. Estimation and Inference in Interactive Effects Panel 4:20 p.m. Data Models with a Constrained Factor Structure-◆ Mohitosh Kejriwal, Purdue University; Evan Totty, Purdue University On Identifying and Estimating a Nonseparable 4:35 p.m. Structural Function for Panel Data-+C.Y. (Chor-Yiu) Sin, National Tsing Hua University; Ji-Liang Shiu, Renmin University of China 4:50 p.m. Generalized Method of Moments Optimal Instrument Theory Applied to Generalized Linear Mixed Models Under Informative Sampling-✦Mariana Saenz, Georgia Southern University Testing the Number of Components in Normal 5:05 p.m. Mixture Regression Models-+ Katsumi Shimotsu, The University of Tokyo 5:20 p.m. Bahadur Intercept with Applications to One-Sided Testing—◆Zeng-Hua Lu, University of South Australia 5:35 p.m. **Floor Discussion**

71

CC-308

Robust Methods for Estimation, Inference, and Computation—Contributed

IMS, International Indian Statistical Association

Chair(s): David Gerard, University of Washington

- 4:05 p.m. Bayesian Analysis for Nonparametric Regime Shift Models—✦Yingxing Li, Xiamen University
 4:20 p.m. Divergence-Constrained Distributionally Robust Optimization: Data-Driven Strategy—✦Anand
 - Vidyashankar, George Mason University; Jie Xu, George Mason University

Sunday

● Themed Session ■ Applied Session ◆ Presenter CC-Washington State Convention Center S-Sheraton Seattle GH-Grand Hyatt TCC-The Conference Center

4:35 p.m.	Symmetric Gini Covariance and Correlation— ◆ Yongli Sang	5:35 p.m.	C F
4:50 p.m.	Robust Estimation of Principal Components from Depth-Based Multivariate Rank Covariance Matrix— ◆Subhabrata Majumdar, University of Minnesota, Twin Cities; Snigdhansu Chatterjee, University of Minnesota	70	A I
5:05 p.m.	M-Estimation Under Dependence-+Pramita Bagchi	73 Model I)ia
5:20 p.m.	Nonstandard M-Estimation Under Partially Identified Models—✦Han Jiang; Stephen Man Sing Lee, The University of Hong Kong	Applicat Contribu Health Poli	tion ute
5:35 p.m.	Nonparametric Two-Sample Testing in High Dimensions: Free Lunches and Computation Statistics Tradeoffs— Aaditya Ramdas, Carnegie Mellon University; Sashank Reddi, Carnegie Mellon University; Larry Wasserman, Carnegie Mellon University; Aarti Singh, Carnegie Mellon University; Barnabas Poczos, Carnegie Mellon University	Chair(s): Yin 4:05 p.m.	I C ta U
72	CC-307		F C
Bayesi	an Methods in Genetics and s—Contributed	4:20 p.m.	I R
Section on E for Bayesiar	Bayesian Statistical Science, International Society Analysis (ISBA), Biometrics Section, International stical Association		U M O O
Chair(s): Tan	zy Love, University of Rochester	4:35 p.m.	E
4:05 p.m.	Characterizing Cellular Phenotypes via Bayesian Regression in the Gene Ontology—✦Paula J. Griffin, Boston University School of Public Health; Tatsunori Hashimoto, MIT; Edo Airoldi, Harvard University	4:50 p.m.	
4:20 p.m.	A New Method for Fast Approximate Bayesian Computation in Population Genetic Models— ◆Erkan Buzbas, University of Idaho; Noah Rosenberg, Stanford University	5:05 p.m.	S M C
4:35 p.m.	A Bayesian Predictive Model for Imaging Genetics with Application to Schizophrenia—✦ Thierry Chekouo, MD Anderson Cancer Center; Francesco Stingo, MD Anderson Cancer Center; Michele Guindani, MD Anderson Cancer Center; Kim-Anh	5:20 p.m. 5:35 p.m.	I S T F
4:50 p.m.	Do, MD Anderson Cancer Center Model-Based Clustering with Flipping to Detect and Correct Switched Gene Expression Measurements— ✦William Young; Adrian Raftery, University of Washington; Ka Yee Yeung, University of Washington	74 Advance Part 1— Section on	Co
5:05 p.m.	Shrinkage Priors for Bayesian Learning from High- Dimensional Genetics Data—✦Anjishnu Banerjee, Medical College of Wisconsin	Chair(s): So:	
5:20 p.m.	Structured Bayesian Group Factor Analysis— ✦Shiwen Zhao; Chuan Gao, Duke University; Sayan Mukherjee, Duke University; Barbara Engelhardt, Princeton University	4:05 p.m.	A E U U

35 p.m.	GLAD: A Mixed-Membership Model for
•	Heterogeneous Tumor Subtype Classification-
	◆ Patrick Flaherty, University of Massachusetts
	Amherst; Hachem Saddiki, Worcester Polytechnic
	Institute; Jon McAuliffe, UC Berkeley

CC-212 gnostics, Model Selection, and Their ns to Advanced Data Analysis d

Statistics Section

iu, Columbia University

y; 7	4:05 p.m.	Data Envelopment Analysis of a Nurse-Led Group Clinic Program: Identifying Patient-Specific Factors to Reduce Rehospitalization— Patrick Edmonds, University of Kansas Medical Center; Jo Wick, University of Kansas Medical Center; Ubolrat Piamjariyakul, University of Kansas Medical Center; Carol Smith, University of Kansas Medical Center
	4:20 p.m.	Diagnostics for the Complementary Log-Log Regression Model— Stephen Quinn, Flinders University; Leigh Blizzard, Menzies Institute of Medical Research; Jana Canary, Menzies Institute of Medical Research; David W. Hosmer, University of Massachusetts
	4:35 p.m.	Birth(Death)/Birth-Death Processes and Their Computable Transition Probabilities with Statistical Application—✦ Lam Ho, UCLA; Marc A. Suchard, UCLA
;	4:50 p.m.	Chance for Recovery Increase vs. Risk Reduction— ✦Lev Sverdlov,
	5:05 p.m.	Selecting Spatial Scale of Covariates in Regression Models of Environmental Exposures—
C	5:20 p.m.	Limit Theorems for Random Vectors and Stationary Sequences—✦Armine Bagyan, Penn State; Arkady Tempelman, Penn State; Bing Li, Penn State
ı	5:35 p.m.	Floor Discussion
_	74	CC-4C1

in Nonparametric Modeling: ntributed onparametric Statistics

Greven, LMU

An Alternative Local Polynomial Estimator for the Errors-in-Variables Problem— Xianzheng Huang, University of South Carolina; Haiming Zhou, University of South Carolina

CC-613

A Smooth Simultaneous Confidence Band for 4:20 p.m. Conditional Variance Function-+Li Cai, Soochow University; Lijian Yang, Soochow University Nonparametric Modal Regression-+Yen-Chi 4:35 p.m. Chen, Carnegie Mellon University; Christopher R. Genovese, Carnegie Mellon University; Ryan Joseph Tibshirani, Carnegie Mellon University; Larry Wasserman, Carnegie Mellon University Nonparametric Hazard Rate Estimation of Left-4:50 p.m.

Truncated and Right-Censored Data with Application to Breast Cancer Data-+Jufen Chu, The University of Texas at Dallas; Sam Efromovich, The University of Texas at Dallas

- 5:05 p.m. Nonparametric Estimation of a Change Point of a Regression Function— Xivue Liao; Mary Catherine Meyer, Colorado State University
- A Fast Algorithm for Log-Concave Density 5:20 p.m. Estimation—♦Yu Liu; Yong Wang, The University of Auckland
- Estimating the Number of Clusters Using Cross 5:35 p.m. Validation— Wei Fu; Patrick Perry, New York University

CC-614 75 • SIE CP4: Disease Prediction—Contributed

Section on Statistics in Epidemiology, Biometrics Section, Section on Statistics and the Environment, Statistics Without **Borders**

Chair(s): Mark Stephen Litaker, The University of Alabama at Birmingham

4:05 p.m. A Spatial Epidemic Model for Disease Spread Over a Heterogeneous Spatial Support— Aaron Porter; Jacob Oleson, The University of Iowa 4:20 p.m. Absolute Risk Modeling Under an Extreme Case-Control Design-+Jennifer Sinnott, Harvard University Model Selection for Parsimonious Models via 4:35 p.m. Conceptual Predictive Statistic— Zugui Zhang, Christiana Care Health System Analysis of Bivariate Longitudinal Discrete Data: A 4:50 p.m. Joint Continuous-Time Markov Chains Approach-♦ Chih-Hsien Wu, Quantifying Spatio-Temporal Variation of Invasion 5:05 p.m. Spread— Joshua Goldstein; Murali Haran, Penn State; Ottar Bjornstad, Penn State; Andrew Liebhold, USDA Forest Service Competing Risks in Survey Design Data: A Case 5:20 p.m. Study of the Effect of Obesity on Mortality-Long Ngo, Beth Israel Deaconess Medical Center; ◆ Sarah Chiodi, Beth Israel Deaconess Medical Center; Christina Wee, Beth Israel Deaconess

5:35 p.m.	Identifying Boundaries in Spatial Modeling for
	Disease Mapping — Nema Dean, University
	of Glasgow; Craig Anderson, University of
	Technology, Sydney; Duncan Lee, University of
	Glasgow

76

Methods in Epidemiology Research-Contributed

Section on Statistics in Epidemiology, Biometrics Section Chair(s): Shanshan Ding, University of Delaware

- Multivariate Modeling of Biomarkers for Cross-4:05 p.m. Sectional HIV Incidence Estimation— Jacob Konikoff, UCLA; Ron Brookmeyer, UCLA
- 4:20 p.m. Analysis Readmission Rate of Diabetes Patients-◆ Jiangtao Luo, University of Nebraska Medical Center
- 4:35 p.m. Statistical Models to Study Variation in the Associations Between Food Store Availability and Body Mass Index Around Participant's Residential Locations in the MESA—◆Jonggyu Baek, University of Michigan; Brisa Ney Sanchez, University of Michigan; Loni Philip Tabb, Drexel University School of Public Health; Tonatiuh Barrientos-Gutierrez, National Institute of Public Health; Kari A. Moore, Drexel University School of Public Health; Jana A. Hirsch, The University of North Carolina/Carolina Population Center; Ana V. Diez-Roux, Drexel University School of Public Health
- 4:50 p.m. Trajectory of Handgrip Strength Is Predictive of Worsening Physical Function: Application of Joint Functional Principal Components and Survival Analysis to Sparse Longitudinal Data-+Qian-Li Xue, The Johns Hopkins University; Tong Tong Wu, Rochester University ; Paulo Chaves, Florida International University
- 5:05 p.m. Population Data to Measure Mortality Reductions Produced by Organized Cancer Screening: Analyze with Care— James A. Hanley, McGill University; Harald Weedon-Fekjaer, University of Oslo; Ailish Hannigan, University of Limerick; Olli Saarela, University of Toronto
- 5:20 p.m. Assessing Global Differences in Endorsement of Current Procedural Terminology Codes— Shi, University of Washington; Hristina Pashova, Axio Research; Patrick Heagerty, University of Washington
- The Optimal Hormonal Replacement Selection 5:35 p.m. for Brain Dead Organ Donors Based on Graft Perry Point; Dimitri Novitzky, Haley VA Medical Center; Joseph Collins, VA CSPCC; David Cooper, University of Pittsburgh Thomas E. Starzl **Transplantation Institute**

Medical Center

GENERAL PROGRAM SCHEDULE

Fri-Sun

● Themed Session ■ Applied Session ◆ Presenter CC-Washington State Convention Center S-Sheraton Seattle GH-Grand Hyatt TCC-The Conference Center

77 CC-201 Using Multiple Sources of Data—Contributed Survey Research Methods Section, Government Statistics Sec- tion, Committee on Applied Statisticians Chair(s): Jennifer Childs, U.S. Census Bureau		4:05 p.m.	Small-Area Estimates of Crime Rates for States and Large Counties Based on the NCVS—✦Bob Fay, Westat; Mamadou S. Diallo, Westat
		4:20 p.m.	Estimation of the Difference of Small-Area Parameters from Different Time Periods—✦Ryan Janicki, U.S. Census Bureau
4:05 p.m.	Are Proxy Responses Better Than Administrative Records?—✦ Mary Mulry; Andrew Keller, U.S. Census Bureau; Tyler W. Fox, U.S. Census Bureau	4:35 p.m.	An Evaluation of Different Small-Area Estimators and Benchmarking for the Annual Survey of Public Employment and Payroll— ♦ Bac Tran, U.S. Census Bureau
4:20 p.m.	An Association Study on Health Status and Air Qualities Using Linked NHIS and EPA Modeled Data—✦Rong Wei, CDC/NCHS/ORM; Van Parsons, National Center for Health Statistics; Jennifer D. Parker, National Center for Health	4:50 p.m.	Analysis of Basic Area-Level Models: The Extensions of the Fay-Herriot Model—✦Abhishek Nandy, University of Minnesota; Snigdhansu Chatterjee, University of Minnesota
4:35 p.m.	Statistics Applying Pattern-Mixture Models for Estimation from Multiple Data Sources— Jeffrey Gonzalez, Bureau of Labor Statistics; John L. Eltinge, Bureau of Labor Statistics	5:05 p.m.	Evaluation of Small-Area Estimation Method Used in AskCHIS Neighborhood Edition—Yueyan Wang, UCLA; ✦ Pan Wang, UCLA; Jean D. Opsomer, Colorado State University; Ninez A. Ponce, UCLA; Hongjian Yu, UCLA
4:50 p.m.	Re-Contact Within the Justice System: Integrating Multiple Data Sources Through Record Linkage— ✦Alexander Reicker, Statistics Canada	5:20 p.m.	Combining Time Series and Cross-Sectional Data for the Current Employment Statistics Estimates—
5:05 p.m.	Changes in Labor Market Behavior Due to Panel Conditioning in a German Panel Study—✦Ruben Bach, Institute for Employment Research; Stephanie Eckman, Institute for Employment Research	5:35 p.m.	Spatial Bayesian Hierarchical Model for Small-Area Estimation of Categorical Data—✦Xin Wang, Iowa State University; Emily Berg, Iowa State University; Zhengyuan Zhu, Iowa State University; Dongchu Sun, University of Missouri - Columbia; Gabriel Demuth, Iowa State University
5:20 p.m.	Treatment of Missing Data in the FBI's National Incident Based Reporting System: A Case Study in the Bakken Region—◆ Dan Liao, RTI International; Marcus Berzofsky, RTI International; David Heller, RTI International; Kelle Barrick, RTI International; Matthew DeMichele, RTI International	Social Statis	CC-203 esign—Contributed tics Section, Government Statistics Section, Survey ethods Section, Committee on Applied Statisticians
5:35 p.m.	Alternative Methods for Sampling and Estimation		chen Hu, Duke University
	in the National Immunization Survey (NIS): Utilizing Immunization Information Systems (IIS) Data—✦ Elizabeth Ormson, NORC at the University of Chicago; Xian Tao, NORC at the University of Chicago; Nadarajasundaram Ganesh, NORC at the University of Chicago; Vicki Pineau, NORC at the University of	4:05 p.m.	Sequential Design for Computerized Adaptive Testing That Allows for Response Revision—
	Chicago; Kirk Wolter, NORC at the University of Chicago; James A. Singleton, NCIRD/CDC; Stacie Greby, CDC; Laura Pabst, CDC; LaTreace Harris, CDC; Sarah Reagan-Steiner, CDC; Holly A. Hill, CDC	4:20 p.m.	Data-Collection Strategies for the Application of Conditional Dynamic Network Models— * Zack Almquist, University of Minnesota; Yang Yang, University of Minnesota
78	CC-204	4:35 p.m.	Constructing Cross-Sectional Weights for the German Panel of Household Finances— + Panagiota Tzamourani, Deutsche Bundesbank
Small-Area Estimation—Contributed Survey Research Methods Section, Government Statistics Sec- tion, Section on Statistics and the Environment		4:50 p.m.	Estimating Taxes for the Redesigned CPS ASEC Sample— + Bruce Webster, U.S. Census Bureau
		5:05 p.m.	Optimal Adaptive Sequential Design with Application

Chair(s): Yajuan Si, University of Wisconsin - Madison

to Crowdsourcing-+Xiaoou Li, Columbia

University

● Themed Session ■ Applied Session ◆ Presenter CC-Washington State Convention Center S-Sheraton Seattle GH-Grand Hyatt TCC-The Conference Center

81

- Text Analysis: Further Work on Computer-Assisted 5:20 p.m. Techniques-+ Bernard Dugoni, NORC at the University of Chicago
- Old SSS Proceedings Papers Online!-+Michael 5:35 p.m. Yang, NORC at the University of Chicago; Fritz Scheuren, NORC at the University of Chicago

80 **CC-618** Methods for Current-Status and Interval-Censored Data—Contributed

Biometrics Section

Chair(s): Sheng Luo, The University of Texas Health Science Center

- Probability-Scale Residuals for Continuous, Discrete, 4:05 p.m. and Censored Data— Bryan Shepherd, Vanderbilt University: Chun Li, Case Western Reserve University; Qi Liu, Vanderbilt University
- Generalized Odds-Rate Hazards Models for Current 4:20 p.m. Status Data Using EM Algorithm-+Bin Yao, University of South Carolina; Lianming Wang, University of South Carolina
- An Exploration into Grouped Current Status Data-4:35 p.m. ◆Lucia Petito, UC Berkeley; Nicholas P. Jewell, UC Berkeley
- 4:50 p.m. A Unified Approach to Model Simultaneously Interval-Censored and Right-Truncated Time-to-Event Data with Clustering and Overdispersion— Sammy Chebon; Christel Faes, Hasselt University; Helena Geys, Janssen Pharmaceutica NV
- Parameter Estimation in Modeling Arbitrarily 5:05 p.m. Interval-Censored Survival Data with External Time-Dependent Covariates— Wei Fang,
- Interval Censoring in Multi-State Survival Data-5:20 p.m. ✦ Philip Hougaard, H. Lundbeck A/S
- Frailty Model Approach for the Clustered Interval-5:35 p.m. Censored Data with Informative Censoring-◆ Jinheum Kim, University of Suwon



Honor your colleagues! Come to the ASA Awards & Editor Appreciation Ceremony Sunday at 7:30.

CC-617 Analysis of Ordinal Data—Contributed

Biometrics Section, International Indian Statistical Association Chair(s): Charles Smith, North Carolina State University

- Cost-Sensitive Performance Metric for Ordinal 4:05 p.m. Classification— Nysia George, FDA/NCTR; Ching-Wei Chang, National Center for Toxicological Research; Tzu-Pin Lu, National Taiwan University 4:20 p.m. Nonparametric Estimation of Agreement Measure Between Ordinal and Censored Continuous Outcomes-+Tian Dai; Ying Guo, Emory University; Limin Peng, Emory University; Amita K. Manatunga, Emory University 4:35 p.m. Nonparametric Regression Models for Ordinal Predictors— Bradley Turnbull, North Carolina State University; Sujit Ghosh, SAMSI/North Carolina State University Cluster Analysis for Ordered Categorical Data—◆Ivy 4:50 p.m. Liu, Victoria University of Wellington A Bayesian Approach to Estimate Clusters in 5:05 p.m. Repeated Ordinal Data— Roy Costilla, Victoria University of Wellington; Ivy Liu, Victoria University of Wellington; Richard Arnold, Victoria University of Wellington 5:20 p.m. Continuous Medians for Numerical Rating Scales-✦Julia Crook, Mayo Clinic Floor Discussion 5:35 p.m.
 - 82

CC-616

Methods for Longitudinal Data with Nonstandard Distributions—Contributed **Biometrics Section, Government Statistics Section,** International Indian Statistical Association

Chair(s): Jeffrey Dawson, The University of Iowa

- 4:05 p.m. Fast Estimation of Regression Parameters in a Broken Stick Model for Longitudinal Data-+Ritabrata Das, University of Michigan; Moulinath Banerjee, University of Michigan; Bin Nan, University of Michigan
- 4:20 p.m. Analysis of Paired Data in Randomized Clinical Trials: An Application of Quantile Regression-◆Alok Dwivedi, Texas Tech University Health Sciences Center; Indika Mallawaarachchi, Texas Tech University Health Sciences Center; Michael Privitera, University of Cincinnati; Sheryl Haut, Montefiore Medical Center; Sada Nand Dwivedi, All India Institute of Medical Sciences; Rakesh Shukla, University of Cincinnati; Patrick Tarwater, Texas Tech University Health Sciences Center

GENERAL PROGRAM SCHEDULE

Themed Session	Applied Session	Presenter	CC-Washington State Convention Center	S-Sheraton Seattle	GH-Grand Hvatt	TCC-The Conference Center

- **4:35 p.m.** Modeling Longitudinal Counts with Excess Zeros: A Hurdle GMM Approach—**◆**Trent L. Lalonde, University of Northern Colorado
- **5:05 p.m.** Two New Bivariate Zero-Inflated Generalized Poisson Distributions with a Flexible Correlation Structure—**♦ Chi Zhang**
- 5:20 p.m. Neural Spike Trains as Realizations of Skellam Process with Resetting—✦Reza Ramezan, California State University at Fullerton; Paul Marriott, University of Waterloo; Chenouri Shojaeddin, University of Waterloo
- 5:35 p.m. Analysis of Tree-Valued Data Using Branch Order Regression—✦ Kingshuk Roy Choudhury, Duke University; Sean Skwerer, Yale School of Public Health

83

Physical Sciences—Contributed

Section on Physical and Engineering Sciences, Quality and Productivity Section

Chair(s): David Jones, Harvard University

- **4:05 p.m.** A Low-End Quantile Estimator from a Right-Skewed Distribution—✦Paul Horn, Cincinnati Children's Hospital Medical Center; Hongjun Wang, University of Cincinnati
- **4:20 p.m.** Robust and Automated Spatial Interpolation with Applications to Atmospheric Science Data—◆Joon Jin Song, Baylor University; Soohyun Kwon, Kyungpook National University; GyuWon Lee, Kyungpook National University
- 4:35 p.m. A Common Factor Approach for Multivariate Data Cleaning with an Application to Mars Phoenix Mission Data—✦Dongping Fang, Zurich; Wei Ding, University of Massachusetts; Elizabeth Oberlin, Tufts University; Samuel P. Kounaves, Tufts University
- 4:50 p.m. Error Structure Arising from the Synchronization of Hybrid Chaotic Systems with Mixed Time Delays—
 ◆ Morris Morgan, Hampton University; Carolyn Bradshaw Morgan, Hampton University; Kristin Denise Morgan, University of Kentucky
- 5:05 p.m. Complex-Valued Time Series for Physical Applications—✦Adam Sykulski, NorthWest Research Associates; Sofia Olhede, University College London; Jonathan Lilly, NorthWest Research Associates; Jeffrey Early, NorthWest Research Associates

5:20 p.m.	An Application with the Sample Size Having a Generalized Log-Series Distribution—✦Ram Tripathi, The University of Texas at San Antonio; Ramesh Gupta, University of Maine
5:35 p.m.	Understanding Uncertainty in Ductile Damage Studies—✦Joanne Wendelberger, Los Alamos National Laboratory

84

Advances in R Software—Contributed

Section on Statistical Computing, Government Statistics Section, International Indian Statistical Association

Chair(s): Yu Jiang, Yale University/VA CSPCC Connecticut Health Care

- The Network Structure of R Packages-+Joseph 4:05 p.m. Rickert 4:20 p.m. An R Package That Collects and Archives Files and Other Details to Support Reproducible Computing-◆ Stan Pounds, St. Jude Children's Research Hospital; Zhifa Liu, St. Jude Children's Research Hospital **TCC-204** 4:35 p.m. Multinomial Regression for Correlated Data Using the Bootstrap in R-+Jennifer Thompson, Vanderbilt University; Timothy Girard, Vanderbilt University Medical Center; Pratik Pandharipande, Vanderbilt University Medical Center; E. Wesley Ely, Vanderbilt University Medical Center; Rameela Chandrasekhar, Vanderbilt University 4:50 p.m. The Arborist: An Accelerated Random Forest Implementation— + Mark Seligman, Suiji Applying the R Language in Streaming and Business 5:05 p.m. Intelligence Applications— Louis Bajuk, TIBCO Software Inc. 5:20 p.m. Mining an R Bug Database with R—**♦** Stephen Kaluzny, TIBCO Software Inc. Enhancing Reproducibility and Collaboration via 5:35 p.m. Management of R Package Cohorts—+Gabriel Becker, Genentech Research; Cory Barr, Anticlockwork Arts; Robert Gentleman, Genentech Research; Michael Lawrence, Genentech Research 85 **CC-611 Biomarkers and Endpoint Validation 1–** Contributed **Biopharmaceutical Section, Biometrics Section** Chair(s): Samir Lababidi
 - **4:05 p.m.** Sequential Monitoring of Clinical Trials with a Stepped Wedge Design—✦Siobhan Brown, University of Washington; Abigail Shoben, The Ohio State University

CC-605

● Themed Session 🔳 Applied Session 🔶 Presenter 🛛 CC-Washington State Convention Center S-Sheraton Seattle GH-Grand Hyatt TCC-The Conference Center

4:20 p.m.	Sample Size Re-Estimation (SSR) at Interim Analysis in Therapeutic Cancer Vaccine Trials with Compensation for Delayed Treatment Effect— Y i Zhang, Sunovion Pharmaceuticals	
4:35 p.m.	Statistics to Aid Decision-Making for Early-Phase Cancer Trials with Survival Endpoint— Shaoyi Li, Celgene	
4:50 p.m.	Comparison of Predictive Modeling Methods in Phase I Oncology Trials Using Biomarkers— Shuai Yuan, Merck	
5:05 p.m.	Using Correlation Patterns of Study Findings to Assess Data Quality in Clinical Trials— Aichard Zink, SAS Institute	87 Hi
5:20 p.m.	MOST: Multi-Stage Optimal Sequential Trial Design for Phase II Clinical Trials with Biomarker Subgroups— ♦ Yong Zang, Florida Atlantic University	Sec Cha 4:05
5:35 p.m.	Model-Based Meta-Analysis of Clinical Dose Response for Biological Products—✦Joseph Wu, Pfizer Inc.; Anindita Banerjee, Pfizer Inc.; Bo Jin, Pfizer Inc.; Sandeep Menon, Pfizer Inc.; Steven Martin, Pfizer Inc.	4:20
Biopharma	CC-620 nical Trial Design 1—Contributed ceutical Section, Biometrics Section	4:35
Chair(s): June	shan Qiu	4:50
4:05 p.m.	Inference on Subgroups and All-Comers Cognizant of Logical Relationships Among Efficacy Parameters— Szu-Yu Tang, Ventana Medical Systems, Inc.;	4:50 5:05
	Inference on Subgroups and All-Comers Cognizant of Logical Relationships Among Efficacy Parameters—	
4:05 p.m.	Inference on Subgroups and All-Comers Cognizant of Logical Relationships Among Efficacy Parameters— ◆Szu-Yu Tang, Ventana Medical Systems, Inc.; Jason Hsu, The Ohio State University A Simultaneous Testing Strategy for Meta-Analysis of a Dichotomous Endpoint—✦Radha Railkar,	5:05
4:05 p.m. 4:20 p.m.	Inference on Subgroups and All-Comers Cognizant of Logical Relationships Among Efficacy Parameters— ◆Szu-Yu Tang, Ventana Medical Systems, Inc.; Jason Hsu, The Ohio State University A Simultaneous Testing Strategy for Meta-Analysis of a Dichotomous Endpoint—◆Radha Railkar, Merck; Devan Mehrotra, Merck Accelerated Failure Time Model for Recurrent Events with Errors in Covariates—◆Ming Zhu, AbbVie;	5:05
4:05 p.m. 4:20 p.m. 4:35 p.m.	Inference on Subgroups and All-Comers Cognizant of Logical Relationships Among Efficacy Parameters— ◆Szu-Yu Tang, Ventana Medical Systems, Inc.; Jason Hsu, The Ohio State University A Simultaneous Testing Strategy for Meta-Analysis of a Dichotomous Endpoint—◆Radha Railkar, Merck; Devan Mehrotra, Merck Accelerated Failure Time Model for Recurrent Events with Errors in Covariates—◆Ming Zhu, AbbVie; Yijian Huang, Emory University Gene-Network–Based Predictive Modeling for High- Dimensional Genomic Data—◆Rui Zhong, AbbVie;	5:05 5:20 5:35
4:05 p.m. 4:20 p.m. 4:35 p.m. 4:50 p.m.	Inference on Subgroups and All-Comers Cognizant of Logical Relationships Among Efficacy Parameters— ◆ Szu-Yu Tang, Ventana Medical Systems, Inc.; Jason Hsu, The Ohio State University A Simultaneous Testing Strategy for Meta-Analysis of a Dichotomous Endpoint—◆ Radha Railkar, Merck; Devan Mehrotra, Merck Accelerated Failure Time Model for Recurrent Events with Errors in Covariates—◆ Ming Zhu, AbbVie; Yijian Huang, Emory University Gene-Network–Based Predictive Modeling for High- Dimensional Genomic Data—◆ Rui Zhong, AbbVie; Xin Huang, AbbVie; Viswanath Devanarayan, AbbVie Bayesian Hierarchical Modeling of Dose, Exposure, and Response for Dose Justification in Phase I/ II Combination Trials—◆ Siyan Xu, Novartis Oncology; Yu-Yun Ho, Novartis Oncology; Jinnie Ko, Novartis Oncology; Astrid Jullion, Novartis	5:05 5:20 5:35

Relationship for Anti-Cancer Drug-Screening Data

and Evaluate Drug-Drug Interactions-+Pan

Tong, MD Anderson Cancer Center; Kevin R. Coombes, The Ohio State University; Faye M. Johnson, MD Anderson Cancer Center; Lauren A. Byers, MD Anderson Cancer Center; Lixia Diao, MD Anderson Cancer Center; Diane D. Liu, MD Anderson Cancer Center; J. Jack Lee, MD Anderson Cancer Center; John N. Weinstein, MD Anderson Cancer Center; John V. Heymach, MD Anderson Cancer Center; Jing Wang, MD Anderson Cancer Center

CC - 603gh-Dimensional Variable Selection—Contributed

tion on Statistical Learning and Data Mining, SSC

ur(s): Cheryl Flynn, AT&T Labs

Variable Selection in Semiparametric Models for p.m. the Strong Hierarchical Data-+Yang Li; Xianbin Zeng, Renmin University of China; Yichen Qin, University of Cincinnati Lindner College of Business; Shuangge Ma, Yale University Penalized Beta Regression and Adaptive Random p.m. Lasso-+Youran Fan, Cleveland Clinic; Xiao-Feng Wang, Cleveland Clinic The Benefit of Group Sparsity in Group Inference with p.m. Debiased Scaled Group Lasso—◆Ritwik Mitra, Rutgers University; Cun-Hui Zhang, Rutgers University Investigating the Variability of Sparse Canonical p.m. Correlation Analysis: Simulations and Insight for Inferential Measures— Ashley Bonner, McMaster University; Joseph Beyene, McMaster University Variable Selection and Shrinkage Estimation in p.m. Linear Models Under Quadratic Risk-+Mohamed Amezziane, Central Michigan University; S. Ejaz Ahmed, Brock University p.m. Sparse Random Graphs: Regularization and Concentration of the Laplacian—**♦**Can Le, University of Michigan; Elizaveta Levina, University of Michigan; Roman Vershynin, University of Michigan p.m. A Unified Tightening After Contraction Framework for Sparse Learning Problems: An Algorithmic Approach-◆ Qiang Sun, Princeton University; Jianging Fan, Princeton University; Han Liu, Princeton University; Tong Zhang, Rutgers University

CC-619

pics in Clinical Trials 2—Contributed pharmaceutical Section, Biometrics Section

uir(s): Helen Wei,

The Application of Integrated Analysis to Assess p.m. Zhang, Sanofi

4:20 p.m.	Analysis of Response Profiles in Clinical Trials— ✦Kao-Tai Tsai
4:35 p.m.	Position-Specific Artifact Removal for Targeted Next- Generation Sequencing–Based Somatic Mutation Detection— 4 John Kang,
4:50 p.m.	Analyzing Ordinal, Discrete Variables in Equivalence and Noninferiority Studies—
5:05 p.m.	A Modified Simon's Two-Stage Design for Phase II Clinical Trials— Jongphil Kim, H. Lee Moffitt Cancer Center & Research Institute; Michael J. Schell, H. Lee Moffitt Cancer Center & Research Institute
5:20 p.m.	The Slope-Up Pattern Mixture Model with Multiple Imputation—
5:35 p.m.	Floor Discussion

Invited Poster Presentations 8:30 p.m.—9:15 p.m.

89

CC-4B

Computational Methods for Big Data and Visualization Problems—Invited

Korean International Statistical Society, Section on Statistics and the Environment

Chair(s): Lan Xue, Oregon State University

Korean International Statistical Society

- 1 Exploratory Data Analysis and High-Performance Computing—✦Doug Nychka, National Center for Atmospheric Research
- 2 Multilevel Boundary Conditioning for Large Spatial Data Sets—✦Zhen Zhang, The University of Chicago; Michael L. Stein, The University of Chicago; Mihai Anitescu, Argonne National Laboratory
- 3 A Multiresolution Approximation for Big Spatial Data− ♦ Matthias Katzfuss, Texas A&M University
- 4 Geometry on Demand: An Efficient Sampling Algorithm for High-Dimensional Problems—✦ Shiwei Lan, University of Warwick; Babak Shahbaba, UC Irvine
- 5 Point Process on a Global Scale and Its Application to Lightning Occurrence—✦Mikyoung Jun, Texas A&M University
- 6 Modeling Dynamics of Large-Scale Effective Connectivity in fMRI Data—✦ Hernando Ombao, UC Irvine; Chee-Ming Ting, Universiti Teknologi Malaysia; Sh-Hussain Salleh, Universiti Teknologi Malaysia
- 7 A Conditional Simulation Approach to Future

Precipitation Scenario Generation— Won Chang, The University of Chicago; Michael L. Stein, The University of Chicago; Elisabeth Moyer, The University of Chicago; Jiali Wang, Argonne National Laboratory; Rao Kotamarthi, Argonne National Laboratory

Sunday

- 8 Large-Scale Multimodal Brain Network Construction and Its Application to Maltreated Children—✦Moo Chung, University of Wisconsin - Madison
- 9 Accelerating Statistical Analysis Through Parallel Computations—✦ Dorit Hammerling, National Center for Atmospheric Research; Doug Nychka, National Center for Atmospheric Research; Benjamin Jamroz, National Center for Atmospheric Research
- 10 Estimating Mediation Effects Under Correlated Errors in Big fMRI Data→Yi Zhao, Brown University; Xi Luo, Brown University
- 11 A Bayesian Spatio-Temporal Model for fMRI→Wesley Thompson, UC San Diego
- 12 Quantifying the Uncertainty of Contour Maps→ David Bolin, Chalmers University of Technology/University of Gothenburg
- 13 Spatio-Temporal Smoothing for Very Large Data Sets: Satellite-Based Vegetation Measurements—✦Johan Lindström, Lund University
- 14 A New Method for Estimating Spectral Clustering Change-Points for fMRI Data—✦Ivor Cribben, University of Alberta; Yi Yu, University of Cambridge
- 15 Smoothed Full-Scale Covariance Approximation for Large Spatial Data Sets—✦Huiyan Sang, Texas A&M University

90

Nonparametric/Functional Data Analysis 1 —Invited

Section on Nonparametric Statistics, Survey Research Methods Section

Chair(s): Lan Xue, Oregon State University

Section on Nonparametric Statistics

- 16 Information Criterion for Nonparametric Model-Assisted Survey Estimators—✦Addison Dolin James, Oregon State University; Lan Xue, Oregon State University; Virginia Lesser, Oregon State University
- 17 Variable Screening in Multicategory Classification—✦Yue Zeng, The University of Arizona; Hao Helen Zhang, The University of Arizona; Ning Hao, The University of Arizona
- 18 New Feature Screening Method for Time-Varying Coefficient Model with Ultrahigh-Dimensional Longitudinal Data—◆ Wanghuan Chu, Penn State; Runze Li, Penn State; Matthew Reimherr, Penn State
- 19 Simultaneous Inference for the Mean of Functional Time Series—✦Ming Chen, The University of Texas at Dallas; Qiongxia Song, The University of Texas at Dallas

CC-4B

- Themed Session Applied Session ◆ Presenter CC-Washington State Convention Center S-Sheraton Seattle GH-Grand Hyatt TCC-The Conference Center
- 20 Convergence Analysis of Kernel Canonical Correlation Analysis—✦Krishnakumar Balasubramanian, University of Wisconsin - Madison; Ming Yuan, University of Wisconsin - Madison

91 CC-4B 'STATMOS' Statistics in the Atmospheric Sciences—Invited

Section on Statistics and the Environment, Korean International Statistical Society

Chair(s): Lan Xue, Oregon State University

Section on Statistics and the Environment

- Comparison of Ensemble Filters for Data Assimilation—
 ◆ Barbara Ann Bailey, San Diego State University; Colette Smirniotis, San Diego State University
- 2 Spatial Seasonal Forecasting of Tropical Cyclone Occurrences Using Sea Surface Temperature and Latent Heat Flux→ Marcela Alfaro-Córdoba, North Carolina State University; Montserrat Fuentes, North Carolina State University; Joseph Guinness, North Carolina State University; Lian Xie, North Carolina State University
- A Multi-Scale Reconstruction of Bivariate Paleoclimate from Tree Rings Using a Mechanistic Growth Model—
 ◆ John Tipton, Colorado State University; Mevin Hooten, Colorado State University
- 4 Observation-Based Simulations of Future Temperatures with Changes in Variability Predicted by a Climate Model—✦Andrew Poppick, The University of Chicago; Michael L. Stein, The University of Chicago; Elisabeth Moyer, The University of Chicago
- 5 Expanded Multivariate Adaptive Regression Splines for Emulating Computational Models—✦ Naveen Narisetty, University of Michigan; Vijay Nair, University of Michigan; Ji Zhu, University of Michigan; Zach Zhang, University of Michigan
- 6 Cross-Covariance Functions for Space-Time Processes on a Sphere—✦Jaehong Jeong, Texas A&M University; Mikyoung Jun, Texas A&M University
- 7 Spatial Quantile Evaluation of Air Quality Models Using In Situ Observations—✦Elizabeth Mannshardt, North Carolina State University; Montserrat Fuentes, North Carolina State University; Soumendra Lahiri, North Carolina State University; Kristen Foley, EPA
- A Partial Warp Parameterization for the Spatial
 Deformation Model for Nonstationary Covariance—
 ◆ Paul D. Sampson, University of Washington
- 9 Computationally Efficient Bayesian Inference for Spatial Generalized Linear Mixed Models—✦ Saksham Chandra, Penn State; Murali Haran, Penn State
- 10 Predicting Traffic-Related Air Pollutants in Near-Road Urban Environments—♦Owais Gilani, University of Michigan School of Public Health; Veronica J. Berrocal, University of Michigan; Stuart Batterman, University of Michigan School of Public Health
- 11 A Study of Models for High-Dimensional Spatial Binary

Data—✦Yawen Guan, Penn State; Murali Haran, Penn State

- 12 A Gauss-Pareto Process Model for Spatial Prediction of Extreme Precipitation—✦ Robert Alohimakalani Yuen, University of Michigan; Peter Guttorp, University of Washington
- 13 A Comparison of Precipitation Extremes Under RCP8.5 and RCP4.5 via Pattern Scaling—✦ Miranda Fix, Colorado State University; Dan Cooley, Colorado State University; Steve Sain, National Center for Atmospheric Research; Claudia Tebaldi, National Center for Atmospheric Research
- 14 A Bayesian, Multivariate, Functional Linear Model with Spatially Varying Coefficients—✦ Christopher Krut, North Carolina State University; Montserrat Fuentes, North Carolina State University; Brian J. Reich, North Carolina State University
- 15 Local Likelihood Estimation for Covariance Functions with Spatially Varying Parameters—✦ Mark Risser, The Ohio State University; Catherine Calder, The Ohio State University
- 16 Quantifying Numerical Uncertainty in Dynamical Climate Models—✦Oksana Chkrebtii, The Ohio State University; David A. Campbell, Simon Fraser University; Mark Girolami, University of Warwick; Ben Calderhead, Imperial College London
- 17 A Dynamic Spatial Factor Model for Speciated Pollutants and Adverse Birth Outcomes— Maria A. Terres, North Carolina State University; Montserrat Fuentes, North Carolina State University

CC-4B

92

Nonparametric/Functional Data Analysis 2— Invited

Section on Nonparametric Statistics

Chair(s): Lan Xue, Oregon State University

Section on Nonparametric Statistics

- 18 Generalized Partially Linear Geo-Spatial Models—Lily Wang, Iowa State University; ◆Guannan Wang, University of Georgia
- 19 Simultaneous Confidence Bands for the Distribution Function of a Finite Population—✦ Jiangyan Wang, Soochow University; Suojin Wang, Texas A&M University; Lijian Yang, Soochow University
- A Simultaneous Confidence Corridor for Varying Coefficient Regression with Sparse Functional Data—
 ◆ Lijie Gu, Soochow University; Lily Wang, Iowa State University; Wolfgang Karl Härdle, Humboldt University; Lijian Yang, Soochow University
- 21 Constrained Polynomial Spline Estimation of Monotone Additive Models—✦Lu Wang, Oregon State University; Lan Xue, Oregon State University

GENERAL PROGRAM SCHEDULE

MONDAY AUGUST 10

Session Tag Descriptions

We expect both theme and applied sessions to draw a diverse audience.

THEME

JSM theme sessions are directly relevant to the JSM 2015 theme, "Statistics: Making Better Decisions." Theme sessions are designed to expand the frontiers of statistical thought, emphasize new directions, and promote interdisciplinary collaboration.

APPLIED

JSM applied sessions have applications at the heart of the presentations. Because these sessions are grounded in applications across many areas of science and engineering, they may involve interdisciplinary work and include presentations by nonstatisticians. Applied sessions vary in scope, ranging from presentations on state-of-the-art statistical methodology applied to real-world problems to those that are tutorial in nature.

JSM Ho

JSM Hours		Committee/Business Meetings	
7:00 a.m.—6:00 p.m.	CC-604	& Other Activities	
Speaker Management Room		7:00 a.m.—8:00 a.m.	S-Leschi
7:30 a.m.—10:00 p.m. Cyber Center	CC-4A	Section on Teaching of Statistics in the Health Science Executive Committee Meeting (Closed) Chair(s): Heather Bush, University of Kentucky	ces
7:30 a.m.—6:00 p.m.	CC-Atrium Lobby	7:00 a.m.—8:30 a.m. S-Ra	avenna B
ASA Membership/Help Desk/Pres	s Desk	Committee on Membership Retention and Recruitme	
7:30 a.m.—6:00 p.m.	CC-Atrium Lobby	Business Meeting	
JSM Main Registration	ee Athani Lobby	Chair(s): Jennifer Gauvin, Novartis	
8:00 a.m.—5:30 p.m.	CC-4A	7:00 a.m.—8:30 a.m. S-lse	saquah B
JSM Career Service	CC-47	ASA Development Committee	
John Gulder Gervice		Chair(s): Jim Landwehr, Avaya Labs (retired)	
8:00 a.m.—6:00 p.m.	CC-4B		
Exhibitor Lounge			olumbia
		Council of Chapters International Science and Engir	neering
9:00 a.m.—6:00 p.m. C Seattle Restaurant and	C-Upper Pike Street Lobby	Fair Meeting Breakfast (Closed) Chair(s): Linda J. Young, USDA/NASS	
Tourism Information Center		Chan(s). Enda J. Toung, 03D17/10133	
Tourism mormation center		7:00 a.m.—8:30 a.m.	Off Site
9:00 a.m.—5:30 p.m.	CC-4B	Statistics in Defense and National Security Section E	xecutive
American Statistical Association Bo	oth #504	Committee Meeting	
		Chair(s): Edward Melnick, New York University Stern School	olof
9:00 a.m.—5:30 p.m.	CC-4B	Business	
EXPO 2015		7:00 a.m.—8:30 a.m.	C Acnon
9:00 a.m.—5:30 p.m.	CC-4B	Section on Statistical Graphics Executive Committee	S-Aspen Meeting
ASA Marketplace		Chair(s): Naomi B. Robbins, NBR	meeting
ĩ			

● Themed Session ■ Applied Session ◆ Presenter CC-Washington State Convention Center S-Sheraton Seattle GH-Grand Hyatt TCC-The Conference Center

7:00 a.m.—8:30 a.m. Technometrics Management Committee Meetin Chair(s): David Steinberg, Tel Aviv University	S-Issaquah A ng	7:00 a.m.—8:30 a.m. Section on Statistical Education Officers Mea Chair(s): William Notz, The Ohio State University	0 ()
7:00 a.m.—8:30 a.m. ASA Advisory Committee on Climate Change Per Meeting Chair(s): Bruno Sanso, UC Santa Cruz; Dave Higdon, Karen Kafadar, University of Virginia	•	7:00 a.m.—8:30 a.m. Committee on Privacy and Confidentiality Bu (Closed) Chair(s): Jacob Bournazian, Energy Information A	C
7:00 a.m.—8:30 a.m. SPAIG Committee Business Meeting (Closed) Chair(s): Barry D. Nussbaum, EPA	S-Ravenna A	7:00 a.m.—9:00 a.m. Committee on ASA Archives and Historical M Business Meeting Chair(s): John McKenzie, Babson College	S-University Materials
 7:00 a.m.—8:30 a.m. Committee on International Relations in Statistic Chair(s): Geert Molenberghs, Universiteit Hasselt/Kauniversiteit Leuven 7:00 a.m.—8:30 a.m. HPSS Executive Committee Meeting (Closed) Chair(s): Joseph Cappelleri, Pfizer Inc. 	· ,	7:30 a.m.—9:00 a.m. Carnegie Mellon Alumni and Faculty Breakfa Organizer(s): Margaret Smykla, Carnegie Mellon U 7:30 a.m.—12:00 p.m. Biopharmaceutical Section Executive Comm (Closed) Chair(s): Dionne Price, FDA/CDER	^U niversity S-Metropolitan A



Don't miss the popular **Student Mixer** Monday night at 6:00.



● Themed Session ■ Applied Session ◆ Presenter CC-Washington State Convention Center S-Sheraton Seattle GH-Grand Hyatt TCC-The Conference Center

8:00 a.m.—9:00 a.m. S-Jefferson A Committee on Scientific Freedom and Human Rights Meeting Chair(s): Joseph B. Kadane, Carnegie Mellon University	12:30 p.m.—2:00 p.m. S-Issaquah B Committee on Funded Research Business Meeting (Closed) Chair(s): Bruno Sanso, UC Santa Cruz; Dave Higdon, Virginia Tech; Karen Kafadar, University of Virginia
8:00 a.m.—9:30 a.m. S-Jefferson B Communications in Statistics Editorial Board Meeting (Closed) Organizer(s): Narayanaswamy Balakrishnan, McMaster University	12:30 p.m.—2:00 p.m. S-Ravenna A Statistics and Public Policy Editors Meeting Chair(s): David Banks, Duke University; Hal Stern, University of California
8:00 a.m.—5:00 p.m. S-Medina ASA DataFest Steering Committee (Closed) Chair(s): Donna LaLonde, ASA	12:30 p.m.—2:00 p.m.S-KirklandSection on Statistical Computing Executive CommitteeMeetingChair(s): David A. van Dyk, Imperial College London
8:30 a.m.—10:30 a.m. S-Ballard Diversity in Statistics Mentoring Program (Closed) Chair(s): Sydeaka Watson, The University of Chicago	12:30 p.m.—2:00 p.m. S-Issaquah A Committee on Women in Statistics Business Meeting Chair(s): Dalene Stangl, Duke University
8:30 a.m.—10:30 a.m. S-Cirrus Room Advisory Committee on Continuing Education Business Meeting Chair(s): Steven McKay, ASA	12:30 p.m.—2:00 p.m.TCC-102 2016 JSM Program Committee Meeting (Closed) TCC-102Chair(s): Jeffrey Morris, MD Anderson Cancer CenterImage: Content of the second se
9:00 a.m.— CC-4B, Spotlight Seattle Spotlight Seattle Insider Tips	12:30 p.m.—2:00 p.m. S-Ballard Statistics in Medicine Editorial Board Meeting Luncheon (Closed)
10:00 a.m.— CC-4B, Spotlight Seattle JSM Coffee House, Sponsored by Sanofi	Organizer(s): Ralph D'Agostino Sr., Boston University; Leilanie D'Agostino, Boston University
10:30 a.m.—12:00 p.m. S-Columbia Council of Chapters Governing Board Executive Meeting Chair(s): Linda J. Young, USDA/NASS	12:30 p.m.—2:00 p.m.S-UniversityAnnals of Applied Statistics Editor's LuncheonOrganizer(s): Elyse Gustafson, IMS; Elyse Gustafson, IMS
10:30 a.m.—12:00 p.m. S-Boren Council of Chapters Governing Board Chapter Status Committee Meeting (Closed) Chair(s): Linda J. Young, USDA/NASS	12:30 p.m.—2:00 p.m.S-Jefferson ABiostatistics Journal Editorial Board MeetingOrganizer(s): Anastasios Tsiatis, North Carolina State University
11:00 a.m.—3:00 p.m.CC-4B, Spotlight SeattleSpotlight Seattle: JSM Photo Booth	12:30 p.m.—2:00 p.m.S-Cirrus RoomIMS Editors LuncheonOrganizer(s): Elyse Gustafson, IMS; Elyse Gustafson, IMS
12:00 p.m.—5:00 p.m. S-Boren Council of Chapters Governing Board Meeting Chair(s): Linda J. Young, USDA/NASS	12:30 p.m.—2:30 p.m. S-Greenwood JCGS Editor's Lunch
12:30 p.m.—1:30 p.m.S-AspenInformational Meeting on ASA AccreditationChair(s): Theresa Utlaut, Intel Corporation; Ronald Wasserstein, ASA	Chair(s): Thomas Lee, UC Davis 1:30 p.m.— CC-4B, Spotlight Seattle Popcorn Break, Sponsored by XLSTAT
12:30 p.m.—2:00 p.m.S-VirginiaJBES AE LuncheonS-VirginiaChair(s): Jamie Hutchens, ASA	3:00 p.m.—4:30 p.m. S-Seneca Committee on Gay and Lesbian Concerns in Statistics Business Meeting Chair(s): Diane Herz, Mathematica Policy Research

Monday

Seattle, Washington 67

● Themed Session ■ Applied Session ◆ Presenter CC-Washington State Convention Center S-Sheraton Seattle GH-Grand Hyatt TCC-The Conference Center

3:30 p.m.— CC-4B, Spotli	ght Seattle	5:00 p.m.—6:30 p.m.	S-Greenwood
Spotlight Seattle: Northwest Microbrew Tasting Ba	r	Section on Quality and Productivity Strategic P	lanning
4:00 p m - E:00 p m	TCC-102	Meeting	т •• ,
4:00 p.m.—5:00 p.m. Statistics in Business School Interest Group Busine		Chair(s): David Edwards, Virginia Commonwealth U	niversity
Chair(s): Billie Anderson, Ferris State University	8	5:00 p.m.—6:30 p.m. GH- Leor	nesa Ballroom I
		Section for Statistical Programmers and Analys	ts Business
	nzies Suite	Meeting and Mixer	
ASA Section on Statistics in Imaging Business Mee	-	Chair(s): Nancy Petersen,	
Chair(s): Ciprian Crainiceanu, The Johns Hopkins Univer	sity	5:00 p.m.—7:00 p.m.	CC-303
4:00 p.m.—6:00 p.m. S-C	irrus Room	UCLA Departments of Statistics and Biostatist	
CAUSE Business Meeting		(Closed)	1
Organizer(s): Dennis Pearl, Penn State/CAUSE		Organizer(s): Rick Schoenberg, UCLA	
4:30 p.m.—5:30 p.m. GH-Ble	ewett Suite	5:00 p.m.—7:00 p.m. GH- Leone	esa Ballroom III
Teaching Statistics to Nonstatisticians: The Perfect		University of Washington Department of Biost	
Organizer(s): Jean Paul Maalouf, Addinsoft XLSTAT		Reception	
420 520		Organizer(s): Andrea Hitlin, University of Washington	on
4:30 p.m.—5:30 p.m. JQT Business Meeting	S-Ballard	5:00 p.m.—7:00 p.m.	
Organizer(s): Fugee Tsung, The Hong Kong University o	f Science	NISS/SAMSI Reception	
and Technology		Organizer(s): Nell Sedransk, NISS	
			nesa Ballroom II
		Departments of Biostatistics and Statistics and Research	Operations
		Organizer(s): Michael Kosorok, The University of N	orth Carolina
		0 () , , ,	
(ana)		5:30 p.m.—7:00 p.m.	S-Columbia
		SHS Section Business Meeting and Mixer - Oth	ner Cmte/
		Business Chair(s): Heather Bush, University of Kentucky	
		Ghan(3). Freather Dush, Oniversity of Kentucky	
		5:30 p.m.—7:00 p.m.	CC-309
		Biometrics Section Mixer and Business Meetin	g
		Chair(s): Diana Miglioretti, UC Davis	
		5:30 p.m.—7:30 p.m.	S-Leschi
Christine H. Fox of the		Yale Biostatistics Alumni Reception	
		Organizer(s): Haiqun Lin, Yale School of Public Hea	alth; Elizabeth
Johns Hopkins University Applied Phys	SICS	Eocaci-Tucker, Yale University	
Laboratory will deliver the		5:30 p.m.—7:30 p.m.	S-Virginia
		Penn State University Alumni Reception	
ASA President's Invited Address at 4:00	p.m.	Organizer(s): Barbara Collins, Penn State	
		6:00 p.m.—7:00 p.m.	TCC-204
Don't miss her talk, "The Role of Analys	sis in	IISA Business Meeting	100 201
Cupporting Stratogic Desisions"		Organizer(s): Soumendra Lahiri, North Carolina State	e University
Supporting Strategic Decisions."		(-00 mm - 7-00 mm	
CC-Ballroom 6ABC		6:00 p.m.—7:00 p.m. C President's Invited Speaker Reception (By Invited	C-Ballroom 6E
		Chair(s): Pam Craven, ASA	Children Chily)

● Themed Session ■ Applied Session ◆ Presenter CC-Washington State Convention Center S-Sheraton Seattle GH-Grand Hyatt TCC-The Conference Center

6:00 p.m.—7:00 p.m. TCC-102 Section on Medical Devices and Diagnostics Business Meeting Chair(s): Peter Lam, Boston Scientific	6:30 p.m.—9:30 p.m. S-Grand Ballroom A Department of Statistics, Aggie Reunion Organizer(s): Valen Johnson, Texas A&M University
6:00 p.m.—7:00 p.m. S-Kirkland Business and Economic Statistics Section Executive Committee Meeting Chair(s): Bruce Meyer, Harris School	7:00 p.m.—8:30 p.m.S-BallardSurvey Research Methods Section Executive CommitteeMeeting (Closed)Chair(s): Michael Elliott, University of Michigan
6:00 p.m.—7:30 p.m. S-Metropolitan A JSM Student Mixer, sponosred by Monsanto	8:00 p.m.—9:30 p.m. CC- Ballroom 6E IMS Reception Organizer(s): Elyse Gustafson, IMS; Elyse Gustafson, IMS
6:00 p.m.—7:30 p.m. S-Issaquah University of Michigan JSM Joint Alumni Reception Organizer(s): Fatma Nedjari, University of Michigan	11:30 a.m.—1:00 p.m. S-Leschi Ad Hoc Statistical Leadership Training Committee Meeting Chair(s): James Hess
6:00 p.m.—7:30 p.m. TCC-202 KISS Annual Meeting	
Organizer(s): Dongseok Choi, Oregon Health & Science University	Roundtables with Coffee
6:00 p.m.—7:30 p.m. S-Redwood Christian Statisticians Informal Discussion Group	7:00 a.m.—8:15 a.m.
Organizer(s): Jason Wilson, Biola University	93 CC- Ballroom 6E
6:00 p.m.—8:00 p.m. S-University Annals of Statistics Editorial Meeting Organizer(s): Elyse Gustafson, IMS; Elyse Gustafson, IMS	Government Statistics Section A.M. Roundtable Discussion (Added fee \$\$\$) Government Statistics Section
6:00 p.m.—8:00 p.m. S-Grand Ballroom B AbbVie Reception (By Invitation Only)	Organizer(s): Morgan Earp, Bureau of Labor Statistics ML01 Issues in Implementing Adaptive Survey Design—
6:00 p.m.—8:00 p.m. S-Ravenna Sections on Statistical Computing and Graphics Business Meeting Chair(s): David A. van Dyk, Imperial College London	94 CC- Ballroom 6E Health Policy Statistics Section A.M. Roundtable Discussion (Added fee \$\$\$) Health Policy Statistics Section
6:30 p.m.—7:30 p.m. S-Willow B Statistics Instructors in Cyberspace Business Meeting Organizer(s): Michelle Everson, The Ohio State University	Organizer(s): Frank Yoon, Mathematica Policy Research ML02 Design and Analysis Considerations for Integrating Mobile Health (MHealth) Technology into Health Care and Clinical Research—✦ Rickey Carter, Mayo Clinic
6:30 p.m.—7:30 p.m. S-Metropolitan B ASA Longtime Member Reception (By Invitation Only),	
Sponsored by RTI International & Westat 6:30 p.m.—8:30 p.m. S-Willow A	95 CC- Ballroom 6E Section on Statistical Education A.M.
6:30 p.m.—8:30 p.m. S-Willow A Harvard Statistics and Biostatistics Alumni and Friends	Roundtable Discussion (Added fee \$\$\$) Section on Statistical Education
Reception Organizer(s): Madeleine Straubel, Harvard University	Organizer(s): Patricia Humphrey, Georgia Southern University ML03 Writing in the Statistics Classroom—
6:30 p.m.—9:00 p.m. S-Seneca Southern Methodist University Alumni Social Organizer(s): Wayne Woodward, Southern Methodist University	

CAMBRIDGE

Cambridge University Press at the Joint Statistical Meeting 2015



'This book will be the 'Bible' for anyone interested in the statistical approach to causal inference' **Thomas D. Cook, Joan and Sarepta Harrison Chair of Ethics and Justice, Northwestern University**

Counterfactuals and

Guido W. Imbens, Donald B. Rubin | \$60.00 \$48.00

Nonparametric Estimation under Shape Constraints

Estimators, Algorithms and Asymptotics Cambridge Series in Statistical and Probabilistic Mathematics Piet Groeneboom, Geurt Jongbloed \$85:00 \$68.00

Large Sample Covariance

Data Analysis

\$85.00 \$68.00

Core Statistics

Statistics Textbooks

Simon Wood

\$39.99 \$32.00

\$80.00 \$64.00

Institute of Mathematical

Case-Control Studies

Institute of Mathematical Statistics Monographs

Ruth H. Keogh , D. R. Cox

Series in Statistical and Probabilistic Mathematics

Matrices and High-Dimensional

Jianfeng Yao, Shurong Zheng, Zhidong Bai



Causal Inference Methods and Principles for Social Research 2nd Edition Analytical Methods for Social Research Stephen L. Morgan, Christopher Winship \$39.99







Modeling Count Data Joseph M. Hilbe \$37.99 **\$30.40**



Mining of Massive Datasets

Jure Leskovec, Anand Rajaraman, Jeffrey David Ullman \$70:00 **\$56.00**





www.cambridge.org/JSM2015

COME VISIT US AT BOOTH #425 FOR 20% OFF ALL OUR TITLES ON DISPLAY



Integrating Omics Data George C. Tseng, Debashis Ghosh, Xianghong Jasmine Zhou

\$125.00 **\$100.00**

www.cambridge.org/statistics



● Themed Session 🔳 Applied Session 🔶 Presenter 🛛 CC-Washington State Convention Center S-Sheraton Seattle GH-Grand Hyatt TCC-The Conference Center

96 CC-Ballroom 6E | 101 Section on Statistical Education A.M. Roundtable Discussion (Added fee \$\$\$)

Section on Statistical Education

Organizer(s): Patricia Humphrey, Georgia Southern University **ML04** ENgaging and Adaptive Blended LEarning (ENABLE): A Hybrid-Flexible (HyFlex) Model for Teaching and Learning in Large Classes-+Jackie Miller, University of Michigan

97

CC-Ballroom 6E

Section on Statistical Consulting A.M. Roundtable Discussion (Added fee \$\$\$)

Section on Statistical Consulting

Organizer(s): Isabella R. Ghement, Ghement Statistical Consulting Company Ltd.

ML05 Teaching and Consulting: A One-to-One Mapping-◆ Jonathan Berkowitz, University of British Columbia

98

CC-Ballroom 6E

Section on Statistical Learning and Data Mining

A.M. Roundtable Discussion (Added fee \$\$\$) Section on Statistical Learning and Data Mining

Organizer(s): Howard Bondell, North Carolina State University Practical Optimization for Real-World Statistical **ML06** Problems—◆Glen Colopy, University of Oxford

99

CC-Ballroom 6E Section on Statistics in Epidemiology A.M. Roundtable Discussion (Added fee \$\$\$) Section on Statistics in Epidemiology

Organizer(s): Daniel Gillen, UC Irvine

Statistical Issues in the Analysis of Electronic Health **ML07** Record Data—◆ Sebastien Haneuse, Harvard School of Public Health

CC-Ballroom 6E 100 Survey Research Methods Section A.M. Roundtable Discussion (Added fee \$\$\$)

Survey Research Methods Section

Organizer(s): Yan Li, University of Maryland **ML08** Bayesian Small-Area Unit-Level Modeling: A Discussion of Viable Approaches—◆ Donald Malec, National Center for Health Statistics

CC-Ballroom 6E Section on Statistics and the Environment A.M. Roundtable Discussion (Added fee \$\$\$)

Section on Statistics and the Environment

Organizer(s): Brian J. Reich, North Carolina State University **ML09** Dependence in Spatial and Multivariate Extremes-◆ Dan Cooley, Colorado State University

Special Presentation 8:30 a.m.—10:20 a.m.

102

CC-Ballroom 6E

Introductory Overview Lecture: New **Perspectives in Spatial and Spatio-Temporal** Data Analysis—Invited

ASA, ENAR, WNAR, IMS, SSC, International Indian Statistical Association, International Chinese Statistical Association, Korean International Statistical Society, International Society for Bayesian Analysis (ISBA), Royal Statistical Society, International Statistical Institute, International Society for Bayesian Analysis (ISBA), Section on Statistics and the Environment, Conference on Statistical Practice Steering Committee

Organizer(s): Debashis Mondal, Oregon State University

8:35 a.m.	Model-Based Geostatistics for Prevalence Mapping in Low-Resource Settings— Peter J. Diggle, Lancaster University; Emanuele Giorgi, Lancaster University
9:05 a.m.	Determinantal Point Processes on the Sphere—
9:35 a.m.	Space-Time Modeling of Infectious Disease Data— ◆Jon Wakefield, University of Washington
10:05 a.m.	Floor Discussion

Invited Sessions 8:30 a.m.—10:20 a.m.

103

CC-4C2

Bayesian Methodology in Clinical Development—Invited

ENAR, Section on Bayesian Statistical Science, International Society for Bayesian Analysis (ISBA), Biometrics Section

Organizer(s): Stacy Rachelle Lindborg, Biogen Idec Chair(s): Kim Crimin, Biogen Idec

8:35 a.m. MS Disease Progression: A Multiple Imputation Approach for Handling Missing Data— **Katherine**

Riester, Biogen Idec; Lei Xu, Biogen Idec; Jacob Elkins, Biogen Idec; Ilya Lipkovich, Quintiles; Stacy Rachelle Lindborg, Biogen Idec

- 9:00 a.m. New Perspectives on Randomization Tests for Co-Primary and Secondary Endpoints—✦Arman Sabbaghi, Purdue University; Nathan Stein, University of Pennsylvania; Joseph Lee, Harvard University; Stacy Rachelle Lindborg, Biogen Idec; Ying Zhu, Biogen Idec
- 9:25 a.m. A Principal Stratification Approach to Receipt of Rescue Medication in Early Escape Designs— ◆ David Watson, Carleton College
- 9:50 a.m. Disc: Donald B. Rubin, Harvard University
- 10:10 a.m. Floor Discussion

104TCC-101■ Design and Analysis of Mixture Experiments:

New Methods with Applications—Invited Section on Physical and Engineering Sciences, Quality and Productivity Section, Conference on Statistical Practice Steering Committee, Section on Statistical Consulting, Committee on Applied Statisticians

Organizer(s): Greg F. Piepel, Pacific Northwest National Laboratory Chair(s): Scott K. Cooley, Pacific Northwest National Laboratory

- 8:35 a.m. Using Multiple Objectives to Select an Optimal Split-Plot Design for a Mixture-Process Experiment—
 ◆ Christine Anderson-Cook, Los Alamos National Laboratory; Lu Lu, University of South Florida; Timothy Robinson, University of Wyoming
- 9:05 a.m. Mixture Experiment Design Varying One, Two, and Three Components at a Time—◆Greg F. Piepel, Pacific Northwest National Laboratory; Scott K. Cooley, Pacific Northwest National Laboratory; John D. Vienna, Pacific Northwest National Laboratory; Jarrod V. Crum, Pacific Northwest National Laboratory
- 9:35 a.m. Ordinal Responses in Mixture Experiments— ✦ Michelle Mancenido, Arizona State University; Douglas C. Montgomery, Arizona State University; Connie Borror, Arizona State University; Rong Pan, Arizona State University
- 10:05 a.m. Floor Discussion

LOST? TCC ROOMS ARE ACROSS THE STREET FROM THE MAIN CC BUILDING. SEE THE MAP ON **PAGE 20**.

105 CC-607 ■ ● Statistical Methods for Big Genomic Data Analysis—Invited

IMS, Biometrics Section

Organizer(s): Haiyan Huang, UC Berkeley Chair(s): Peter Mueller, The University of Texas at Austin

A Latent Mixture Model for Gene Set Analysis-8:35 a.m. Zhijin Wu, Brown University 9:00 a.m. Integrative Models of GWAS SNPs, Genomic, and Epigenomic Data—◆Sunduz Keles, University of Wisconsin; Sunyoung Shin, University of Wisconsin; Chandler Zuo, University of Wisconsin Gene Coexpression Measures in Large 9:25 a.m. Heterogeneous Samples Using Count Statistics-Y.X. Rachel Wang, UC Berkeley; Michael Waterman, University of Southern California; + Haiyan Huang, UC Berkeley Disc: Terry Speed, Walter & Eliza Hall Institute of 9:50 a.m. Medical Research in Melbourne/UC Berkeley 10:10 a.m. Floor Discussion

106

CC-616

■ ● Recent Developments in Statistical Genetics and Genomics—Invited

Section on Statistics in Epidemiology, Biometrics Section

Organizer(s): Jinbo Chen, University of Pennsylvania Perelman School of Medicine

Chair(s): Jinbo Chen, University of Pennsylvania Perelman School of Medicine

8:35 a.m.	ContamDE: Differential Expression Analysis of RNA-Seq Data for Contaminated Tumor Samples— ✦Hong Zhang, Fudan University
9:00 a.m.	Genetic Association Testing with Human Brain Functional Networks as Phenotypes— + Wei Pan, University of Minnesota
9:25 a.m.	Statistical Models for Analyzing X-Chromosome Data—✦Sanjay Shete, MD Anderson Cancer Center
9:50 a.m.	Quantification of Multiple Tumor Clones Using Gene Array Data— Charles Kooperberg, Fred Hutchinson Cancer Research Center; Yichen Cheng, Fred Hutchinson Cancer Research Center; James Y. Dai, Fred Hutchinson Cancer Research Center
10:15 a.m.	Floor Discussion

GENERAL PROGRAM SCHEDULE

Seattle JSM 2015

CC-611

● Themed Session ■ Applied Session ◆ Presenter CC-Washington State Convention Center S-Sheraton Seattle GH-Grand Hyatt TCC-The Conference Center

107 CC-61 ■ ● Statistical Advances for the Detection of Gene-Environment Interactions—Invited

Biometrics Section, Section on Statistics and the Environment Organizer(s): Yuehua Cui, Michigan State University Chair(s): Ping-Shou Zhong, Michigan State University

- 8:35 a.m. Integrative Analysis of Gene-Environment Interactions—✦Yuehua Cui, Michigan State University
- 9:00 a.m. The Logistic Regression Model for Gene-Environment Interactions Using Both Case-Parent Trios and Unrelated Case-Controls—✦Yi-Hau Chen, Academia Sinica
- 9:25 a.m. Using Imputed Genotype Data in Joint Score Tests for Genetic Association and Gene-Environment Interactions in Case-Control Studies—Nilanjan Chatterjee, National Cancer Institute; ✦ Minsun Song, National Cancer Institute
- 9:50 a.m. Disc: Bhramar Mukherjee, University of Michigan

10:15 a.m. Floor Discussion

108 CC-4C3

Statistics and the Media—Invited

Committee on Excellence in Statistical Reporting, International Chinese Statistical Association, Section on Statistical Consulting, Scientific and Public Affairs Advisory Committee

Organizer(s): Morteza Marzjarani, Chair(s): Morteza Marzjarani,

- 8:35 a.m. Exploiting the Media's Obsession with Controversy to Promote Good Science—✦ Donald Berry, MD Anderson Cancer Center
- 9:00 a.m. Maintaining the Credibility of Official Statistics— ✦ Michael D. Levi, Bureau of Labor Statistics
- 9:25 a.m. Science Journalism Meets Statistics: How Jellybeans Explain Your Sex Life—✦Regina Nuzzo, Freelance Journalist/Gallaudet University
- 9:50 a.m. The Creative Tension Between the Data Creators and the Storytellers—✦Lucas Hitt, Bureau of Economic Analysis
- 10:15 a.m. Floor Discussion

CC-619 | 109

• Causal Modeling—Invited

Organizer(s): Thomas S. Richardson, University of Washington Chair(s): Andrea Rotnitzky, Universidad Di Tella/Harvard School of Public Health

8:35 a.m.	Extending Effects on the Untreated and Mediated Effects from Point Treatment to Longitudinal Settings—✦Ilya Shpitser, University of Southampton
9:00 a.m.	A Generalized Backdoor Criterion— ♦ Marloes H. Maathuis, ETH Zurich; Diego Colombo, ETH Zurich
9:25 a.m.	Recent Developments for Mediation Analysis: Can We Do Better?—✦Eric Tchetgen Tchetgen, Harvard University
9:50 a.m.	Disc: Peter M. Aronow, Yale University
10:10 a.m.	Floor Discussion

110 CC-2A Statistics in Imaging: Open Problems—Invited

Section on Statistics in Imaging, Mental Health Statistics Section, Biometrics Section

Organizer(s): Hernando Ombao, UC Irvine Chair(s): Hernando Ombao, UC Irvine

8:35 a.m.	Changepoint Estimation in Shape or Other Markers for Alzheimer's Disease—✦Laurent Younes, The Johns Hopkins University
9:00 a.m.	Brain Connectivity Analysis: A Critical Review and Some Progress— + Victor Solo, University of New South Wales
9:25 a.m.	Open Problems and New Directions in Functional Magnetic Resonance Imaging (fMRI)—✦Martin A. Lindquist, The Johns Hopkins University
9:50 a.m.	Combining State-Space Modeling, Biophysics, and Compressive Sensing to Solve Ill-Posed Inverse Problems for EEG and MEG Recordings— ✦ Patrick L. Purdon, Massachusetts General Hospital; Emery N. Brown, Massachusetts General Hospital/MIT
10:15 a.m.	Floor Discussion

● Themed Session ■ Applied Session ◆ Presenter CC-Washington State Convention Center S-Sheraton Seattle GH-Grand Hyatt TCC-The Conference Center

111CC-603113High-Dimensional Statistics and Computational
Methods—Invited■ ●
Dec
Busin

Organizer(s): Sahand N. Negahban, Yale University Chair(s): Sahand N. Negahban, Yale University

- 8:35 a.m. Multiple Testing of Subnetworks with Application to Identification of Pathway Crosstalk—✦Yin Xia, The University of North Carolina at Chapel Hill; Tony Cai, University of Pennsylvania; Tianxi Cai, Harvard University
- 9:00 a.m. Efficient Tensor Completion with Provable Guarantees—✦ Sewoong Oh, University of Illinois at Urbana-Champaign
- 9:25 a.m. Taming the Monster: A Fast and Simple Algorithm for Contextual Bandits—✦Alekh Agarwal, Microsoft Research
- 9:50 a.m. High-Dimensional Sparse Additive Functional Data Models—✦Garvesh Raskutti, University of Wisconsin; Ming Yuan, University of Wisconsin Madison
- 10:15 a.m. Floor Discussion

112 CC-308 ■ ● Bayesian Approaches to Record Linkage— Invited

Government Statistics Section, Section on Bayesian Statistical Science, International Society for Bayesian Analysis (ISBA) Organizer(s): Mauricio Sadinle, Carnegie Mellon University Chair(s): Steven Fienberg, Carnegie Mellon University

8:35 a.m.	Methods for Quantifying Conflict Casualties in Syria—✦ Rebecca Steorts, Duke University; Samuel Ventura, Carnegie Mellon University; Mauricio Sadinle, Carnegie Mellon University; Steven Fienberg, Carnegie Mellon University
8:55 a.m.	Adjusting for Errors in Blocking Variables in Record Linkage—♦Nicole Dalzell, Duke University; Jerry Reiter, Duke University
9:15 a.m.	Joint Modeling for Record Linkage and Statistical Analysis—✦Michael Larsen, The George Washington University
9:35 a.m.	Simultaneously Propagating Uncertainty and Providing Inference on Linked Data via Bayesian Graphical Record Linkage—✦Andrea Tancredi, Sapienza University of Rome; Rebecca Steorts, Duke University; Brunero Liseo, Sapienza University of Rome
9:55 a.m.	Disc: William E. Winkler, U.S. Census Bureau
10:15 a.m.	Floor Discussion

Smarter Analytics: Making Better Decisions in Modern Service Systems—Invited **Business and Economic Statistics Section, Government Statis**tics Section Organizer(s): Haipeng Shen, The University of North Carolina at Chapel Hill; Dawn Woodard, Cornell University Chair(s): Dawn Woodard, Cornell University 8:35 a.m. Algorithms and Applications for Interpretable Machine Learning-+Cynthia Rudin, MIT 8:55 a.m. Choosing Arrival Process Models for Service Systems: Tests of a Nonhomogeneous Poisson Process-+Song-Hee Hailey Kim, Yale School of Management; Ward Whitt, Columbia University Quantifying Disparities in Accessibility and 9:15 a.m. Availability of Pediatric Primary Care with Implications for Policy Making-Monica Gentili, Georgia Institute of Technology; ♦ Nicoleta Serban, Georgia Institute of Technology; Julie Swann, Georgia Institute of Technology Telephone Call Centers: Asymptotic Optimality of 9:35 a.m. Myopic Forecasting-Scheduling Scheme-+Han Ye, University of Illinois at Urbana-Champaign Disc: Haipeng Shen, The University of North 9:55 a.m. Carolina at Chapel Hill

10:15 a.m. Floor Discussion

114

CC-3B

CC-4C4

■ ● Recent Advances in Statistical Methodology for Small-Area Estimation and Federal Surveys—Invited

Survey Research Methods Section, Government Statistics Section, Section on Statistics and the Environment

Organizer(s): Scott H. Holan, University of Missouri Chair(s): Darcy Miller, NASS

8:35 a.m. Inference About Small-Area Distributions Using Area-Level Tabulations— Area-Level Tabulations— University of Wollongong Small-Area Estimation for High-Dimensional 9:00 a.m. Multivariate Spatio-Temporal Count Data-◆ Jonathan R. Bradley, University of Missouri; Scott H. Holan, University of Missouri; Christopher K. Wikle, University of Missouri On Borrowing Information Over Time in Small-9:25 a.m. Area Estimation— William R. Bell, U.S. Census Bureau; Carolina Franco, U.S. Census Bureau 9:50 a.m. Disc: John L. Eltinge, Bureau of Labor Statistics Floor Discussion 10:15 a.m.

GENERAL PROGRAM SCHEDULE

9:35 a.m.

Seattle JSM 2015

Monday

● Themed Session 🔳 Applied Session 🔶 Presenter 🛛 CC-Washington State Convention Center S-Sheraton Seattle 🛛 GH-Grand Hyatt TCC-The Conference Center

Invited Panels 8:30 a.m.—10:20 a.m.

Quantifying Future Ozone-Related Mortality Under

115 **CC-20** Has Informed Consent Outrun Its Usefulness?—Invited Committee on Privacy and Confidentiality, Section on Statistical Consulting, Scientific and Public Affairs Advisory Committee Organizer(s): Alan F. Karr, RTI International Chair(s): Alan F. Karr, RTI International Panelists: ♦ Marjory Blumenthal, Office of Science and Technology Policy ◆ Frauke Kreuter, Joint Program in Survey Methodology ◆ Julia Lane, American Institutes for Research ✦Helen Nissenbaum, New York University Floor Discussion 10:15 a.m. **Topic-Contributed Sessions**

8:30 a.m.—10:20 a.m.

CC-21 116 Spatial Statistics Applied to Environmental Health Problems—Topic-Contributed

Section on Statistics and the Environment, International Society for Bayesian Analysis (ISBA), Section on Bayesian Statistica Science, Government Statistics Section, Biometrics Section, International Indian Statistical Association, Committee on Applied Statisticians

Organizer(s): Veronica J. Berrocal, University of Michigan Chair(s): Veronica J. Berrocal, University of Michigan

- 8:35 a.m. Bayesian Multiscale Modeling for Aggregated Disease Mapping Data— Mehreteab Aregay, Medical University of South Carolina; Andrew B. Lawson, Medical University of South Carolina; Christel Faes, Hasselt University; Russel S. Kirby, University of South Florida
- Socio-Spatial Epidemiology: Statistical Methods for 8:55 a.m. Ecological Networks—**♦**Catherine Calder, The Ohio State University; Christopher Browning, The Ohio State University; Yanan Jia, The Ohio State University
- Spatial Statistics Applied to Environmental Health 9:15 a.m. Problems-+Annibale Biggeri; Michela Baccini, Computer Science and Applications; Dolores Catelan; Corrado Lagazio, University of Genoa

	Climate Change and Methods to Incorporate Uncertainty in Future Ozone Exposures—◆Stacey Alexeeff, National Center for Atmospheric Research; Doug Nychka, National Center for Atmospheric Research; Gabriele Pfister, National Center for Atmospheric Research
9:55 a.m.	The Effects of Exposure Misspecification in Spatio- Temporal Epidemiological Studies—◆Gavin Shaddick, University of Bath; James Zidek, The University of British Columbia; Yi Liu, University of Bath
10:15 a.m.	Floor Discussion
Decision Biometrics Organizer(s)	CC-618 etime Data Analysis for Medical a-Making—'Topic-Contributed Section, Health Policy Statistics Section a: Mei-Ling Ting Lee, University of Maryland a-Ling Ting Lee, University of Maryland
8:35 a.m.	Instrumental Variable Additive Hazards Models— ✦ Jialiang Li, Duke University/NUS/SERI; Jason Fine, The University of North Carolina; Alan Brookhart, The University of North Carolina at Chapel Hill
8:55 a.m.	Recent Advances in Formulating and Evaluating of Models of Absolute Risk— Mitchell Gail, National Cancer Institute
9:15 a.m.	Recurrent Event Data Analysis with Intermittently Observed Time-Varying Covariates—
9:35 a.m.	On Measuring Functional Attribution— ◆ Ying Qing Chen, Fred Hutchinson Cancer Research Center
9:55 a.m.	Explained Variation in Correlated Survival Data—✦Ronghui Xu, UC San Diego; Gordon Honerkamp-Smith, UC San Diego
10:15 a.m.	Floor Discussion
118	CC-608

Statistical Challenges in Clinical Trials of Novel Vaccines—Topic-Contributed

Biopharmaceutical Section, Biometrics Section

Organizer(s): Ghideon Solomon, FDA/CBER

Chair(s): Desale Habtzghi, The University of Akron

8:35 a.m. Statistical Challenges for Evaluating Malaria Vaccine Efficacy—+ Ghideon Solomon, FDA/CBER

8:55 a.m.	Methods for Increasing Power in Vaccine Efficacy Trials—✦David Benkeser; Peter B. Gilbert, Fred Hutchinson Cancer Research Center; Marco Carone, University of Washington
9:15 a.m.	Immune Correlates of Protection: Recent Developments and Future Challenges— Andrew Dunning, Sanofi Pasteur
9:35 a.m.	Novel Vaccine Designs— + Michael Proschan, NIH/ NIAID
9:55 a.m.	Disc: Amelia Dale Horne, CBER/FDA
10:15 a.m.	Floor Discussion

119 CC-211

• Empirical Bayes Methods for Modern Data Analysis: Theoretical, Computational, and Practical Aspects—Topic-Contributed Section on Nonparametric Statistics, Section on Bayesian

Statistical Science, International Society for Bayesian Analysis (ISBA), International Indian Statistical Association

Organizer(s): Lee H. Dicker, Rutgers University Chair(s): Sihai Zhao, University of Illinois at Urbana-Champaign

8:35 a.m.	Nonparametric Empirical Bayes Estimation for Sparse, Heteroskedastic Normal Means—
8:55 a.m.	Generalized Likelihood Ratio Test for Detecting Nonzero Normal Means—✦Wenhua Jiang, Soochow University; Cun-Hui Zhang, Rutgers University
9:15 a.m.	Maximum Likelihood for Nonparametric Empirical Bayes: New Methods and Applications— + Lee H. Dicker, Rutgers University
9:35 a.m.	Second-Order Calibration: A Cheap Way to Get Approximate Posteriors— ♦Omkar Muralidharan , Google
9:55 a.m.	Sophisticated vs. Naive Bayes: Is It Worth the Effort?— Ivan Mizera, University of Alberta
10:15 a.m.	Floor Discussion

120

CC-307

■ ● Bayesian Modeling of Complex Survey Data Using Stan—Topic-Contributed

Survey Research Methods Section, Section on Bayesian Statistical Science, International Society for Bayesian Analysis (ISBA)

Organizer(s): Qixuan Chen, Columbia University Chair(s): Shira Mitchell, Columbia University

8:35 a.m. Estimating the Prevalence of Psychiatric Disorders Among National Guard Service Members Using a Bayesian Post-Stratification Model—◆Sharifa

Barracks; Qixuan Chen, Columbia Unive	ersity;
Sandro Galea, Columbia University Mail	man
School of Public Health	
	c

8:55 a.m. Multilevel Regression and Post-Stratification for Survey Weighting—**♦**Yajuan Si, University of Wisconsin - Madison; Andrew Gelman, Columbia University 9:15 a.m. Multilevel Regression and Post-Stratification Using Stan—◆Robert Trangucci, Columbia University 9:35 a.m. Bayesian Predictive Inference for Skewed Survey Data in Unequal Probability Sampling-+Qixuan Chen, Columbia University 9:55 a.m. Disc: Joseph Sedransk, University of Maryland 10:15 a.m. Floor Discussion

121

CC-612

■ ● Minimizing Bias in Medical Device Trials Through Study Design and Data Analysis— Topic-Contributed

Section on Medical Devices and Diagnostics, Government Statistics Section, Biometrics Section

Organizer(s): Laura Lu, FDA/CDRH; Jack Zhou, FDA/CDRH Chair(s): Laura Lu, FDA/CDRH

Study Design Using Bayesian Conditional Borrowing 8:35 a.m. of the Prior with Multiple Cutoffs-+ Peter Lam, Boston Scientific; Songtao Jiang, Boston Scientific; Ming-Hui Chen, University of Connecticut 8:55 a.m. Sensitivity Analysis for Clinical Trials with Missing Outcome Data Using Repeated Measures: A Simulation Study Design-+Terry Liao, Boston Scientific; Ying Yang, FDA Minimizing Bias in Observational Comparative 9:15 a.m. Clinical Studies—◆Lilly Yue, FDA/CDRH 9:35 a.m. Practical Considerations for Establishing Monitoring Committees in Device Trials for Ensuring Trial Validity-+ Rajesh Nair, CDRH/FDA 9:55 a.m. Disc: Greg Campbell, FDA/CDRH Floor Discussion 10:15 a.m.

122 CC-304 ■ ● Student Paper Awards—Topic-Contributed

Health Policy Statistics Section

Organizer(s): Frank Yoon, Mathematica Policy Research Chair(s): Frank Yoon, Mathematica Policy Research

8:35 a.m. Health Care Policy Evaluation Using Propensity Score Matching: A Study of Care Consistent with a Patient-Centered Medical Home Using a Large Population

GENERAL PROGRAM SCHEDULE

Survey—✦Robert Ashmead, U.S. Census Bureau/ Center for Statistical Research & Methodology; Bo Lu, The Ohio State University College of Public Health

- 8:55 a.m. Lung Transplant Allocation Strategies— \bigstar Jingjing Zou, Columbia University; David Lederer, Columbia University; Daniel Rabinowitz, Columbia University
- 9:15 a.m. Quantifying an Adherence Path-Specific Effect of Antiretroviral Therapy in the Nigeria PEPFAR Program—✦Caleb Miles; Ilya Shpitser, University of Southampton; Phyllis Kanki, Harvard School of Public Health; Seema Meloni, Harvard School of Public Health; Eric Tchetgen Tchetgen, Harvard University
- 9:35 a.m. Flexible Models for Estimating Optimal Treatment Initiation Time for Survival Endpoints: Application to Timing of CART Initiation in HIV/TB Co-Infection—✦ Liangyuan Hu, Brown University ; Joseph Hogan, Brown University
- 9:55 a.m. Hierarchical Bayesian Approaches for Detecting Inconsistency in Network Meta-Analysis—✦Hong Zhao; James Hodges, University of Minnesota; Haijun Ma, Amgen; Qi Jiang, Amgen; Bradley P. Carlin, University of Minnesota
- 10:15 a.m. Floor Discussion

123 CC-201 ■ ● Advances in Bayesian Model Selection— Topic-Contributed

Section on Bayesian Statistical Science, International Society for Bayesian Analysis (ISBA)

Organizer(s): Yingbo Li, Clemson University

Chair(s): Andrew Brown, Clemson University

8:35 a.m.	Default Variable Selection Using Shrinkage Priors— ◆Debdeep Pati, Florida State University
8:55 a.m.	Achieving Extra Parsimony and BMA Shrinkage via Non-Local Priors— David Rossell, University of Warwick; Donatello Telesca, UCLA; Jairo Fuquene, University of Warwick; Mark Steel, University of Warwick
9:15 a.m.	Fast Computation for Bayesian Variable Selection— ✦ Jin Wang, University of Illinois at Urbana- Champaign; Feng Liang, University of Illinois at Urbana-Champaign; Yuan Ji, The University of Chicago
9:35 a.m.	Mixtures of G-Priors in Generalized Linear Models—✦Yingbo Li, Clemson University; Merlise Clyde, Duke University
9:55 a.m.	Bayesian Inference for High-Dimensional Dynamic Systems Modeled by Ordinary Differential Equations

with Applications to Brain Networks-+Tingting

Zhang, University of Virginia; Brian Caffo, The
Johns Hopkins University; Dana Boatman,
The Johns Hopkins University; Qiannan Yin,
University of Virginia

10:15 a.m. Floor Discussion

124

125

CC-609

■ Statistical Advance in Integrative Analysis of Genomics Data—Topic-Contributed

Section on Statistics in Genomics and Genetics, Biometrics Section

Organizer(s): Qunhua Li, Penn State Chair(s): Qunhua Li, Penn State

8:35 a.m.	Differential Methylation Analysis in Bisulfite Sequencing Studies with Related Individuals— ◆Xiang Zhou, University of Michigan
8:55 a.m.	Exploiting Structure to Reduce and Integrate High- Dimensional, Under-Sampled Genomics Data—
9:15 a.m.	Identification of Stably Expressed Genes from Arabidopsis RNA-Seq Data— ◆ Yanming Di, Oregon State University; Bin Zhuo,
9:35 a.m.	A Machine Learning Approach for Predicting Transcription Factor Binding— + Steve Qin, Emory University
9:55 a.m.	Statistical Analyses of Genetic Epistasis Among Cancer Genes—✦Audrey Fu; Xiaoyue Wang, Peking Union Medical College; Megan E. McNerney, The University of Chicago; Kevin P. White, The University of Chicago
10:15 a.m.	Floor Discussion

CC-615

■ Privacy-Preserving Data Analysis in Distributed Data Setting: What Can We Learn from Other Disciplines?—Topic-Contributed

Biometrics Section, International Indian Statistical Association

Organizer(s): Paramita Saha-Chaudhuri, McGill University Chair(s): Jared S. Murray, Carnegie Mellon University

- 8:35 a.m. Privacy-Protecting Analytic and Data-Sharing Methods for Large Electronic Health Data Networks—✦ Darren Toh, Harvard Medical School/Harvard Pilgrim Health Care Institute
- 8:55 a.m. Patient Privacy, Big Data, and PoLoR: Using an Old Tool for New Challenges—◆ Paramita Saha Chaudhuri, McGill University
- 9:15 a.m. Data Privacy in Biomedical Research and Practice in the Era of Big Data—✦Aleksandra B. Slavkovic, Penn State

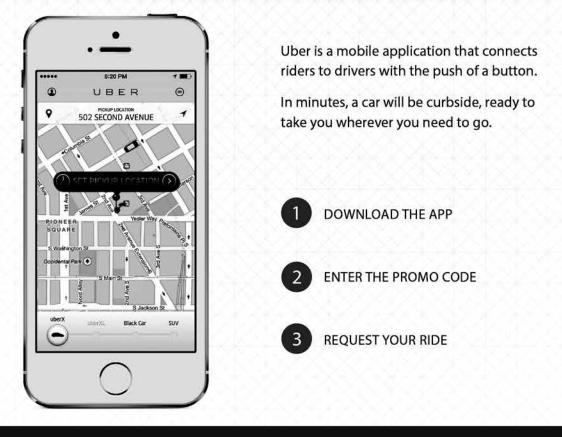
UBER

FREE FIRST RIDE

ENTER PROMO CODE

ASA2015

UP TO \$20 OFF. NEW USERS ONLY. NOT VALID ON FOR HIRE.



Get started now: uber.com/go/ASA2015



● Themed Session 🔳 Applied Session 🔶 Presenter 🛛 CC-Washington State Convention Center 🛛 S-Sheraton Seattle 🛛 GH-Grand Hyatt 🛛 TCC-The Conference Center

- 9:35 a.m. Practical Methods for Privacy-Preserving Genome-Wide Association Study Data Sharing—✦ Fei Yu, Carnegie Mellon University; Zhanglong Ji, UC San Diego
- **9:55 a.m.** Practical Applications of Secure Multi-Party Computation for Public Health and Post-Marketing Drug Surveillance—**♦** Khaled El Emam,
- 10:15 a.m. Floor Discussion

126 CC-204 Student Paper Awards—Topic-Contributed

Section on Statistical Learning and Data Mining

Organizer(s): Hernando Ombao, UC Irvine

Chair(s): Matt Taddy, The University of Chicago

- 8:35 a.m. Multi-Task Learning for the Diagnosis of Alzheimer's Disease—✦ Guan Yu, The University of North Carolina at Chapel Hill; Yufeng Liu, The University of North Carolina; Dinggang Shen, The University of North Carolina at Chapel Hill
- 8:55 a.m. Dantzig-Type Penalization for Multiple Quantile Regression with High-Dimensional Covariates—
 ◆ Seyoung Park, University of Michigan; Xuming He, University of Michigan; Shuheng Zhou, University of Michigan
- 9:15 a.m. Weak Signal's Identification and Inference in Penalized Model Selection—◆ Peibei Shi, University of Illinois at Urbana-Champaign; Annie Qu, University of Illinois at Urbana-Champaign
- 9:35 a.m. Falling Rule Lists—✦Fulton Wang; Cynthia Rudin, MIT
- 9:55 a.m. Community Detection in Multi-Relational Data Through Multi-Layer Stochastic Blockmodel—
 ◆ Subhadeep Paul, University of Illinois at Urbana-Champaign; Yuguo Chen, University of Illinois at Urbana-Champaign
- 10:15 a.m. Floor Discussion

Topic-Contributed Panels 8:30 a.m.—10:20 a.m.

127

128

■ Using 'Real Data' for Teaching in the Health Sciences: Benefits, Challenges, and Opportunities—Topic-Contributed

Section on Teaching of Statistics in the Health Sciences, Section on Statistical Education, International Indian Statistical Association

Organizer(s): Ann Brearley, University of Minnesota Chair(s): Carol Bigelow, University of Massachusetts Amherst Panelists: **♦ Ronald Gangnon, University of Wisconsin**

- ✦Amy Nowacki, Cleveland Clinic
- ✦ Steven Grambow, Duke University
- ◆Laila Poisson, Henry Ford Health System

◆Jacqueline Milton, Boston University School of Public Health

10:15 a.m. Floor Discussion

Contributed Sessions 8:30 a.m.—10:20 a.m.

SPEED: Topics in Imaging Biostatistics, Computing, and Modeling—Contributed

Section for Statistical Programmers and Analysts, Section on Statistical Education, Section on Statistics and the Environment, International Indian Statistical Association

Chair(s): Susan Halabi, Duke University

8:35 a.m. Sensitivity of Multiply Imputed Results to Quantity and Differential of Missingness-+Chad Evans, University of Pennsylvania Tolerance Bands for Functional Data-+Lasitha 8:40 a.m. Rathnayake; Pankaj Choudhary, The University of Texas at Dallas 8.45 a.m. Comparing Ricean and Gaussian Modeling in Magnitude fMRI Analysis Using Random Field Theory-◆Zabedah Saad, University of Northern Colorado; Khalil Shafie, University of Northern Colorado 8:50 a.m. Matrix Factorization Algorithms for the Identification of Resting-State Networks Using Functional Magnetic Resonance Imaging — Karthik Devarajan, Fox Chase Cancer Center; Harvey Hensley, Fox Chase **Cancer Center**

CC - 606

CC-401

8:55 a.m.	Using Code-Based Statistical Software in an Introductory Statistics Course—✦Kirsten Doehler, Elon University
9:00 a.m.	An Open Source R Shiny Web Application to Estimate Power for a Logistic Regression Interaction Term in the 2 X 2 X 2 Case—◆D. Keith Williams, University of Arkansas for Medical Sciences; C. Heath Gauss, University of Arkansas for Medical Sciences; Zoran Bursac, University of Tennessee Health Science Center
9:05 a.m.	Classification of Greek Wines According to Geographic Region—✦Carlos Natividad-Licon, The University of Texas at San Antonio; Jonathan Morales, The University of Texas at San Antonio
9:10 a.m.	Imputation of Missing Data for CDC-Funded HIV Testing Program Data: Methods and Modeling— ◆Guoshen Wang, CDC; Yi Pan, CDC; Ruiguang Song, CDC; Puja Seth, CDC; Lisa Belcher, CDC
9:15 a.m.	GMM Versus GQL Logistic Regression Models for Multi-Level Correlated Data—✦Bei Wang, Arizona State University; Jeffrey Wilson, W. P. Carey School of Business/Arizona State University
9:20 a.m.	For Unequal Samples of Skewed Data, Which T-Test: Equal or Unequal Variances?—◆Avraham Wein, Yeshiva College; James Schmeidler, Icahn School of Medicine at Mount Sinai
9:25 a.m.	Response Rate Improvements Through Operational Efficiency—◆ Christopher Bieganski, Nielsen; Ryan Baer, Nielsen; Megan Sever, Nielsen; Mengying Fu, Nielsen
9:30 a.m.	Predicting Risk of End-Stage Kidney Disease Using Criteria to Guide Disease Management— Yuxiang Xie, University of Washington; Marlena Maziarz, University of Washington; Yoshio Hall, University of Washington
9:35 a.m.	Estimating an Unobserved State Variable Using Marked Point Process Filters—◆Xinyi Deng, Boston University; Daniel F. Liu, UC San Francisco; Kenneth Kay, UC San Francisco; Loren M. Frank, UC San Francisco; Uri Eden, Boston University
9:40 a.m.	Testing Linear Hypothesis of High-Dimensional Multi-Sample Mean Vectors—◆Bu Zhou, National University of Singapore; Jin-Ting Zhang, National University of Singapore
9:45 a.m.	Classification on Children's Notion of Sources of Science Knowledge—◆Guoguo Zheng, University of Georgia; April Galyardt, The University of Georgia; Maggie Renken, Georgia State University; Ilya Goldin, Pearson
9:50 a.m.	Making Classifier Performance Comparisons for Three-Class ROC Surfaces— ♦ Yingjie Hu, New York University
9:55 a.m.	Quantitative Lung Image Analysis Using a Spatial Point Process Framework— ♦ Brian Vestal,

University of Colorado Denver; Nichole Carlson, University of Colorado Anshutz Medical Campus

- 10:00 a.m. Automated Intracerebral Hemorrhage Segmentation of CT Scans— → John Muschelli, The Johns Hopkins University; Elizabeth Sweeney, The Johns Hopkins University; Natalie L. Ullman, Johns Hopkins Medical Institution; Daniel F. Hanley, Johns Hopkins Medical Institution; Ciprian Crainiceanu, The Johns Hopkins University
- 10:05 a.m. Prospective Power Estimation for Peak Inference for fMRI with the Toolbox Neuropower—◆ Joke Durnez, Ghent University; Gregory Burgess, Washington University School of Medicine; Jasper Degryse, Ghent University; Deanna Barch, Washington University School of Medicine; Beatrijs Moerkerke, Ghent University; Tom E. Nichols, University of Warwick
- 10:10 a.m. Hierarchical Modeling of Reported Economic Activity of Faculty at the University of Georgia—
 ◆ Kristen Elizabeth Roland, The University of Georgia; Yawei Shen; Jiajun Xu, The University of Georgia; Yanyan Tan, The University of Georgia; April Galyardt, The University of Georgia

10:15 a.m. Floor Discussion

CC-4C1

129 Co SPEED: Topics in Statistical Methods and Applications—Contributed

Survey Research Methods Section, Section on Statistics in Marketing, Section on Statistics and the Environment, Section on Statistics in Epidemiology, International Indian Statistical Association

Chair(s): Lynn Waterhouse,

1	8:35 a.m.	Novel Application of Statistical Tools for Big Data Analyses of Solar Physics—Siavoush Mohammadi, Infotrek; ✦Lars K.S. Daldorff, University of Michigan/NASA GSFC
	8:40 a.m.	Uplift Model vs. Propensity Model—◆Zhen Zhang, C Spire ; Lei Zhang, Mississippi State Department of Health; Kendell Churchwell, C Spire; Jim Veillette, C Spire
l	8:45 a.m.	The Torgegram for Fluvial Variography: Characterizing Spatial Dependence on Stream Networks— Dale Zimmerman, The University of Iowa; Jay Ver Hoef, NOAA National Marine Mammal Lab
7;	8:50 a.m.	Bias Correction for CSP: Better Border Biosecurity Estimates—✦Andrew Robinson, The University of Melbourne; Geoffrey Decrouez,
	8:55 a.m.	Providing Weight to Unit-Weighting: Generalizability of Unit-Weighted Factor Scores— ◆ Rafael Garcia, The University of Arizona
	9:00 a.m.	Partially Missing at Random and Ignorable Inferences

Seattle JSM 2015

for Parameter Subsets with Missing Data—**♦ Sahar** Zangeneh, Fred Hutchinson Cancer Research Center; Roderick Little, University of Michigan

- 9:05 a.m. Predicted Heart Age Among U.S. Adults, BRFSS 2011—✦Yuna Zhong, CDC/IHRC; Cathleen Gillespie, CDC; Mark Cobain, Habit Partners Community Interest Company; Quanhe Yang, CDC
- 9:10 a.m. Differences in Student Debt Among Demographic Groups in Those Recently Graduating with a Bachelors Degree 2011–2012—◆ Bailey C. Ingraham Lopresto, Christiana Care-Value Institute
- 9:15 a.m. Generalization of Conditional Logit Choice Model Using Gaussian Copula—✦Arjun Poddar, Old Dominion University; N. Rao Chaganty, Old Dominion University
- 9:20 a.m. Detecting Fraud in a Survey Sample Recruited Online—✦Derick Brown, RTI International; Jill Dever, RTI International; Linda Squiers, RTI International; Erik Augustson, National Cancer Institute
- 9:25 a.m. Bivariate Spatial Analysis of Temperature and Precipitation from General Circulation Models and Observations—✦Robert Philbin; Mikyoung Jun, Texas A&M University
- 9:30 a.m. Evaluating the Practice of Assuming Parallelism in Relative Potency Determination with Four-Parameter Logistic Regression—✦ Liping Song, Merck; Robert Capen, Merck Research Laboratories
- 9:35 a.m. Graphical Ruggedness Testing Using an Unreplicated 3-Cubed Factorial Experiment—◆John McCool, Penn State Great Valley
- 9:40 a.m. An Alternative Modified Hypergeometric Distribution Probability Model Useful in Industrial Quality Control—◆Sudip Roy; Ram Tripathi, The University of Texas at San Antonio
- 9:45 a.m. Using IRT Models to Estimate and Visualize Spatial Clusters—✦Andre Cancado, University of Brasilia; Antonio Eduardo Gomes, University of Brasilia; Cibele Queiroz da Silva, University of Brasilia; Fernando Luiz Pereira Oliveira, Federal University of Ouro Preto; Luiz Duczmal, Universidade Federal de Minas Gerais
- 9:50 a.m. Identification and Inference for Time-Varying Instrumental Variables—✦Matthew Blackwell, Harvard University
- 9:55 a.m. Current Methods of Weight Trimming in Sample Surveys—◆ Frank Potter, Mathematica Policy Research
- 10:00 a.m. Evaluation of Model Fit Indices and Structural Coefficient Bias with Bifactor Model Misspecification—◆Yan Wang, University of South Florida; Eun Sook Kim,
- 10:05 a.m. Floor Discussion

Contributed Sessions 8:30 a.m.—10:20 a.m.

130	CC-605
Advances	in Statistical Genomics and —Contributed
IMS, Biomet	rics Section
Chair(s): Jing	yi (Jessica) Li, UCLA
8:35 a.m.	Optimal Multiple Testing with Prior Information— ✦ Edgar Dobriban, Stanford University; Art Owen, Stanford University; Stuart Kim, Stanford University; Kristen Fortney, Stanford University
8:50 a.m.	Comparison of Partially Ranked Lists with Application to RNA-Seq Differential Expression Methods—✦ Dean Palejev, Bulgarian Academy of Sciences; Eugenia Stoimenova, Bulgarian Academy of Sciences
9:05 a.m.	Intrinsic Noise in Nonlinear Gene Regulation Inference—✦Chao Du, University of Virginia; Wing Hung Wong, Stanford University
9:20 a.m.	A Semiparametric Bayesian Approach for Differential Expression Analysis of RNA-Seq Data—Fangfang Liu, Iowa State University; Chong Wang, Iowa State University; ✦ Peng Liu, Iowa State University
9:35 a.m.	Thresholding Tests for Signal Detection on High- Dimensional Count Distributions—
9:50 a.m.	A Phylogenetic Method for Quantitative Trait Mapping with Complex Data Sets— ♦ Katherine Thompson, University of Kentucky; Laura Kubatko, The Ohio State University
10:05 a.m.	Optimal Sparse Signal Recovery Under Dependence—✦Jun Li, Kent State University; Ping-Shou Zhong, Michigan State University

131 CC-2B Statistical Modeling for Complex Structures— Contributed

International Chinese Statistical Association, International Indian Statistical Association

Chair(s): Faming Liang, University of Florida

- 8:35 a.m. Generalized Concept of Relative Risk and Wider Applications of the Proportional Hazards Model and the Kaplan-Meier Estimator—✦ Bojuan Zhao, Tianjin University of Finance and Economics
- 8:50 a.m. Semiparametric Regression Analysis of Survival Data with Dependent Interval Censoring—✦ Chyong-Mei Chen, Providence University

● Themed Session ■ Applied Session ◆ Presenter CC-Washington State Convention Center S-Sheraton Seattle GH-Grand Hyatt TCC-The Conference Center

9:05 a.m.	Semiparametric Analysis of Complementary Log-Log Survival Model with Time-Varying Covariates—	9:50 a.m.	Proper Assessment Measures for Hypothesis Tests— ✦Michael Marion, Bloomsburg University	
	◆ Wenying Zheng, University of Washington; Ying Qing Chen, Fred Hutchinson Cancer Research Center	10:05 a.m.	A Theoretical Note on Optimal Sufficient Dimension Reduction with Singularity— 4 Jae Keun Yoo, Ewha Womans University	
9:20 a.m. 9:35 a.m.	Tensor Approximation in Functional Linear Quantile Regression—✦ Linglong Kong, University of Alberta; Dengdeng Yu, University of Alberta; Ivan Mizera, University of Alberta Model Identifiability for MCCFA Model and Its	133 Advances Contribu	CC-214 s in Bayesian Computation—	
	Applications to Differential Item Functioning Detection—♦Yu-Wei Chang, University of Illinois at Urbana-Champaign; Rung-Ching Tsai, National Taiwan Normal University; Nan-Jung Hsu, National Tsing Hua University		Section on Bayesian Statistical Science, Section on Statistical Computing, International Society for Bayesian Analysis (ISBA) Chair(s): Chris Hans, The Ohio State University	
9:50 a.m.	High-Frequency Financial Statistics with Parallel R and Intel Xeon Phi Coprocessor— Jian Zou, Worcester Polytechnic Institute	8:35 a.m.	Improving the INLA Approach for Approximate Bayesian Inference for Latent Gaussian Models—	
10:05 a.m.	Bridging Density Functional Theory and Big Data Analytics with Applications—		HÂvard Rue, Norwegian University of Science and Technology	
	Hung-Hui Juan, NCTU; Meng-Yuan Tsai, NCTU	8:50 a.m.	Automated Parameter Blocking for Efficient Markov Chain Monte Carlo Sampling— ◆ Daniel Turek, UC Berkeley	
	CC-210 dvances in Theory and Methods for sis Test, Sampling, and Dimension	9:05 a.m.	Variational Message Passing for Semiparametric Regression with Classical and Berkson Errors— ✦Sang Il Kim, University of Technology, Sydney	
Reduction Korean Inter Statistical As	n—Contributed rnational Statistical Society, International Indian ssociation, Section on Statistical Consulting I H. Ahn, FDA	9:20 a.m.	Bayesian Analysis of Matrix-Langevin on the Stiefel Manifold—♦ Subhajit Sengupta, Northshore University HealthSystem; Subhadip Pal, University of Florida; Arunava Banerjee, University of Florida; Yuan Ji, The University of Chicago	
8:35 a.m.	Tests for Volatility Shifts in GARCH Against Long- Range Dependence—✦Tae Wook Lee, Hankuk University of Foreign Studies; Moosup Kim, Seoul National University; Changryong Baek,	9:35 a.m.	Post-Processing of MCMC Output in Bayesian Multidimensional Scaling— ♦ Kensuke Okada, Senshu University; Shin-ichi Mayekawa, Tokyo Institute of Technology	
8:50 a.m.	Sungkyunkwan University Repeated Measures: How Many Time Points to Power?—◆Brigid Wilson,	9:50 a.m.	Convergence Analysis of Block Gibbs Samplers for Bayesian Linear Mixed Models with P > N→ Tavis Abrahamsen, University of Florida; James P. Hobert, University of Florida	
9:05 a.m.	A Transformation-Based Approach to Sample Size Calculation for Logistic Regression— + Seongho Kim, Wayne State University/Karmanos	10:05 a.m.	Particle-Iterated Smoothing—	
	Cancer Institute; Elisabeth Heath, Wayne State University/Karmanos Cancer Institute; Lance Heilbrun, Wayne State University/Karmanos Cancer Institute	Records-	CC-310 re Approaches to Administrative Contributed	
9:20 a.m. Fitting Logistic Regression Model Under Informative Sampling—✦MoonJung Cho, Bureau of Labor Statistics; Michael Sverchkov, Bureau of Labor Statistics		Government Statistics Section, Committee on Applied Statisticians Chair(s): Feng Guo, Virginia Tech		
9:35 a.m.	Sample Size and Power Estimates for Cluster-	8:35 a.m.	Innovative Ways the IRS Is Using Administrative Records— Tamara Rib, IRS; Barry Johnson, IRS	
	Randomized Trials That Use a Stepped Wedge Design—◆David Thompson,	8:50 a.m.	Exploring Mobility with Survey and Tax Data— ✦Amy O'Hara, U.S. Census Bureau; Alison Fields, U.S. Census Bureau	

● Themed Session 🔳 Applied Session 🔶 Presenter 🛛 CC-Washington State Convention Center 🛛 S-Sheraton Seattle 🛛 GH-Grand Hyatt TCC-The Conference Center

CC - 212

- 9:05 a.m. Selecting the SOI Individual Tax Return Sample-♦Tracy Haines, IRS; Valerie Testa, IRS
- 9:20 a.m. Lining Up: Survey and Administrative Data Estimates of Wealth Concentration-+Arthur Kennickell, Federal Reserve Board
- 9:35 a.m. Model-Based Estimation for Tax Sampling Applications — Applications - Applications -
- Standardizing Time in Payroll Data Using Splines-9:50 a.m. ◆ Jack Lothian, Statistics New Zealand
- Assessing Uncertainty When Combining 10:05 a.m. Administrative Data to Estimate Population Counts—◆Dilek Yildiz; Peter Smith, University of Southampton

135 Advances in Nonparametric Modeling: Part 2—Contributed

Section on Nonparametric Statistics, Section on Statistics and the Environment

Chair(s): Jeff Goldsmith, Columbia University

8:35 a.m.	Bayesian Nonparametric Multivariate Ordinal Regression— Junshu Bao, University of South Carolina; Timothy Hanson, University of South Carolina
8:50 a.m.	Improved Density Estimators for Contaminated Data—+ Ursula U. M, ller, Texas A&M University
9:05 a.m.	Semiparametric Estimation for Measurement Error Models with Validation Data— + Yuhang Xu; Yehua Li, Iowa State University; Jae-kwang Kim, Iowa State University
9:20 a.m.	Performance of Estimates for Mixtures of Time- Varying Effects Models—✦John Dziak, Penn State; Runze Li, Penn State; Xianming Tan, McGill University; Saul Shiffman, University of Pittsburgh
9:35 a.m.	Semiparametric Single-Index Modeling for Spatio- Temporal Data—✦ Hamdy Mahmoud, Virginia Tech; Inyoung Kim, Virginia Tech
9:50 a.m.	Variable Selection for Additive Model via Cumulative Ratios of Empirical Strengths Total—✦Miao Yang; Lan Xue, Oregon State University; Lijian Yang, Soochow University
10:05 a.m.	Dynamic Functional Regression with Application to the Cross-Section of Returns— Bahaeddine

Taoufik, Penn State; Piotr Kokoszka, Colorado State University; Hong Miao, Colorado State University ; Matthew Reimherr, Penn State

136 **CC-620** ■ SIE CP13: Model Comparison—Contributed

Section on Statistics in Epidemiology, Section on Statistics and the Environment, Biometrics Section

Chair(s): Sandrah P. Eckel, University of Southern California

- Standardization of Rates Using Logistic Versus 8:35 a.m. Hierarchical Modeling-+Jun Zhang, CDC; Patricia Dietz, CDC; Michelle Van Handel, CDC; Samah Hayek, CDC
- 8:50 a.m. Comparison of Robustness to Model Misspecification Between Log-Binomial Models and the Robust Poisson Models When Estimating Relative Risks for Common Binary Outcomes-+Wansu Chen, Kaiser Permanente Southern California; Jiaxiao Shi, Kaiser Permanente Southern California; Lei Qian, Kaiser Permanente Southern California; Stan P. Azen, University of Southern California Keck School of Medicine
- 9:05 a.m. Comparison of Bayesian Regression Methods for Sparse Epidemiologic Data Analysis-+ Rika Tajima, The University of Tokyo; Yasuo Ohashi, Chuo University; Hirotsugu Ueshima, Shiga University of Medical Science; Yutaka Matsuyama, The University of Tokyo
- How the Choice of Time Scale Can Impact Latent 9:20 a.m. Class Trajectory Analysis— Annie Green Howard, The University of North Carolina at Chapel Hill; Amy Herring, The University of North Carolina at Chapel Hill; Penny Gordon-Larsen, The University of North Carolina at Chapel Hill
- A Zero-Inflated Poisson Mixed Latent Model for 9:35 a.m. Multivariate Zero-Inflated Count Data-+Resmi Gupta, Cincinnati Children's Hospital Medical Center; Yue Zhang, University of Cincinnati; Maurizio Macaluso, Cincinnati Children's Hospital Medical Center; Nanhua Zhang, Cincinnati Children's Hospital Medical Center
- Bayesian Age-Period-Cohort Model of Lung Cancer 9:50 a.m. Mortality—◆ Bhikhari P. Tharu, University of South Florida; Ram C. Kafle, Sam Houston State University; Chris P. Tsokos, University of South Florida
- Simultaneous Confidence Intervals for Proportion 10:05 a.m. Difference from Correlated Bilateral Data in Ophthalmologic Studies—◆Zhengyu Yang, SUNY Buffalo; Xiaobin Liu, SUNY Buffalo; Song Liu, Roswell Park Cancer Institute; Changxing Ma, SUNY Buffalo

● Themed Session ■ Applied Session ◆ Presenter CC-Washington State Convention Center S-Sheraton Seattle GH-Grand Hyatt TCC-The Conference Center

137	CC-3A		Decisions? Variable Importance in an Optimal Treatment Context— Jeremy Coyle, UC Berkeley;	
	ion—Contributed search Methods Section, Committee on Applied		Alan Hubbard, UC Berkeley; Mitchell J. Cohen, UC San Francisco	
	phen Cohen, NORC at the University of Chicago	9:35 a.m.	Optimal Allocation for Comparison of Proportions and Robust Designs in Cluster-Randomized Trials— ◆Sheng Wu, UCLA; Weng Kee Wong, UCLA;	
8:35 a.m.	Latent Variable Models for Nonresponse Adjustment and Calibration— Hian Meekins, Bureau of Labor Statistics	9:50 a.m.	Catherine Crespi, UCLA Identifying a Patient Subgroup with Differential	
8:50 a.m.	Results of Calibration Research for the 2015 American Housing Survey— * Brian Shaffer; Stephen Ash, U.S. Census Bureau; Ernest Lawley, U.S. Census Bureau		Treatment Benefit—◆ David Prince, University of Washington; Susanne May, University of Washington; Scott Emerson, University of Washington; Michael LeBlanc, Fred Hutchinson Cancer Research Center; Erika Thommes, University of Washington	
9:05 a.m.	Improving Precision by Calculating Estimates During the Calibration Process—✦ Marcus Berzofsky, RTI International; Bonnie Shook-Sa, RTI	10:05 a.m.	Floor Discussion	
	International; George Couzens, RTI International; Phil Kott, RTI International	139	CC-614	
9:20 a.m.	Calibration for the Census of Agriculture—✦Andrea C. Lamas, USDA/NASS; Kelly Toppin, USDA/ NASS; Matthew Williams, Department of Health	New Me Contribu	ethods for Studies with Missing Data—	
	and Human Services; Linda J. Young, USDA/ NASS; Clifford Spiegelman, Texas A&M University		Survey Research Methods Section	
9:35 a.m.	Combining Nonresponse and Calibration	Chair(s): Di	ane Richardson, VA Medical Center	
9.35 a.m.	Adjustments in Weighting—	8:35 a.m.	Approaches for Missing Data in Ordinal Multinomial Models— ♦ Niloofar Ramezani, University of	
9:50 a.m.	Estimation of Finite Population Mean and Total Using Conditional Inclusion Probabilities Given the		Northern Colorado	
	Population Ranks—◆Omer Ozturk, The Ohio State University	8:50 a.m.	A Different Approach to the Problem of Missing Data—✦Norman Matloff, UC Davis	
10:05 a.m.	Floor Discussion	9:05 a.m.	The Midpoint Mixed Model with a Missingness Mechanism: A Likelihood-Based Framework for Relative Quantification Mass Spectrometry	
138	CC-613		Experiments—◆ Jonathon O'Brien; Bahjat Qaqish, The University of North Carolina at Chapel Hill;	
and Clin	Developments in Statistical Genetics ical Trial Methodology—Contributed metrics Section		Harsha Gunawardena, The University of North Carolina; Joseph Ibrahim, The University of North Carolina at Chapel Hill	
	on Parcon, PepsiCo	9:20 a.m.	Estimation in Closed Capture-Recapture Models with Missing Covariate Data— ♦Shen-Ming Lee,	
8:35 a.m.	Modified F-Test in MIcroarray Experiments— ✦Gulhan Bourget, California State University at Fullerton		Feng Chia University; Wen-Han Hwang, National Chung Hsing University; Jean de Dieu Tapsoba, Fred Hutchinson Cancer Research Center	
8:50 a.m.	Hierarchical Approaches for Integrating Various Types of Genomic Data Sets— ♦ Marie Denis, CIRAD; Mahlet Tadesse, Georgetown University	9:35 a.m.	Using the Whole Cohort in the Analysis of Countermatched Samples— Claudia Rivera, The University of Auckland; Thomas Lumley, The University of Auckland	
9:05 a.m.	Design and Implementation of Group Sequential Trials for Censoring Robust Hazard Ratio Estimators with Nonlinear Information Growth Under Nonproportional Hazards— Jeffrey Lambert, University of Colorado Denver; Adam Boyd, Array	9:50 a.m.	Recovering Marginal Treatment Effects from a Transition Model for Longitudinal Data with Drop Out Using Path Analysis— ◆ Emin Tahirovic, University of Pennsylvania	
	Biopharma; John Kittelson, University of Colorado Denver	10:05 a.m.	Effect of Compliance on Analysis of Longitudinal Randomized Clinical Trials— + Huaqing Zhao, Tampla University: Sucan Ficher Templa	
9:20 a.m.	Which Covariates Should Inform Treatment		Temple University; Susan Fisher, Temple University School of Medicine	

GENERAL PROGRAM SCHEDULE

● Themed Session ■ Applied Session ◆ Presenter CC-Washington State Convention Center S-Sheraton Seattle GH-Grand Hyatt TCC-The Conference Center

Seattle JSM 2015

Monday

140	TCC-204		✦Yuta Koike,
■● Mo Q&P Da	deling, Analysis, and Visualization ta—Contributed Productivity Section, Section on Physical and En-	9:35 a.m.	Time-Varying Mixture Models for Financial Risk Management—✦Shuguang Zhang, Florida State University; Xufeng Niu, Florida State University
gineering S on Applied	Sciences, Government Statistics Section, Committee Statisticians del-Salam Gomaa, Qatar University	9:50 a.m.	Game-Theoretic Decision-Making for Type I and II Errors in Testing Hypotheses—✦ Mehmet Sahinoglu, Auburn University; Rasika Kelum Balasurya, Auburn University at Montgomery;
8:35 a.m.	A Spatial Calibration Model for 2-D Quality Prediction— ✦ Kaibo Wang, Tsinghua University	10:05 a.m.	David Tyson, Auburn University at Montgomery Floor Discussion
8:50 a.m.	Strictly Positive Estimates of Variance Components for Measurement Systems Analysis Models— 4 Laura Lancaster, SAS Institute; Christopher Gotwalt, SAS Institute		CC-205 neous Computional Methods—
9:05 a.m.	Multivariate Prediction in the Original Units When	Contribu	
	Using Manly's Exponential Transformation— ✦ Michael Walker, The University of Alabama; Marcus Perry, The University of Alabama		Statistical Computing An Lin, The University of Texas Health Science Center
9:20 a.m.	An Algorithm for Run Order Optimization in Experimental Designs—✦Jiayu Peng; Dennis Lin, Penn State	8:35 a.m.	A Generalization to the Family of Discrete Distributions—✦ Abdullah Albalawi, Ball State University; Mian Adnan, Ball State University;
9:35 a.m.	Testing the Adequacy of a Semi-Markov Process— ✦ Richard Seymour; Christine Schubert Kabban, Air Force Institute of Technology; Gilbert Peterson, Air Force Institute of Technology; Richard Warr,	8:50 a.m.	Tareq F. Khan, Jahangirnagar University A Note on Collinearity and Centering in Linear Regression— Santiago Velilla, Universidad Carlos III de Madrid
9:50 a.m.	Air Force Institute of Technology The Truth About Metagenomics: Quantifying and Counteracting Bias in 16S RRNA Studies— David Edwards, Virginia Commonwealth University;	9:05 a.m.	A Simple and Effective Discretization of a Continuous Random Variable— Dawit Zerom, California State University at Fullerton; Zvi Drezner, California State University at Fullerton
10:05 a.m.	Vaginal Microbiome Consortium, Virginia Commonwealth University Creating Robust Linear Models Using Generalized	9:20 a.m.	On a Mixture Pareto Distribution—✦Mei Ling Huang, Brock University; Justyne Mottola, Brock University; Percy Brill, University of Windsor
	Linear Regression (GLR)—✦Scott Wise, JMP (A Division of SAS, Inc.); Brady Brady, JMP (A Division of SAS, Inc.)	9:35 a.m.	Feasibility of Reformatting Data for Multiple Imputation of Clustered Data—✦Kristopher Kapphahn, Stanford University; Maya Mathur, Stanford University School of Medicine; Maria Montez-Rath, Stanford University School of
141 Martha da	TCC-202		Medicine; Manisha Desai, Stanford University
Methods in Financial Risk Assessment— Contributed Section on Risk Analysis Chair(s): Leann Long, West Virginia University		9:50 a.m.	Finite Sample Properties of A-Optimal Designs for Binary Response Data—◆Srichand Jasti, University of North Texas Health Science Center; Rajesh Nandy, University of North Texas Health
(-)			Science Center; Karabi Nandy, UCLA
8:35 a.m.	Accounting for Estimation Risk When Pricing Under Adverse Selection—✦Richard Neuberg; Lauren Hannah, Columbia University	10:05 a.m.	Copula Density Estimation by Finite Mixture of Parametric Copulas— Leming Qu, Boise State University
8:50 a.m.	A Bayesian Hierarchical Model for Unsecured Loan Loss Given Default—✦Katarzyna Bijak, University of Southampton		
9:05 a.m.	Mortgage Credit Cycles—✦Douglas McManus, Freddie Mac		
9:20 a.m.	Quadratic Variation Estimation of an Irregularly		

Observed Semimartingale with Jumps and Noise-

● Themed Session ■ Applied Session ◆ Presenter CC-Washington State Convention Center S-Sheraton Seattle GH-Grand Hyatt TCC-The Conference Center

143CC-306New Ideas in Advanced Undergraduate Courses—Contributed		 144 CC-610 ● Novel Design and Statistical Modeling in Early Development of Oncology Drugs—Contributed Biopharmaceutical Section, Biometrics Section Chair(s): Peipei Shi, Eli Lilly and Company 	
8:35 a.m.	Probability in the Undergraduate Major Curriculum: What Should Students Learn, and When?— Matthew Carlton, California Polytechnic State University	8:35 a.m.	Comparisons of Cure Rate Models—Fang Fang, Bayer HealthCare Pharmaceuticals; + Liping Huang, Bayer HealthCare Pharmaceuticals
8:50 a.m. 9:05 a.m.	Teaching Study Design Principles vs. Data Analysis— ✦Tisha Hooks, Winona State University; April Kerby, Winona State University What Would Fisher Do? A Framework for Promoting a Rich Understanding of Generalized and Mixed	8:50 a.m.	Evaluation of Treatment Efficacy Using a Bayesian Mixture Piecewise Linear Model of Longitudinal Biomarkers—✦ Lili Zhao, University of Michigan; Dai Feng, Merck Research Laboratories; Marc Buyse, Hasselt University; Brian Neelon,
	Model Construction—◆Julie Couton, University of Nebraska - Lincoln; Walter Stroup, University of Nebraska - Lincoln	9:05 a.m.	University of South Carolina Modeling Framework for Longitudinal Tumor Size in Oncology Clinical Trials—✦Tianle Hu, Eli Lilly and
9:20 a.m.	Including a History of Statistics Course in Your Curriculum— Phyllis Curtiss, Grand Valley State University; Kirk Anderson, Grand Valley State University	9:20 a.m.	Company Modeling Tumor Growth in Preclinical Studies—
9:35 a.m.	Making Use of Atypical Regression Models for Theory Building— Frnest Davenport, University of Minnesota College of Education & Human Development; Haijiang Kuang, Pearson; Mark Davison, University of Minnesota College of Education & Human Development; Kyle Nickodem, University of Minnesota College of Education & Human Development; Qinjun Wang, University of Minnesota College of Education & Human Development	9:35 a.m. 9:50 a.m. 10:05 a.m.	 Statistical Evaluation of Dose Expansion Cohorts in Phase I Trials—◆ Matthew Schipper, Bayesian Random Forest for Predictive Biomarkers Identification—◆ Wei Zheng, Sanofi; Yuefeng Lu, Sanofi; Yang Zhao, Sanofi Phase I/II Oncology Study Design with Dose Escalation and Concomitant Dose Expansion— ◆ Chaofeng Liu,
9:50 a.m.	Using Geometry to Visualize Abstract Aspects of Statistical Formulae Relevant to Correlation and Regression—✦ Kyle Nickodem, University of Minnesota College of Education & Human Development; Qinjun Wang, University of Minnesota College of Education & Human Development; Ernest Davenport, University of Minnesota College of Education & Human Development; Steven A. Culpepper, University of Illinois at Urbana-Champaign	Biopharma	CC-617 a Design II—Contributed accutical Section any Hwang, A Practical Approach to Calculating Sample Size Based on Generalized Linear Models for Assessing Differential Expression Analysis in RNA-Seq Data— + Chung-I Li, National Chiavi University
10:05 a.m.	Geometric Interpretations of Regression Analysis— ✦ Bilin Zeng, California State University at Bakersfield; Kang Chen, National University of Singapore; Cong Wang, Chinese University of Hong Kong	8:50 a.m.	Intent-to-Treat Analysis for Longitudinal Studies with Dose Titration Scheme— ◆ Peter Zhang, Otsuka Pharmaceutical Development & Commercialization, Inc.; Ye Yang, Otsuka Pharmaceutical Development & Commercialization, Inc.; Xiaoshu Feng, Otsuka Pharmaceutical Development & Commercialization, Inc.
		9:05 a.m.	Meta-Analysis of Treatment-Biomarker Interaction in Randomized Clinical Trials— ♦ Shi Li,
		9:20 a.m.	Confidence Interval Estimation for Number of

Patient-Years Needed to Treat-+ Haiyuan Zhu,

Actavis; Xiao Wu, Actavis

9:35 a.m.	Describing Patient-Reported Outcomes from
	Oncology Trials with Informative Dropouts Due
	to Adverse Events-+Chia-Wen Ko, FDA; Paul
	Kluetz, FDA; Rajeshwari Sridhara, FDA

- Stochastic Dynamics of Reprogramming to Induced 9:50 a.m. Pluripotent Stem Cells— Lin Liu, Harvard School of Public Health
- A Constrained Noninferiority Approach for Assessing 10:05 a.m. Clinical Efficacy to Establish Biosimilarity— Liao, Novartis Pharmaceuticals

146

CC-203

Modeling in Support of Defense and National Security—Contributed

Section on Statistics in Defense and National Security Chair(s): John Rigsby, Naval Surface Warfare Center

- Latent Variable Models for Aging Effects on 8:35 a.m. Reliability of One-Shot Devices—◆David Collins, Petri Net Models of Adversarial Scenarios in Safety 8:50 a.m. and Security-+ Aparna Huzurbazar, Los Alamos National Laboratory; David Collins, Enhancing Emergency Response with a Data-Driven 9:05 a.m. Approach to Radiation Visualization Parameter Selection— Marylesa Howard, National Security Technologies, LLC; Thomas McCullough, National Security Technologies, LLC; Ashlee Dailey, National Security Technologies, LLC; Johanna Turk, National Security Technologies, LLC; Doug Hague, National Security Technologies, LLC; Michael Mazur, National Security Technologies, LLC; Aaron Luttman, National Security
- Exact Sample Size for Special Nuclear Material 9:20 a.m. Inventory Verification— James Wendelberger, Los Alamos National Laboratory

Technologies, LLC

- Estimating Positive Parameters Using Fixed-Accuracy 9:35 a.m. Confidence Interval Methods with Applications in Health and Environment-Swarnali Banerjee, Old Dominion University; Nitis Mukhopadhyay, University of Connecticut
- Presenting Complex Statistical Methodologies to 9:50 a.m. Military Leadership: Tricks of the Trade and Lessons Learned—♦Yevgeniya Pinelis, Center for Naval Analyses; Paul Johnson, Marine Corps Operational Test and Evaluation Activity
- Empirical Research on a New Procedure for 10:05 a.m. Identifying Relevant Documents from a Digital Forensics Text String Search— Michael Sanchez, The University of Texas at San Antonio; Daijin Ko, The University of Texas at San Antonio

Special Presentation 10:30 a.m.—12:20 p.m.

147

CC-Ballroom 6E Late-Breaking Session I: The VA Secretary Bans a Statistics Book-Invited

ASA, ENAR, IMS, SSC, WNAR, International Chinese Statistical Association, International Indian Statistical Association, International Society for Bayesian Analysis (ISBA), Korean International Statistical Society, Royal Statistical Society, International Statistical Institute, Statistics Without Borders

Organizer(s): Joseph B. Kadane, Carnegie Mellon University Chair(s): Dalene Stangl, Duke University

10:35 a.m.	A history of banning books—✦Kathryn Crane, John F. Kennedy Catholic High School
11:00 a.m.	A view from a VA statistical trainer— ♦ William Eisenhauer, Portland State University
11:25 a.m.	Are the trainers tone deaf?— Alicia Carriquirry. Iowa State University
11:50 a.m.	Disc: Joseph B. Kadane, Carnegie Mellon University
12:15 p.m.	Floor Discussion

Invited Sessions 10:30 a.m.—12:20 p.m.

148

149

Le Cam Lecture—Invited

IMS, International Indian Statistical Association, Section on Statistical Consulting

Organizer(s): Antonio Lijoi, University of Pavia Chair(s): Aad van der Vaart, Leiden University

10:35 a.m. Maximum Likelihood in Modern Times: The Ugly, the Bad, and the Good—*I Jon August Wellner*, University of Washington

12:05 p.m. Floor Discussion

CC-213

CC-4C3

Bayes and Nonparametric Bayes Methods in Medical Studies—Invited

Section on Bayesian Statistical Science, International Society for Bayesian Analysis (ISBA)

Organizer(s): Peter F. Thall, MD Anderson Cancer Center Chair(s): Brian Hobbs, MD Anderson Cancer Center

● Themed Session ■ Applied Session ◆ Presenter CC-Washington State Convention Center S-Sheraton Seattle GH-Grand Hyatt TCC-The Conference Center

10:35 a.m.	Predicting Treatment Efficacy via Quantitative MRI: A Bayesian Joint Model—◆Timothy D. Johnson, University of Michigan; Jincao Wu, FDA
11:00 a.m.	Causal Inference on Quantiles with Application to Electronic Health Records—Dandan Xu, University of Florida; ✦ Michael J. Daniels, The University of Texas at Austin
11:25 a.m.	Bayesian Dose-Finding in Two Treatment Cycles Based on the Joint Utility of Efficacy and Toxicity— ✦Juhee Lee, UC Santa Cruz; Peter F. Thall, MD Anderson Cancer Center; Peter Mueller, The University of Texas at Austin; Yuan Ji, NorthShore University Health System

- 11:50 a.m. Subgroup-Based Adaptive (SUBA) Designs for Sequential, Multiple Assignment, Randomized Trials—◆Yanxun Xu, The University of Texas at Austin; Peter Mueller, The University of Texas at Austin; Peter F. Thall, MD Anderson Cancer Center
- 12:15 p.m. Floor Discussion

150 CC-2A ■ ● Big Data in the Environment—Invited

Section on Statistics and the Environment, Korean International Statistical Society, Government Statistics Section, Scientific and Public Affairs Advisory Committee

Organizer(s): Edward Boone, Virginia Commonwealth University Chair(s): Edward Boone, Virginia Commonwealth University

- **10:35 a.m.** Computational Challenges with Big Environmental Data—✦Marc Genton, KAUST
- 11:05 a.m. Circulant Embedding of Approximate Covariances for Inference from Gaussian Data on Large Lattices—◆ Montserrat Fuentes, North Carolina State University; Joseph Guinness, North Carolina State University
- 11:35 a.m. Efficient Parameterizations for Multiscale Multivariate Spatio-Temporal Data—✦ Christopher K. Wikle, University of Missouri; Jonathan R. Bradley, University of Missouri; Scott H. Holan, University of Missouri
- 12:05 p.m. Floor Discussion

151 CC-609 ■ ● Better Demographic Forecasts, Better Policy Decisions—Invited

Social Statistics Section, International Society for Bayesian Analysis (ISBA), Section on Bayesian Statistical Science, Scientific and Public Affairs Advisory Committee

Organizer(s): Peter Smith, University of Southampton Chair(s): Peter Smith, University of Southampton

	10:35 a.m.	Population Projections by the United Nations— ♦ John Wilmoth, United Nations
y f	11:00 a.m.	Probabilistic Population Projections with Migration Uncertainty— Adrian Raftery, University of Washington; Jonathan Azose, University of Washington
	11:25 a.m.	From Bayesian Forecasts to Decisions— Arkadiusz Wisniowski, ESRC Centre for Population Change; Jakub Bijak, ESRC Centre for Population Change; Jonathan J. Forster, ESRC Centre for Population Change
e	11:50 a.m.	Disc: Juha Alho, University of Helsinki
	12:10 p.m.	Floor Discussion

dvances in Diagnostic

■ ● Recent Advances in Diagnostic Classification Models—Invited

Mental Health Statistics Section, Health Policy Statistics Section, Biometrics Section

Organizer(s): Gongjun Xu, University of Minnesota Chair(s): Gongjun Xu, University of Minnesota

10:35 a.m.	A Semiparametric Approach Towards Diagnostic Classification Models— Jingchen Liu, Columbia University
11:00 a.m.	Detection of Learning in Cognitive Diagnosis— ◆Jeff Douglas, University of Illinois
11:25 a.m.	A Procedure for Assessing the Completeness of the Q-Matrices of Cognitively Diagnostic Tests—✦Chia-Yi Chiu, Rutgers University; Hans-Friedrich Koehn, University of Illinois at Urbana-Champaign
11:50 a.m.	Assessing Item-Level Fit for the DINA Model— ♦Chun Wang, University of Minnesota; Gongjun Xu, University of Minnesota
12:15 p.m.	Floor Discussion

153

152

CC-2B

■ ● Risk Prediction and Treatment Selection in Cancer Studies: Statistical Perspectives and Methodological Advances—Invited

WNAR, Biometrics Section

Organizer(s): Li-Xuan Qin, Memorial Sloan Kettering Cancer Center Chair(s): Li-Xuan Qin, Memorial Sloan Kettering Cancer Center

 10:35 a.m. Personalized Evaluation of Biomarker Value in Risk Prediction and Treatment Selection: A Cost-Benefit Perspective—◆Ying Huang, Fred Hutchinson Cancer Research Center; Eric Laber, North Carolina State University

11:00 a.m. Developing Polygenic Risk Prediction Model Based

- 11:25 a.m. Prognostic and Predictive Values and Statistical Interactions in the Era of Personalized Medicine—
 Jaya M. Satagopan, Memorial Sloan Kettering Cancer Center; Alexia Iasonos, Memorial Sloan Kettering Cancer Center; Qin Zhou, Memorial Sloan Kettering Cancer Center
- **11:50 a.m.** Efficient Two-Phase Sampling Designs for Predicting a Binary Outcome Variable—**♦**Jinbo Chen, University of Pennsylvania Perelman School of Medicine
- 12:15 p.m. Floor Discussion

154

CC-619

■ ● Recent Advances in Nonparametric and Semiparametric Inference for Random Networks—Invited

SSC

Organizer(s): Yulia R. Gel, The University of Texas at Dallas Chair(s): Vyacheslav Lyubchich, University of Maryland Center for Environmental Science

10:35 a.m.	Impact of Regularization on Spectral Clustering— Bin Yu, UC Berkeley; ✦Antony Joseph, Walmart Research Lab
11:00 a.m.	Information Greedy 'Patchwork' Bootstrap on

Random Networks—✦Yulia R. Gel, The University of Texas at Dallas; Vyacheslav Lyubchich, University of Maryland Center for Environmental Science; Lilia L. Ramirez Ramirez, Instituto TecnolÛgico AutÛnomo de MÈxico

- 11:25 a.m. A Continuous-Time Stochastic Block Model for Basketball Networks—◆Lu Xin, University of Waterloo; Hugh Chipman, Acadia University; Mu Zhu, University of Waterloo
- 11:50 a.m.
 Modeling Dynamics in a Blog Network—◆David Banks, Duke University
- **12:15 p.m.** Floor Discussion

155

CC-4C4

157

Advances in Bayesian Modeling—Invited IMS, Section on Bayesian Statistical Science, International Society for Bayesian Analysis (ISBA)

Organizer(s): Edward I. George, The Wharton School Chair(s): Edward I. George, The Wharton School

 10:35 a.m. Bayes in Two Stages: Utility-Based Posterior Summaries—◆ Carlos M. Carvalho, The University of Texas at Austin; Paul Richard Hahn, The University of Chicago; Robert E. McCulloch, The University of Chicago

11:00 a.m. Bayesian and Frequentist Multiplicity Control for Exclusive Hypotheses Under Dependence—◆James Berger, Duke University; Shih-Han Chang, Duke University 11:25 a.m. A General Approach to Variable Section Using Bayesian Nonparametric Models—◆ Robert E. McCulloch, The University of Chicago 11:50 a.m. The Spike-and-Slab LASSO—◆ Veronika Rockova, University of Pennsylvania; Edward I. George, The Wharton School 12:15 p.m. Floor Discussion

156

Rediscovering Non- or Semiparametric Approaches to Longitudinal Data Analysis— Invited

Korean International Statistical Society

Organizer(s): Mi-Ok Kim, Cincinnati Children's Hospital Medical Center Chair(s): Hyokyoung Hong, Michigan State University

10:35 a.m.	Unified Inference for Sparse and Dense Longitudinal Models— ♦ Seonjin Kim, Miami University
11:00 a.m.	Efficient Estimation for Longitudinal Data by Combining High-Dimensional Moment Conditions—
11:25 a.m.	Estimation of Rank-Tracking Probabilities Using Nonparametric Mixed-Effects Models for Longitudinal Data—✦Colin O. Wu, NIH; Xin Tian, National Heart, Lung, and Blood Institute
11:50 a.m.	An Extended Hazard Model with Longitudinal Covariates— \U2014 Yu-Ru Su, Fred Hutchinson Cancer Research Center; Yi-Kuan Tseng, National Central University; Jane-Ling Wang, UC Davis

12:15 p.m. Floor Discussion

CC-607

Monday

CC-618

■ ● Big Bayes: Scalable Algorithms and Architectures—Invited

Section on Statistical Learning and Data Mining, Section on Bayesian Statistical Science, ENAR, International Society for Bayesian Analysis (ISBA), Section on Statistics in Defense and National Security

Organizer(s): Emily Fox, University of Washington Chair(s): Nicholas Foti, University of Washington

10:35 a.m. Scaling and Generalizing Variational Inference—
 ◆ David Blei, Columbia University

● Themed Session ■ Applied Session ◆ Presenter CC-Washington State Convention Center S-Sheraton Seattle GH-Grand Hyatt TCC-The Conference Center

11:00 a.m.	Parallel and Distributed Systems for Large-Scale Machine Learning— Carlos Guestrin, University of Washington
11:25 a.m.	Covariance Matrices for Mean Field Variational Bayes— ◆Tamara Broderick, UC Berkeley; Ryan Giordano, UC Berkeley
11:50 a.m.	On Data Parallelism and Model Parallelism for Large

- Scale Machine Learning—✦Eric Xing, Carnegie Mellon University
- **12:15 p.m.** Floor Discussion

158

CC-608

• Recent Advances in Interactive Graphics for Data Analysis—Invited

Section on Statistical Graphics

Organizer(s): Carson Sievert, Iowa State University Chair(s): Winston Chang, RStudio

10:35 a.m.	Cranvas: Interactive Statistical Graphics in R Based on Qt— + Xiaoyue Cheng, Iowa State University
10:50 a.m.	Interactive Visualization of Trees Using R and D3— ✦Kenneth Shirley, AT&T Labs Research
11:05 a.m.	Animint: Interactive Web-Based Animations Using Ggplot2's Grammar of Graphics— Susan Ruth VanderPlas, Iowa State University; Carson Sievert, Iowa State University; Toby Hocking, McGill University
11:20 a.m.	Interactive Graphics for High-Dimensional Genetic Data—✦Karl W. Broman, University of Wisconsin - Madison
11:35 a.m.	Interactive Visualizations from R with RCharts and RMaps— ◆ Ramnath Vaidyanathan, Alteryx, Inc.
11:50 a.m.	Ggvis: Moving Toward a Grammar of Interactive Graphics—✦Hadley Wickham, RStudio

12:05 p.m. Floor Discussion

159

CC-4C2

■ JASA (Theory and Methods) Invited Paper and Discussions—Invited

JASA, Theory and Methods, Korean International Statistical Society, International Chinese Statistical Association, International Indian Statistical Association

Organizer(s): Nicholas P. Jewell, UC Berkeley; David Ruppert, Cornell University

Chair(s): Nicholas P. Jewell, UC Berkeley

- 10:35 a.m. An Adaptive Resampling Test for Detecting the Presence of Significant Predictors—✦Ian McKeague, Columbia University
- 11:15 a.m. Disc: Lawrence D. Brown, University of Pennsylvania

11:30 a.m. Disc: Eric Laber, North Carolina State University11:45 a.m. Disc: Richard J. Samworth, University of Cambridge12:00 p.m. Floor Discussion

160

CC-3B

■ ● Statistical Methods in Drug Safety from Clinical Trial to Post-Market—Invited

Biopharmaceutical Section, Government Statistics Section, Biometrics Section

Organizer(s): Shihua Wen, AbbVie

Chair(s): Jingyi Liu, Eli Lilly and Company

10:35 a.m.	On Incremental Incidence Rates in Long-Term Cohort Safety Studies— ♦ Girish Aras, Amgen
10:55 a.m.	Application of a Historical Control Database to Characterize Adverse Events in a Vaccine-Eligible Population— ◆Prakash Bhuyan, Pfizer Inc.
11:15 a.m.	Comparison of Bayesian and Frequentist Meta- Analytical Approaches for Analyzing Time-to-Event Data—◆ Brenda Crowe, Eli Lilly and Company
11:35 a.m.	Advancing Safety Analyzes in Drug Development: Innovative Statistical Approaches and Real-World Examples—Phase 1 Through Post-Marketing— Andrea Best, AbbVie
11:55 a.m.	Disc: Aloka Chakravarty, FDA/CDER
12:15 p.m.	Floor Discussion

Topic-Contributed Sessions 10:30 a.m.—12:20 p.m.

161

CC-201

■ ● Recent Advances in Change-Point and Feature Detection—Topic-Contributed

Organizer(s): Piotr Fryzlewicz, London School of Economics Chair(s): Alexander Aue, UC Davis

- **10:35 a.m.** Detecting Multiple Change-Points in Panel Data via Double CUSUM Binary Segmentation—✦ Haeran Cho, University of Bristol
- 10:55 a.m. FDR-Control in Multiscale Change-Point Segmentation—✦Axel Munk, Goettingen University; Housen Li, Max Planck Institute for Biophysical Chemistry; Hannes Sieling, Goettingen University
- 11:15 a.m. Wild Binary Search: New Paradigm for Interpretable

Nonparametric Curve Estimation?—◆ Piotr
Fryzlewicz, London School of Economics12:15 p.m.11:35 a.m.Sequential Change-Point Detection for Multivariate
Data—◆ Hao Chen, UC Davis12:15 p.m.11:55 a.m.Multi-Sample Aligned Change-Point Detection
Using Penalized Test Statistics—◆ Hock Peng
Chan, National University of Singapore; Guenther
Walther, Stanford University163
■ ● The
Better Res
Surveys—12:15 p.m.Floor Discussion

162

CC-204

164

■ ● Statisticians and Multiple Sclerosis Research—Topic-Contributed

Biometrics Section, Committee on Applied Statisticians Organizer(s): Douglas Gunzler, Case Western Reserve University Chair(s): Douglas Gunzler, Case Western Reserve University

- 10:35 a.m. A Lag Functional Linear Model for Prediction of Magnetization Transfer Ratio in Multiple Sclerosis Lesions—◆ Gina-Maria Pomann, Duke University ; Ana-Maria Staicu, North Carolina State University; Elizabeth Sweeney, The Johns Hopkins University; Blake Dewey, National Institute of Neurological Disorders and Stroke; Daniel Reich, NIH; Russell Shinohara, University of Pennsylvania
- 10:55 a.m. Untangling Symptom Overlap in Multiple Sclerosis and Depression: An Adjusted Depression Score for Patient-Centered Care—✦Nathan Morris, Case Western Reserve University
- 11:15 a.m. Relating Multi-Sequence Time Series Data from MS Lesions on Structural MRI to Clinical Covariates and Outcomes—◆Elizabeth Sweeney, The Johns Hopkins University; Russell Shinohara, University of Pennsylvania; Blake Dewey, National Institute of Neurological Disorders and Stroke; Matthew Schindler, NIH; Kennon Copeland, NORC at the University of Chicago; Daniel Reich, NIH; Ciprian Crainiceanu, The Johns Hopkins University; Ani Eloyan, The Johns Hopkins University
- 11:35 a.m. Multivariate Pattern Analysis and Confounding in Neuroimaging—◆Kristin Linn, University of Pennsylvania; Bilwaj Gaonkar, University of Pennsylvania; Christos Davatzikos, University of Pennsylvania; Russell Shinohara, University of Pennsylvania; Jimit Doshi, University of Pennsylvania
- 11:55 a.m. Characterizing Bone Marrow Mesenchymal Stem Cell Molecular Signatures in Multiple Sclerosis Using Consensus Clustering—✦ Farren Briggs, Case Western Reserve University; Douglas Gunzler, Case Western Reserve University; Mark Cameron, Case Western Reserve University; Ming Li, Case

Western Reserve University; Sarah Pope Planchon, Cleveland Clinic; Jeffrey Cohen, Cleveland Clinic

12:15 p.m. Floor Discussion

CC-613

■ ● The Census Bureau's Quest to Make Better Research-Driven Decisions for Economic Surveys—Topic-Contributed

Government Statistics Section, Business and Economic Statistics Section, Scientific and Public Affairs Advisory Committee

Organizer(s): Carma R. Hogue, U.S. Census Bureau Chair(s): Carma R. Hogue, U.S. Census Bureau

- Evaluating Estimation Techniques in the Monthly 10:35 a.m. Wholesale Trade Survey-+Joanna Lineback, U.S. Census Bureau; Martin Klein, U.S. Census Bureau; Joseph L. Schafer, U.S. Census Bureau 10:55 a.m. Testing Contact Strategies to Improve Response in U.S. Census Bureau; Michael Kornbau, U.S. Census Bureau; Junilsa Toribio, U.S. Census Bureau 11:15 a.m. On Recommending a Single Imputation Method for Economic Census Products—**•** Katherine Jenny Thompson, U.S. Census Bureau; Xijian Liu, U.S. Census Bureau 11:35 a.m. A Hierarchical Bayesian Approach to Estimation for the Annual Survey of Public Employment and Payroll— Hrian Dumbacher, U.S. Census Bureau; Michael Larsen, The George Washington University Floor Discussion 11:55 a.m.
 - CC-3A

■ ● Subgroup Analyses: How Friendly Are They?—Topic-Contributed

Biopharmaceutical Section, Section for Statistical Programmers and Analysts

Organizer(s): Vipin Arora, Eli Lilly and Company Chair(s): Stephen Wilson, FDA/CDER/OTS/OB/DBIII

- 10:35 a.m. Subgroup Analysis: Issues in FDA-Reviewed Clinical Trials → Kathleen Fritsch, FDA
 10:55 a.m. Visualization Tools for Subgroup Analysis: Are We Using Them to Their Optimal Capacity? → Vipin Arora, Eli Lilly and Company
 11:15 a.m. Casting the Bones: The Worth and Potential Worthlessness of Subgroup Analyses → Kevin Buhr, University of Wisconsin Madison
- 11:35 a.m. Subgroup Analysis Findings of Safety with No Statistical Power: What Do These Really Mean?—
 ◆ Melvin Munsaka, Takeda Development Center Americas, Inc.

● Themed Session ■ Applied Session ◆ Presenter CC-Washington State Convention Center S-Sheraton Seattle GH-Grand Hyatt TCC-The Conference Center

- Disc: Judith Goldberg, New York University School 11 11:55 a.m. of Medicine
- Floor Discussion 12:15 p.m.

165

TCC-204

• New Developments and Applications in Design of Experiments—Topic-Contributed Section on Physical and Engineering Sciences, Quality and Productivity Section, Government Statistics Section, SSC

Organizer(s): Julie Zhou, University of Victoria Chair(s): Julie Zhou, University of Victoria

- Optimal Designs for Binary Data in the Presence of 10:35 a.m. Factorial Effects and a Covariate-+John Stufken, Arizona State University; Xijue Tan, University of Georgia
- 10:55 a.m. Model-Robust Designs for Quantile Regression-◆ Douglas Wiens, University of Alberta; Linglong Kong, University of Alberta
- Approximately Optimal Experimental Designs for 11:15 a.m. Generalized Linear Mixed Models-+Xiaojian Xu, Brock University; Sanjoy Sinha, Carleton College
- D-Optimal Designs Based on the Second-Order 11:35 a.m. Least Squares Estimator—◆Lucy Gao; Julie Zhou, University of Victoria
- 11:55 a.m. Nature-Inspired Meta-Heuristic Algorithms for Generating Optimal Experimental Designs-+Weng Kee Wong, UCLA; Guanghao Qi, Fudan University

166

CC-606

■ ● Big Data: Modeling, Tools, Analytics, and Training—Topic-Contributed

Section on Statistical Computing, Section on Statistics in Defense and National Security, International Chinese Statistical Association, Government Statistics Section, Section on Statistical Education, Business and Economic Statistics Section

Organizer(s): Ivo D. Dinov, University of Michigan Chair(s): Robin Jeffries, California State University at Chico

- Management, Modeling, and Analytic Challenges of 10:35 a.m. Big Biomedical Data—◆Ivo D. Dinov, University of Michigan 10:55 a.m. Espaliers: A Visualization Method for Big Data-
- ✦ Robert Robinson, Institute for Systems Biology; Gustavo Glusman, Institute for Systems Biology; Joseph G. Vockley, Inova Translational Medicine Institute; John E. Niederhuber, Inova Translational Medicine Institute; Greg Eley, Scimentis, LLC
- 11:15 a.m. The Computational Challenges of Constructing and Visualizing Large-Scale Brain Networks-+Moo Chung, University of Wisconsin - Madison

:35 a.m.	Big Data Services: Globus Online, Galaxy, GridFTP—✦Ravi Madduri, The University of Chicago
	Report Tranda in Laws Scale Data Intensive

- 11:55 a.m. Recent Trends in Large-Scale Data-Intensive Systems— Barzan Mozafari, University of Michigan
- Floor Discussion 12:15 p.m.

167

CC-612 Modern Techniques for Handling Missing Data—Topic-Contributed

Survey Research Methods Section, Korean International Statistical Society, Mental Health Statistics Section, Government Statistics Section, International Indian Statistical Association, Section on Statistical Consulting

Organizer(s): Jae-kwang Kim, Iowa State University Chair(s): Emily Berg, Iowa State University

10:35 a.m. Multiple Imputation Using the Weighted Finite Population Bayesian Bootstrap-+Michael Elliott, University of Michigan; Hanzhi Zhou, Mathematica Policy Research; Trivellore Raghunathan, University of Michigan 10:55 a.m. Two-Stage Fractional Hot Deck Imputation-◆ Wayne Fuller, Iowa State University; Jae-kwang Kim, Iowa State University 11:15 a.m. How Should We Choose Calibration Variables When Adjusting for Nonresponse That Is Not Missing at Random?—◆Phil Kott, RTI International 11:35 a.m. Calibration in Missing Data Analysis— + Peisong Han, University of Waterloo 11:55 a.m. Calibrated Propensity Score Method for Survey Nonresponse in Cluster Sampling-Myunghee Paik, Seoul National University; Jae-kwang Kim, Iowa State University; ✦Yongchan Kwon, Seoul National University Floor Discussion 12:15 p.m.

168

CC-304

Biometrics Section Student Paper Award Session 1—Topic-Contributed

Biometrics Section

Organizer(s): Rebecca Hubbard, University of Pennsylvania Chair(s): Diana Miglioretti, UC Davis

10:35 a.m. Integrative Multi-Omics Clustering for Disease Subtype Discovery by Sparse Overlapping Group Lasso and Tight Clustering-+SungHwan Kim, University of Pittsburgh; Steffi Oesterreich, Magee Womens Research Institute; Yong Seok Park, University of Pittsburgh; George C. Tseng, University of Pittsburgh

🕒 Themed Session 🔳 Applied Session 🔶 Presenter 🛛 CC-Washington State Convention Center 🛛 S-Sheraton Seattle 🛛 GH-Grand Hyatt TCC-The Conference Center

CC-610

- 10:55 a.m. Likelihood-Based Inference for Discretely Observed Birth-Death-Shift Processes, with Applications to Evolution of Mobile Genetic Elements-+Jason Xu, University of Washington; Vladimir Minin, University of Washington; Peter Guttorp, University of Washington
- 11:15 a.m. Discordant Sibship Design for Detecting Imprinting and Maternal Effects Based on Partial Likelihood-◆ Fangyuan Zhang, The Ohio State University; Shili Lin, The Ohio State University
- Analysis of Sequence Data Under Multivariate 11:35 a.m. Trait-Dependent Sampling—**+** Ran Tao; Donglin Zeng, The University of North Carolina; Nora Franceschini, The University of North Carolina at Chapel Hill; Kari E. North, The University of North Carolina at Chapel Hill; Eric Boerwinkle, The University of Texas Health Science Center; Danvu Lin, The University of North Carolina
- 11:55 a.m. Floor Discussion

169 ■ ● Time Series: Benchmarking and **Reconciliation**—Topic-Contributed

Business and Economic Statistics Section

Organizer(s): Tucker Sprague McElroy, U.S. Census Bureau Chair(s): Peter Zadrozny, Bureau of Labor Statistics

- 10:35 a.m. Simultaneous Reconciliation of Large Disaggregated Time Series of Accounts After a Benchmark Revision with an Application to the U.S. Input-Output Accounts Baoline Chen, Bureau of Economic Analysis; Tommaso Di Fonzo, University of Padova; Thomas Howells, Bureau of Economic Analysis; Marco Marini, IMF
- Regression Performance of Temporally Disaggregate 10:55 a.m. Variables-+Jens Mehrhoff, Deutsche Bundesbank
- 11:15 a.m. Nowcasting Annual Benchmarks from Quarterly Data: An Assessment of Benchmarking Methods-✦Marco Marini, IMF
- 11:35 a.m. An Empirical Assessment of New and Established Benchmarking Methods in Official Statistics-◆ Jennifer Davies, Office for National Statistics; Duncan Elliott, Office for National Statistics; Homesh Sayal, University of Cambridge; John Aston, University of Cambridge
- Variance Estimation by Replication for National 11:55 a.m. CPS Seasonally Adjusted Series—+ Thomas Evans, Bureau of Labor Statistics; Justin J. McIllece, Bureau of Labor Statistics; Stephen M. Miller, **Bureau of Labor Statistics**

Floor Discussion 12:15 p.m.

170 **CC-205** New Tools for Analysis of Neuroimaging Data—Topic-Contributed

ENAR, Biometrics Section

Organizer(s): Philip Reiss, New York University School of Medicine Chair(s): Adam Ciarleglio, New York University

- Stroke Localization and Association with Health 10:35 a.m. Outcomes Using Clinical CT Images—+Ciprian Crainiceanu, The Johns Hopkins University 10:55 a.m. Topological Data Analysis for Functional Neuroimaging—◆Nicole A. Lazar, University of Georgia Mixture Partial Linear Models for High-Dimensional 11:15 a.m. Responses—◆Kehui Chen, University of Pittsburgh; Kai Hwang, University of Pittsburgh; Michael Hallquist, University of Pittsburgh; Beatriz Luna, University of Pittsburgh 11:35 a.m. Multi-Kernel Generalized Additive Models: A Predictive Framework for Multimodal Imaging Data-Wen-Yu Hua, New York University School of Medicine; + Philip Reiss, New York University School of Medicine; David Lawrence Miller, University of St. Andrews Statistical Methods for Joint Structural-Functional 11:55 a.m. Connectomes—◆Russell Shinohara, University of Pennsylvania 12:15 p.m. Floor Discussion
 - **TCC-202**

171 Improving Reproducibility of Natural **Resource Biometrics**—Topic-Contributed

Section on Statistical Consulting, Section on Statistics and the **Environment, Committee on Applied Statisticians, Scientific** and Public Affairs Advisory Committee

Organizer(s): Joel Howard Reynolds, Western Alaska Landscape Conservation Cooperative

Chair(s): Joel Howard Reynolds, Western Alaska Landscape Conservation Cooperative

- 10:35 a.m. Rapid Dissemination of Regional Cross-Correlation in Waterfowl Counts Across Northeast National Wildlife Refuges—◆Charles Frost, U.S. Fish and Wildlife Service
- A Web Portal to View and Report on Ordinal 10:55 a.m. Vegetation Monitoring Data Across Multiple Protected Areas + Thomas Rodhouse, National Park Service
- 11:15 a.m. Tools and Workflows to Affect Efficient Collaboration in Scientific Research-+Michael Lerch, Montana State University

Monday

● Themed Session ■ Applied Session ◆ Presenter CC-Washington State Convention Center S-Sheraton Seattle GH-Grand Hyatt TCC-The Conference Center

11:35 a.m.	Facilitating Reproducible Research with R, Markdown, and Git— ✦ Karthik Ram, UC Berkeley
11:55 a.m.	Disc: Emily Silverman, U.S. Fish and Wildlife Service
12:15 p.m.	Floor Discussion

172

CC-614

Advanced Statistical Models for Driving
Risk and Driving Behavior—Topic-Contributed
Transportation Statistics Interest Group, Government Statistics
Section

Organizer(s): Feng Guo, Virginia Tech

Chair(s): Youjia Fang, Virginia Tech Transportation Institute

- 10:35 a.m. Development of a Real-Time Prediction Model of Driver Behavior at Intersections Using Kinematic Time Series Data—◆Yaoyuan Vincent Tan, University of Michigan; Michael Elliott, University of Michigan; Carol A.C. Flannagan, University of Michigan Transportation Research Institute
- 10:55 a.m. Change-Points Detection in Driving Risk Allowing for Varying Change-Points Among Subjects by Parametric Latent Class Modeling → Qing Li, Virginia Tech; Feng Guo, Virginia Tech
- 11:15 a.m. The Effectiveness of Commercial Driver Training: A Times Series Modeling Approach—◆Xingwei Wu, University of Washington; Huizhong Guo, University of Washington; Linda Boyle, University of Washington
- 11:35 a.m. The Application of Artificial Neural Network in Identifying Driver Distraction—◆ Shan Bao, University of Michigan Transportation Research Institute; Zizheng Guo, University of Michigan Transportation Research Institute; Jim Sayer, University of Michigan Transportation Research Institute
- 11:55 a.m. Disc: Linda Boyle, University of Washington
- 12:15 p.m. Floor Discussion

Topic-Contributed Poster Presentations 10:30 a.m.—12:20 p.m.

173

CC-4B

Section on Risk Analysis Topic-Contributed Topic-Contributed Section on Risk Analysis Chair(s): Matthew Wheeler, NIOSH/CDC

Section on Risk Analysis

1 Confidence Intervals for the Difference Between Two

- Median Survival Times for Clustered Survival Data—**+**Yu-Mei Chang,
- 2 Asymptotic Properties of the Maximum Likelihood Estimator of the Mixture Autoregressive Model with Applications to Financial Risk—✦ Mary Akinyemi, University of Lagos; Georgi N. Boshankov, University of Manchester
- 3 Simpson's Paradox in the Integrated Discrimination Improvement—✦Jonathan Chipman, Vanderbilt University; Danielle Braun, Harvard School of Public Health
- 4 Applying Survival Analyses Techniques to Educational Accountability—✦Ji Zeng, Michigan Department of Education; Joseph A. Martineau, National Center for the Improvement of Educational Assessment, Inc.
- 5 Sequential Surveillance of Structural Breaks in Firms' Credit Rating Migrations—✦Ke Wang, SUNY Stony Brook; Haipeng Xing, SUNY Stony Brook
- 6 The Stress Strength Model for Moran-Downton's Downton's Bivariate Exponential Distribution—✦Yu-Jau Lin, Chung Yuan Christian University; Yuhlong Lio, University of South Dakota; Hon Keung Tony Ng, Southern Methodist University
- 7 Systemic Risk and the Underlying Statistical Assumptions of SRISK—✦Andrew Wilcox, North Carolina State University; Peter Bloomfield, North Carolina State University
- 8 Alternative Modeling Techniques Applied to Insurance Models—Lavinia Museteanu, CSAA; ✦ Philip Wong, CSAA
- 9 Prediction for Survival on the 'Titanic'—✦Rohit Maurya, Indian Statistical Institute, Chennai
- 10 When Will Customers Begin to Quit ? An Exploration of PRP Strategy in More Complicated Sequential Predictions—✦ Mingfei Li, Bentley University
- 11 Personnel Mobility Assessment Using Survival Models for Strategic Workforce Management—✦Xiaomei Qiu, Sandia National Laboratories; Thor Osborn, Sandia National Laboratories
- 12 Modeling Risk of Ship-Whale Collisions—✦Albert Hendrix, QEDA Consulting, LLC; Scott Gende, National Park Service

Contributed Sessions 10:30 a.m.—12:20 p.m.

CC-401

174 CC-SPEED: Topics on General Methodology in Public Health—Contributed

Section on Statistics in Epidemiology, Biometrics Section Chair(s): Trent L. Lalonde, University of Northern Colorado

● Themed Session ■ Applied Session ◆ Presenter CC-Washington State Convention Center S-Sheraton Seattle GH-Grand Hyatt TCC-The Conference Center

10:35 a.m.	Searching for Nonlinearity Using Fractional Polynomials—✦G. Kolm, Christiana Care Health System; Daniel Elliot, Christiana Care Health System; Joanne Brice, Christiana Care Health System	11:30 a.m.	Regression for Skewed Biomarker Outcomes Subject to Pooling—◆Emily Mitchell, NICHD; Robert H. Lyles, Emory University; Amita K. Manatunga, Emory University; Michelle Danaher, NICHD; Neil J. Perkins, NICHD; Enrique F. Schisterman, NIH
10:40 a.m.	Comparison of Three Methods to Estimate the Relationship Between Physical Activity and Health Indicators Among Adults with and Without Disability— ♦ Qing Zhang, CDC; Courtney-Long Elizabeth A., CDC; Michelle Sloan, CDC; Stevens	11:35 a.m.	Imputing Estrogen Receptor Status in a Population- Based Cancer Registry: A Sensitivity Analysis— ◆ Rebecca Andridge, The Ohio State University; Anne-Michelle Noone, National Cancer Institute
10:45 a.m.	Alissa, CDC; Dianna D. Carroll, CDC Markov Chains and Continuous Time Multi-State Markov Models Comparisons in Longitudinal Clinical Analysis—✦ Lijie Wan, University of Kentucky; Richard J. Kryscio, University of Kentucky	11:40 a.m.	Variable Selection in Additive Hazards Model with Case-Cohort Design—✦Andy (Ai) Ni, The University of North Carolina at Chapel Hill; Jianwen Cai, The University of North Carolina at Chapel Hill
10:50 a.m.	Predictive Modeling of Cholera Outbreaks in Different Areas of Bangladesh—✦Amanda Koepke, FHCRC; Ira M. Longini, University of Florida; M. Elizabeth Halloran, ASA; Jon Wakefield, University of Washington; Vladimir Minin, University of Washington	11:45 a.m.	Investigating Potential Socioeconomic and Behavioral Factors Influencing Mosquito Net Ownership in Three Countries in Sub-Saharan Africa— Benjamin Pope, The University of Arizona; Denise Roe, The University of Arizona; Kacey Ernst, The University of Arizona; Daoqin Tong, The University of Arizona
10:55 a.m.	A Comparison of Alternative Approaches to Analyzing Subgroup Differences in Survival After AIDS Diagnosis When the Proportional Hazards Assumption Does Not Hold— ◆ Felicia Hardnett, CDC; Qian An, CDC; Xinjian Zhang, CDC	11:50 a.m.	An Improved Version of Activity Intensity and Its Comparison with Activity Count, with the Application to Women Health Initiative— Jiawei Bai, The Johns Hopkins University; Chongzhi Di, Fred Hutchinson Cancer Research Center; Ciprian
11:00 a.m.	A Bayesian Natural Cubic B Spline Varying Coefficient Method for Nonignorable Dropout— ◆ Camille Moore, Colorado School of Public Health; Samantha MaWhinney, Colorado School of Public Health; Nichole Carlson, University of Colorado Anshutz Medical Campus; Jeri Forster,	11:55 a.m. 12:00 p.m.	Crainiceanu, The Johns Hopkins University; Luo Xiao, The Johns Hopkins University Modeling the Relationships with Longitudinal Growth Patterns: Comparing Your Options—◆ Brianna Heggeseth, A Comparison of Methods for Imputing Missing
11:05 a.m.	Colorado School of Public Health The Marginal Structural Models for Modeling Time- Dependent Exposure in the Analysis of Case-Control Studies—✦Lie Hong Chen, Kaiser Permanente;		Longitudinal fMRI Data—✦ Maria Josefsson, Ume University; Anders Lundquist, UmeÂ University; Lars Nyberg, Ume University
11:10 a.m.	Anny H. Xiang, Kaiser Permanente Assessing Bias in the Estimation of Causal	12:05 p.m.	Comparison of Missing Imputation Methods for Combining Multiregional Cohort Studies— Ayano Takeuchi, Keio University
	Hazard Ratio Among Compliers Using Two- Stage Instrumental Variable Approaches—	12:10 p.m.	Challenges in Full Matching in the Presence of Clustering and Sparse Data—◆ Matthew Bryan, University of Pennsylvania; Russell Localio, University of Pennsylvania
11:15 a.m.	University of Pennsylvania Assessing Temporal Trends of Central-Line Associated	12:15 p.m.	Floor Discussion
	Methicillin-Resistant Staphylococcus Aureus (MRSA) Infections in the U.S. Hospitals— † Minn Soe ,	175 SDEED.	CC-4C1 Recent Advance of Statistical Methods
11:20 a.m.	Estimating the Causal Effect of Solid Organ Transplantation Treatment Regimes on Survival— ◆ Jeffrey Boatman; David Vock, University of Minnesota	in Biome Biometrics	Section, Section on Statistics and the Environment an Jiang, Oregon State University
11:25 a.m.	Modeling Geo-Located Public Health Data Using Spatio-Temporal Log-Gaussian Cox Processes— ✦ Theresa Smith, Lancaster University; Peter J. Diggle, Lancaster University; Ben Taylor, Lancaster University	10:35 a.m.	A Novel Tail Dependence Measure to Quantify the Reproducibility and Quality of Sequencing Experiments— 4 Qunhua Li, Penn State; Tao Yang, Penn State

● Themed Session ■ Applied Session ◆ Presenter CC-Washington State Convention Center S-Sheraton Seattle GH-Grand Hyatt TCC-The Conference Center

10:40 a.m.	Predicting Binary Outcome Using Multivariate
	Longitudinal Data: Monitoring Disease Progression in
	Patients with Newly Diagnosed Primary Open-Angle
	Glaucoma—◆Feng Gao, Washington University
	School of Medicine; Philip Miller, Washington
	University School of Medicine; Chengjie Xiong,
	Washington University in St. Louis; Julia Beiser,
	Washington University School of Medicine;
	Mae Gordon, Washington University School of
	Medicine

10:45 a.m. Copula Models in the Anlaysis of Familial Binary Data—✦Yihao Deng, Indiana University Purdue University Fort Wayne

- 10:50 a.m. The Delta Garden Study: A Quasi-Experimental, Cross-Sectional, Nested, Pair-Matched Design with Zero-Inflated Endpoints—✦ Page Moore, University of Arkansas for Medical Sciences; Amy Schrader, University of Arkansas for Medical Sciences; Judith L. Weber, University of Arkansas for Medical Sciences
- 10:55 a.m. Assessing the Effect of Spaceflight on the Propensity for Astronauts to Develop Disk Herniation—✦Alan Feiveson, NASA Johnson Space Center; Claudia Mendez, MEI Technologies; Jeffrey T. Somers, Wyle Science
- 11:00 a.m. Evaluations of Transform-Both-Sides Methods for Nonlinear Mixed Effects Models—✦Noa Molshatzki, University of Southern California; Sandrah P. Eckel, University of Southern California
- 11:05 a.m. Two-Sample Location-Scale Testing Using Shift Functions and Semiparametric Random Censorship Models—✦Rianka Bhattacharya, New Jersey Institute of Technology; Sundarraman Subramanian, New Jersey Institute of Technology
- 11:10 a.m. An Alternative Estimation Method for the Extended Hazards Model—♦ Yinding Wang; Jiajia Zhang, University of South Carolina
- 11:15 a.m. Dunn Index Bootstrap (DIBS): A Procedure to Empirically Select a Cluster Analysis Method That Identifies Biologically and Clinically Relevant Molecular Subgroups—◆Iwona Pawlikowska, St. Jude Children's Research Hospital; Zhifa Liu, St. Jude Children's Research Hospital; Arzu Onar-Thomas, St. Jude Children's Research Hospital; Stan Pounds, St. Jude Children's Research Hospital
- 11:20 a.m. Joint Modeling of Outcomes from Studies with Clustered Reciprocal Control Designs—◆ Michael Pennell, The Ohio State University; Abigail Shoben, The Ohio State University; Electra Paskett, The Ohio State University
- **11:25 a.m.** Three-Level Nested Logistic Regression with Varying Intraclass Correlations—◆Kyle Irimata,
- **11:30 a.m.** A Population-Based Approach to Analyzing Pulses in Time Series of Hormone Data—**♦** Kenneth Horton,

11:35 a.m. Correlation of Probability-Scale Residuals for General Regression Models—✦Qi Liu, Vanderbilt University; Bryan Shepherd, Vanderbilt University; Chun Li, Case Western Reserve University

- 11:40 a.m. Estimating Power for Interaction Tests in Logistic Regression: A Case Study of Tobacco Cessation Among Cancer Survivors—◆Zoran Bursac, University of Tennessee Health Science Center; D. Keith Williams, University of Arkansas for Medical Sciences; C. Heath Gauss, University of Arkansas for Medical Sciences; Bob Klesges, University of Tennessee Health Science Center
- 11:45 a.m. Extending Methods for Clustering Multivariate Continuous and Discrete Longitudinal Data to Accommodate Issues in Developing Prognostic Markers for Kidney Disease—✦Kenneth Wilkins, NIH
- 11:50 a.m. Statistical Methods for Predicting Dengue Diagnosis Using Clinical and LCMS Data—◆Carolyn Cotterman, UC Berkeley; Lionel Gresh, Sustainable Sciences Institute; Natalia Voge, Colorado State University; Rushika Perera, Colorado State University; Eva Harris, UC Berkeley
- **11:55 a.m.** Reverse-Engineering the KM Curve to Simulate Individual Data—✦Abhijit Dasgupta, ARAASTAT
- 12:00 p.m. A Simulation Study for Bivariate Wiener Process Models for an Observable Marker and the Latent Health Status—✦Sara Conroy; Michael Pennell, The Ohio State University
- 12:05 p.m. Semiparametric Mixed Beta Regression with Penalized Splines for Disease Severity—✦ Pedro Torres-Saavedra, University of Puerto Rico at Mayaguez; Ra 'l E. Macchiavelli, University of Puerto Rico at Mayaguez
- 12:10 p.m. 2x2 Factorial Design in Randomized Controlled Trials with Binary Outcomes: A Practical Guide on Sample Size Efficiency—✦Shuang Huang, The University of Arizona; Chengcheng Hu, The University of Arizona

12:15 p.m. Floor Discussion

Contributed Sessions 10:30 a.m.—12:20 p.m.

176

CC-611

Business Analytics and Financial Econometrics—Contributed Business and Economic Statistics Section Chair(s): Bruce Meyer, Harris School

10:35 a.m. Identification Strategies for Models of Innovation, R&D, and Productivity—◆Juana Sanchez, UCLA

GENERAL PROGRAM SCHEDULE

10:50 a.m.	Profitability Effects of Large Firm Size (LFM)— ✦ Leo Upchurch; Fan Wu, Tuskegee University	
11:05 a.m.	The Pretty Good Analyst—✦Chi Wan, University of Massachusetts Boston	12:05 p
11:20 a.m.	If Everyone Is an Indexer, Who Sets Prices? Combining Valuation-Driven and Capital-Driven Asset Demand— ◆Serge Sverdlov ,	
11:35 a.m.	Functional Data Analysis of Interbank Offered Rates—✦Sanhita Sengupta, Indian Statistical Institute	178 Adva
11:50 a.m.	Estimation of Multi-Granger Network Causal Models—✦Andrey Skripnikov, University of Florida; George Michailidis, University of Florida	Chair(Medic
12:05 p.m.	Sharp Bounds on the Value-at-Risk for the Sum of Dependent Losses—✦Robert Alohimakalani Yuen, University of Michigan; Stilian Stoev, University of Michigan; Dan Cooley, Colorado State University	10:35 a
177 Divers	CC-210 se Applications of Statistical Methods	10:50 a
-Contri		
	netrics Section	11:05 a
Chair(s): Bry	yan Stanfill, CSIRO	
10:35 a.m.	Perinatal Antiretroviral Exposure and Prevented Mother-to-Child HIV Infections in the Era of Antiretroviral Prophylaxis in the United States, 1994– 2010—✦ Craig Borkowf, CDC; Kristen M. Little, CDC; Allan W. Taylor, CDC; Maria C.B. Mendoza, CDC; Margaret A. Lampe, CDC; Paul J. Weidle, CDC; Steven R. Nesheim, CDC	11:20 a 11:35 a 11:50 a
10:50 a.m.	Nonparametric Comparison of Longitudinal Profiles of Healthy Eating Index Scores—✦Aiyi Liu, NICHD/NIH	11.500
11:05 a.m.	Performing Longitudinal Cost Analyses on Hospital Admissions and Emergency Visits Patients with Prostate Cancer—✦Manasi Sheth-Chandra, Old Dominion University; James Blando, Old	12:05 p
	Dominion University; MyNgoc Nguyen, ODU Center for Global Health; Muge Akpinar-Elci, Old Dominion University	179 ■ Ba Engi
11:20 a.m.	Model Assessment and Comparison on Longitudinal Correlated Data Analysis— ◆ Tan Li, Florida International University; Wensong Wu, Florida International University	Section for Ba Chair(s
11:35 a.m.	Bayesian Bi-Clustering Approach for the Identification of Pathway-Modulating Genes Using Biomedical Literature Search with Ontology	10:35 a
	Fingerprint—◆ Dongjun Chung, Medical University of South Carolina; Andrew B. Lawson, Medical	10:50 a

11:50 a.m. Semiparametric Random-Effect Models for Panel Count Data with Informative Observation Times—

University of South Carolina

✦Yang Li, The University of North Carolina at Charlotte; Yanqing Sun, The University of North Carolina at Charlotte

12:05 p.m. A Semiparametric Approach for Spatial Point Process with Geocoding Error in Case-Control Studies—
 ◆ Kun Xu; Yongtao Guan, University of Miami

178 CC-203 Advances in Multivariate Analysis—Contributed

Chair(s): Genevera I. Allen, Rice University/Baylor College of Medicine

f	10:35 a.m.	Conditional Means of Low-Dimensional Projections from High-Dimensional Data: Explicit Error Bounds—✦Ivana Milovic, University of Vienna; Hannes Leeb, University of Vienna
	10:50 a.m.	The Empirical Beta Copula—✦Hideatsu Tsukahara; Johan Segers, UniversitÈ catholique de Louvain; Masaaki Sibuya, Keio University; Nathan Uyttendaele, UniversitÈ catholique de Louvain
	11:05 a.m.	A Mutual Information-Based Approach to Graphical Model Search in the Presence of Latent Variables— Justin Polchlopek,
	11:20 a.m.	Adaptive Higher-Order Spectral Estimators— ✦David Gerard, University of Washington; Peter Hoff, University of Washington
	11:35 a.m.	Efficient Robbins-Monro Procedure for Multivariate Binary Data—✦Cui Xiong; Jin Xu, East China Normal University
	11:50 a.m.	Noniterative Joint and Individual Variation Explained—◆Qing Feng, The University of North Carolina at Chapel Hill; James Stephen Marron, The University of North Carolina; Jan Hannig, The University of North Carolina at Chapel Hill
	12:05 p.m.	Floor Discussion

CC-214

■ Bayesian Modeling in Physical Sciences and Engineering—Contributed

Section on Bayesian Statistical Science, International Society for Bayesian Analysis (ISBA)

Chair(s): Matthew T. Pratola, The Ohio State University

10:35 a.m.	Quantile POD for Nondestructive Evaluation with Hit-Miss Data— + Yew-Meng Koh, Hope College
10:50 a.m.	Application of Bayesian Missing Data Model to Industrial Problems— Julie Novak, IBM Research
11:05 a.m.	Detecting Change-Points Using a Bayesian Approach in Temperature Trends— Andrew Bartlett, Southern Illinois University Edwardsville

● Themed Session 🔳 Applied Session 🔶 Presenter CC-Washington State Convention Center S-Sheraton Seattle GH-Grand Hyatt TCC-The Conference Center

11:20 a.m.	Bayesian and Profile Likelihood Approaches to Time Delay Estimation for Stochastic Time Series of Gravitationally Lensed Quasars— Hyungsuk Tak, Harvard University	181 Adva Con
11:35 a.m.	Bayesian Treed Calibration—✦Bledar Konomi, University of Cincinnati	Chair(Hill
11:50 a.m.	Emulator-Based Bayesian Models for Spatial Inverse Problems— Anirban Mondal, Case Western Reserve University	10:35 a
12:05 p.m.	A Hierarchical Nonparametric Bayesian Model That Integrates Multiple Sources of Lifetime Information to Model Large-Scale System Reliability— + Richard Warr; Brandon Greenwell, AFIT	10:50 a
		11:05 a
180 Advances Contribu	CC-211 s in Nonparametric Modeling: Part 3—	
	Nonparametric Statistics	11:20 a
Chair(s): Tao	Yu, National University of Singapore	
10:35 a.m.	Nonparametric and Semiparametric Compound Estimation in Multiple Covariates— ♦ Richard Charnigo, University of Kentucky; Limin Feng,	11:35 a
	Intel Corporation; Cidambi Srinivasan, University of Kentucky	11:50 a
10:50 a.m.	Analyzing Mixed Models Using Rank-Based Regression— ♦ Yusuf Bilgic,	
11:05 a.m.	Some Proposals for Transformation-Based Prediction of Conditional Quantiles When the Outcome Is Bounded— Marco Geraci, University of South Carolina; M.C. Jones, The Open University	12:05 p
11:20 a.m.	Projection Pursuit Regression for Multiple Responses—✦Xin Lu Tan, The Wharton School; Andreas Buja, University of Pennsylvania; Zongming Ma, The Wharton School	182 Adva
11:35 a.m.	Applications of Log-Linear Analysis and Logistic Regression Analysis: Association of Factors in First Graders' Awareness of Final Consonant Clusters in Monomorphemic Words— \$Seo-Eun Choi; Amy Shollenbarger, Arkansas State University	Emi Section plied Chair(
11:50 a.m.	Semiparametric Spatio-Temporal Varying Coefficient Model in Matched Case-Crossover Studies—✦Ana Maria Ortega Villa, Virginia Tech; Inyoung Kim, Virginia Tech	10:35 a
12:05 p.m.	Modeling Multi-Level Power Usage with Latent States and Smooth Functions—✦Camila Pedroso Estevam de Souza, The University of British Columbia; Nancy Heckman, The University of British Columbia	10:50 a
		11:05 a

ances in Nonparametric Modeling: Part 4tributed on on Nonparametric Statistics (s): Dehan Kong, The University of North Carolina at Chapel Bernstein Polynomial Model for Grouped Dataa.m. ◆Zhong Guan, Indiana University South Bend Density Forecasting Using a Functional Data a.m. University; Rob J. Hyndman, Monash University Inference for Distributional Treatment Effects in a.m. University of Pennsylvania; Jing Qin, National Institute of Allergy and Infectious Diseases; Dylan Small, University of Pennsylvania a.m. Quantile Autoregression for Censored Data-◆ Seokwoo Choi, Michigan Technological University; Stephen Portnoy, University of Illinois at Urbana-Champaign Distance-Based Models for Big Ranking Dataa.m. Philip L.H. Yu, The University of Hong Kong; Hang Xu, The University of Hong Kong Scalable Computation of Multivariate Smoothing a.m. Splines via Adaptive Basis Sampling-+Nan Zhang, Texas A&M University; Ping Ma, University of Georgia; Jianhua Huang, Texas A&M University Semiparametric Mixed-Model Analysis for Nonlinear p.m. Gene-Environment Interactions in Genome-Wide Shujie Ma, UC Riverside

· D

CC-206

CC-212

Advances in Deterministic Models and Emulators—Contributed

Section on Statistics and the Environment, Committee on Applied Statisticians

Chair(s): Mark Otto, Fish and Wildlife Service

10:35 a.m. A Spatially Varying Coefficient Model for Climate Emulation—◆Jingyu Bao, The University of Chicago; Michael L. Stein, The University of Chicago
 10:50 a.m. A Space-Time Emulator for Generating Hydrological

0:50 a.m. A Space-1 me Emulator for Generating Hydrological Measures for Australian Catchments—◆ Daniel Gladish, CSIRO; Petra Kuhnert, CSIRO; Dan Pagendam, CSIRO

Full-Scale Multi-Output Gaussian Process Emulator with Nonseparable Auto-Covariance Functions—
 ◆ Bohai Zhang, Texas A&M University; Bledar Konomi, University of Cincinnati; Huiyan Sang,

Texas A&M University; Georgios Karagiannis, Purdue University; Guang Lin, Purdue University

- 11:20 a.m. Spatio-Temporal Calibration and Resolution Refinement of Output from Deterministic Models-♦ Owais Gilani, University of Michigan School of Public Health; Lisa McKay, Yale School of Public Health; Timothy Gregoire, Yale School of Forestry and Environmental Studies; Yongtao Guan, University of Miami; Brian Leaderer, Yale School of Public Health; Theodore Holford, Yale University
- Joint Spatio-Temporal Analysis of a Linear and 11:35 a.m. a Directional Variable: Space-Time Modeling of Wave Heights and Wave Directions—+ Fangpo Wang, Adobe Systems, Inc.; Alan Gelfand, Duke University; Giovanna Jona-Lasinio, Sapienza University of Rome
- Graphical Causal Models: The Next Multimodel 11:50 a.m. Inference Regime Change Needed in Ecology?-◆Kathryn Irvine; Alix I. Gitelman, Oregon State University
- Floor Discussion 12:05 p.m.

183 **CC-620** SIE CP14: EPI Methods—Contributed

Section on Statistics in Epidemiology, Biometrics Section, International Indian Statistical Association

Chair(s): Asaph Young Chun, U.S. Census Bureau

- 10:35 a.m. Spline-Based Self-Controlled Case Series Method-◆Yonas Ghebremichael Weldeselassie, The Open University; Paddy Farrington, The Open University; Heather J. Whitaker, The Open University
- Statistical Agreement of Patient Self-Report Measure 10:50 a.m. and Device-Monitored Measure for Medication Adherence— Jian Zhang, Kaiser Permanente Southern California; Yan Wang, UCLA; Honghu Liu, UCLA
- Time-Varying Coefficient Models for Missing-by-11:05 a.m. Design Intensive Longitudinal Data— Xiaoxue Li; Stewart Anderson, University of Pittsburgh; Abdus Wahed, University of Pittsburgh; Saul Shiffman, University of Pittsburgh
- Flexible Group Sequential Monitoring Methods That 11:20 a.m. Incorporate Covariate Adjustment in Observational Studies—◆Lu Bai, UC Irvine; Daniel Gillen, UC Irvine
- Odds Ratio Estimation in 1:N Incomplete Matched 11:35 a.m. Case-Control Studies— Chan Jin, Georgia Regents University; Stephen Looney, Georgia Regents University
- A Comparison of Four Different Techniques 11:50 a.m. for Generating Synthetic Populations—

Richardson, Carnegie Mellon University; Shannon Gallagher, Carnegie Mellon University

12:05 p.m. Analysis of Bivariate Count Data That Occur in Health Care Studies-+N. Rao Chaganty, Old Dominion University; Pooja Sengupta, Old **Dominion University**

184

Statistical Applications in Sports-Contributed

Section on Statistics in Sports

Chair(s): Andrew Swift, University of Nebraska - Omaha

Estimating the Effect of Pitch Selection and Plate 10:35 a.m. Discipline Using the G-Computation Algorithm-◆ Laura Boehm Vock, St. Olaf College; David Vock, University of Minnesota Effects of Base Runners' Stolen Base Attempts on 10:50 a.m. Umpires' Ball/Strike Decisions-+Aaron Baggett, University of Mary Hardin-Baylor; Grant B. Morgan, Baylor University Bayesian Optimal Design of Fixed Knockout 11:05 a.m. Tournament Brackets-+Jonathan Hennessy, The Houston Rockets; Mark Glickman, Boston University 11:20 a.m. Utilizing an ARIMA Model to Assess Gait Stability and Spectral Behavior-+ Kristin Denise Morgan, University of Kentucky; Brian Noehren, University of Kentucky A Bayesian Hierarchical Model for Estimating 11:35 a.m. the Cost of Postponing the Cyclocross National Championships—+James Fry, Virginia Tech; Andrew Hoegh, Virginia Tech; Scotland Leman, Virginia Tech; Matt Montesano, Predicting Injury Risk in College Athletes— 11:50 a.m. K. Deshpande, University of Pennsylvania; Nicholas Potter, Duke University; Shane T. Jensen, University of Pennsylvania; Daniel McCarthy, University of Pennsylvania; Katherine Heller, Duke University 12:05 p.m. Missing Value Imputation for Physical Activity Data Measured by Accelerometer—+JungAe Lee, Washington University in St. Louis 185 **CC-616**

Strategies, Issues, and Examples for Teaching Statistics in Health Sciences—Contributed Section on Teaching of Statistics in the Health Sciences, Sec-

tion on Statistical Education

Chair(s): Alok Dwivedi, Texas Tech University Health Sciences Center

Teaching Meta-Analysis: Concepts, Controversies, and 10:35 a.m. Resources—◆ Deborah Dawson, The University of Iowa

TCC-101

- Themed Session 🔳 Applied Session 🔶 Presenter 🛛 CC-Washington State Convention Center S-Sheraton Seattle GH-Grand Hyatt TCC-The Conference Center
- **10:50 a.m.** Three Related Paradoxes—✦Harry James Norton, Carolinas Medical Center; George Divine, Henry Ford Hospital
- 11:05 a.m. From Measurement Errors to Normal Distributions: A Brief History and Its Pedagogical Implications—
 ◆ Ilhan Izmirli, George Mason University
- 11:20 a.m. Bayesian Analysis for Assessing Equivalence in Delivery of Graduate Statistics Education Between Synchronous Distance Learning Versus Traditional Face-to-Face Learning Students—✦ Milind A. Phadnis, University of Kansas Medical Center; Jo Wick, University of Kansas Medical Center
- 11:35 a.m. Control Charts for Visualizing Quality Registry Data at the Swedish National Diabetes Register: The Level and Efforts Charts—✦ Hendry Raharjo, Chalmers University of Technology; Bo Bergman, Chalmers University of Technology
- 11:50 a.m. On the Use of Sampling Weights for Retrospective Chart Reviews—◆ Ernest Shen, Kaiser
 Permanente; Adam Sharp, Kaiser Permanente; Corrine Munoz-Plaza, Kaiser Permanente; Tania Tang, Kaiser Permanente; Erin Hahn, Kaiser
 Permanente; Michael Gould, Kaiser Permanente
- 12:05 p.m. Statisticians Should Control Randomization Implementation—✦Charles Goldsmith, Simon Fraser University

186 CC-617 Topics in Business Statistics—Contributed

Statistics in Business Schools Interest Group, IMS

Chair(s): Inna Perevozskaya, Pfizer Inc.

- 10:35 a.m. Quantile Regression Analysis of the Effect of Production of Natural Rubber by Asian Countries on World Rubber Price—◆Kwadwo Nyantakyi, PGIA -University of Peradeniya
- 10:50 a.m. Planned Sales Call Frequencies Estimation Using the EM Algorithm—◆ Lan Nygren, Rider University; Lewis Coopersmith, Rider University
- **11:05 a.m.** Visual Analytics and the Introductory Statistics Course: Time for a Paradigm Shift—**♦ Benjamin** Adams, The University of Alabama
- 11:20 a.m. Minimization of a General Quantile Function for Appointment Scheduling—◆ Peijun Sang, Simon Fraser University
- 11:35 a.m. Robust Hypothesis Testing via Lq-Likelihood—
 ◆ Yichen Qin, University of Cincinnati Lindner College of Business; Carey E. Priebe, The Johns Hopkins University

- 11:50 a.m. Jackknife Empirical Likelihood Interval Estimators for the Gini Index—◆ Dongliang Wang, SUNY Upstate Medical University; Yichuan Zhao, Georgia State University
- 12:05 p.m. Floor Discussion

187

CC-306

Informative Observation and Missingness Mechanisms—Contributed

Biometrics Section, International Chinese Statistical Association, Mental Health Statistics Section, International Indian Statistical Association

Chair(s): Shelley Hurwitz, Brigham and Women's Hospital

- 10:35 a.m. A Mixed-Effects Model for Nonignorable Missing Longitudinal Data—◆Xuan Bi; Annie Qu, University of Illinois at Urbana-Champaign
- 10:50 a.m. Simple and Effective Measures to Quantify Nonignorable Selection Bias—◆ Hui Xie; Donald Hedeker, The University of Chicago; Robin Mermelstein, University of Illinois at Chicago
- 11:05 a.m. Analysis of Incomplete Longitudinal Binary Data: A Combined Markov's Transition and Logistic Model for Nonignorable Missingness—◆ Francis Erebholo, Howard University; John Kwagyan, Howard University; Paul Bezandry, Howard University
- **11:20 a.m.** Two-Sample Test for Correlated Data Under Missing Not at Random—♦Yi Cai, The University of Texas at Houston; Yong Chen, The University of Texas School of Public Health
- 11:35 a.m. Spatial Skew-Normal/Independent Models for Clustered Periodontal Data with Nonrandom Missingness—◆ Dipankar Bandyopadhyay, University of Minnesota; Victor Lachos, University of Campinas; Marcos Prates, Universidade Federal de Minas Gerais; Brian J. Reich, North Carolina State University
- 11:50 a.m. Semiparametric Model for Semicompeting Risks Data with Application to Breast Cancer Study—◆Hong Zhu, The University of Texas Southwestern Medical Center; Renke Zhou, Baylor College of Medicine; Melissa Bondy, Baylor College of Medicine; Jing Ning, MD Anderson Cancer Center
- 12:05 p.m. Regression Modeling of Longitudinal Outcomes with Outcome-Dependent Observation Times and Discontinuous Risk Intervals, with Application to a Malaria Vaccine Study—◆Kay See Tan, Memorial Sloan Kettering Cancer Center; Andrea Troxel, University of Pennsylvania; Benjamin French, University of Pennsylvania

Seattle JSM 2015 **GENERAL PROGRAM SCHEDULE**

Oklahoma State University

11:05 a.m.

A Simulation Study for Pairwise Multiple Comparisons

with Heteroscedastic Variances-+Berna Yazici,

● Themed Session ■ Applied Session ◆ Presenter CC-Washington State Convention Center S-Sheraton Seattle GH-Grand Hyatt TCC-The Conference Center

Monday

188 CC-307 Design and Analysis of Pivotal Studies for Medical Devices—Contributed Section on Medical Devices and Diagnostics, Biometrics Section Chair(s): Mary McGarigle, Thoratec Corporation			Anadolu University; Evren ÷zkip, Ankara Police Collage; Ahmet Sezer, Anadolu University		
		11:20 a.m.	A Framework for Monte Carlo–Based Multiple Testing—✦Georg Hahn; Axel Gandy, Imperial College London		
10:35 a.m.	10:35 a.m. Considerations in Using Registry Data to Support		Distribution of Error Rates in Multiple Testing— ✦Wen Zhong; Donald Martin, North Carolina State University		
	Pre-Market Applications of Medical Devices— ✦Nelson Lu, FDA/CDRH; Lilly Yue, FDA/CDRH; Yunling Xu, FDA/CDRH	11:50 a.m.	 0 a.m. Efficient Formation of Auxiliary Markov Chains Through Determining Rules for Equivalent States— ◆ Donald Martin, North Carolina State University 		
10:50 a.m.	Adaptive Sample Size Re-Estimation with Fisher's Exact Test and a Promising Zone—◆Tyson Rogers, NAMSA; Scott McKane, Respicardia, Inc.		:05 p.m. Floor Discussion		
11:05 a.m.	Considerations in Sample Size, Type I Error, and Power for 2-Group Noninferiority Study Using Farrington-Manning Method—✦Songtao Jiang, Boston Scientific; Edmund McMullen, Boston Scientific; Hong Wang, Boston Scientific; Terry Liao, Boston Scientific	190 CC-603 High-Dimensional Clustering—Contributed Section on Statistical Learning and Data Mining, International Indian Statistical Association Chair(s): Reza Ramezan, California State University at Fullerton			
11:20 a.m.	 Analysis of Composite Endpoint with Missing Data in Components— ◆ Ying Yang, FDA; Terry Liao, Boston Scientific; Ying Yan, Helsinn Therapeutics (U.S.), Inc. Coarsened Propensity Scores and Hybrid Estimators for Missing Data and Causal Inference— ◆ Jack Zhou, FDA/CDRH; Zhiwei Zhang, FDA/CDRH; Zhaohai Li, The George Washington University; Jun Zhang, Shanghai Jiaotong University School of Medicine Issues with Training, Testing, and Validation Data Sets in the Development of Diagnostics Devices— ◆ R. Lakshmi Vishnuvajjala, FDA Optimizing Accuracy of a Sequence of Tests: How Do We Determine the Order of the Tests?— ◆ Christine Schubert Kabban, Air Force Institute of Technology; Donna K. McClish, Virginia Commonwealth University 	10:35 a.m.	Inference for Hierarchical Clustering of Variables— ✦ Maxwell Grazier G'Sell, Carnegie Mellon University; Rob Tibshirani, Stanford University;		
11:35 a.m.		10:50 a.m.	Jonathan Taylor, Stanford University Important Features PCA for High-Dimensional Clustering—✦Wanjie Wang, The Wharton School; Jiashun Jin, Carnegie Mellon University		
11:50 a.m.		11:05 a.m.	Statistical Properties of Convex Clustering—✦Kean Ming Tan, University of Washington; Daniela Witten, University of Washington		
12:05 p.m.		11:20 a.m.	Graphical Models by Using a Joint Regression Quantiles Approach— Hyonho Chun; Myung Hee Lee, Colorado State University; Ji Hwan Oh, Purdue University		
		11:35 a.m.	Bayesian Network Structure Learning: A Three- Stage Approach and Its Application— Kaixian Yu, Florida State University; Jinfeng Zhang, Florida State University		
189 CC-605 Recent Developments in Multiple Testing— Contributed Section on Statistical Computing Chair(s): Gul Inan, University of Minnesota		11:50 a.m.	A Coefficient of Determination for Topic Models— ✦ Thomas Jones, 3e Services LLC		
		12:05 p.m.	A Semiparametric Method for Clustering Mixed Data—✦Alexander Foss, SUNY Buffalo; Marianthi Markatou, SUNY Buffalo; Aliza Heching, IBM T.J. Watson Research Center; Bonnie K. Ray, IBM T.J. Watson Research Center		
10:35 a.m.	Ultra-Fast Permutation-Based Multiple Comparison Adjustment for Weighted Experiments in SAS— ✦ David Judkins, Abt Associates, Inc.				
10:50 a.m.	Restricted Scheffe Method Using Minimal Cone Approach for Multiple Comparisons— + Yimin Zhang, Villanova University; Melinda H. McCann,				

● Themed Session ■ Applied Session ◆ Presenter CC-Washington State Convention Center S-Sheraton Seattle GH-Grand Hyatt TCC-The Conference Center

191 Biomark	CC-310 ers and Endpoint Validation II—	11:20) a.m.
Contribu	ited		
•	ceutical Section, Biometrics Section g Gao, Takeda Pharmaceuticals		
Cham(5). Felig Gao, Faiteda Fharmaceuteas			a.m.
10:35 a.m.	A Proposed Study Design for QT Assessment Using Exposure-Response Modeling—◆ Fang Liu, Merck; Devan Mehrotra, Merck; Deborah Panebianco, Merck; Kuenhi Tsai, Merck	11:50) a.m.
10:50 a.m.	Comparison of Missing Data Imputation Methods and Statistical Analysis Methods by Simulation— ✦Wenqing Li; Yun Chon, Amgen; Yi Wang, Amgen	12:05	p.m.
11:05 a.m.	Early Stopping for Futility or Efficacy in Group- Sequential Clinical Trials with Multiple Co-Primary Endpoints—✦ Koko Asakura, National Cerebral and Cardiovascular Center; Toshimitsu Hamasaki, National Cerebral and Cardiovascular Center; Scott R. Evans, Harvard University		-
11:20 a.m.	Design and Analysis of Clinical Trials with Biologics Using Dose Time Response Models— ♦Markus Reiner Lange, Novartis Pharma AG; Heinz Schmidli, Novartis Pharma AG		ntribu 30 a.I
11:35 a.m.	Using Software to Search for Optimal Cross-Over Designs—✦ Byron Jones, Novartis Pharma AG	193	8
11:50 a.m.	The Effect of Measurement Error on Biomarker Adaptive Threshold Design—✦Hong Tian; Kevin Liu, Janssen R&D	Bio	ntribut metric netrics S
12:05 p.m.	Estimating Adverse Event Rate Differences Using Data from Blinded Trials—✦A. Lawrence Gould, Merck Research Laboratories; William W.B. Wang, Merck Research Laboratories		r(s): Lan netrics S Skew Versu Hsiao
192	CC-308		Tsung
• Nonir	nferiority Studies—Contributed	14	Simul Dimer
	ceutical Section		♦ Wei
Chair(s): Cat	hy Tuglus, Amgen		Chang Unive
10:35 a.m.	A Modified EM Algorithm for Regression Analysis of Data with Nonignorable Nonresponse—	15	Analy Bindii
	◆Yang Zhang, Amgen; Gong Tang, University of Pittsburgh	16	Model with N
10:50 a.m.	Validation of Onyx Response Computational Assessment (ORCA) Against Blinded Independent	17	Shen; Sieve
	Review Committee (IRC) for the Determination of		Applic
	Progression in Multiple Myeloma Trials— ♦ Zhiwu Yan, Onyx Pharmaceuticals; Sunhee Ro, Onyx		Unive of Ho
	Pharmaceuticals	18	Penali
11:05 a.m.	Optimal Censoring Rules Identifying Latent Hazard		Time-
	Ratios in the Analysis of Progression-Free Survival→ ◆Suman Redhu, Novartis; Das Purkayastha,		Dilation of Sou
	Novartis		Caroli

Using Simulation When Only Minimal Information Is Available to Estimate the Design Effect for an Ebola Vaccine Evaluation Study—◆Charles Rose, CDC; Paul Gargiullo, CDC; Benjamin Lopman, CDC; Manoj Gambhir, CDC

- Resampling Tests in the Presence of Nuisance
- Comparison Between Two Controlled Multiple Imputation Methods for Sensitivity Analyses of Time-to-Event Data with Possibly Informative Censoring— Kaifeng Lu; Dayong Li, Actavis; Gary Koch, The University of North Carolina at Chapel Hill

Evaluating the Relative Efficiency of Various Noninferiority Trial Designs-+Nicole Rembert; David Redden, The University of Alabama at Birmingham

uted Poster Presentations m.—12:20 p.m.

CC-4B

ted Oral Poster Presentations: cs Section—Contributed ection

Xue, Oregon State University

ection

- T and Semiparametric Empirical Likelihoods s Parametric Robust Likelihood—♦Wei-Cheng , Institute of Statistical Science, Academia Sinica; s-Shan Tsou, National Central University
- ation-Based Hypothesis Testing of Highnsional Means Under Covariance Heterogeneityn Zhou, Colorado State University; Jinyuan g, The University of Melbourne; Wenxin Zhou, The ersity of Melbourne
- sis of Single Particle Diffusion with Transient ng Using Particle Filtering— Jason Bernstein,
- l Selection of Generalized Estimating Equations Multiply Imputed Longitudinal Data— + Chung Wei Yi-Hau Chen, Academia Sinica
- Estimation for Partial Linear Models with cations to Cox-Type Models-+Jiajun Xu, The ersity of Hong Kong; Kwok Fai Lam, The University ng Kong
- ized B-Spline Mixed Effects Model with Random Shift: An Application to Contemporary Cervical on Data— Caroline Munindi Mulatya, University th Carolina; Alexander McLain, University of South ina

- Multiple Imputation for Longitudinal Count Data with 19 Dropouts: A Methodological Evaluation— Takayuki Abe, Keio University School of Medicine; Kazuhito Shiosakai, Daiichi Sankyo Co., Ltd.; Fumiya Sano, Keio University School of Medicine; Rachel Roberts, Keio University School of Medicine; Yuji Sato, Keio University School of Medicine; Manabu Iwasaki, Seikei University
- Migraine and Possible Etiologic Heterogeneity for 20 Double-Negative Breast Cancer→Min Shi, National Institute of Environmental Health Sciences; Clarice R. Weinberg, NIH/NIEHS
- Performance of Tests for a Nested Mixed Model Using 21 Nonstandard Covariance Structures-+Sandra Larrivee, Pennington Biomedical Research Center; Jeffrey Burton, Pennington Biomedical Research Center; Robbie A. Bevl, Pennington Biomedical Research Center; William Johnson, Pennington Biomedical Research Center
- Detecting Differentially Expressed Genes with RNA-22 Seq Data Using Backward Selection to Account for the University; Dan Nettleton, Iowa State University; Haibo Liu, Iowa State University; Chris Tuggle, Iowa State University
- Tolerance Intervals on Bioassay Test Results to Assess 23 Total Variability in Unbalanced Components of Variance Settings—✦Paul Feder, Battelle
- Case Study on Fitting a Risk Prediction Model for 24 Competing Risks—♦ Haley Hedlin, Stanford University; John Robbins, UC Davis
- 25 New Robust Sandwich Estimators for Repeated Measures Data−◆Bruce Schaalje, Brigham Young University; Natalie Blades, Brigham Young University
- A Statistical Pipeline for an Activity-Based Protein 26 Profiling Assay→William Forrest, Genentech, Inc.; Johanna Heideker, Genentech, Inc.; Taylur Ma, Genentech, Inc.; Kebing Yu, Genentech, Inc.; Jennie Lill, Genentech, Inc.; Ingrid Wertz, Genentech, Inc.
- A Semiparametric Integrated Model for Identifying 27 miRNA Target Proteins-+Jiawen Zhu, SUNY Stony Brook; Jie Yang, SUNY Stony Brook; Song Wu, SUNY Stony Brook
- 28 Efficient Study Designs for Developing Genomic Biomarkers and Semiparametric Inference–♦ Hisashi Noma. The Institute of Statistical Mathemetics
- 29 Quantification of Isoforms and Its Impact on Differential Gene Expression Analysis—✦Munni Begum, Ball State University; Rebecca Doerge, Purdue University
- On the Evaluation of the Most Accurate Pediatric 30 Medulloblastoma Animal Model—♦Behrouz Shamsaei; Cuilan Gao, University of Tennessee Chattanooga
- An Association Study Between the Adult Blood Pressure 31 and the Time to First Cardiovascular Disease Events-◆Yongjia Pu, Virginia Commonwealth University; Le Kang, Virginia Commonwealth University
- Use Hierarchical Models to Handle Missing Data-32 ✦Junshan Oiu, FDA

- Rediscovering Quality Control Methods for Health 33 Care Improvement → Michele Shaffer, University of Washington and Seattle Children's Research Institute; Lori Rutman, University of Washington and Seattle Children's Hospital
- A Multivariate Permutation Approach to Joint Analysis 34 of Multiple Omics Studies–♦Kyoungmi Kim, UC Davis; Sandra L. Taylor, UC Davis
- A Novel Approach to Testing for Difference in Agreement 35 Among Multiple Raters Between Two Measurement Techniques-+ Huining Kang, University of New Mexico; Ji-Hyun Lee, University of New Mexico; Yong Lin, University of New Mexico
- An Application of Penalized Regression to Biomarker 36 Selection in a Cohort of Bangladesh Children-♦Miao Lu, University of Virginia; Jianhui Zhou, University of Virginia; Caitlin Naylor, University of Virginia; William A. Petri, University of Virginia: Jennie Z. Ma, University of Virginia
- Generalized Linear Models Based on Heterogeneous 37 Natural Exponential Families—◆ Patrick Johnston,
- Simulation of Complex Dosing Regimens with RxODE-38 ◆ David A. James, Novartis; Wenping Wang, Novartis; Karen Melissa Hallow, University of Georgia
- Spline Models for Cortisol Circadian Rhythms-+Jacob 39 Wegelin, Virginia Commonwealth University; Kirk Warren Brown, Virginia Commonwealth University
- 40 Statistical Modeling of Sleep Properties in Drosophila Melanogaster-+Gayla Olbricht, Missouri University of Science and Technology; Courtney Fiebelman, Missouri University of Science and Technology; Shelby McNeil, Missouri University of Science and Technology; Luyang Wang, Missouri University of Science and Technology; Sahitya Injamuri, Missouri University of Science and Technology; V.A. Samaranayake, Missouri University of Science and Technology; Matthew S. Thimgan, Missouri University of Science and Technology
- Adjusted Supremum Score-Type Statistics for Evaluating 41 Nonstandard Hypotheses-♦Wei-Wen Hsu, Kansas State University; David Todem, Michigan State University; KyungMann Kim, University of Wisconsin - Madison
- On Predicting U.S. and State-Level Cancer Mortality 42 Counts-+Huann-Sheng Chen, NIH; Shunpu Zhang, University of Nebraska
- Integrated Analysis of MiRNA-MRNA Expression 43 Profiles-+ Dake Yang,
- 44 Hospital Admission Data on Red Blood Cell Disorders and a Short-Term Trend Analysis-+Qin Wang, University of Cincinnati; Marepalli Rao, University of Cincinnati
- Analysis of Bivariate Survival Data Based on Copulas 45 with LogGEV Marginals-+ Dooti Roy, University of Connecticut: Vivekananda Roy, Iowa State University: Dipak K. Dev, University of Connecticut
- Multiple Inflation Generalized Poisson (MIGP) Model 46 with One-Step SCAD Variable Selection-+Arvind

Tripathi, The University of Alabama at Birmingham; Kui Zhang, The University of Alabama at Birmingham; Xiaogang Su, The University of Texas at El Paso

- 47 In-Season Forecast of Anadromous Fish Return Abundance: Maximum Likelihood vs. Bayesian Estimators—✦Saang Yoon Hyun, Pukyong National University
- 48 A Simple Approach to Sample Size Calculation for Count Data in Matched Cohort Studies—Xuesheng Xu, Kaiser Permanente Colorado; ◆ Dexiang Gao, University of Colorado; Gary K. Grunwald, University of Colorado
- 49 Change-Point Detection in Multi-Channel EEG Data—
 ◆ Anna Louise Schr^der, London School of Economics; Hernando Ombao, UC Irvine
- 50 A Sieve Semiparametric Maximum Likelihood Approach for Regression Analysis of Bivariate Interval-Censored Failure Time Data—✦Qingning Zhou, University of Missouri; Tao Hu, Capital Normal University; Jianguo Sun, University of Missouri
- 51 The Correction of Length-Bias in Gene Set Analysis for DNA Methylation Data—◆ Shaoyu Li, The University of North Carolina at Charlotte; Iwona Pawlikowska, St. Jude Children's Research Hospital; Tong Lin, St. Jude Children's Research Hospital
- 52 Identification of Treatment Responders with Multiple Longitudinal Outcomes—✦Yumi Kondo, The University of British Columbia; Yinshan Zhao, The University of British Columbia; John Petkau, The University of British Columbia
- 53 A Joint Model for Longitudinal Responses with Missing Data-◆Brenden Bishop, The Ohio State University
- 54 K-Regression Clustering for Interval-Valued Data—✦ Fei Liu, University of Georgia; Lynne Billard, University of Georgia

194

CC-4B

Contributed Oral Poster Presentations: ENAR—Contributed ENAR

Chair(s): Lan Xue, Oregon State University **ENAR**

- 55 Temporal Trends in Phthalate Exposures in the U.S. Population: A Quantile Regression Approach—♦ Min Chen, ExxonMobil Biomedical Sciences, Inc.; Jennifer Foreman, ExxonMobil Biomedical Sciences, Inc.
- 56 Performance of OLS and HCCM Estimators in Heteroskedastic ANCOVA Models—♦T. Beasley, The University of Alabama at Birmingham
- 57 Model Selection and Model Diagnostics for Ordinal Data from a Bayesian Perspective—✦ Fanglong Dong; Byron J. Gajewski, University of Kansas Medical Center
- 58 Hierarchical Modeling and Differential Expression Analysis for RNA-Seq Experiments with Inbred and Hybrid Genotypes—✦Andrew Lithio, Iowa State University; Dan Nettleton, Iowa State University

- Early Loss of Normal Body Weight in Multi-Ethnic and 59 Contemporary U.S. Populations— Sujatro Chakladar; Donglin Zeng, The University of North Carolina; Danyu Lin, The University of North Carolina; Christy Avery, The University of North Carolina at Chapel Hill; Katelyn Holliday, The University of North Carolina at Chapel Hill; Joseph Engeda, The University of North Carolina at Chapel Hill; Shakia Hardy, The University of North Carolina at Chapel Hill; Ashley Moncrieft, University of Miami; Robert Ostfeld, Yeshiva University Albert Einstein College of Medicine; Jared Reis, National Heart, Lung, and Blood Institute; Pamela Schreiner, University of Minnesota; Christina Shay, The University of North Carolina at Chapel Hill; Jeremiah Stamler, Northwestern University; Gregory Talavera, San Diego State University; Fawn Yeh, The University of Oklahoma Health Sciences Center; Ying Zhang, The University of Oklahoma Health Sciences Center; Marston Youngblood, The University of North Carolina at Chapel Hill; Martha Daviglus, University of Illinois at Chicago; Gerardo Heiss, The University of North Carolina at Chapel Hill
- 60 Joint Model of Bivariate Survival Times and Longitudinal Data-✦Ke Liu; Ying Zhang, Indiana University
- 61 Multiple Imputation of Missing Covariates for the Cure Model—✦Lauren Beesley, University of Michigan; Jeremy Taylor, University of Michigan
- 62 Risk Factors and Outcomes in a Multiple Tumor Marker Setting: The Issues of Correlated and Missing Tumor Markers—✦ Bernard Rosner, Brigham and Women's Hospital; Kathryn Fitzgerald, Harvard School of Public Health

195

Contributed Oral Poster Presentations: International Chinese Statistical Association— Contributed

CC-4B

International Chinese Statistical Association

Chair(s): Lan Xue, Oregon State University

Section on Statistics in Defense and National Security

63 Qualitative Confidence in Quantitative Analysis: Low, Medium, High?—◆James Gattiker, Los Alamos National Laboratory

WNAR

64 Confidence Intervals for a Secondary Parameter in Group Sequential Trials with Unknown Correlation—◆Timothy Skalland,

SSC

65 Testing for Cluster-Level Random Effects in Joint Modeling of Survival Time and Marker Responses in Clinical Trials—
 ♦Wenyu Jiang, Queen's University; Xin Yao, Queen's University; Bingshu Chen, Queens University

International Chinese Statistical Association

66 Set Valued Dynamic Treatment Regimes—✦Tianshuang Wu, University of Michigan; William Pelham, Florida International University; Susan A. Murphy, University of Michigan

● Themed Session 🔳 Applied Session 🔶 Presenter 🛛 CC-Washington State Convention Center S-Sheraton Seattle GH-Grand Hyatt TCC-The Conference Center

- More Powerful Tests for Sparse High-Dimensional 67 Covariances—◆Liuhua Peng, Iowa State University; Song Xi Chen, Peking University/Iowa State University; Wen Zhou, Colorado State University
- Integrative Modeling of Multi-Track Hi-C Data for 68 Genome-Scale Reconstruction of 3D Chromatin Structure → Chenchen Zou, The Jackson Laboratory for Genomic Medicine; Yuping Zhang, University of Connecticut; Zhengqing Ouyang, The Jackson Laboratory for Genomic Medicine

196

CC-4B

Contributed Oral Poster Presentations: Korean International Statistical Society—Contributed

Korean International Statistical Society

Chair(s): Lan Xue, Oregon State University

International Chinese Statistical Association

Prediction Interval for Shrinkage Tuning Parameter-69 ♦ Wenhao Hu, North Carolina State University

Korean International Statistical Society

Penalized Regression Spline Based on Total Variation-70 ◆Jae-Hwan Jhong, Department of Statistics, Korea University; Ja-Yong Koo, Department of Statistics, Korea University

197

CC-4B

Contributed Oral Poster Presentations: Section on Statistics in Defense and National Security-Contributed

Section on Statistics in Defense and National Security

Chair(s): Lan Xue, Oregon State University

Korean International Statistical Society

Application on Truncation Invariant Copulas for Modeling 71 Directional Dependence on Foreign Currency Exchange Data—♦Yoonsung Jung, Prairie View A&M University; Jong-Min Kim, University of Minnesota, Morris; Engin A. Sungur, University of Minnesota, Morris

198

CC-4B

Contributed Oral Poster Presentations: Section on Bayesian Statistical Science-Contributed Section on Bayesian Statistical Science

Chair(s): Lan Xue, Oregon State University

Section on Bayesian Statistical Science

- Joint Clustering on Correlated Variables-+Hongmei 72 Zhang, University of Memphis; Yubo Zou, BCBS; Wilfried Karmaus, University of Memphis; Graham Roberts, University of Southampton; Hasan Arshad, University of Southampton
- Outlier Detection for a Hierarchical Bayes Model for 73 Patient Preferences Elicited Through Discrete Choice Experiments-+Anna Liza M. Antonio, UCLA; Catherine

Crespi, UCLA; Robert E. Weiss, UCLA; Christopher Saigal, UCLA

- 74 Hamiltonian Sequential Monte Carlo-♦ Svetoslav Kostov, University of Bristol; Nick Whiteley, University of Bristol
- Decoding the Pixels of the Face Image from the Voxels of 75 fMRI BOLD Activity Patterns—✦ Rick Farouni, The Ohio State University

199

CC-4B Contributed Oral Poster Presentations: SSC-Contributed SSC

200

Chair(s): Lan Xue, Oregon State University

Statistics Without Borders

76 Confidence Bands for the Logistic and Probit Regression Models Over Intervals— Lucy Kerns, Youngstown State University

Contributed Oral Poster Presentations: Statistics without Borders—Contributed

Statistics Without Borders

Chair(s): Lan Xue, Oregon State University

Business and Economic Statistics Section

77 Assessing the Uncertainties in Default Prediction-♦ Miao Yuan, Virginia Tech; Chengyong Tang, Temple University; Yili Hong, Virginia Tech

International Chinese Statistical Association

Spatial Scan Statistics Using Quasi-Likelihood Function-78 ✦Tung-Lung Wu, Mississippi State University

201

Contributed Oral Poster Presentations: WNAR—Contributed WNAR

Chair(s): Lan Xue, Oregon State University International Chinese Statistical Association

79 The Role of Dimensional Symmetry on Bimanual Psychomotor Skills Education in Immersive Virtual Environments-+June Luo

CC-4B

CC-4B

● Themed Session ■ Applied Session ◆ Presenter CC-Washington State Convention Center S-Sheraton Seattle GH-Grand Hyatt TCC-The Conference Center

202 CC-4B SPEED: Topics in Imaging Biostatistics, Computing and Modeling, Part 2—Contributed

Section for Statistical Programmers and Analysts, Section on Statistics and the Environment, Section on Statistical Education

Chair(s): Lu Wang, Oregon State University

Section for Statistical Programmers and Analysts

1 Sensitivity of Multiply Imputed Results to Quantity and Differential of Missingness—✦Chad Evans, University of Pennsylvania

International Indian Statistical Association

2 Tolerance Bands for Functional Data—✦Lasitha Rathnayake; Pankaj Choudhary, The University of Texas at Dallas

Section on Statistics in Imaging

- 3 Comparing Ricean and Gaussian Modeling in Magnitude fMRI Analysis Using Random Field Theory—✦Zabedah Saad, University of Northern Colorado; Khalil Shafie, University of Northern Colorado
- 4 Matrix Factorization Algorithms for the Identification of Resting-State Networks Using Functional Magnetic Resonance Imaging—✦Karthik Devarajan, Fox Chase Cancer Center; Harvey Hensley, Fox Chase Cancer Center

Section on Statistical Education

5 Using Code-Based Statistical Software in an Introductory Statistics Course—**♦** Kirsten Doehler, Elon University

Biometrics Section

6 An Open Source R Shiny Web Application to Estimate Power for a Logistic Regression Interaction Term in the 2 X 2 X 2 Case—◆D. Keith Williams, University of Arkansas for Medical Sciences; C. Heath Gauss, University of Arkansas for Medical Sciences; Zoran Bursac, University of Tennessee Health Science Center

Section on Statistics and the Environment

7 Classification of Greek Wines According to Geographic Region—◆ Carlos Natividad-Licon, The University of Texas at San Antonio; Jonathan Morales, The University of Texas at San Antonio

Section for Statistical Programmers and Analysts

8 Imputation of Missing Data for CDC-Funded HIV Testing Program Data: Methods and Modeling—◆Guoshen Wang, CDC; Yi Pan, CDC; Ruiguang Song, CDC; Puja Seth, CDC; Lisa Belcher, CDC

Biometrics Section

9 GMM Versus GQL Logistic Regression Models for Multi-Level Correlated Data—◆Bei Wang, Arizona State University; Jeffrey Wilson, W. P. Carey School of Business/Arizona State University

Section on Statistical Education

10 For Unequal Samples of Skewed Data, Which T-Test: Equal or Unequal Variances?—◆Avraham Wein, Yeshiva College; James Schmeidler, Icahn School of Medicine at Mount Sinai

Quality and Productivity Section

Response Rate Improvements Through Operational
 Efficiency—◆ Christopher Bieganski, Nielsen; Ryan Baer,
 Nielsen; Megan Sever, Nielsen; Mengying Fu, Nielsen

WNAR

12 Predicting Risk of End-Stage Kidney Disease Using Criteria to Guide Disease Management—♦Yuxiang Xie, University of Washington; Marlena Maziarz, University of Washington; Yoshio Hall, University of Washington

Section on Statistical Learning and Data Mining

13 Estimating an Unobserved State Variable Using Marked Point Process Filters—✦Xinyi Deng, Boston University; Daniel F. Liu, UC San Francisco; Kenneth Kay, UC San Francisco; Loren M. Frank, UC San Francisco; Uri Eden, Boston University

Biometrics Section

14 Testing Linear Hypothesis of High-Dimensional Multisample Mean Vectors—◆Bu Zhou, National University of Singapore; Jin-Ting Zhang, National University of Singapore

Section for Statistical Programmers and Analysts

15 Classification on Children's Notion of Sources of Science Knowledge—✦Guoguo Zheng, University of Georgia; April Galyardt, The University of Georgia; Maggie Renken, Georgia State University; Ilya Goldin, Pearson

Biopharmaceutical Section

Section on Statistics in Imaging

- 17 Quantitative Lung Image Analysis Using a Spatial Point Process Framework—◆Brian Vestal, University of Colorado Denver; Nichole Carlson, University of Colorado Anshutz Medical Campus
- 18 Automated Intracerebral Hemorrhage Segmentation of CT Scans-+John Muschelli, The Johns Hopkins University; Elizabeth Sweeney, The Johns Hopkins University; Natalie L. Ullman, Johns Hopkins Medical Institution; Daniel F. Hanley, Johns Hopkins Medical Institution; Ciprian Crainiceanu, The Johns Hopkins University
- 19 Prospective Power Estimation for Peak Inference for fMRI with the Toolbox Neuropower—✦Joke Durnez, Ghent University; Gregory Burgess, Washington University School of Medicine; Jasper Degryse, Ghent University; Deanna Barch, Washington University School of Medicine; Beatrijs Moerkerke, Ghent University; Tom E. Nichols, University of Warwick

Section for Statistical Programmers and Analysts

20 Hierarchical Modeling of Reported Economic Activity of Faculty at the University of Georgia—✦ Kristen Elizabeth Roland, The University of Georgia; Yawei Shen; Jiajun Xu, The University of Georgia; Yanyan Tan, The University of Georgia; April Galyardt, The University of Georgia

● Themed Session ■ Applied Session ◆ Presenter CC-Washington State Convention Center S-Sheraton Seattle GH-Grand Hyatt TCC-The Conference Center

Contributed Poster Presentations 11:35 a.m.—12:20 p.m.

203

CC-4B

SPEED: Topics in Statistical Methods and Applications, Part 2—Contributed

Section on Statistics and the Environment, Section on Statistics in Epidemiology, Section on Statistics in Marketing, Survey Research Methods Section

Chair(s): Lynn Waterhouse,

Section on Statistics and the Environment

1 Novel Application of Statistical Tools for Big Data Analyses of Solar Physics—Siavoush Mohammadi, Infotrek; ✦Lars K.S. Daldorff, University of Michigan/NASA GSFC

Section on Statistics in Marketing

2 Uplift Model vs. Propensity Model—✦Zhen Zhang, C Spire ; Lei Zhang, Mississippi State Department of Health; Kendell Churchwell, C Spire; Jim Veillette, C Spire

Section on Statistics and the Environment

3 The Torgegram for Fluvial Variography: Characterizing Spatial Dependence on Stream Networks—◆ Dale Zimmerman, The University of Iowa; Jay Ver Hoef, NOAA National Marine Mammal Lab

Quality and Productivity Section

4 Bias Correction for CSP: Better Border Biosecurity Estimates—✦Andrew Robinson, The University of Melbourne; Geoffrey Decrouez,

Survey Research Methods Section

- 5 Providing Weight to Unit-Weighting: Generalizability of Unit-Weighted Factor Scores—◆Rafael Garcia, The University of Arizona
- 6 Partially Missing at Random and Ignorable Inferences for Parameter Subsets with Missing Data→Sahar Zangeneh, Fred Hutchinson Cancer Research Center; Roderick Little, University of Michigan
- 7 Predicted Heart Age Among U.S. Adults, BRFSS 2011—
 ◆Yuna Zhong, CDC/IHRC; Cathleen Gillespie, CDC; Mark Cobain, Habit Partners Community Interest Company; Quanhe Yang, CDC

Social Statistics Section

8 Differences in Student Debt Among Demographic Groups in Those Recently Graduating with a Bachelor's Degree 2011–2012—✦ Bailey C. Ingraham Lopresto, Christiana Care-Value Institute

Section on Statistics in Marketing

9 Generalization of Conditional Logit Choice Model Using Gaussian Copula—✦Arjun Poddar, Old Dominion University; N. Rao Chaganty, Old Dominion University

Survey Research Methods Section

10 Detecting Fraud in a Survey Sample Recruited Online— ◆ Derick Brown, RTI International; Jill Dever, RTI International; Linda Squiers, RTI International; Erik Augustson, National Cancer Institute

Section on Statistics and the Environment

 Bivariate Spatial Analysis of Temperature and Precipitation from General Circulation Models and Observations—
 ◆ Robert Philbin; Mikyoung Jun, Texas A&M University

Quality and Productivity Section

- 12 Evaluating the Practice of Assuming Parallelism in Relative Potency Determination with Four-Parameter Logistic Regression—◆ Liping Song, Merck; Robert Capen, Merck Research Laboratories
- 13 Graphical Ruggedness Testing Using an Unreplicated 3-Cubed Factorial Experiment—✦John McCool, Penn State Great Valley
- An Alternative Modified Hypergeometric Distribution Probability Model Useful in Industrial Quality Control—
 ◆ Sudip Roy; Ram Tripathi, The University of Texas at San Antonio

Section on Statistics in Epidemiology

15 Using IRT Models to Estimate and Visualize Spatial Clusters—✦Andre Cancado, University of Brasilia; Antonio Eduardo Gomes, University of Brasilia; Cibele Queiroz da Silva, University of Brasilia; Fernando Luiz Pereira Oliveira, Federal University of Ouro Preto; Luiz Duczmal, Universidade Federal de Minas Gerais

Social Statistics Section

16 Identification and Inference for Time-Varying Instrumental Variables—✦Matthew Blackwell, Harvard University

Survey Research Methods Section

17 Current Methods of Weight Trimming in Sample Surveys—
 ◆ Frank Potter, Mathematica Policy Research

Social Statistics Section

18 Evaluation of Model Fit Indexes and Structural Coefficient Bias with Bifactor Model Misspecification—✦Yan Wang, University of South Florida; Eun Sook Kim,

Speaker with Lunch 12:30 p.m.—1:50 p.m.

204

Section on Statistics in Sports Speaker with Lunch (Added fee \$\$\$)—Speaker with Lunch Section on Statistics in Sports

Organizer(s): Kendra K. Schmid, University of Nebraska Medical Center

ML10 Some Recent Work in Twenty20 Cricket—◆Tim Swartz, Simon Fraser University

CC-303

● Themed Session ■ Applied Session ◆ Presenter CC-Washington State Convention Center S-Sheraton Seattle GH-Grand Hyatt TCC-The Conference Center

207

Roundtables with Lunch 12:30 p.m.—1:50 p.m.

205

CC-Ballroom 6E Section on Physical and Engineering Sciences P.M. Roundtable Discussion (Added fee \$\$\$)

Section on Physical and Engineering Sciences

Organizer(s): Ananda Sen, University of Michigan

ML11 Academia and Industry: Can a Statistician Move Successfully from One to the Other?-+ Sabyasachi Basu, The Boeing Company

206 CC-Ballroom 6E **Biopharmaceutical Section P.M. Roundtable** Discussion (Added fee \$\$\$)

Biopharmaceutical Section

- Organizer(s): Olga Marchenko, Quintiles The Influence of Clinically and Statistically **ML12** Meaningful Differences in Risk Benefit: A Case Study—◆Tammy Massie,
- Phase III Biosimilars Trials: Topics of Interest-**ML13** ✦ Lori Davis, ProNAi Therapeutics

CC-Ballroom 6E

Government Statistics Section P.M. Roundtable Discussion (Added fee \$\$\$)

Government Statistics Section

Organizer(s): Morgan Earp, Bureau of Labor Statistics Applications of Regression Trees in Survey Data **ML14** Analysis—◆ Daniell Toth, Bureau of Labor Statistics

CC-Ballroom 6E 208 Health Policy Statistics Section P.M. Roundtable Discussion (Added fee \$\$\$)

Health Policy Statistics Section

Organizer(s): Frank Yoon, Mathematica Policy Research **ML15** Statistical Methods for Benefit-Risk Assessment to Meet Regulatory Agency Requirements— T. Ceesay, Merck

209

CC-Ballroom 6E Quality and Productivity Section P.M. Roundtable Discussion (Added fee \$\$\$)

Quality and Productivity Section

Organizer(s): John Louis Szarka,

ML16 Quality Anyone? Statistical Process Control to Make Better Decisions and Get Your Process Under Control-◆ Erin Tanenbaum, NORC at the University of Chicago



To request your complimentary review copy now, please visit: macmillanhighered.com/JSM



Solutions for Success in Statistics



The Practice of Statistics for Business and Economics Fourth Edition David S. Moore George P. McCabe Layth Alwan Bruce Craig



Discovering Statistics Third Edition Daniel T. Larose

INTRODUCTION PROBABILITY NEW Mark Daniel Ward

Ellen Gundlac





The Basic Practice of Statistics Seventh Edition David S. Moore William I. Notz Michael A. Fligner

Stop by the Freeman booth to demo our statistics technology solutions:







GENERAL PROGRAM SCHEDULE Seattle JSM 2015

● Themed Session ■ Applied Session ◆ Presenter CC-Washington State Convention Center S-Sheraton Seattle GH-Grand Hyatt TCC-The Conference Center

216

210 CC-Ballroom 6E Section on Bayesian Statistical Science P.M. Roundtable Discussion (Added fee \$\$\$)

Section on Bayesian Statistical Science

Organizer(s): David B. Dahl, Brigham Young University Robustness and Bayesian Methods-+Steven **ML17** MacEachern, The Ohio State University

211 CC-Ballroom 6E Section on Statistical Computing P.M. Roundtable Discussion (Added fee \$\$\$)

Section on Statistical Computing

Organizer(s): Wendy Martinez, Bureau of Labor Statistics **ML18** Bayesian Computation for High-Dimensional Data Sets—♦ Naveen Narisetty, University of Michigan

212

CC-Ballroom 6E

Section on Statistical Consulting P.M. Roundtable Discussion (Added fee \$\$\$)

Section on Statistical Consulting

Organizer(s): Isabella R. Ghement, Ghement Statistical Consulting Company Ltd.

ML19 Statistical Consulting: The Personal and the Professional—◆ Marlene Egger, University of Utah

213

CC-Ballroom 6E

Section on Statistical Education P.M. Roundtable Discussion (Added fee \$\$\$)

Section on Statistical Education

Organizer(s): Patricia Humphrey, Georgia Southern University **ML20** Designing Assessments That Support Teaching *and* Learning in Statistics—◆ Rochelle Tractenberg, Georgetown University

CC-Ballroom 6E 214 Section on Statistical Learning and Data Mining P.M. Roundtable Discussion (Added fee \$\$\$)

Section on Statistical Learning and Data Mining

Organizer(s): Howard Bondell, North Carolina State University Data Science vs. Statistics: What's the Difference?-**ML21** ✦ Ronald Fricker, Naval Postgraduate School

215

CC-Ballroom 6E

Survey Research Methods Section P.M. Roundtable Discussion (Added fee \$\$\$)

Survey Research Methods Section

Organizer(s): Yan Li, University of Maryland **ML22** Big Data for the Social Sciences—◆ Frauke Kreuter, Joint Program in Survey Methodology

Invited Sessions 2:00 p.m.—3:50 p.m.

CC-Ballroom 6E

Medallion Lecture II: Causal Discovery with Confidence Using Invariance Principles—Invited IMS, Korean International Statistical Society, International Indian Statistical Association

Organizer(s): Igor Pruenster, University of Torino Chair(s): Peter J. Bickel, UC Berkeley

- 2:05 p.m. Causal Discovery with Confidence Using Invariance Principles-+Nicolai Meinshausen, ETH Zurich
- 3:35 p.m. Floor Discussion

217 **CC-4C4** Preparing Students to Work in Industry— Invited

Quality and Productivity Section, International Chinese Statistical Association, Section on Physical and Engineering Sciences, Section on Statistical Education, Business and Economic Statistics Section, Conference on Statistical Practice Steering Committee, Section on Statistical Consulting, Committee on **Applied Statisticians**

Organizer(s): Robert G. Wilkinson, The Lubrizol Corporation Chair(s): Robert G. Wilkinson, The Lubrizol Corporation

2:05 p.m. Interdisciplinary Education: Ohio State University's New Undergraduate Major in Data Analytics-♦ Chris Hans, The Ohio State University 2:25 p.m. On Becoming a Data Scientist: From Novice to Expert-+Joel B. Greenhouse, Carnegie Mellon University Preparing Students to Become Collaborative 2:45 p.m. 3:05 p.m. Disc: Duane Steffey, Exponent, Inc. Disc: Phil R. Scinto, The Lubrizol Corporation 3:15 p.m. 3:25 p.m. Disc: William Brenneman, Procter & Gamble Company Floor Discussion 3:35 p.m.

218 **CC-310** Inference Under Shape Constraints—Invited IMS, International Indian Statistical Association

Organizer(s): Ingrid Van Keilegom, UniversitÈ catholique de Louvain Chair(s): Davy Paindaveine, UniversitÈ libre de Bruxelles

Robust Regression Using Unimodal Error Density 2:05 p.m. Estimation— Mary Catherine Meyer, Colorado State University

● Themed Session 🔳 Applied Session 🔶 Presenter 🛛 CC-Washington State Convention Center S-Sheraton Seattle 🛛 GH-Grand Hyatt TCC-The Conference Center

- Shape-Constrained Density Estimation: Past, Present, 2:30 p.m. and Future-+Richard J. Samworth, University of Cambridge; Arlene Kyoung Hee Kim, University of Cambridge
- Bi-Log-Concave Distribution and Regression 2:55 p.m. Functions—**+** Lutz Duembgen, University of Bern; Ralf Andreas Wilke, Copenhagen Business School; Petro Kolesnyk, University of Bern
- Adaptation in Shape-Constrained Regression 3:20 p.m. Problems-+ Bodhisattva Sen, Columbia University; Adityanand Guntuboyina, UC Berkeley
- Floor Discussion 3:45 p.m.

219 **CC-4C2**

Challenges in the Identification and Validation of Surrogate Markers—Invited **Biometrics Section**

Organizer(s): Layla Parast, RAND Corporation Chair(s): Jessica Minnier, Oregon Health & Science University

2:05 p.m.	Relationship of Different Surrogate Evaluation Frameworks to the Definition of a Valid Surrogate/ Replacement Endpoint— Peter B. Gilbert, Fred Hutchinson Cancer Research Center	
2:30 p.m.	Robust Estimation of the Proportion of Treatment Effect Explained by Surrogate Marker Information—	
2:55 p.m.	Causal Approaches to Surrogacy— Jeremy Taylor, University of Michigan; Anna Conlon, University of Michigan; Michael Elliott, University of Michigan	
3:20 p.m.	Disc: Ross Prentice, Fred Hutchinson Cancer Research Center	
3:40 p.m.	Floor Discussion	
220	CC-3B	
 Accelerating Nonparametric 		
Deconvolution—Invited		
Section on Nonparametric Statistics		
Organizer(s): Aurore Delaigle The University of Melbourne		

Organizer(s): Aurore Delaigle, The University of Melbourne Chair(s): Jianqing Fan, Princeton University

- 2:05 p.m. Sparse Regularization Methods for Nonparametric Function Estimation-+ Leonard Stefanski, North Carolina State University
- 2:30 p.m. Smooth Backfitting in Additive Inverse Regression-◆ Holger Dette, Ruhr University Bochum; Nicolai Bissantz, Ruhr University Bochum; Thimo Hildebrandt, Ruhr University Bochum

2:55 p.m.	Semiparametric Estimation of AR-ARCH Models with Measurement Error—+Liqun Wang, University of Manitoba
3:20 p.m.	Floor Discussion

221 CC-618 Memorial Session for Leo Breiman—Invited

Memorial, IMS, International Indian Statistical Association

Organizer(s): Xiaotong Shen, University of Minnesota Chair(s): Marina Meila, University of Washington

- Advances in Random Forest-+Adele Cutler, Utah 2:05 p.m. State University Random Forests Extract Interaction Information 2:35 p.m. from Next-Generation Sequencing Data-+Bin Yu, UC Berkeley; Sumanta Basu, UC Berkeley/ Lawrence Berkeley National Laboratory; Ben Brown, Lawrence Berkeley National Laboratory/ **UC** Berkelev 3:05 p.m. Explaining AdaBoost—**♦** Robert Schapire, Microsoft Research/Princeton University
- Floor Discussion 3:35 p.m.

222

CC-4C3

Novel Approaches to Decision-Making in Complex Systems, with Applications to Spatio-Temporal Data and Networks—Invited

ENAR, Section on Statistics and the Environment, SSC, Biometrics Section

Organizer(s): Natallia V. Katenka, University of Rhode Island; Gavino Puggioni, University of Rhode Island

Chair(s): Gavino Puggioni, University of Rhode Island

2:05 p.m.	Preferentially Monitored Air Pollution Fields: The Effect on Estimates of Annual Averages and Relative Health Risks— James Zidek, The University of British Columbia; Gavin Shaddick, University of Bath
2:30 p.m.	A Generalized Conditionally Autoregressive (CAR) Model—✦Veronica J. Berrocal, University of Michigan
2:55 p.m.	Inferring Graphical Models in Heterogeneous Populations—✦Ali Shojaie, University of Washington; Takumi Saegusa, Fred Hutchinson Cancer Research Center
3:20 p.m.	Disc: Natallia V. Katenka, University of Rhode Island
3:45 p.m.	Floor Discussion

GENERAL PROGRAM SCHEDULE

Seattle JSM 2015

Monday

● Themed Session ■ Applied Session ◆ Presenter CC-Washington State Convention Center S-Sheraton Seattle GH-Grand Hyatt TCC-The Conference Center

223 CC-612● Teaching Statistics for Better Decision-		2:05 p.m.	Project Scoping, Mapping, and Execution— + Ralph M. Turner, HealthCore
Making i Section on	in the Health Sciences—Invited Teaching of Statistics in the Health Sciences, Sec- istical Education, Section on Statistical Consulting	2:30 p.m.	Managing Analytics Projects— ♦ Michael Greene, Deloitte Consulting; David Steier, Deloitte Consulting
Center	: Kendra K. Schmid, University of Nebraska Medical	2:55 p.m.	Managing Communication: An Integral Ingredient for Project Success—✦Isabella R. Ghement, Ghement Statistical Consulting Company Ltd.
		3:20 p.m.	Disc: David Steier, Deloitte Consulting
2:05 p.m.	Biostatistics Primer: Online E-Modules for Health Professionals— Kendra K. Schmid, University of Nebraska Medical Center	3:45 p.m.	Floor Discussion
2:30 p.m.	Teaching to, and Learning from, the Masses— Mine Cetinkaya-Rundel, Duke University	226 ● Mode	CC-2B Selection and Prediction for
2:55 p.m.	The What, How, and Why of Software for Teaching Statistics in the Health Sciences— ◆ Eileen C. King, Cincinnati Children's Hospital Medical Center		t Data—Invited al Indian Statistical Association, Government Statis- , SSC
3:20 p.m.	Developing Online Resources to Teach Biostatistics to Working Medical Researchers— ◆Brian Healy, Massachusetts General Hospital; Amy Shui,		: J. Sunil Rao, University of Miami Inil Rao, University of Miami
3:45 p.m.	Massachusetts General Hospital; Douglas Hayden, Massachusetts General Hospital Floor Discussion	2:05 p.m.	Spatial Generalized Linear Mixed Models in Small- Area Estimation— ♦ Mahmoud Torabi, University of Manitoba
224	CC-603 ata in Statistics Education—Invited	2:35 p.m.	Classified Mixed Model Prediction— Thuan Nguyen, Oregon Health & Science University; Jiming Jiang, UC Davis; J. Sunil Rao, University of Miami
-	Statistics in Sports, Section on Statistical Education	3:05 p.m.	Asymptotic Theory for Random Forests—+Stefan
8 .,	: Justin B. Post, North Carolina State University		Wager, Stanford University
Chair(s): Ira	cy Morris, University of Central Oklahoma	3:35 p.m.	Floor Discussion
2:05 p.m.	Sports, Forecasting, and Data-First Learning— ✦Luke Bornn, Harvard University	227	CC-608
2:30 p.m.	Ranking Sports Teams: More Than Just a Statistics Project—✦Michael A. Rutter, Penn State Erie, The Behrend College	Improvir	king Better Treatment Decisions: ng Causal Inference in Patient-Centered ntive Effectiveness Research—Invited
2:55 p.m.	Increasing Undergraduate Student Knowledge and Interest Using a Sports Stats Club— ♦Justin B. Post, North Carolina State University	Health Polic Organizer(s)	cy Statistics Section, Biometrics Section : Douglas P. Landsittel, University of Pittsburgh y Morton, University of Pittsburgh
3:20 p.m.	Data Wrangling for the Lahman—✦Ben Baumer, Smith College	2:05 p.m.	Methods for Comparative Effectiveness Analyses
3:45 p.m.	Floor Discussion		in a High-Dimensional Covariate Space with Few Events—✦Jessica Myers Franklin, Brigham and Women's Hospital; Wesley Eddings, Brigham
225 CC-617 ■ ● Project Planning and Management for Statistical Consultants: Tools for Success— Invited Section on Statistical Consulting, Statistics Without Borders,			and Women's Hospital; Peter Austin, Institute for Clinical Evaluative Sciences; Elizabeth Stuart, Johns Hopkins Bloomberg School of Public Health ; Robert Glynn, Brigham and Women's Hospital; Sebastian Schneeweiss, Brigham and Women's Hospital
Committee on Applied Statisticians Organizer(s): MaryJo O. Smith, Ypsilon Associates		2:25 p.m.	Collaborative Targeted Maximum Likelihood Estimator (CTMLE) in Observational Studies—

Organizer(s): MaryJo O. Smith, Ypsilon Associates Chair(s): MaryJo O. Smith, Ypsilon Associates

✦ Mark Johannes van der Laan, UC Berkeley;

Sam Lendle, UC Berkeley; Sebastian Schneeweiss, Brigham and Women's Hospital

- 2:45 p.m. Modeling Strategies for Patient-Centered Comparative Effectiveness Research—◆ Douglas P. Landsittel, University of Pittsburgh; Sally Morton, University of Pittsburgh; Joyce Chang, University of Pittsburgh; Elan Cohen, University of Pittsburgh; Andrew Topp, University of Pittsburgh
- 3:05 p.m. Using Observational Data for Comparative Effectiveness Research: An Empirical Assessment—
 ◆ Issa J. Dahabreh, Brown University
- 3:25 p.m. Disc: Miguel Hernan, Harvard University
- 3:45 p.m. Floor Discussion

228 CC-203 ■ ● Big Data of Customer Analytics in the Era of Social Media—Invited

Section on Statistics in Marketing, Statistics in Business Schools Interest Group, Government Statistics Section, Business and Economic Statistics Section

Organizer(s): Vyacheslav Lyubchich, University of Maryland Center for Environmental Science; Yulia R. Gel, The University of Texas at Dallas

Chair(s): Lilia L. Ramirez Ramirez, Instituto TecnolÚgico AutÛnomo de MÈxico

- 2:05 p.m. Big Data and Customer Analytics in the Era of Social Media—◆ David Stodder, TDWI
- 2:30 p.m. Transaction Attributes and Customer Valuation— ✦ Michael Braun, Southern Methodist University; David Schweidel, Emory University; Eli Stein, Harvard University
- 2:55 p.m. Real-Time Predictive Analytics for Clinical Decision Support—◆Brian Lucena, PCCI
- 3:20 p.m. Customer Intelligence Predictive Models Targeting Customer Attrition in Credit Unions—✦Vyacheslav Lyubchich, University of Maryland Center for Environmental Science; Yulia R. Gel, The University of Texas at Dallas
- **3:45 p.m.** Floor Discussion

TCC-101

Bayesian Variable Selection for Complex and High-Dimensional Data—Invited

Section on Statistical Computing, Section on Bayesian Statistical Science, International Society for Bayesian Analysis (ISBA)

Organizer(s): Juhee Lee, UC Santa Cruz Chair(s): Juhee Lee, UC Santa Cruz Augmentation—✦ Merlise Clyde, Duke University; Michael Lindon, Duke University

2:35 p.m. Scalable Bayesian Variable Selection—◆ Feng Liang, University of Illinois at Urbana-Champaign; Jin Wang, University of Illinois at Urbana-Champaign; Yuan Ji, The University of Chicago; Yitan Zhu, Northshore University HealthSystem 3:05 p.m. Variable Selection for BART: An Application to Gene Regulation—Justin Bleich, University of

Gene Regulation—Justin Bleich, University of Pennsylvania; Edward I. George, The Wharton School; ◆ Shane T. Jensen, University of Pennsylvania; Adam Kapelner, Queens College

3:35 p.m. Floor Discussion

Topic-Contributed Sessions 2:00 p.m.—3:50 p.m.

230

CC-307

■ ● Bayesian Methods in the Cognitive and Behavioral Sciences—Topic-Contributed Section on Bayesian Statistical Science, International Society

for Bayesian Analysis (ISBA)

Organizer(s): Mario Peruggia, The Ohio State University Chair(s): Mario Peruggia, The Ohio State University

2:05 p.m.	Regularized Brain Reading with Shrinkage and Smoothing—✦Leila Wehbe; Aaditya Ramdas, Carnegie Mellon University; Rebecca Steorts, Duke University; Cosma Shalizi, Carnegie Mellon University
2:25 p.m.	A Bayesian Race Model for Characterizing Recognition Memory Performance—✦ Trisha Van Zandt, The Ohio State University; Sungmin Kim, Google; Kevin Potter, The Ohio State University; Peter F. Craigmile, The Ohio State University; Mario Peruggia, The Ohio State University
2:45 p.m.	The Need for Bayesian Hierarchical Models in Cognition: Assessing Subliminal Priming—◆Jeff Rouder, University of Missouri; Richard Morey, Cardiff University
3:05 p.m.	A Bayesian Framework for Publication Bias Mitigation Using Behavioral Process Models— Joachim Vandekerckhove; Maime Guan, UC Irvine
3:25 p.m.	Incorporating Covariates into Hierarchical Mixed Membership Stochastic Blockmodels— + Tracy Sweet,
3:45 p.m.	Floor Discussion

229

^{2:05} p.m. Accelerating Bayesian Variable Selection and Shrinkage Through Orthogonal Data

GENERAL PROGRAM SCHEDULE

Monday

● Themed Session ■ Applied Session ◆ Presenter CC-Washington State Convention Center S-Sheraton Seattle GH-Grand Hyatt TCC-The Conference Center

Trials to A Science— Biopharmac Diagnostics Organizer(s): of Public Hea	ael Rosenblum, Johns Hopkins Bloomberg School of	Endpoint Alternativ Trials—T Internationation Organizer(s):	CC-201 t Developments in Analyzing Survival t Adjusting for Treatment Switching/ ve Therapy in Late-Phase Oncology Topic-Contributed al Chinese Statistical Association, Biometrics Sec- Eileen Liao, Takeda Pharmaceuticals ruan Yang, Takeda Pharmaceuticals
2:05 p.m.	Selection Bias in Adaptive Enrichment Designs— ✦Noah Simon, University of Washington	2:05 p.m.	MSM Versus IPCW in Survival Analysis for Adjusting Confounding Due to Taking Alternative Therapy in Phase III Oncology Clinical Trials—
2:25 p.m.	A Prospective Bayesian Adaptive Trial with Hierarchical Borrowing from a Prior Single Arm Study—	2:25 p.m.	 Jing Xu, Takeda Pharmaceuticals Comparing Several Recensoring Methods of RPSFT Model for the Analysis of OS Data Adjusted for Treatment Switching in Phase III Clinical Trials— Jason Yuan, Agios Pharmaceuticals; Connie Lee,
2:45 p.m.	Robust Methods for Improving Power in Adaptive Enrichment Designs by Leveraging Prognostic Baseline Variables and Short-Term Outcomes— Tianchen Qian ,	2:45 p.m.	Takeda Pharmaceuticals Sensitivity Analyses Adjusting Treatment Crossover for Survival Estimate: A Case Study—Kathy Zhang, Medivation, Inc.; Ying Tian, Biogen; ✦Alan Rong,
3:05 p.m.	Adaptive Design Practice at CDRH, January 2007–May 2013— * Xiting Yang, FDA; Laura Thompson, FDA	3:05 p.m.	Astellas; Hua Yu, Biomarin; Xuesong Guan, Amgen Using Knowledge of the Data Structure in
3:25 p.m.	Disc: Sarah Emerson, Oregon State University	5.05 p.m.	Applications of the Parametric G-Formula—
3:45 p.m.	Floor Discussion	3:25 p.m.	Disc: Guoxing Greg Soon, FDA/CDER/DB
232	CC-609	3:45 p.m.	Floor Discussion
■ ● Adaptive Multi-Stage Clinical Trials with Unblinded Sample Size Re-Estimation: Overview, Recent Development in Methods, and Their Implementation—Topic-Contributed Biopharmaceutical Section, Biometrics Section Organizer(s): Yili Pritchett, Astellas Pharma Global Development Chair(s): Yili Pritchett, Astellas Pharma Global Development		Novel Me Contribu Section on S Section, Go Organizer(s):	CC-620 sing Data and Imputation Techniques: ethods and Applications—Topic- ted Statistics in Epidemiology, Mental Health Statistics vernment Statistics Section, Biometrics Section . Yi Pan, CDC nothy A. Green, CDC
2:05 p.m.	Unblinded Sample-Size Reassessment in Time-to- Event Clinical Trials— ♦ Dominic Magirr ,		
2:25 p.m.	Implementation of Sample Size Re-Estimation Designs in Confirmatory Clinical Trials— + Eva Miller, InVentiv Health Clinical	2:05 p.m.	Comparison of Two Approaches for Imputing a Composite Categorical Variable—✦Yi Pan, CDC; Ruiguang Song, CDC; Yulei He, CDC; Mi Chen, CDC
2:45 p.m.	'Promising Zone' Design Case Studies— ♦ Zoran Antonijevic,	2:25 p.m.	Generalized Estimating Equations (GEE) for Missing Longitudinal Data with High-Dimensional

2:45 p.m.

- 3:05 p.m. Exact Confidence Intervals and Unbiased Point Estimates for Adaptive Multi-Stage Clinical Trials—✦Cyrus Mehta, Cytel Inc.; Ping Gao, The Medicines Company; Lingyun Liu, Cytel Inc.
- **3:25 p.m.** Floor Discussion

3:05 p.m. Identifiability Conditions for Nonignorably Missing Binary Outcome Data—✦Jiwei Zhao, SUNY Buffalo

Erin Dienes, CDC/NCHS

Covariates— + Ming Wang, Penn State

Imputation Model Checking Using Propensity

Scores—✦Yulei He, CDC; Guangyu Zhang, CDC;

- Recurrent Events Missing Response: When Can 3:25 p.m. We Ignore It? Hypoglycemic Events Analysis via Recurrent Time-to-Event (HEART) Models-✦ Haoda Fu, Eli Lilly and Company
- Floor Discussion 3:45 p.m.

235

CC-3A

Savage Awards Session—Topic-Contributed

International Society for Bayesian Analysis (ISBA), Section on Bayesian Statistical Science, International Society for Bayesian Analysis (ISBA)

Organizer(s): Wesley O. Johnson, UC Irvine

Chair(s): Judith Rousseau, UniversitÈ Paris-Dauphine/CREST

- 2:05 p.m. Bayesian Modeling of Interactions in Structured Heterogeneous Data (Toward Applications in Integrative Biology) — Masanao Yajima, Fred Hutchinson Cancer Research Center
- Markov Chain Monte Carlo for Continuous-Time 2:25 p.m. Discrete-State Systems-+Vinayak Rao, Purdue University; Yee Whye Teh, University of Oxford
- Fast Bayesian Factor Analysis via Automatic Rotations 2:45 p.m. to Sparsity-+Veronika Rockova, University of Pennsylvania; Edward I. George, The Wharton School
- Approaches in Bayesian Graphical Modeling-3:05 p.m. ♦ Christine Peterson,
- Bayesian Inference for High-Dimensional Models: 3:25 p.m. Convergence Properties and Computational Issues- Sayantan Banerjee, MD Anderson Cancer Center; Subhashis Ghoshal, North Carolina State University
- Floor Discussion 3:45 p.m.

236 **CC-304** Statistics: Real-Life Decisions—Topic-Contributed

SSC

Organizer(s): Ivor Cribben, University of Alberta Chair(s): Ivor Cribben, University of Alberta

- Optimal Allocation of Limited Resources: Adaptive 2:05 p.m. Two-Phase Sampling Designs for Biomarker Studies-+ Michael McIsaac, Queen's University
- The Statistical Applications of Functional Data 2:25 p.m. Analysis in Physical Activity Studies—**Tyler** Williamson, University of Calgary; Haocheng Li, University of Calgary; John Staudenmayer, University of Massachusetts; Sarah Kozey-Keadle, National Cancer Institute; Raymond Carroll, Texas A&M University

	2:45 p.m.	Robust Discriminant Analysis Models for Multivariate Non-Normal Repeated Measures Data— ◆ Tolulope Sajobi, University of Calgary; Lisa Lix, University of Manitoba; Yukun Zhang, University of Calgary
4	3:05 p.m.	Assessing the Impact of Genotype Imputation on Genome-Wide Meta-Analysis—✦Elif Acar, University of Manitoba; Emmanuel Omondi, University of Basel
I	3:25 p.m.	Detecting Sea Water Migration in Fish of the Canadian Arctic— Martin Lysy, University of Waterloo
	3:45 p.m.	Floor Discussion

237 **CC-211** Leadership and Women in Statistics-**Topic-Contributed**

Social Statistics Section, Government Statistics Section, International Indian Statistical Association, Joint Committee on Women in the Mathematical Sciences, Caucus for Women in Statistics, Statistics Without Borders, Section on Statistical Consulting, Scientific and Public Affairs Advisory Committee

Organizer(s): Marilyn Seastrom, National Center for Education Statistics Chair(s): Nancy Flournoy, University of Missouri - Columbia

2:05 p.m.	Leadership and Women in Statistics— ◆ Sowmya R. Rao, University of Massachusetts Medical School
2:25 p.m.	Competencies Needed for Statistics Leadership from an International Perspective—✦Motomi Mori, Oregon Health & Science University
2:45 p.m.	Women Leaders in Federal Statistics— ♦ Marilyn Seastrom, National Center for Education Statistics
3:05 p.m.	A Case Study of Natural Leadership in Statistics: Elizabeth L. Scott— Amanda Golbeck, University of Montana
3:25 p.m.	The Rise to Leadership and Professional Organization Membership— + Lee-Ann Hayek, Smithsonian Institution
3:45 p.m.	Floor Discussion

238

CC-4C1

Helping Our Communities Make Better **Decisions Through Community-Based** Learning in the Classroom—Topic-Contributed Scientific and Public Affairs Advisory Committee, Section on **Statistical Education, Statistics Without Borders**

Organizer(s): Kelly S. McConville, Swarthmore College Chair(s): Kelly S. McConville, Swarthmore College

2:05 p.m. Who Takes CBL Courses in Statistics? Could Selection Bias Be a Good Thing?— Lynne Schofield, Swarthmore College

GENERAL PROGRAM SCHEDULE Seattle JSM 2015

2:25 p.m.	Statistical Consulting and Academic Civic Engagement— + Laura Chihara, Carleton College
2:45 p.m.	Expanding Undergraduate Research Opportunities Beyond Academia—✦Debra Hydorn, University of Mary Washington
3:05 p.m.	Every Vote Counts: Student-Conducted Exit Polls—
3:25 p.m.	Research into Increasing Voter Turnout— + Bivin Sadler, Southern Methodist University; Alan Elliott, Southern Methodist University

Floor Discussion 3:45 p.m.

239

CC-205

Massive and Missing Sampling Frames— **Topic-Contributed**

Survey Research Methods Section, International Chinese Statistical Association, Government Statistics Section

Organizer(s): Karl Rohe, University of Wisconsin - Madison Chair(s): Andrew C. Thomas, University of Florida

2:05 p.m.	Massive and Missing Sampling Frames— Daniel Ting, Facebook
2:25 p.m.	Sketches for Stratified Sampling— Jack Gorham, Stanford University
2:45 p.m.	A Critical Threshold for Design Effects in Respondent-Driven Sampling—✦Karl Rohe, University of Wisconsin - Madison
3:05 p.m.	Branching Process Tools for Exploring Respondent- Driven Sampling— Bret Hanlon, University of Wisconsin; Karl Rohe, University of Wisconsin - Madison
3:25 p.m.	Generalizing the Network Scale-Up Method: A New Estimator for the Size of Hidden Populations— ◆ Dennis M. Feehan, Princeton University; Matthew J. Salganik, Princeton University
3:45 p.m.	Floor Discussion

Topic-Contributed Panels 2:00 p.m.—3:50 p.m.

240 **CC-606** • GAISE into the Future: Updating a Landmark Report for an Increasingly Data-Centric World—Topic-Contributed **Section on Statistical Education**

Organizer(s): Michelle Everson, The Ohio State University Chair(s): Michelle Everson, The Ohio State University

- Panelists: ◆ Rob Carver, Stonehill College
 - ◆ John Gabrosek, Grand Valley State University
 - ✦Megan Mocko, University of Florida
 - ✦Paul Velleman, Cornell University
 - ◆ Beverly Wood, Indian River State College

Floor Discussion 3:45 p.m.

	241 CC-206
	• Crowd-Sourcing Big Data from Smartphone
	Apps for Transportation Research: Role of
	Statistics and Challenges—Topic-Contributed
,	Government Statistics Section, International Indian Statistical Association, Transportation Statistics Interest Group
	Organizer(s): Stacey Bricka, Texas Transportation Institute
	Chair(s): Linda Boyle, University of Washington
	Panelists:
	✦Arash Mirzaei, North Central Texas Council of Governments
	✦ Elaine Murakami, Federal Highway Administration
	✦ Bianica Pires, Virginia Tech
	✦Tianjia Tang, Federal Highway Administration

3:45 p.m. Floor Discussion

Contributed Sessions 2:00 p.m.—3:50 p.m.

242

CC-214

Time Series: Autoregressive Processes, Seasonality, and Unit Roots—Contributed Business and Economic Statistics Section, Government Statistics Section

Chair(s): Zachary H. Seeskin, Northwestern University

	2:05 p.m.	A Moving Window Approach to Model-Based Seasonal Adjustment—
1	2:20 p.m.	Concurrent Seasonal Adjustment of State and Metro Payroll Employment Series—✦Steven Mance, Bureau of Labor Statistics
	2:35 p.m.	To Revise or Not to Revise? Investigating the Behavior of X-13ARIMA-SEATS Seasonal Adjustment Revisions as New Series Values Are Added—✦Nicole Czaplicki, U.S. Census Bureau; Kathleen McDonald-Johnson, U.S. Census Bureau

● Themed Session 🔳 Applied Session 🔶 Presenter 🛛 CC-Washington State Convention Center S-Sheraton Seattle GH-Grand Hyatt TCC-The Conference Center

2:50 p.m.	On Seasonality: Comparing X-13ARIMA-SEATS Diagnostics—✦Demetra Lytras, U.S. Census Bureau	3
3:05 p.m.	Test Seasonal Unit Root with Seasonal Block Bootstrap—✦Nan Zou, UC San Diego; Dimitris Politis, UC San Diego	
3:20 p.m.	Bootstrap-Assisted Unit Root Testing with Piecewise Locally Stationary Errors—	3:
3:35 p.m.	Incentive Compatibility of Possible Sharing Arrangements in ARMA Supply Chains—✦ Vladimir Kovtun, Yeshiva University Sy Syms School of Business; Avi Giloni, Sy Syms School of Business; Clifford Hurvich, New York University Stern School of Business	2

243 **CC-610** Imaging, Clustering, Dimension Reduction, and Latent Variables-Contributed

Mental Health Statistics Section, International Chinese Statistical Association

Chair(s): Su Chen, University of Memphis

2:05 p.m.	Modeling Placebo Response Using Multiple Functional Predictors— Thaddeus Tarpey ,		
Wright State University; Eva Petkova, Ne			
	University School of Medicine; R. Todd Ogden,		
	Columbia University; Adam Ciarleglio, New York		
	University; Bei Jiang, Columbia University/New		
	York University		

Modeling Placebo Response Using EEG Data-2:20 p.m. ◆ Bei Jiang, Columbia University/New York University; Eva Petkova, New York University School of Medicine; Thaddeus Tarpey, Wright State University; R. Todd Ogden, Columbia University

- Signal Extraction from an Innovative Noninvasive 2:35 p.m. Muscular Dystrophy Biomarker Using Functional Mixed-Effects Models—**♦**Kush Kapur, Boston Children's Hospital; Basil Darras, Boston Children's Hospital; Seward Rutkove, Beth Israel **Deaconess Medical Center**
- A Flexible Approach for Modeling Treatment 2:50 p.m. Response with Images as Modifiers of Treatment Effect: An Application to Data from a Clinical Trial for Treatment of MDD—+Adam Ciarleglio, New York University; Eva Petkova, New York University School of Medicine; Thaddeus Tarpey, Wright State University; R. Todd Ogden, Columbia University
- Clustering Neurons in a Microcircuit by Firing 3:05 p.m. Patterns-+Jordan Rodu, Carnegie Mellon University; Dylan Small, University of Pennsylvania; Shane T. Jensen, University of Pennsylvania

:20 p.m. Graph Theoretic Analysis of Structural Connectivity Across the Spectrum of Alzheimer's Disease: The Importance of Graph Creation Methods-+ David Ruth, U.S. Naval Academy; David Phillips, U.S. Naval Academy; Alec McGlaughlin, U.S. Naval Academy; Leah Jager, The Johns Hopkins University; Anja Soldan, The Johns Hopkins University

Autoregressive Latent Class Models for Longitudinal :35 p.m. Count Data—♦Nicholas C. Henderson, University of Wisconsin - Madison; Paul J. Rathouz, University of Wisconsin - Madison

244 **CC-308** Advances in Bayesian Variable Selection-Contributed

Section on Bayesian Statistical Science, International Society for Bayesian Analysis (ISBA)

Chair(s): Yingbo Li, Clemson University

2:05 p.m. On the Sparse Bayesian Learning of Linear Models-Chia Chye Yee, University of Michigan; Yves Atchade, University of Michigan Variable Selection Through Penalized Credible 2:20 p.m. Regions Based on Optimal Dirichlet-Laplace Shrinkage Priors— Yan Zhang, North Carolina State University; Howard Bondell, North Carolina State University Bayesian Penalized Regression— Ding Xiang, 2:35 p.m. University of Minnesota; Galin Jones, University of Minnesota 2:50 p.m. Bayesian Variable Selection with Dependent Priors for Regularization Parameters— Changgee Chang, Emory University; Suprateek Kundu, Emory University; Qi Long, Emory University The Horseshoe+ Estimator of Ultra-Sparse Signals-3:05 p.m. ◆ Jyotishka Datta, Duke University/SAMSI; Anindya Bhadra, Purdue University; Nicholas G. Polson, The University of Chicago; Brandon Willard, The University of Chicago 3:20 p.m. Bayesian Variable Selection for Binary Outcomes in High-Dimensional Settings-+Amir Nikooienejad, Texas A&M University; Wenyi Wang, MD Anderson Cancer Center; Valen E. Johnson, Texas A&M University Bayesian Multiplicity Adjustment in Selection and 3:35 p.m. Partitioning Problems-+Dan Spitzner, University of Virginia

Seattle JSM 2015 GENERAL PROGRAM SCHEDULE

● Themed Session 🔳 Applied Session 🔶 Presenter 🛛 CC-Washington State Convention Center S-Sheraton Seattle 🛛 GH-Grand Hyatt TCC-The Conference Center

245 CC-210 Working with Missing Data: Nonresponse, Imputation, and Suppressed Data—Contributed **Government Statistics Section** Chair(s): Barbara Robles, Board of Governors of the Federal Reserve System

- Exploring Patterns of and Predicting Nonresponse 2:05 p.m. in the Occupational Employment Statistics (OES) Survey—◆Tian Luo, Bureau of Labor Statistics; Amar Mann, Bureau of Labor Statistics; Richard J. Holden, Bureau of Labor Statistics
- Capturing Additional Variability Introduced by 2:20 p.m. Imputation Within the Agricultural Resource Management Survey—◆ Darcy Miller, NASS; Andrew Dau, NASS
- Using Imputation to Combine Samples with Different 2:35 p.m. Survey Instruments— Adam Bee, U.S. Census Bureau; Jonathan Rothbaum, U.S. Census Bureau
- 2:50 p.m. Reducing the Infeasibility and Oversuppression for M-LP Cell Suppression—◆Bei Wang, U.S. Census Bureau
- Current Employment Statistics by Size Class Using 3:05 p.m. Base-Size Definitions—♦Nicholas Fett, Bureau of Labor Statistics
- 3:20 p.m. An Iterative Cut-Off Sampling Method Applied to an Annual Oil and Gas Reserves Report-+Jason Worrall, U.S. Department of Energy; Samson Adeshiyan, Department of Energy
- 3:35 p.m. Treatment of Missing Prices in Seasonal Products in the NCPI Base October 2013-Sep 2014 = 100-◆ Pablo Faifman, INDEC; Sebastian Gonzalez, INDEC; Norberto Itzcovich, INDEC

246

CC-611

Important Issues in Clinical Trials, Meta-Analysis, and Diagnostic Medicine— Contributed

Health Policy Statistics Section, Biometrics Section Chair(s): A. James O'Malley, Dartmouth College

- A Look at Multivariate Meta-Analysis— Joseph 2:05 p.m. Cappelleri, Pfizer Inc. 2:20 p.m. Implications of Self-Reported Dietary Intake Measured with Error in Longitudinal Lifestyle Intervention Trials— Juned Siddique, Northwestern University Randomization Inference and Sensitivity Analysis 2:35 p.m. with Binary Outcomes in Matched Observational
- Studies Through Integer Programming—**Colin** Fogarty, The Wharton School; Dylan Small, University of Pennsylvania; Mark E. Mikkelsen,

University of Pennsylvania; Pixu Shi, University of Pennsylvania

- 2:50 p.m. Least Squares ROC Method for Tests with the Absence of the Gold Standard—✦Liansheng Tang, NIH Clinical Center/George Mason University; Minh Huynh, IMPAQ International, LLC; Leighton Chan, NIH Clinical Center; John Collins, NIH Clinical Center; Ao Yuan, NIH; Xuan Che, NIH **Clinical Center**
- How to Reliably Quantify the Scientific Soundness 3:05 p.m. of Quality Measures? A Monte Carlo Simulation Attempt-Fei Xing, Mathematica Policy Research; Sheng Wang, Mathematica Policy Research
- 3:20 p.m. Adaptive HIV Classification in Malawi Using Particle Swarm Optimization— Sitaram Vangala, UCLA; Chi-hong Tseng, UCLA; Weng Kee Wong, UCLA; Risa Hoffman, UCLA; Alan Schooley, UCLA
- CORE/NON-CORE Configuration Within BIG-3:35 p.m. DATA Analytics—**+**Turkan Kumbaraci Gardenier, Pro-File Computer Institute; George H. Gardenier, Postdoctoral Fellow; John S. Gardenier, National Center for Health Statistics (Retired)

247 Advances in Spatio-Temporal Modeling-Contributed

Section on Statistics and the Environment

Chair(s): Dan Cooley, Colorado State University

2:05 p.m.	Spatio-Temporal Models for Animal Social Structure— + Henry Scharf, Colorado State University; Mevin Hooten, Colorado State University; Devin Johnson, NOAA National Marine Mammal Lab; Josh London, NOAA National Marine Mammal Lab
2:20 p.m.	Dynamic Models of Animal Movement with Spatial Point Process Interactions—◆James Russell, Penn State; Ephraim Hanks, Penn State; Murali Haran, Penn State
2:35 p.m.	Spatio-Temporal Cyclostationary Models of Solar Irradiance—✦Charlotte Haley, Argonne National Laboratory
2:50 p.m.	A Spatio-Temporal Approach to Evolution of Spatial Homogeneity of Monsoon Extremes Over India—✦Subhomoy Ghosh, National Institute of Standards and Technology; Buddhananda Banerjee, Indian Institute of Science Education and Research
3:05 p.m.	Spatio-Temporal Modeling of Temperature Fields in the Pacific Northwest—✦Camila Casquilho- Resende; Nhu Le, BC Cancer Agency; James Zidek, The University of British Columbia

CC-306

● Themed Session ■ Applied Session ◆ Presenter CC-Washington State Convention Center S-Sheraton Seattle GH-Grand Hyatt TCC-The Conference Center

3:20 p.m. 3:35 p.m.	Beta-Binomial Kriging: An Alternative Model for Spatial Rates—✦Aimee Schwab, Xavier University; David Marx, University of Nebraska - Lincoln Block Prediction Intervals for Non-Gaussian Random Fields—✦Victor De Oliveira, The University of Texas at San Antonio; Bazoumana Kone, PPD	2:50 p.m.	Research Center; Trevor Bedford, Fred Hutchinson Cancer Research Center Identity by Descent Analysis Reveals Fine-Scale Population Structure in Crete—✦Anna Plantinga, University of Washington; Fotis Tsetsos, Democritus University of Thrace; Peristera Paschou, Democritus University of Thrace; Petros
Section on S	CC-619 Genetic Epidemiology—Contributed Statistics in Epidemiology, Biometrics Section tin Long, West Virginia University	3:05 p.m.	Drineas, Rensselaer Polytechnic Institute; Brian Browning, University of Washington; George Stamatoyannopoulos, University of Washington Test for Rare Variant Effects on Secondary Traits in Case-Control Sequencing Studies—◆Godwin Yung, Harvard School of Public Health; Xihong Lin,
2:05 p.m. 2:20 p.m.	Nonparametric Estimation of Recent Demographic History from Segments of Identity by Descent— ◆Sharon Browning, University of Washington; Brian Browning, University of Washington Improving Estimates of Biological Age Using Ensemble-Based Prediction Models in Genomic Data Applications—◆Wendy Shih, UCLA Fielding School of Public Health; Steve Horvath, UCLA	3:20 p.m. 3:35 p.m.	 Harvard School of Public Health; Seunggeun Lee, University of Michigan Function-on-Scalar Regression for Next-Generation Sequencing Studies—◆Olga Vsevolozhskaya; Dmitri Zaykin, National Institute of Environmental Health Sciences; Qing Lu, Michigan State University Prioritizing Hypothesis Tests for High-Throughput
2:35 p.m.	Detailed Antigenic Dynamics of Influenza Virus Revealed by Bayesian Phylogenetic Clustering— ✦Charles Y.K. Cheung, Fred Hutchinson Cancer		Data—✦Paul Schliekelman, University of Georgia; Sangjin Kim, University of Georgia



AMERICAN INSTITUTES FOR RESEARCH®

Making research relevant has been The American Institutes for Research's principal focus since it was established more than 69 years ago. AIR applies science to address real-world issues on behalf of clients that include federal and state agencies, international development agencies and foreign countries, leading foundations, school districts, and private businesses.

AIR offers an innovative, collaborative environment where motivated professionals can apply their talent, education and curiosity in solving some of society's most significant problems and in improving the quality of life for all people.

We offer exciting career opportunities to professionals in disciplines such as statistics, economics, education, computer science, psychometrics, measurement, and related behavioral/social science studies. Enjoy great benefits, highly competitive salaries, and a collaborative team oriented workplace that promotes growth, development, and creativity.

To learn more and apply, visit:

www.air.org

EOE

Proud supporters of the Joint Statistical Meetings. Please stop by booth #211 in the JSM Exhibit Hall.

GENERAL PROGRAM SCHEDULE

● Themed Session 🔳 Applied Session 🔶 Presenter 🛛 CC-Washington State Convention Center S-Sheraton Seattle GH-Grand Hyatt TCC-The Conference Center

249 CC-213 Statistical Methods for Neuroimaging Data Analysis I—Contributed

Section on Statistics in Imaging, Biometrics Section Chair(s): Daniel Rowe, Marquette University

- Dynamic Network Analysis in Resting-State fMRI 2:05 p.m. for Alzheimer's Disease—♦ Heather Shappell; Yorghos Tripodis, Boston University; Ronald J. Killiany, Boston University; Eric Kolaczyk, Boston University
- A Bayesian Signal-Detection Procedure for Rotation-2:20 p.m. Space Random Fields-+Mozhdeh Forghani, UC Irvine; Khalil Shafie, University of Northern Colorado
- Some Likelihood Ratio Tests for Signal Detection 2:35 p.m. from fMRI Brain Images-+Khalil Shafie, University of Northern Colorado
- 2:50 p.m. Two-Stage Dose and Reconstruction Screening Study Design for Use in Human Observer Studies-◆ Rickey Carter, Mayo Clinic; Adam Bartley, Mayo Clinic; Alicia Toledano, Biostatistics Consulting, LLC; Cynthia McCollough, Mayo Clinic; Joel Fletcher, Mayo Clinic
- Nonparametric Variogram Modeling with Hole Effect 3:05 p.m. Structure in Analyzing the Spatial Characteristics of fMRI Data—+Jun Ye, The University of Akron; Nicole A. Lazar, University of Georgia; Yehua Li, Iowa State University
- 3:20 p.m. Fast Integrated Genetic Effect Investigation on Imaging Data Using Weighted Score Test via Functional Mixed Effects Model-+Ja-An Lin, The University of North Carolina at Chapel Hill; Joseph Ibrahim, The University of North Carolina; Hongtu Zhu, The University of North Carolina at Chapel Hill; Hongtu Zhu, The University of North Carolina at Chapel Hill
- Low-Rank Matrix Regression Models for Large-3:35 p.m. Scale Imaging Genetic Data— Dehan Kong, The University of North Carolina at Chapel Hill; Baiguo An, The University of North Carolina at Chapel Hill; Hongtu Zhu, The University of North Carolina at Chapel Hill

250

Nonresponse—Contributed

Survey Research Methods Section, Government Statistics Section, Committee on Applied Statisticians

Chair(s): Andrew White, National Center for Education Statistics

2:05 p.m. Nonresponse Analysis for School Surveys-✦ Ronaldo Iachan, ICF International: Maria Profiryakova, ICFI; Kurt Peters, ICFI

- 2:20 p.m. Assessing Nonresponse Bias and the Efficacy of Weighting Class Adjustments in a Survey of Adult Educational Attainment with a Nonresponse Follow-Up Sample-+ Michael Jackson, American Institutes for Research
- Nonresponse Bias Study Approaches for Equal 2:35 p.m. Opportunity Survey—♦ Eric Falk, Research, Surveys, and Statistics Center; David McGrath, DOD/DMDC
- 2:50 p.m. Longitudinal Patterns of Nonresponse Bias in the Current Population Survey-+John Dixon, Bureau of Labor Statistics
- 3:05 p.m. Reducing Unit Nonresponse in Controlled Access Situations: An Experimental Study in South Korea-◆ Sun Woong Kim, Dongguk University; Woo-Hyun Yoo, Dongguk University; Eun-Hee Choi, Dongguk University; Young-Je Woo, Dongguk University; Sun-Young Lee, Dongguk University; Ha-na Lee, Dongguk University
- A Method to Assess Nonresponse Bias During 3:20 p.m. Fieldwork—◆ Peter Smith, University of Southampton; Solange Correa, University of Southampton; Gabriele Durrant, University of Southampton
- 3:35 p.m. Response Rates Using Mass Mailing Tools in the NORC at the University of Chicago; Rachel Carpenter, NORC at the University of Chicago; Lauren Bishop, NORC at the University of Chicago; Angela Klipp, NORC at the University of Chicago

CC-2A

Monday

Area-Based Samples—Contributed

Survey Research Methods Section, Government Statistics Section

Chair(s): Rachel Harter, RTI International

251

arge- ng, el Hill; ina at of North	2:05 p.m.	Improving Inferences from RDS Data by Incorporating Geo-Reference Information—◆Bree Munoz, RTI International; Mario Chen, FHI 360 Kate MacQueen, FHI 360	
CC-204	2:20 p.m.	Spatial-Temporal Multivariate Sampling Design for the June Area Survey—✦Stephanie Zimmer, RTI International; Zhengyuan Zhu, Iowa State University; Sarah Nusser, Iowa State University;	
		Jonathan Lisic; Hejian Sang, Iowa State University	
stics Sec-	2:35 p.m.	Geo-Sampling: Refining the Grid-Based Sampling Method Using Geographic Information	
utistics		Systems Layers and Spatial Data—Safaa Amer, RTI International; Justine Allpress, RTI International; Mark Bruhn, RTI International; Iames Ceika, BTI International	
		James Cajka, RTI International	
ria	2:50 p.m.	Using Census Public Use Microdata Areas (PUMAs) as Primary Sampling Units in Area Probability	

● Themed Session ■ Applied Session ◆ Presenter CC-Washington State Convention Center S-Sheraton Seattle GH-Grand Hyatt TCC-The Conference Center

253

Household Surveys-Joseph McMichael, RTI International; + Patrick Chen, RTI International

- Enhancing the June Agricultural Survey Pre-3:05 p.m. Screening Through the Use of County Assessor's Information-+Denise Abreu, USDA; Matt Deaton, USDA/NASS; Wendy Barboza, USDA/ NASS
- Review of the 2015 Sample Redesign of the 3:20 p.m. Consumer Expenditures Survey— Danielle Neiman, U.S. Census Bureau; Susan King, Bureau of Labor Statistics; David Swanson, Bureau of Labor Statistics; Stephen Ash, U.S. Census Bureau; Jacob Enriquez, U.S. Census Bureau; Joshua Rosenbaum, U.S. Census Bureau

Floor Discussion 3:35 p.m.

CC-212 252 Methodology: Model Fit—Contributed

Social Statistics Section, Government Statistics Section Chair(s): Graton M.R. Gathright, U.S. Census Bureau

- The Case for Curves: Why Statisticians Should Be 2:05 p.m. Looking for Nonlinear Effects—+Jason Osborne, University of Louisville; Holley Pitts, University of Louisville
- Latent Variable Model Selection for Binary Response 2:20 p.m. Data with Application in Educational and Psychiatric Data—♦Yunxiao Chen, Columbia University
- Lack-of-Fit Diagnostics Based on Standardized 2:35 p.m. Residuals and Orthogonal Components of Pearson's Chi-Square—✦Maduranga Kasun Dassanayake, Arizona State University; Mark Reiser, Arizona State University
- Evaluation of Training Programs by Exploiting 2:50 p.m. Secondary Outcomes in Principal Stratification Frameworks: The Case of Luxembourg-+Michela Bia, Evaluation Unit, LISER (CEPS/Instead); Fan Li, Duke University; Andrea Mercatanti, Bank of Italy
- 3:05 p.m. Hierarchical Models for Assessing Reliability in Teacher Selection Instruments-+Patricia Martinkova, Institute of Computer Science AS CR/University of Washington; Dan Goldhaber, University of Washington
- 3:20 p.m. Approximated Penalized Maximum Likelihood for Exploratory Factor Analysis—**Fan Wallentin**, Uppsala University; Shaobo Jin, Uppsala University; Irini Moustaki, London School of Economics
- Incorporating Unrealized Capital Gains into Income: 3:35 p.m. Impact and Sensitivity of Different Imputation Methods-+Jeffrey Thompson, Federal Reserve Board

CC-615 Methodological Developments in Meta-

Analysis—Contributed **Biometrics Section, Government Statistics Section**

Chair(s): Mulugeta Gebregziabher, Medical University of South Carolina

Meta-Analytic Framework for Sparse K-Means to 2:05 p.m. Identify Disease Subtypes in Multiple Transcriptomic Meta-Analysis of Gene Set Enrichment Studies 2:20 p.m. Utilizing Isoform-Specific Expression— (Nathan) Li, Southern Methodist University; Xinlei (Sherry) Wang, Southern Methodist University Estimation of Random Effects in Meta-Analysis 2:35 p.m. of Gene Expression Studies-+Uma Siangphoe, Virginia Commonwealth University; Kellie J. Archer, Virginia Commonwealth University A New Approach for Detecting Gene-by-Gene 2:50 p.m. Interactions Through Meta-Analyses—**+**Yulun Liu, The University of Texas School of Public Health; Yong Chen, The University of Texas School of Public Health; Paul Scheet, MD Anderson Cancer Center 3:05 p.m. Suitable Mdoel for Meta-Analysis of Diagnostic Test—♦Jin-Hua Chen, Taipei Medical University; ShengLi Tzeng, Taipei Medical University; Chun-Shu Chen, National Changhua University of Education A Bayesian Hierarchical Model for Network Meta-3:20 p.m. Analysis of Diagnostic Tests—**×Xiaoye Ma**, University of Minnesota; Haitao Chu, University of Minnesota, Twin Cities; Yong Chen, The University of Texas School of Public Health; Joseph Ibrahim, The University of North Carolina Evaluation of Predictive Capacities of Biomarkers 3:35 p.m. Based on Research Synthesis-+Satoshi Hattori, Kurume University; Xiao-Hua Zhou, University of Washington 254 **CC-616**

Methods for Genetics and Genomics Data— Contributed **Biometrics Section**

Chair(s): Chad He, Fred Hutchinson Cancer Research Center

- Testing Repeated Measured Microbiome Data 2:05 p.m. and Phylogenetic Tree—◆Pixu Shi, University of Pennsylvania; Hongzhe Li, University of Pennsylvania
- 2:20 p.m. Classification of Metagenomic Sequences Using Markov Chain Structure—+ Chen Gao, UC Riverside; Cui Xinping, UC Riverside

Seattle **JSM 2015** GENERAL PROGRAM SCHEDULE

● Themed Session 🔳 Applied Session 🔶 Presenter 🛛 CC-Washington State Convention Center S-Sheraton Seattle 🛛 GH-Grand Hyatt TCC-The Conference Center

2:35 p.m.	A Scalable Integrative Model for Multiple Heterogeneous Genomic Data Types Under Multiple Conditions—✦Yingying Wei, The Chinese University of Hong Kong; Mai Shi, The Chinese University of Hong Kong	25 ● Sec Cha
2:50 p.m.	Biologically Realistic Models of Methylation Dynamics for Accurate Profiling— Karlene Meyer , University of South Alabama	2:05
3:05 p.m.	Rare-Variant Association Analysis Using Kullback- Leibler Distance Methods—✦Asuman Turkmen, The Ohio State University; Zhifei Yan, The Ohio State University; Yue-Qing Hu, Fudan University; Shili Lin, The Ohio State University	2:20
3:20 p.m.	Identification of Gene-Based Copy Number Variants Using Whole Exome Sequencing of Tumor Samples—✦Lun-Ching Chang, National Cancer Institute; Eric Polley, National Cancer Institute	2:35
3:35 p.m.	A New Estimating Equation Approach for Secondary Trait Analyses in Genetic Case-Control Studies— ✦ Xiaoyu Song, Columbia University; Iuliana Ionita-Laza, Columbia University; Ying Wei, Columbia University	2:50
Section on	CC-401 ental Designs I—Contributed Physical and Engineering Sciences, Quality and Pro- ection, International Indian Statistical Association	3:05
	phanie DeHart, DuPont	3:20
2:05 p.m.	Common Variance Fractional Factorial Designs for Model Comparisons— ♦ Shrabanti Chowdhury; Subir Ghosh, UC Riverside	
2:20 n m	Subir Ghosh, OC Riverside	3:35
2:20 p.m.	Experimental Designs Optimally Attuned for Time Trends—✦Camilla Sammut-Powell, University of Manchester; Alexander Donev, University of Manchester	
2:35 p.m.	Experimental Designs Optimally Attuned for Time Trends— ♦ Camilla Sammut-Powell, University of Manchester; Alexander Donev, University of	3:35 25 Ac Sec
·	Experimental Designs Optimally Attuned for Time Trends— Camilla Sammut-Powell, University of Manchester; Alexander Donev, University of Manchester Potentially Serious Problems with a Type of Blocked ANOVA Design/Analysis— Steve Verrill, USDA Forest Products Laboratory; David Kretschmann,	25 Ac Mo Sec Cha
2:35 p.m.	Experimental Designs Optimally Attuned for Time Trends— C amilla Sammut-Powell, University of Manchester; Alexander Donev, University of Manchester Potentially Serious Problems with a Type of Blocked ANOVA Design/Analysis— S teve Verrill, USDA Forest Products Laboratory; David Kretschmann, USDA Forest Products Laboratory Carryover Designs Including Washout Periods— J onathan Stallings, North Carolina State	25 Ac Mo Sec Cha 2:09
2:35 p.m. 2:50 p.m.	Experimental Designs Optimally Attuned for Time Trends— C amilla Sammut-Powell, University of Manchester; Alexander Donev, University of Manchester Potentially Serious Problems with a Type of Blocked ANOVA Design/Analysis— S teve Verrill, USDA Forest Products Laboratory; David Kretschmann, USDA Forest Products Laboratory Carryover Designs Including Washout Periods— S Jonathan Stallings, North Carolina State University Designing Test Information and Test Information in Design— S David Jones, Harvard University; Xiao-	25 Ac Mo Sec Cha

Topics in Education Analytics—Contributed

ction on Statistical Education

air(s): Pamela Fellers, Grinnell College

- Predicting Student Retention in STEM Majors-5 p.m. ◆Andrew Sage, Iowa State University; Dan Nettleton, Iowa State University; Cinzia Cervato, Iowa State University; Craig Ogilvie, Iowa State University Modeling Undergraduate Retention to Aid in Making 0 p.m. Programming Decisions at Universities-+Brianna Hitt, Making Better Decisions on Placement in 5 p.m. Mathematics Courses-+W. Stephenson, Iowa State University: Chen Hua, Iowa State University: Elgin Johnston, Iowa State University A Multilevel Matched-Pair Analysis to Determine 0 p.m. the Effect of Instruction Modality on Student
 - Success and Course Satisfaction Ratings-+Lori Thombs, University of Missouri; Kim Siegenthaler, University of Missouri; Paula McFarling, University of Missouri; Nai-En Tang, University of Missouri
- 5 p.m. Assessing Instructional Modalities: Individualized Treatment Effects for Personalized Learning-✦ Richard Levine, San Diego State University
- Apply Resampling to Test for Differences in 0 p.m. Educational Outcomes for Paired Cohorts Observed Over Several Years— William Goodman, University of Ontario Institute of Technology
- Educational Leadership: Influences from Diverse 5 p.m. Fields and Settings— + Chandra Aleong, Delaware State University; J. Aleong, University of Vermont

7 **TCC-204** lvances in Graphical Frameworks and ethods Part 1—Contributed

ction on Statistical Graphics

- air(s): Nitzan Mekel-Bobrov, Boston Scientific
- The Dendextend R Package for Manipulation, 5 p.m. Visualization, and Comparison of Dendograms-✦Tal Galili, Tel Aviv University
- Loon: An Interactive and Extendable Statistical 0 p.m. Data Visualization Toolkit-+Adrian Waddell, University of Waterloo; Wayne Oldford, University of Waterloo
- A Visualization Tool for Assessing the Number of 5 p.m. Young, University of Kentucky

Monday

CC-605

256

● Themed Session 📱 Applied Session 🔶 Presenter CC-Washington State Convention Center S-Sheraton Seattle GH-Grand Hyatt TCC-The Conference Center

Investigation into Phase Plots to Be Used as Overall Health Status Indicator— Mahbubul Majumder, University of Nebraska - Omaha; John Konvalina, University of Nebraska - Omaha	E
Detecting Nonlinearities in Structural Equation Modeling Using Residual Plots— + Laura Hildreth , Montana State University	2
A New Visualization Method for Asymmetric Data— ✦Anna Quach; Adele Cutler, Utah State University	
Exploratory Data Analysis of a Large Parallel Corpus: A Case Study on the Open Document System of the UN—Mario Morales, Stanford University/Mount Sinai School of Medicine; ◆ Roxana Gib, West University of Timisoara	2
	 Health Status Indicator—◆ Mahbubul Majumder, University of Nebraska - Omaha; John Konvalina, University of Nebraska - Omaha Detecting Nonlinearities in Structural Equation Modeling Using Residual Plots—◆ Laura Hildreth, Montana State University A New Visualization Method for Asymmetric Data— ◆ Anna Quach; Adele Cutler, Utah State University Exploratory Data Analysis of a Large Parallel Corpus: A Case Study on the Open Document System of the UN—Mario Morales, Stanford University/Mount Sinai School of Medicine; ◆ Roxana Gib, West

258 TCC-202

Applications in Big Data—Contributed

Section on Statistical Learning and Data Mining, Section on Statistical Computing, Government Statistics Section, International Indian Statistical Association

Chair(s): Dan Merl, Facebook

- 2:05 p.m. Recent Advances in Statistical Inference on Big Graph Data—✦Li Chen, The Johns Hopkins University; Youngser Park, The Johns Hopkins University; Carey E. Priebe, The Johns Hopkins University
- 2:20 p.m. A One-Shot Approach to Distributed Sparse Regression—✦ Jason Lee; Yuekai Sun, Stanford University; Qiang Liu, UC Irvine; Jonathan Taylor, Stanford University
- 2:35 p.m. Estimation of High-Dimensional Mean Regression in Absence of Symmetry and Light-Tail Assumptions—
 ◆ Yuyan Wang, Princeton University; Jianqing Fan, Princeton University; Quefeng Li, Princeton University
- **2:50 p.m.** Machine Learning for Machine Data—**♦** Sou-Cheng Choi, NORC at the University of Chicago
- 3:05 p.m. A New Framework for Scalable, Accurate, and Intuitive Data Matching—◆Brian P. Kent, Dato; Robert Voyer, Dato
- 3:20 p.m. Blessing of Massive Scale: Spatial Graphical Model Inference with a Total Cardinality Constraint—
 ◆ Ethan X. Fang, Princeton University; Han Liu, Princeton University; Mengdi Wang, Princeton University
- **3:35 p.m.** Introduction to Network Modeling—✦Alan Izenman, Temple University

CC-613 CC-613 CC-613 CC-613

Biopharmaceutical Section, Biometrics Section Chair(s): Chia-Wen Ko, FDA

- 2:05 p.m. Doubly Robust Risk Estimation in the Presence of Informative Censoring Incorporating Time-Dependent Covariates—◆ Takuya Kawahara, The University of Tokyo; Yutaka Matsuyama, The University of Tokyo
- 2:20 p.m. Ignoring Site-Specific Treatment Effects in Multicenter Clinical Trials Increases False Positive Results—◆Eric Macklin, Massachusetts General Hospital/Harvard University
- 2:35 p.m. Influence of Prior on Bayesian Sample Size Calculation—✦Kevin Hou, Incyte Corporation; Gongfu Zhou, Incyte Corporation ; Yufan Zhao, Incyte Corporation
- 2:50 p.m. Some Considerations on Designing a Lot Consistency Study with Control Arm—✦Jin Xu, Merck; G. Frank Liu, Merck
- 3:05 p.m. Multistage Adaptive Biomarker-Directed Targeted Clinical Trial Design—✦Zhong Gao, OBE/CBER/ FDA; Ming Tan, Georgetown University; Anindya Roy, University of Maryland, Baltimore County
- 3:20 p.m. Assessing the Current and Potential Use of Adaptive Study Designs in Emergency Medicine Clinical Trials—✦ Laura Flight, University of Sheffield; Steven A. Julious, University of Sheffield; Steve Goodacre, University of Sheffield
- 3:35 p.m. Identify Sources of Placebo Response Early to Improve the Probability of Success in Late-Stage Program—✦Weining Robieson, AbbVie; Jun Zhao, AbbVie; Deli Wang, AbbVie

260 Missing Data II—Contributed

CC-614

Biopharmaceutical Section, Government Statistics Section Chair(s): Rajesh Nair, FDA

- 2:05 p.m. A Two-Stage, Phase II Clinical Trial Design with Nested Criteria for Early Stopping and Efficacy—
 ◆ Daniel Zelterman, Yale University; Michael Kane, Yale University; Michelle DeVeaux, Yale University
 2:20 p.m. Similarity Assessment of Chromatographic Fingerprint of Botanical Products—◆Xiaoyu Dong, FDA; Yi Tsong, FDA; Zhuang Miao, FDA; Jinhui Dou, FDA
- 2:35 p.m. Improving Power for Biomarker Detection with Joint Modeling of Multiple Endpoints in Early-Phase Clinical Trials—✦Qianying Liu, Sanofi; Glen Laird, Sanofi; Wei Zheng, Sanofi

GENERAL PROGRAM SCHEDULE Seattle JSM 2015

- 2:50 p.m. An Empirical Bayesian Approach to Bioequivalence Studies—✦Li He, Merck Research Laboratories; Robert Capen, Merck Research Laboratories
- 3:05 p.m. Automated High-Dimensional Cytometry Analysis to Elucidate Phenotypic and Functional Modulation in Immuno Cellular Subpopulations—♦ Shubing Wang, Merck; An Chi, Merck; Yujie Qu, Merck
- 3:20 p.m. Sample Size Calculation in Clinical Trials with Mixed Binary and Continuous Co-Primary Endpoints Modeled by Gaussian Copulas—✦Beilei Wu, PAREXEL International; Alexander de Leon, University of Calgary; Daniel Bonzo, PAREXEL International
- **3:35 p.m.** Bayesian Prediction Model of Event Times in Randomized Clinical Trial—◆Jiang Li, Novartis; Wentao Feng, Novartis; Satrajit Roychoudhury, Novartis Pharmaceuticals

Contributed Poster Presentations 2:00 p.m.—3:50 p.m.

261 CC-4B Contributed Oral Poster Presentations: IMS—Contributed

IMS

Chair(s): Lan Xue, Oregon State University IMS

- 1 Multi-Dimensional Time Model for PCF—✦Michael Fundator, Sackler Colloquium, National Academy of Sciences
- 2 Single Index Regression Models with Convex Link− ◆ Rohit Patra, Columbia University; Bodhisattva Sen, Columbia University; Arun Kumar, Indian Statistical Institute
- 3 A Generalization on Combining Estimation Problems Under Quadratic Loss→SÈvÈrien Nkurunziza, University of Windsor/UniversitÈ de Sherbrooke
- 4 Estimation of Dosage Frequency of Pre-Exposure Prophylaxis Needed to Protect Against HIV Infection— ◆Claire Ruberman,
- 5 Adaptive Quantity Theory of Money—✦Ying Wang; Yundong Tu, Guanghua School of Management, Peking University; Song Xi Chen, Peking University/Iowa State University
- 6 Separating Spike Count Correlation from Trial-to-Trial Firing Rate Correlation—✦Giuseppe Vinci, Carnegie Mellon University; Robert Kass, Carnegie Mellon University; ValÈrie Ventura, Carnegie Mellon University; Matthew A. Smith, University of Pittsburgh

262

Contributed Oral Poster Presentations: Section on Nonparametric Statistics—Contributed Section on Nonparametric Statistics

Chair(s): Lan Xue, Oregon State University Section on Nonparametric Statistics

- The Minimization Process in the Correlation Estimation
 System Compared to Least Squares in Linear Regression—
 Rudy Gideon,
- 8 Personalized Plans with Multiple Treatments—
 ◆ Chathura Siriwardhana, University of Louisville; Meng Zhao, Mississippi State University; Somnath Datta, University of Louisville; Karunarathna Kulasekera, University of Louisville
- 9 Local Estimation of Patient Prognosis—✦Alison Kosel; Patrick Heagerty, University of Washington
- 10 Random Forests for Nonhomogeneous Poisson Processes with Excess Zeros—✦ Denis Larocque, HEC Montreal; Walid Mathlouthi, HEC montreal; Marc Fredette, HEC Montreal
- 11 A Nonparametric Method of Parameter Estimation in Logistic Regression Under Case-Control Study→Pei Geng, Michigan State University
- 12 Semiparametric Efficient Estimation by Reproducing Kernel Hilbert Space—✦Masaaki Imaizumi, The University of Tokyo
- 13 Optimal Bayes Classifiers for Functional Data and Density Ratios—✦Xiongtao Dai; Hans-Georg G. Mueller, UC Davis; Fang Yao, University of Toronto
- 14 A Method for Comparing Treatments When Data Points Are Empirical Distribution Functions—◆Scott Richter, The University of North Carolina at Greensboro; Melinda H. McCann, Oklahoma State University
- 15 On K-Group Classification Procedures Using Precedence Probabilities—✦Rajarshi Dey, University of South Alabama; Paul Nelson, Kansas State University
- 16 Semiparametric Regression Modeling Using Shrinkage Strategies—◆Sara DeVries; Mohamed Amezziane, Central Michigan University
- 17 A New Method of Resampling Resting Nonparametric Hypotheses: Balanced Randomization Tests—♦Oumar Thiero, Tulane University; Sudesh Srivastav, Tulane University; John J. Lefante, Tulane University; Frances Mather, Tulane University
- 18 Weak Identifiability and Optimal Rate of Convergence of Mixing Measures Under Over-Fitted Gaussian Mixture Models-✦Nhat Pham Minh Ho, University of Michigan; XuanLong Nguyen, University of Michigan
- 19 Semiparametric Estimation Procedure Using Local Polynomial Smoothing for Inconsistently Measured Longitudinal Data—✦ Lei Ye; Ada Youk, University of Pittsburgh; Lora Burke, University of Pittsburgh; Susan Sereika, University of Pittsburgh; Stewart Anderson, University of Pittsburgh

CC-4B

- Themed Session 📱 Applied Session 🔶 Presenter CC-Washington State Convention Center S-Sheraton Seattle GH-Grand Hyatt TCC-The Conference Center
- 20 Bridging the Gap: A Nonparametric Likelihood Function—✦Mayer Alvo, University of Ottawa
- 21 Random Forest Variable Selection Among Correlated Variables—✦Joy Toyama, UCLA; Christina M. Ramirez, UCLA Fielding School of Public Health

263

CC-4B

Contributed Oral Poster Presentations: Section on Bayesian Statistical Science—Contributed Section on Bayesian Statistical Science

Chair(s): Lan Xue, Oregon State University

Section on Bayesian Statistical Science

- 22 A Bayesian Equivalency Index for Two Independent Binomial Proportions—✦Yohei Kawasaki, University of Shizuoka; Asanao Shimokawa, Tokyo University of Science; Naoya Niimura, Mitsubishi Tanabe Pharma Corporation; Hiroshi Yamada, University of Shizuoka; Etsuo Miyaoka, Tokyo University of Science
- 23 Four Likelihoods of a Prior Density in the Empirical Bayes Model with Their Implications—◆Takemi Yanagimoto, Institute of Statistical Mathematics
- 24 The Nonparametric Bayesian Model with Shrinkage Priors and Its Application in Multiple Pesticide Exposures Data—✦Ran Wei, North Carolina State University; Subhashis Ghoshal, North Carolina State University; Brian J. Reich, North Carolina State University
- 25 Some Thoughts on Bayesian Estimation Subject to Uncertainty About Parameter Constraints—◆Taeryon Choi, Korea University; Hea-jung Kim, Dongguk University; Seongil Jo, Korea University
- 26 Prior Elicitation in Parametric Proportional Hazards Models-✦Somer Blair,
- 27 Ordinal Bayesian Instrument Development: Expediting the Development of Patient-Reported Outcome Measures—✦Lili Garrard, University of Kansas Medical Center; Larry R. Price, Texas State University; Marjorie J. Bott, University of Kansas Medical Center; Byron J. Gajewski, University of Kansas Medical Center
- 28 Bayesian Predictive Inference from a Probability Proportional to Size (PPS) Sample—✦Donald Malec, National Center for Health Statistics
- 29 A Bayesian Model for the Classification of X-Ray Binary Systems—♦Giri Gopalan, Harvard University; Luke Bornn, Harvard University; Saeqa Vrtilek, Harvard-Smithsonian Center for Astrophysics
- 30 Comparison of Bayesian Credible Intervals and Frequentist Confidence Intervals—✦ Kathy Gray, California State University at Chico; Casey Bausell, Oregon State University; Brittany Hampton, California State University at Chico; Allison McConnell, California State University at Chico; Tony Silveti-Falls, California State University at Chico
- 31 Model Averaging of Regression Coefficients: Considerations and Practical Guidelines—✦Katharine Banner, Montana State University

- 32 Empirical Bayes Model Averaging Under Model Misfit— ◆ Junyan Wang, The Ohio State University; Chris Hans, The Ohio State University; Mario Peruggia, The Ohio State University
- Bayesian Hypothesis Testing in Finite Populations:
 Bernoulli Multivariate Variables—♦ Brian Melo; LuÌs
 Gustavo Esteves, Universidade de S,,o Paulo
- 34 On the Estimation of the Order of Smoothness of the Regression Function→Daniel Taylor Rodriguez, SAMSI/Duke University; Sujit Ghosh, SAMSI/North Carolina State University
- 35 Study on the Effects of Postpartum Depression on Child Neuropsychomotor Development via Item Response Theory with Covariates: A Bayesian Approach—✦Agatha Rodrigues, Universidade de S"o Paulo; Adriano Polpo, Universidade Federal de S"o Carlos; Aline Carrara Dias, Universidade Federal de S"o Carlos; Carlos Alberto de BraganÁa Pereira, University of S"o Paulo
- 36 Comparing Networks of Different Sizes: An Extension of the HERGM→Anna Mohr, The Ohio State University; Catherine Calder, The Ohio State University; Christopher Browning, The Ohio State University
- 37 A Bayesian Approach to Inferring Conditional Independencies for Stationary Time Series—✦Alex Tank; Nicholas Foti, University of Washington; Emily Fox, University of Washington
- 38 An Approximate Bayesian Approach to Modeling Crash Data via a Poisson Markov Random Field—✦ Ignacio Alvarez, Iowa State University; Kristian Schmidt, Iowa State University; Alicia Carriquirry, Iowa State University; Jarad Niemi, Iowa State University; Michael Pawlovich, Iowa Department of Transportation
- 39 Improvement on James Stein Estimator in Empirical Bayes Analysis—✦Xiaomu Wang, The Ohio State University; Mark L. Berliner, The Ohio State University
- 40 Transformation and Bayesian Density Estimation—
 ◆ Andrew Bean; Steven MacEachern, The Ohio State University; Xinyi Xu, The Ohio State University
- Bayesian Variable Selection for Logistic Regression—
 ◆ Yiqing Tian, North Carolina State University; Howard Bondell, North Carolina State University; Alyson Wilson, North Carolina State University

264

Contributed Oral Poster Presentations: Section on Statistics and the Environment—Contributed

CC-4B

Section on Statistics and the Environment

Chair(s): Lan Xue, Oregon State University

Section on Statistics and the Environment

- 42 Spatial Prediction: The Importance of the Nugget—
 ◆ Daniel Ries, Iowa State University; Mark Kaiser, Iowa State University
- 43 Spatio-Temporal Reconstruction of the Global CO2-Fluxes Using Gaussian Markov Random Fields—✦Unn DahlÈn, Lund University; Johan Lindstr^m, Lund University

GENERAL PROGRAM SCHEDULE Seattle JSM 2015

● Themed Session 🔳 Applied Session 🔶 Presenter 🛛 CC-Washington State Convention Center 🛛 S-Sheraton Seattle 🛛 GH-Grand Hyatt TCC-The Conference Center

- Spatial Extreme Value Analysis Using Conditional 44 Modeling Approach→Joanne Lo, North Carolina State University; Elizabeth Mannshardt, North Carolina State University; Montserrat Fuentes, North Carolina State University; Dongsoo Kim, National Climatic Data Center
- Comparison of Linear and Nonlinear Dimension 45 Reduction Techniques for Automated Process Monitoring of a Decentralized Wastewater Treatment Facility-✦Karen Kazor, Colorado School of Mines
- Forecasting Comparisons of PAR, DLM, ETS, and ARIMA 46 Time Series Models with Weather Data-♦Yingyu Tang, University of Minnesota, Morris; Jong-Min Kim, University of Minnesota, Morris
- Population Geometric Mean of Positive Variables-+ Koji 47 Kanefuji, Institute of Statistical Mathematics; Kosei Iwase, Hiroshima University
- Case Study: Global Warming and the Effect of Carbon 48 Dioxide-◆Ranee Thiagarajah, Illinois State University
- Inverse Distance-Weighted Interpolation for Spatio-49 Temporal Data-◆Robert Waken; Soohyun Kwon, Kyungpook National University; GyuWon Lee, Kyungpook National University; Joon Jin Song, Baylor University

Biometrics Section

50 A New Measure of Testing Independence—♦Qingcong Yuan, University of Kentucky; Xiangrong Yin, University of Kentucky

Section on Statistics and the Environment

- 51 Bayesian Analysis of a State-Space Tobit Model for Daily Precipitation Data—◆Sai Kumar Popuri, University of Maryland, Baltimore County; Nagaraj K. Neerchal, University of Maryland, Baltimore County; Amita Mehta, Joint Center for Earth Systems Technology
- Bayesian Spatial Modeling for Loblolly Pine Seed 52 Source Movements-+Alfredo Farjat, North Carolina State University; Brian J. Reich, North Carolina State University
- A Unified Estimator of Environmental Exposure 53 Distribution for Data Subject to Detection Limit-✦Yuchen Yang, University of Kentucky; Brent Shelton, University of Kentucky; Thomas Tucker, University of Kentucky; Li Li, Case Western Reserve University; Richard J. Kryscio, University of Kentucky; Li Chen, University of Kentucky
- A Review of Split-Plot Design and Its Deviations-+Yujin 54 Wen, Texas A&M University; Mark Bailey, SAS Institute
- Dynamic Spatio-Temporal 'Auto' Models with Third-55 Order Dependence-+Xiaomao Xia, University of Missouri; Athanasios Micheas, University of Missouri; Christopher K. Wikle, University of Missouri
- 56 Modeling Atlantic Ocean Salinity and Temperature Using a Multivariate Bayesian Functional Generalized Additive Model → Christopher Krut, North Carolina State University; Montserrat Fuentes, North Carolina State University; Brian J. Reich, North Carolina State

University; Frederick Bingham, The University of North Carolina at Wilmington

- Climate Model Calibration Across Multiple Spatial 57 Resolutions-♦Vera Bulaevskava, Lawrence Livermore National Laboratory; Donald Lucas, Lawrence Livermore National Laboratory
- 58 Reducing Uncertainty in Vref and Ve50 Assessments: 50-Year Wind Gust Estimation Using Onsite and Virtual Meteorological Data in a Bayesian Framework-◆ Elizabeth Traiger, DNV GL Energy: Christopher Haves, **DNV GL Energy**

265

Contributed Oral Poster Presentations: Mental Health Statistics Section—Contributed Mental Health Statistics Section

Chair(s): Lan Xue, Oregon State University

Mental Health Statistics Section

- 59 Prediction of Change in Overall Performance for Patients with Huntington's Disease (HD) Using a Multilevel Functional Principal Component Analysis (MFPCA) Jeff Goldsmith, Columbia University
- Co-Morbid Conditions Associated with Adolescents and 60 Young Adults with Fragile X Syndrome–♦Xin Tong,
- 61 Night-Time Awakenings: How Well Do Parent-Report and Videosomnography Reflect Actigraphic Measures?-✦Ana Maria Iosif, UC Davis
- 62 Joint Models for Longitudinal Quantitative and Binary Data: An Application in Psychiatry–✦Hanga Galfalvy, Columbia University; Maria A. Oquendo, Columbia University; J. John Mann, Columbia University

266

CC-4B **Contributed Oral Poster Presentations: Quality** and Productivity Section—Contributed

Quality and Productivity Section

Chair(s): Lan Xue, Oregon State University

Quality and Productivity Section

- 63 Rejection Based on Runs in Process Control with Misclassifications and Multiple Quality Levels-+William Griffith; Michelle L. Smith, Eastern Kentucky University
- Bootstrap-Based Confidence Intervals in Partially 64 Accelerated Life Testing Under the Generalized Exponential Distribution-+Ahmed Eshebli, Missouri University of Science and Technology; V.A. Samaranayake, Missouri University of Science and Technology
- 65 A Stochastic Expectation-Maximization Algorithm for the Analysis of System Lifetime Data with Known Signature-◆Yandan Yang, Southern Methodist University; Hon Keung Tony Ng, Southern Methodist University; Narayanaswamy Balakrishnan, McMaster University

CC-4B

● Themed Session 🖿 Applied Session 🔶 Presenter CC-Washington State Convention Center S-Sheraton Seattle GH-Grand Hyatt TCC-The Conference Center

269

- 66 Improving Decision-Making in Health Care Quality Through Biostatistics—✦ Henry Domenico, Vanderbilt University School of Medicine
- 67 Importance of Biostatistics in Academic Research Success—✦Li Wang, Vanderbilt University; Daniel Byrne, Vanderbilt University; Hui Nian, Vanderbilt University; Chang Yu, Vanderbilt University; Frank Harrell, Vanderbilt University

267

CC-4B

Contributed Oral Poster Presentations: Section on Physical and Engineering Sciences— Contributed

Section on Physical and Engineering Sciences

Chair(s): Lan Xue, Oregon State University

Section on Physical and Engineering Sciences

- 68 Concerns About Least Squares Estimation for the Three-Parameter Weibull Distribution: Case Study of Statistical Software—✦William Harper; Thomas R. James, Otterbein University
- 69 An Alternative to a Standard Crossover Study to Evaluate the Impact of an Assay Change in NHANES—✦Maya R. Sternberg, CDC; Rosemary Schleicher, CDC
- 70 Statistical Behavior of a Crowd Composed of Individuals and Couples During Panic Evacuation—✦Guillermo Frank, University of Buenos Aires; Claudio Dorso, University of Buenos Aires
- 71 Application of Functional Regression in Modeling Mechanical Properties of Materials—✦Hao Ji, UC Davis; Ana Kupresanin, Lawrence Livermore National Laboratory; Sejin Oh, Lawrence Livermore National Laboratory; Ian Darnell, Lawrence Livermore National Laboratory
- 72 Analysis of Factors Affecting Motorcycle-Motor Vehicle Crash Characteristics—♦ Peter Hovey, University of Dayton; Deogratias Eustace, University of Dayton; Di Zhu, University of Dayton
- 73 Examples of Overselling and Under-Applying Big Data— ✦Kathryn Hall,

268 CC-4B Contributed Oral Poster Presentations: SSC— Contributed

SSC

Chair(s): Lan Xue, Oregon State University **SSC**

74 Asymptotics of the Empirical Copula Smoothing Spline and Its Density—✦Ayi Ajavon; FranÁois Perron, University of Montreal

Contributed Oral Poster Presentations: Health Policy Statistics Section—Contributed

Health Policy Statistics Section

Chair(s): Lan Xue, Oregon State University

Health Policy Statistics Section

- 75 Do Individuals with Private Insurance Use More Prescription Drugs?—◆Yan Cheng, The University of British Columbia Centre for Health Services and Policy Research
- 76 Group-Based Modeling for Survival Outcome→Fu-Chi Hsieh,
- On the Exact Interval Estimation for the Many-to-One Comparison in the Probability of Cost-Effectiveness—
 ♦ Chi-Rong Li, Chung Shan Medical University; Tsai-Yu Lin, Feng Chia University
- 78 Respondent Fatigue Among Middle-School Respondents to State-Based Youth Tobacco Surveys—✦ Robert Gerzoff, CDC; James Tsai, CDC; Anna Teplinskya, DB Consulting
- 79 Study of Predictive Models for Payment Parity and Population Health Management—✦Donghui Wu, LexisNexis Health Care
- 80 Model Selection for Modeling Mesothelioma Mortality-✦ Leonid Kopylev, EPA; Thomas Bateson, EPA

270

1

CC-4B

CC-4B

SPEED: Topics on General Methodology in Public Health, Part 2—Contributed

Section on Statistics in Epidemiology

Chair(s): Trent L. Lalonde, University of Northern Colorado Section on Statistics in Epidemiology

- Searching for Nonlinearity Using Fractional Polynomials— ◆G. Kolm, Christiana Care Health System; Daniel Elliot, Christiana Care Health System; Joanne Brice, Christiana Care Health System
- 2 Comparison of Three Methods to Estimate the Relationship Between Physical Activity and Health Indicators Among Adults with and Without Disability—
 ◆ Qing Zhang, CDC; Courtney-Long Elizabeth A., CDC; Michelle Sloan, CDC; Stevens Alissa, CDC; Dianna D. Carroll, CDC
- Markov Chains and Continuous Time Multi-State Markov Models Comparisons in Longitudinal Clinical Analysis—
 ◆ Lijie Wan, University of Kentucky; Richard J. Kryscio, University of Kentucky
- 4 Predictive Modeling of Cholera Outbreaks in Different Areas of Bangladesh—✦Amanda Koepke, FHCRC; Ira M. Longini, University of Florida; M. Elizabeth Halloran, ASA; Jon Wakefield, University of Washington; Vladimir Minin, University of Washington
- 5 A Comparison of Alternative Approaches to Analyzing Subgroup Differences in Survival After AIDS Diagnosis When the Proportional Hazards Assumption Does Not

Hold-◆Felicia Hardnett, CDC; Qian An, CDC; Xinjian Zhang, CDC

- 6 A Bayesian Natural Cubic B Spline–Varying Coefficient Method for Nonignorable Dropout → Camille Moore, Colorado School of Public Health; Samantha MaWhinney, Colorado School of Public Health; Nichole Carlson, University of Colorado Anshutz Medical Campus; Jeri Forster, Colorado School of Public Health
- The Marginal Structural Models for Modeling Time-7 Dependent Exposure in the Analysis of Case-Control Studies—♦Lie Hong Chen, Kaiser Permanente: Annv H. Xiang, Kaiser Permanente
- 8 Assessing Bias in the Estimation of Causal Hazard Ratio Among Compliers Using Two-Stage Instrumental Variable Approaches—♦ Fei Wan, University of Pennsylvania; Dylan Small, University of Pennsylvania; Nandita Mitra, University of Pennsylvania; Justin Bekelman, University of Pennsylvania
- Assessing Temporal Trends of Central-Line Associated 9 Methicillin-Resistant Staphylococcus Aureus (MRSA) Infections in the U.S. Hospitals-+Minn Soe,
- Estimating the Causal Effect of Solid Organ 10 Transplantation Treatment Regimes on Survival-◆ Jeffrey Boatman; David Vock, University of Minnesota
- Modeling Geo-Located Public Health Data Using Spatio-11 Temporal Log-Gaussian Cox Processes-♦Theresa Smith, Lancaster University; Peter J. Diggle, Lancaster University; Ben Taylor, Lancaster University
- Regression for Skewed Biomarker Outcomes Subject 12 to Pooling-◆Emily Mitchell, NICHD; Robert H. Lyles, Emory University; Amita K. Manatunga, Emory University; Michelle Danaher, NICHD; Neil J. Perkins, NICHD; Enrique F. Schisterman, NIH
- Imputing Estrogen Receptor Status in a Population-13 Based Cancer Registry: A Sensitivity Analysis-◆ Rebecca Andridge, The Ohio State University: Anne-Michelle Noone, National Cancer Institute
- Variable Selection in Additive Hazards Model with Case-14 Cohort Design → Andy (Ai) Ni, The University of North Carolina at Chapel Hill; Jianwen Cai, The University of North Carolina at Chapel Hill
- Investigating Potential Socioeconomic and Behavioral 15 Factors Influencing Mosquito Net Ownership in Three Countries in Sub-Saharan Africa—♦ Benjamin Pope, The University of Arizona; Denise Roe, The University of Arizona; Kacey Ernst, The University of Arizona; Daoqin Tong, The University of Arizona
- An Improved Version of Activity Intensity and Its 16 Comparison with Activity Count, with the Application to Women Health Initiative—✦Jiawei Bai, The Johns Hopkins University; Chongzhi Di, Fred Hutchinson Cancer Research Center; Ciprian Crainiceanu, The Johns Hopkins University; Luo Xiao, The Johns Hopkins University
- Modeling the Relationships with Longitudinal Growth 17 Patterns: Comparing Your Options-+Brianna Heggeseth,

- 18 A Comparison of Methods for Imputing Missing Longitudinal fMRI Data-+Maria Josefsson, UmeÂ University; Anders Lundquist, Ume University; Lars Nyberg, Ume University
- Comparison of Missing Imputation Methods for 19 Combining Multiregional Cohort Studies—♦Avano Takeuchi, Keio University
- 20 Challenges in Full Matching in the Presence of Clustering and Sparse Data-✦Matthew Bryan, University of Pennsylvania; Russell Localio, University of Pennsylvania

Contributed Poster Presentations 3:05 p.m.—3:50 p.m.

Monday

271 CC-4B **SPEED:** Recent Advance of Statistical Methods in Biometrics, Part 2-Contributed

Section on Statistics and the Environment, Biometrics Section

Chair(s): Yuan Jiang, Oregon State University

Biometrics Section

- 1 A Novel Tail Dependence Measure to Quantify the Reproducibility and Quality of Sequencing Experiments-◆Qunhua Li, Penn State; Tao Yang, Penn State
- 2 Predicting Binary Outcome Using Multivariate Longitudinal Data: Monitoring Disease Progression in Patients with Newly Diagnosed Primary Open-Angle Glaucoma-◆Feng Gao, Washington University School of Medicine; Philip Miller, Washington University School of Medicine; Chengjie Xiong, Washington University in St. Louis; Julia Beiser, Washington University School of Medicine; Mae Gordon, Washington University School of Medicine
- Copula Models in the Anlaysis of Familial Binary Data-3 ◆Yihao Deng, Indiana University Purdue University Fort Wayne
- The Delta Garden Study: A Quasi-Experimental, 4 Cross-Sectional, Nested, Pair-Matched Design with Zero-Inflated Endpoints-+ Page Moore, University of Arkansas for Medical Sciences; Amy Schrader, University of Arkansas for Medical Sciences; Judith L. Weber, University of Arkansas for Medical Sciences
- 5 Assessing the Effect of Spaceflight on the Propensity for Astronauts to Develop Disk Herniation—♦Alan Feiveson, NASA Johnson Space Center; Claudia Mendez, MEI Technologies; Jeffrey T. Somers, Wyle Science
- 6 Evaluations of Transform-Both-Sides Methods for Nonlinear Mixed Effects Models-♦Noa Molshatzki, University of Southern California; Sandrah P. Eckel, University of Southern California
- Two-Sample Location-Scale Testing Using Shift 7 Functions and Semiparametric Random Censorship

● Themed Session ■ Applied Session ◆ Presenter CC-Washington State Convention Center S-Sheraton Seattle GH-Grand Hyatt TCC-The Conference Center

Models—✦Rianka Bhattacharya, New Jersey Institute of Technology; Sundarraman Subramanian, New Jersey Institute of Technology

- 8 An Alternative Estimation Method for the Extended Hazards Model—✦Yinding Wang; Jiajia Zhang, University of South Carolina
- 9 Dunn Index Bootstrap (DIBS): A Procedure to Empirically Select a Cluster Analysis Method That Identifies Biologically and Clinically Relevant Molecular Subgroups—◆ Iwona Pawlikowska, St. Jude Children's Research Hospital; Zhifa Liu, St. Jude Children's Research Hospital; Arzu Onar-Thomas, St. Jude Children's Research Hospital; Stan Pounds, St. Jude Children's Research Hospital
- 10 Joint Modeling of Outcomes from Studies with Clustered Reciprocal Control Designs—✦Michael Pennell, The Ohio State University; Abigail Shoben, The Ohio State University; Electra Paskett, The Ohio State University
- 11 Three-Level Nested Logistic Regression with Varying Intraclass Correlations→Kyle Irimata,
- 12 A Population-Based Approach to Analyzing Pulses in Time Series of Hormone Data—✦Kenneth Horton,
- 13 Correlation of Probability-Scale Residuals for General Regression Models—✦Qi Liu, Vanderbilt University; Bryan Shepherd, Vanderbilt University; Chun Li, Case Western Reserve University
- 14 Estimating Power for Interaction Tests in Logistic Regression: A Case Study of Tobacco Cessation Among Cancer Survivors—✦Zoran Bursac, University of Tennessee Health Science Center; D. Keith Williams, University of Arkansas for Medical Sciences; C. Heath Gauss, University of Arkansas for Medical Sciences; Bob Klesges, University of Tennessee Health Science Center
- 15 Extending Methods for Clustering Multivariate Continuous and Discrete Longitudinal Data to Accommodate Issues in Developing Prognostic Markers for Kidney Disease—✦Kenneth Wilkins, NIH
- 16 Statistical Methods for Predicting Dengue Diagnosis Using Clinical and LCMS Data—◆ Carolyn Cotterman, UC Berkeley; Lionel Gresh, Sustainable Sciences Institute; Natalia Voge, Colorado State University; Rushika Perera, Colorado State University; Eva Harris, UC Berkeley
- 17 Reverse-Engineering the KM Curve to Simulate Individual Data—✦Abhijit Dasgupta, ARAASTAT
- 18 A Simulation Study for Bivariate Wiener Process Models for an Observable Marker and the Latent Health Status-✦Sara Conroy; Michael Pennell, The Ohio State University
- 19 Semiparametric Mixed Beta Regression with Penalized Splines for Disease Severity—◆ Pedro Torres-Saavedra, University of Puerto Rico at Mayaguez; Ra`l E. Macchiavelli, University of Puerto Rico at Mayaguez

20 2x2 Factorial Design in Randomized Controlled Trials with Binary Outcomes: A Practical Guide on Sample Size Efficiency—✦Shuang Huang, The University of Arizona; Chengcheng Hu, The University of Arizona

Invited Sessions 4:00 p.m.—5:50 p.m.

272 CC-Ballroom 6ABC ASA President's Invited Address—Invited

ASA, ENAR, IMS, International Chinese Statistical Association, International Indian Statistical Association, International Society for Bayesian Analysis (ISBA), Korean International Statistical Society, SSC, WNAR, Royal Statistical Society, Statistics Without Borders

Organizer(s): David Morganstein, Westat

The Role of Analysis in Supporting Strategic Decisions—✦Christine H. Fox, Johns Hopkins University Applied Physics Laboratory

Invited Sessions 8:00 p.m.—9:30 p.m.

273 CC-Ballroom 6E IMS Presidential Address and Awards Ceremony—Invited

IMS, International Indian Statistical Association

Organizer(s): Antonio Lijoi, University of Pavia Chair(s): Richard A. Davis, Columbia University

8:05 p.m. Some Thoughts About the Relations Between Statistics and Probability Theory—◆ Erwin Bolthausen, University of Zurich

GENERAL PROGRAM SCHEDULE

Seattle JSM 2015

TUESDAY AUGUST 11

Session Tag Descriptions

We expect both theme and applied sessions to draw a diverse audience.

• THEME

JSM theme sessions are directly relevant to the JSM 2015 theme, "Statistics: Making Better Decisions." Theme sessions are designed to expand the frontiers of statistical thought, emphasize new directions, and promote interdisciplinary collaboration.

APPLIED

JSM applied sessions have applications at the heart of the presentations. Because these sessions are grounded in applications across many areas of science and engineering, they may involve interdisciplinary work and include presentations by nonstatisticians. Applied sessions vary in scope, ranging from presentations on state-of-the-art statistical methodology applied to real-world problems to those that are tutorial in nature.

JSM Hours		Committee/Business Meetings
7:00 a.m.—6:00 p.m.	CC-604	& Other Activities
Speaker Management Room 7:30 a.m.—10:00 p.m. Cyber Center	CC-Atrium Lobby	7:00 a.m.S-GreenwoodMarketing Section Executive Business Meeting (Closed)Chair(s): James Wendelberger, Los Alamos National Laboratory
7:30 a.m.—4:30 p.m. JSM Main Registration	CC-Atrium Lobby	7:00 a.m.—8:30 a.m.S-ColumbiaAd Hoc Advisory Committee on Forensic Science BusinessMeeting (Closed)
7:30 a.m.—4:30 p.m. ASA Membership/Help Desk/Pr	CC-Atrium Lobby ess Desk	Chair(s): Bruno Sanso, UC Santa Cruz; Dave Higdon, Virginia Tech; Karen Kafadar, University of Virginia
8:00 a.m.—5:30 p.m. JSM Career Service	CC-4A	7:00 a.m.—8:30 a.m. S-Ravenna A Government Statistics Section Executive Committee Meeting (Closed)
8:00 a.m.—6:00 p.m. Exhibitor Lounge	CC-4B	7:00 a.m.—8:30 a.m. S-Seneca Technometrics Editorial Board Meeting
9:00 a.m.—6:00 p.m. Seattle Restaurant and Tourism Ir	CC-Upper Pike Street Lobby formation Center	Chair(s): Peihua Qiu, University of Florida
9:00 a.m.—5:30 p.m. EXPO 2015	CC-4B	7:00 a.m.S-Cirrus RoomICHPS 2015 Planning Meeting (Closed)S-Cirrus RoomChair(s): Kelly H. Zou, Pfizer Inc.S-Cirrus Room
9:00 a.m.—5:30 p.m. ASA Marketplace	CC-4B	7:00 a.m.—8:30 a.m. S-Boren Committee on Professional Ethics Business Meeting
9:00 a.m.—5:30 p.m. American Statistical Association E	CC-4B Booth #504	Chair(s): Howard Hogan, U.S. Census Bureau 7:00 a.m.—8:30 a.m. S-Virginia

- Themed Session Applied Session ◆ Presenter CC-Washington State Convention Center S-Sheraton Seattle GH-Grand Hyatt TCC-The Conference Center Mental Health Statistics Section Executive Meeting (Closed) Math and Science Teachers: Grades 5-8 Strand (Closed) Chair(s): Katherine Halvorsen, Smith College Chair(s): Donald Hedeker, The University of Chicago 7:00 a.m.—8:30 a.m. S-Issaquah A 8:30 a.m.—10:30 a.m. S-Ballard ASA-MAA Joint Committee on Statistics Education Business Diversity in Statistics Mentoring Program (Closed) Chair(s): Sydeaka Watson, The University of Chicago Meeting Chair(s): Michael Posner, Villanova University TCC-102 9:00 a.m.—10:30 a.m. 7:00 a.m.—8:30 a.m. S-Metropolitan A Mu Sigma Rho Annual Meeting Brigham Young University Friends and Alumni Open House Organizer(s): Phyllis Curtiss, Grand Valley State University Organizer(s): H. Dennis Tolley, Brigham Young University S-Greenwood 9:30 a.m.—10:30 a.m. 7:00 a.m.—8:30 a.m. S-Jefferson A Astrostatistics Interest Group Meeting
 - Journal of Official Statistics Editorial Meeting Organizer(s): Ingegerd Jansson, Statistics Sweden

7:00 a.m.—8:30 a.m. CC-309 Caucus for Women in Statistics - Sharing Professional **Experiences Roundtable Breakfast** Organizer(s): Jessica Kohlschmidt, The Ohio State University

7:00 a.m.—10:00 a.m. S-University Statistics in Biopharmaceutical Research Editorial Board Meeting Chair(s): Jose Pinheiro, Johnson & Johnson

7:00 a.m.—10:00 a.m. S-Metropolitan B Council of Chapters Business Meeting and Breakfast Chair(s): Linda J. Young, USDA/NASS

7:30 a.m.—8:30 a.m. S-Ravenna B Centers for AIDS Research Statisticians Annual Meeting Organizer(s): Susan S. Ellenberg, University of Pennsylvania

7:30 a.m.—9:00 a.m. S-Jefferson B Ohio State University Department of Statistics Alumni and Friends Breakfast Organizer(s): Elizabeth Stasny, The Ohio State University

7:30 a.m.—9:00 a.m. S-Ravenna C **CIS Management Committee Meeting** Organizer(s): Elyse Gustafson, IMS; Elyse Gustafson, IMS

8:00 a.m.—9:30 a.m. S-Issaguah B JASA Editors Meeting (Closed) Chair(s): Joseph Ibrahim, The University of North Carolina

8:00 a.m.—4:00 p.m. S-Redwood Meeting Within a Meeting (MWM) Statistics Workshop for Math and Science Teachers: Grades 9-12 Strand Chair(s): Katherine Halvorsen, Smith College

8:00 a.m.—4:00 p.m. S-Aspen Meeting Within a Meeting (MWM) Statistics Workshop for

CC-4B, Spotlight Seattle 10:00 a.m.— JSM Coffee House 10:00 a.m.—12:30 p.m. S-Metropolitan A Mentoring Workshop for New and Seasoned Mentors and Mentees Chair(s): Erin Tanenbaum, NORC at the University of Chicago 12:00 p.m.—1:30 p.m. S-Boren Journal of Agricultural, Biological, and Environmental Statistics Editorial Board Meeting (Closed)

Chair(s): Montse Fuentes, North Carolina State University

12:00 p.m.—2:00 p.m. Stat Editorial Board Meeting Organizer(s): Marc Genton, KAUST

Chair(s): Chad Schafer, Carnegie Mellon University

12:30 p.m.—1:30 p.m. S-Issaquah A Associate Editor Meeting for Statistics and Public Policy Chair(s): David Banks, Duke University

12:30 p.m.—2:00 p.m. JASA AE Luncheon (Closed) Chair(s): Jamie Hutchens, ASA

12:30 p.m.—2:00 p.m.

S-Metropolitan B

S-Columbia

S-Issaquah B

Interface Board Meeting Organizer(s): Tim Hesterberg, Google

S-Cirrus Room 12:30 p.m.—2:30 p.m. **IMS Council Meeting** Organizer(s): Elyse Gustafson, IMS; Elyse Gustafson, IMS

12:30 p.m.—2:30 p.m. S-Seneca The American Statistician Editor's Lunch (Closed) Chair(s): Nicole Lazar, University of Georgia

12:30 p.m.—4:30 p.m. S-Jefferson A RAB and RECOM Luncheon Meeting (By Invitation Only)

GENERAL PROGRAM SCHEDULE Seattle JSM 2015

● Themed Session ■ Applied Session ◆ Presenter CC-Washington State Convention Center S-Sheraton Seattle GH-Grand Hyatt TCC-The Conference Center

Organizer(s): Jianwen Cai, ENAR; Jose' Pinheiro, ENAR; Jose' Pinheiro, ENAR	5:00 p.m.—6:30 p.m. Section on Bayesian Statistical Science Business Meeting
1:30 p.m.— CC-4B, Spotlight Seattle	Chair(s): Edward I. George, The Wharton School
Popcorn Break, Sponsored by XLSTAT	Sind (). Lawara in Secret, The Wind Conserved
	5:00 p.m.—6:30 p.m. S-Seneca
2:00 p.m.—3:30 p.m. S-Ravenna A	UIUC Statistics Alumni and Friends Reception
Council of Chapters Traveling Course Committee Meeting Chair(s): Linda J. Young, USDA/NASS	Organizer(s): Douglas Simpson, University of Illinois at Urbana- Champaign
2:30 p.m.—3:00 p.m. S-Cirrus Room	5:30 p.m.—6:30 p.m. S-Issaquah A
IMS Business Meeting	Section on Nonparametric Statistics Business Meeting
Organizer(s): Elyse Gustafson, IMS; Elyse Gustafson, IMS	Chair(s): Hans-Georg G. Mueller, UC Davis
3:00 p.m.—4:30 p.m. S-Virginia	5:30 p.m.—6:30 p.m. CC-613
StatCom Annual Meeting	2017 JSM Program Committee Meeting
Organizer(s): Andrew Hoegh, Virginia Tech	Chair(s): Regina Y. Liu, Rutgers University
3:00 p.m.—4:30 p.m. S-Metropolitan A	5:30 p.m.—7:00 p.m. S-Redwood
Joint Social Mixer and Business Meetings of Committees	Statistical Society of Canada Reception
on Applied Statisticians, Career Development and Member Retention and Recruitment	Organizer(s): Brian Allen, Statistical Society of Canada
Chair(s): Elizabeth Margosches, .; Jennifer Gauvin, Novartis; Erin	5:30 p.m.—7:00 p.m. S-Ravenna C
Tanenbaum, NORC at the University of Chicago	Oregon State University Alumni and Friends Reception
	Organizer(s): Virginia Lesser, Oregon State University
3:30 p.m.— CC-4B, Spotlight Seattle	
Spotlight Seattle: Northwest Wine Tasting Bar	5:30 p.m.—7:30 p.m. S-Aspen
(while supplies last)	University of Waterloo Alumni Reception
4:00 p.m.—5:30 p.m. S-University	Organizer(s): Grace Yi, University of Waterloo
Biometrics Editorial Board Meeting (Closed)	5:30 p.m.—7:30 p.m. S-Jefferson B
Organizer(s): Marie Davidian, North Carolina State University	Section on Statistical Consulting Business Meeting and Mixer
	Chair(s): Eric A. Vance, LISA, Virginia Tech
4:00 p.m.—6:00 p.m. S-Ballard	Sind (), Lie in three, Liei, the and teen
DIA Bayesian Scientific Working Group Meeting	5:30 p.m.—7:30 p.m. S-Cirrus Room
Organizer(s): Fanni Natanegara, Eli Lilly and Company	Biopharmaceutical Section Business Meeting
	Chair(s): Dionne Price, FDA/CDER
4:00 p.m.—6:00 p.m. S-Metropolitan B Council of Chapters Officer Appreciation Reception and	
Workshop	6:00 p.m.—7:30 p.m. S-Columbia
Chair(s): Linda J. Young, USDA/NASS	Business and Economic Statistics Section Business Meeting Chair(s): Bruce Meyer, Harris School
5:00 p.m.—6:00 p.m. CC-303	6:00 p.m.—7:30 p.m. S-Greenwood
Section on Statistical Learning and Data Mining Business	ASA Committee on Minorities in Statistics Networking
Meeting	Reception and Business Meeting
Chair(s): Yufeng Liu, The University of North Carolina	Chair(s): Sydeaka Watson, The University of Chicago
5:00 p.m.—6:30 p.m. S-Ravenna A	6:00 p.m.—7:30 p.m. S-Jefferson A
Section on Statistics in Epidemiology Business Meeting	Government Statistics Section Business Meeting
Chair(s): Babette Brumback, University of Florida	Chair(s): Wendy Martinez, Bureau of Labor Statistics
5:00 p.m.—6:30 p.m. S-Issaquah B	6:00 p.m.—7:30 p.m. CC-303
Mental Health Statistics Section Business Meeting	Section on Statistical Learning and Data Mining Reception
Chair(s): Donald Hedeker, The University of Chicago	Chair(s): Yufeng Liu, The University of North Carolina

Tuesday

● Themed Session ■ Applied Session ◆ Presenter CC-Washington State Convention Center S-Sheraton Seattle GH-Grand Hyatt TCC-The Conference Center

6:00 p.m.—7:30 p.m. TCC-205 Columbia University - Statistics and Biostatistics Joint	Continuing Education (Added fees)
Reception	CE_19C
Organizer(s): Katy Hardy, Columbia University; Dood Kalicharan, Columbia University	Quantile Regression in Practice (Added fee \$\$\$)8:00 a.m.—12:00 p.m.S-Willow BASA
6:00 p.m.—8:00 p.m. TCC-102 Caucus for Women in Statistics Reception and Business	Instructor(s): Yonggang Yao, SAS Institute
Meeting Organizer(s): Paula Roberson, University of Arkansas for Medical	CE_20C
Sciences	Dynamic Treatment Regimes, Sequentially RandomizedTrials, and Causal Inference (Added fee \$\$\$)8:00 a.m.—12:00 p.m.S-Grand Ballroom D
6:00 p.m.—8:00 p.m. S-Grand Ballroom A	ASA, Biometrics Section
North Carolina State University Alumni and Friends Reception	Instructor(s): Erica Moodie, McGill University; Bibhas Chakraborty, Duke University
Organizer(s): Montse Fuentes, North Carolina State University	
6:00 n m 9:00 n m S Davienna P	CE_21C
6:00 p.m.—8:00 p.m. S-Ravenna B Wisconsin Welcome Reception	Introduction to Statistical Learning for Unsupervised
Organizer(s): Brian Yandell, University of Wisconsin - Madison	Problems (Added fee \$\$\$)8:30 a.m.—5:00 p.m.S-Grand Ballroom C
	ASA, Section on Statistical Learning and Data Mining
6:30 p.m.—7:00 p.m. S-Ravenna A	Instructor(s): Ali Shojaie, University of Washington
Section on Statistics in Epidemiology Open Business Meeting	
Chair(s): Babette Brumback, University of Florida	CE_22C
6:30 p.m.—8:00 p.m. S-Willow B	Managing Statistical Consulting Projects: Lessons from the
6:30 p.m.—8:00 p.m. S-Willow B Statistics without Borders Business Meeting	Front (Added fee \$\$\$) 8:30 a.m.—5:00 p.m. S-Grand Ballroom A
Chair(s): Cathy Furlong, SWB	8:30 a.m.—5:00 p.m. S-Grand Ballroom A ASA, Section on Statistical Consulting
	Instructor(s): Michael Greene, Deloitte Consulting; David Steier,
6:30 p.m.—8:00 p.m. S-Willow A	Deloitte Consulting
Tsinghua Center for Statistical Science Reception	
Organizer(s): Jun Liu, Harvard University	CE_23C
6:30 p.m.—8:30 p.m. S-Grand Ballroom D	Software Engineering for Statisticians (Added fee \$\$\$) 8:30 a.m.—5:00 p.m. S-Grand Ballroom B
Joint SPES/Q&P Business Meeting and Mixer	8:30 a.m.—5:00 p.m. S-Grand Ballroom B ASA, Section on Bayesian Statistical Science
Chair(s): Stephanie DeHart, DuPont	Instructor(s): Murray Stokely, Google
	instructor(o) interney stories, sooge
7:00 p.m.—8:00 p.m. S-Ballard	CE_24C
Awards Ceremony for the Section on Statistics in	Statistical Methods for Ranking Data (Added fee \$\$\$)
Epidemiology Chair(s): Babette Brumback, University of Florida	8:30 a.m.—5:00 p.m. S-Willow A ASA
Chair(5). Dabette Drumback, Oniversity of Pronda	Instructor(s): Mayer Alvo, University of Ottawa; Philip L.H. Yu, The
7:00 p.m.—8:00 p.m. S-University	University of Hong Kong
Marketing Section Business Meeting	
Chair(s): James Wendelberger, Los Alamos National Laboratory	CE_25C
0.00	Introduction to Structural Equation Modeling and Its
8:00 p.m.—10:00 p.m. S-University	Applications (Added fee \$\$\$)
Marketing Section Mixer Chair(s): James Wendelberger, Los Alamos National Laboratory	1:00 p.m.—5:00 p.m. S-Willow B ASA
Charlof, James wendenberger, 105 mannos inauonai Laboratory	Instructor(s): Yiu-Fai Yung, SAS Institute
9:30 p.m.—12:00 a.m. S-Metropolitan Ballroom JSM Dance Party and Lounge	

GENERAL PROGRAM SCHEDULE Seattle JSM 2015

● Themed Session ■ Applied Session ◆ Presenter CC-Washington State Convention Center S-Sheraton Seattle GH-Grand Hyatt TCC-The Conference Center

CE_26C Meta-Analysis: Combining the Results of Multiple Studies (Added fee \$\$\$) 1:00 p.m.—5:00 p.m. S-Grand Ballroom D ASA, Health Policy Statistics Section Instructor(s): Christopher Schmid, Brown University; Ingram Olkin, Stanford University	278CC- Ballroom 6ESection on Statistical Consulting A.M. Roundtable Discussion (Added fee \$\$\$)Section on Statistical ConsultingOrganizer(s): Isabella R. Ghement, Ghement Statistical Consulting Company Ltd.TL05What Makes One an Excellent Statistical Consultant?—◆ Vaneeta Kaur Grover, The Chemours Company
Roundtables with Coffee	279 CC- Ballroom 6E
7:00 a.m.—8:15 a.m.	Section on Statistics in Epidemiology A.M.
274 CC-Ballroom 6E Section on Physical and Engineering Sciences A.M. Roundtable Discussion (Added fee \$\$\$) Section on Physical and Engineering Sciences Organizer(s): Ananda Sen, University of Michigan TL01 SWING into a Successful Statistical Career— + Stephanie DeHart, DuPont 275 CC-Ballroom 6E CANCELLED- Health Policy Statistics Section A.M. Roundtable Discussion (Added fee \$\$\$) Health Policy Statistics Section Organizer(s): Frank Yoon, Mathematica Policy Research 276 CC-Ballroom 6E Section on Statistical Education A.M. Roundtable Discussion (Added fee \$\$\$) Section on Statistical Education A.M. Roundtable Discussion (Added fee \$\$\$) Section on Statistical Education Organizer(s): Patricia Humphrey, Georgia Southern University TL03 Resampling in the Undergraduate Curriculum— + Tim Hesterberg, Google	Roundtable Discussion (Added fee \$\$\$) Section on Statistics in Epidemiology Organizer(s): Daniel Gillen, UC Irvine TL06 Epidemiological Study Designs for Longitudinal Data— Jonathan Schildcrout, Vanderbilt University 280 CC- Ballroom 6E Quality and Productivity Section A.M. Roundtable Discussion (Added fee \$\$\$) Quality and Productivity Section Organizer(s): John Louis Szarka, TL07 The Role of Confirmation in Designed Experiments— + Willis A. Jensen, W.L. Gore & Associates 281 CC- Ballroom 6E Biopharmaceutical Section A.M. Roundtable Discussion (Added fee \$\$\$) Biopharmaceutical Section Organizer(s): Olga Marchenko, Quintiles TL08 Minimization Randomization: What Are the Controversial Issues?— Boguang Zhen, FDA/CBER
277 CC- Ballroom 6E Mental Health Statistics Section A.M. Roundtable Discussion (Added fee \$\$\$) Mental Health Statistics Section Organizer(s): Zhehui Luo, Michigan State University TL04 How to Get Involved with ASA Activities and Network—◆ Douglas Gunzler, Case Western Reserve University	Special Presentation 8:30 a.m.—10:20 a.m. 282 CC- Ballroom 6E Introductory Overview Lecture: Statistical Issues in Computational Neuroscience—Invited ASA, ENAR, WNAR, IMS, SSC, International Indian Statistical Association, International Chinese Statistical Association, Ko- rean International Statistical Society, International Society for Bayesian Analysis (ISBA), Royal Statistical Society, International Statistical Institute Organizer(s): Hongtu Zhu, The University of North Carolina at Chapel Hill Chair(s): Qiang Sun, Princeton University

Tuesday

● Themed Session ■ Applied Session ◆ Presenter CC-Washington State Convention Center S-Sheraton Seattle GH-Grand Hyatt TCC-The Conference Center

8:35 a.m.	Neural Recordings, Computational Neuroscience, and Statistics— ♦ Robert Kass, Carnegie Mellon University	9:25 a.m.	Multiply Robust Imputation Procedures for the Treatment of Item Nonresponse in Surveys— ◆David Haziza, University of Montreal; Sixia Chen, Westat
9:05 a.m.	Statistical Analysis of Neuroimaging Data— ♦ Martin A. Lindquist, The Johns Hopkins University	9:50 a.m.	Remedies for Informative Sampling in Small-Area Estimation and Imputation— ◆ Emily Berg, Iowa State University
9:35 a.m.	Big Data Integration in Biomedical Studies— ✦ Hongtu Zhu, The University of North Carolina at Chapel Hill	10:15 a.m.	Floor Discussion
10:05 a.m.	Floor Discussion	Trials—	CC-4C3 group Analysis Issues in Clinical Invited mational Chinese Statistical Association
Invited	Sessions 8:30 a.m.—10:20 a.m.		: Alex Dmitrienko, Quintiles x Dmitrienko, Quintiles
283 Recent A Invited	CC-603 Advances in Quantile Regression—	8:35 a.m.	Do Subgroup Analyses Harm? Usually Not. Are They Helpful? It Depends. A Regulatory and Practical Review— + Christoph Muysers, Bayer HealthCare
IMS Organizer(s)	: Xuming He, University of Michigan ming He, University of Michigan	8:55 a.m.	Common Practices in Industry for Subgroups Identification and Analysis in Clinical Trials—
8:35 a.m.	Computational Methods in Quantile Regression— ✦Roger Koenker, IMS	9:15 a.m.	Many Faces of Subgroup Analysis in Clinical Drug Development—✦Ilya Lipkovich, Quintiles; Alex Dmitrienko, Quintiles
9:05 a.m.	Comparing Censored Quantile Regression Models in Prediction Performances— Ruosha Li, The University of Texas School of Public Health; Limin	9:35 a.m.	Disc: Gary Koch, The University of North Carolina at Chapel Hill
	Peng, Emory University	9:55 a.m.	Disc: H.M. James Hung, FDA
9:35 a.m.	Multiple-Output Functional Quantile Regression—	286 Function	CC-607 nal Data Analysis I—Invited
10:05 a.m.	Floor Discussion	IMS	ai Data maryois i minited
284	CC-201	1 0 0	: John Aston, University of Cambridge n Aston, University of Cambridge
Innovations in Survey Statistics with Applications—Invited IMS, Government Statistics Section, Statistics Without Borders, Committee on Applied Statisticians		8:35 a.m.	Variable Selection in Fully Functional Regression Models—✦Alexander Aue, UC Davis; Holger Dette, Ruhr University Bochum; Siegfried H^rmann, UniversitÈ libre de Bruxelles
0 ()	: Jean D. Opsomer, Colorado State University ah Nusser, Iowa State University	9:05 a.m.	Amplitude and Phase Variation of Generalized Functional Data— ♦ Victor Michael Panaretos, EPFL
8:35 a.m.	Measurement Error in Dual Frame Designs— ✦ Lynne Stokes, Southern Methodist University; Dong Lin, Capital One	9:35 a.m.	Regression Analysis for Multivariate Random Functions— ◆Jeng-Min Chiou, Academia Sinica
9:00 a.m.	Design and Estimation Considerations for Stratum Jumping in the National Survey of College Graduates—✦Jay Breidt, Colorado State University; Jean D. Opsomer, Colorado State University; Michael White, U.S. Census Bureau	10:05 a.m.	Floor Discussion

GENERAL PROGRAM SCHEDULE

Seattle JSM 2015

● Themed Session 🔳 Applied Session 🔶 Presenter 🛛 CC-Washington State Convention Center S-Sheraton Seattle 🛛 GH-Grand Hyatt TCC-The Conference Center

287 **CC-206** Complex Data, Inhomogeneous Data, and **Big Data**—Invited

Section on Nonparametric Statistics, Government Statistics Section

Organizer(s): Haonan Wang, Colorado State University Chair(s): Zhengjun Zhang, University of Wisconsin

8:35 a.m.	Heterogeneous Data Analysis Based on HDLSS
	Asymptotics— James Stephen Marron, The
	University of North Carolina

- 9:00 a.m. Statistical Inference for Complex Data Objects-✦Haonan Wang, Colorado State University; Ela Sienkiewicz, Colorado State University
- Heterogeneous Graph Estimation-Yang Ning, 9:25 a.m. Princeton University; + Han Liu, Princeton University
- Statistical Analysis of Heterogeneous Data in 9:50 a.m. Forensic Science-+Hari Iyer, National Institute of Standards and Technology; Soweon Yoon, Michigan State University/National Institute of Standards and Technology; Elham Tabassi, National Institute of Standards and Technology
- Floor Discussion 10:15 a.m.

288 TCC-101 Functional Data Analysis in Medical

Imaging—Invited

Section on Statistics in Imaging, Mental Health Statistics Section, SSC, Biometrics Section

Organizer(s): Jianhua Hu, MD Anderson Cancer Center Chair(s): Jianhua Hu, MD Anderson Cancer Center

8:35 a.m.	Correlated Curve Estimation with Application to Perfusion CT—Yuan Wang, MD Anderson Cancer Center; Jianhua Hu, MD Anderson Cancer Center; Kim-Anh Do, MD Anderson Cancer Center; ✦Brian Hobbs, MD Anderson Cancer Center
8:55 a.m.	Partially Functional Linear Regression in High Dimensions—✦ Fang Yao, University of Toronto; Kaijie Xue, University of Toronto; Dehan Kong, The University of North Carolina at Chapel Hill; Hao Helen Zhang, The University of Arizona
9:15 a.m.	Nonparametric Analysis of Tracer Kinetics from Dynamically Acquired PET Imaging Data— ✦ Finbarr O'Sullivan, University College Cork
9:35 a.m.	EEG/MEG Source Reconstruction with Spatial- Temporal Two-Way Regularized Regression—

9:55 a.m. Quantifying Functional Connectivity in Brain Imaging: The Functional Data Approach-+Jane-Ling Wang, UC Davis; Jingjiang He, UC Davis; Xiaoke Zhang, UC Davis; Owen Carmichael, UC Davis; Hans-Georg G. Mueller, UC Davis

Floor Discussion 10:15 a.m.

289

Computational Methods for Network Data Analysis—Invited

Section on Statistical Computing, Section on Statistics in Defense and National Security, Government Statistics Section

Organizer(s): Yuguo Chen, University of Illinois at Urbana-Champaign

Chair(s): Yuguo Chen, University of Illinois at Urbana-Champaign

8:35 a.m.	Statistical Analysis of Network Data Objects, with Applications in Functional Neuroimaging—◆Eric Kolaczyk, Boston University; Cedric Ginestet, Boston University; Steve Rosenberg, Boston University; Lizhen Lin, The University of Texas at Austin
9:05 a.m.	Multilinear Models for Longitudinal Relational Tensor Data— + Peter Hoff, University of Washington
9:35 a.m.	Variational Methods for Modeling Large Networks- Duy Q. Vu, The University of Melbourne; ✦ David R. Hunter, Penn State; Michael Schweinberger, Rice University
10:05 a.m.	Floor Discussion

290

CC-4C4

CC-2B

Estimands and Their Role in Clinical **Trials: Defining Suitable Primary Scientific** Questions of Interest—Invited

Biopharmaceutical Section, Biometrics Section, Section on Medical Devices and Diagnostics

Organizer(s): Frank Bretz, Novartis Chair(s): Mouna Akacha, Novartis

8:35 a.m.	Evaluating Effectiveness of a New Treatment Indication: A Succession of Clinical Trials with Varying Estimands— Scott Emerson, University of Washington
9:00 a.m.	Considerations and Consequences of De-Jure and De-Facto Estimands—◆Craig H. Mallinckrodt, Eli Lilly and Company
9:25 a.m.	What to Estimate in Symptom Trials— +Thomas Permutt, FDA
9:50 a.m.	Disc: Roderick Little, University of Michigan
10:15 a.m.	Floor Discussion

● Themed Session 🔳 Applied Session 🔶 Presenter 🛛 CC-Washington State Convention Center S-Sheraton Seattle GH-Grand Hyatt TCC-The Conference Center

291CC-4C2■ Statistical Innovations for Genetic AssociationStudies—Invited

International Chinese Statistical Association, Biometrics Section, International Indian Statistical Association

Organizer(s): Yi-Juan Hu, Emory University Chair(s): Yi-Juan Hu, Emory University

- 8:35 a.m. Genetic Association Analysis Under Complex Survey Sampling—✦ Danyu Lin, The University of North Carolina
- 9:00 a.m. Developing Polygenic Risk Prediction Models Based on Winner's Curse Correction and Multidimensional Thresholding—✦ Nilanjan Chatterjee, National Cancer Institute; Jianxin Shi, National Cancer Institute
- 9:25 a.m. Incorporating Functional Information in Tests of Excess De Novo Load—✦Andrew Allen, Duke University; Yu Jiang, Duke University; Slave Petrovski, Duke University; Kouros Owzar, Duke University; David Goldstein, Duke University
- 9:50 a.m. Analysis for Multiple Phenotypes in Genome-Wide Association Studies—✦Xihong Lin, Harvard School of Public Health; Zhonghua Liu, Harvard University
- 10:15 a.m. Floor Discussion

292 CC-310 ■ New Horizons in Phylogenetic Inference— Invited

International Indian Statistical Association

Organizer(s): Arindam RoyChoudhury, Columbia University Chair(s): Arindam RoyChoudhury, Columbia University

8:35 a.m.	Phylogenetic Experimental Design in the Era of Big Data— Jeffrey P. Townsend, Yale University
9:05 a.m.	Parameter Identifiability and Inference for Species Phylogenies Under the Coalescent—
9:35 a.m.	Making the Most of Data Augmentation in Phylogenetics— + Vladimir Minin, University of Washington
10:05 a.m.	Floor Discussion

293 CC-608 Statistics in Practice for National Security Risk Analysis—Invited

Section on Risk Analysis, Section on Statistics in Defense and National Security, International Indian Statistical Association, Committee on Applied Statisticians

Organizer(s): Robert Brigantic, PNNL Chair(s): Robert Brigantic, PNNL

8:35 a.m. A Primer on National Security Risk Analysis-◆ Samrat Chatterjee, Pacific Northwest National Laboratory Large-Scale Visual Exploration of Radiological and 8:50 a.m. Nuclear Risk-Assessment Methods-+Landon Sego, Pacific Northwest National Laboratory; Daniel Fortin, Pacific Northwest National Laboratory; **Robert Brigantic, PNNL** 9:05 a.m. Systems Modeling for Rapid Containment and Casualty Mitigation-+Eva Lee, Georgia Institute of Technology 9:20 a.m. Approaches and Concerns with Incorporating Available Statistical Information in Terrorism Institute Techniques for Risk Scoring of Automated National 9:35 a.m. Security Watchlist Checks-+Tony Kassekert, DHS/U.S. Citizenship and Immigration Services: Mark Montezemolo, DHS/U.S. Citizenship and **Immigration Services** Toward a Science of Security Games: Key 9:50 a.m. Algorithmic Principles, Deployed Applications, and Research Challenges—♦ Milind Tambe, University of Southern California Floor Discussion 10:05 a.m.

294

CC-609

■ ● The Statistics Identity Crisis: Are We Really Data Scientists?—Invited

Section on Statistical Education, SSC, Section on Statistical Consulting, Committee on Applied Statisticians

Organizer(s): Jeffrey T. Leek, Johns Hopkins Bloomberg School of Public Health

Chair(s): Jeffrey T. Leek, Johns Hopkins Bloomberg School of Public Health

8:35 a.m.	'Am I a Data Scientist?': The Applied Statistics Student's Identity Crisis—✦Alyssa Frazee, Stripe
9:00 a.m.	How Industry Views Data Science Education in Statistics Departments— ♦ Chris Volinsky, AT&T
9:25 a.m.	Evaluating Data Science Contributions in Teaching and Research— A Lance Waller, Emory University

GENERAL PROGRAM SCHEDULE Seattle JSM 2015

● Themed Session 🔳 Applied Session 🔶 Presenter 🛛 CC-Washington State Convention Center S-Sheraton Seattle 🛛 GH-Grand Hyatt TCC-The Conference Center

- Teach Data Science and They Will Come—+Jennifer 9:50 a.m. Bryan, The University of British Columbia
- Floor Discussion 10:15 a.m.

Invited Panels 8:30 a.m.—10:20 a.m.

295

CC-3B

• Getting It Right with Practical Ethics: How Academia, Government, and Industry Can Implement Standards of Practice for **Quantitative Sciences—Invited**

Committee on Professional Ethics, Section on Statistical Education

Organizer(s): Pandurang M. Kulkarni, Eli Lilly and Company Chair(s): Jonathan Gelfond, The University of Texas at San Antonio Panelists: ◆ Pandurang M. Kulkarni, Eli Lilly and Company

- ◆Lisa LaVange, FDA/CDER
- ✦Rochelle Tractenberg, Georgetown University
- ◆ Sastry Pantula, Oregon State University
- Floor Discussion 10:15 a.m.

Topic-Contributed Sessions 8:30 a.m.—10:20 a.m.

296

CC-617

Designs and Statistical Methods Used in Army Study to Assess Risk and Resilience in Servicemembers (Army STARRS): A Partnership for Actionable Science—Topic-Contributed Mental Health Statistics Section, Health Policy Statistics Section

Organizer(s): Tzu-Cheg Kao, Uniformed Services University of the Health Sciences

Chair(s): Juned Siddique, Northwestern University

- The Army STARRS Project: Statistical Design and 8:35 a.m. Methods for an Integrated Investigation of the Epidemiological, Biological, and Neurocognitive Predictors of Suicidal Behavior-+Steven Heeringa, University of Michigan Institute for Social Research; Paul C. Schulz, Institute for Social Research; Heather M. Schroeder, Institute for Social Research
- Statistical Design and Methods for Integrating 8:55 a.m.

Biomarker and Genetic Data into the Army STARRS Epidemiological Study of Suicidality-+Colter Mitchell, University of Michigan

- The Army STARRS Project: Extracting 9:15 a.m. Administrative Data and Early Findings--✦Alan Zaslavsky, Harvard Medical School
- 9:35 a.m. The Army Study to Assess Risk and Resilience in Servicemembers (Army STARRS): Statistical Designs and Methods for Predicting Nonfatal Suicidal Behaviors-+Tzu-Cheg Kao, Uniformed Services University of the Health Sciences: Steven Heeringa, University of Michigan Institute for Social Research; Alan Zaslavsky, Harvard Medical School; James Naifeh, CSTS, USUHS; Pablo Aliaga, CSTS, USUHS; Patti Vegella, CSTS, USUHS; Tsz Ng, CSTS, USUHS; Bailey Zhang, CSTS, USUHS; Christina Buckley, CSTS, USUHS; Carol Fullerton, CSTS, USUHS; Gary Wynn, CSTS, USUHS; James McCarroll, CSTS, USUHS; Nancy Sampson, Harvard Medical School; Lisa Colpe, NIH/NIMH; Michael Schoenbaum, NIH/NIMH; Kenneth Cox, U.S. Army Public Health Command; Ronald Kessler, Harvard Medical School; Murray Stein, UC San Diego/VA San Diego Healthcare System; Robert Ursano, CSTS, USUHS Disc: Knashawn H. Morales, University of 9:55 a.m.
- Pennsylvania Perelman School of Medicine
- Floor Discussion 10:15 a.m.

297

CC-2A Clustering Data in Many Forms-Topic-Contributed

Section on Statistical Learning and Data Mining, Government Statistics Section, Section on Statistics and the Environment

Organizer(s): Tanzy Love, University of Rochester Chair(s): David S. Matteson, Cornell University

8:35 a.m. Joint Modeling and Clustering Paired Generalized Longitudinal Trajectories with Application to Cocaine Abuse Treatment Data—**+**Yehua Li, Iowa State University; Hui Huang, Peking University; Yongtao Guan, University of Miami On K-Means Algorithm with Membership 8:55 a.m. Constraints-+Volodymyr Melnykov, The University of Alabama; Igor Melnykov, Colorado State University - Pueblo Simultaneous Model-Based Clustering and Variable 9:15 a.m. Selection: Extension to Mixed-Distribution Data-✦Tanzy Love, University of Rochester; Katie Evans, DuPont; Sally W. Thurston, University of Rochester Bayesian Clustering of Multi-Source Data-+Eric 9:35 a.m. Lock, University of Minnesota

- Themed Session Applied Session ◆ Presenter CC-Washington State Convention Center S-Sheraton Seattle GH-Grand Hyatt TCC-The Conference Center
- 9:55 a.m. Clustering of Spatiotemporal Data with Applications to Wind Speeds—✦Laura Tupper, Cornell University; David S. Matteson, Cornell University; C. Lindsay Anderson, Cornell University
- 10:15 a.m. Floor Discussion

298

CC-620

300

• Statistical Innovations in Failure-Time Modeling of Complex Systems: Pathway to a Better Decision—Topic-Contributed

Section on Physical and Engineering Sciences, Section on Statistics in Defense and National Security, Quality and Productivity Section

Organizer(s): Sanjib Basu, Northern Illinois University Chair(s): Arpita Chatterjee, Georgia Southern University

- 8:35 a.m. Inference Based on Data from Superpositions of Renewal Processes—✦William Meeker, Iowa State University; Ye Tian, Facebook; Luis Escobar, Louisiana State University
- 8:55 a.m. Parametric Analysis of Repairable Systems Under Competing Risks—✦Ananda Sen, University of Michigan; Anupap Somboonsavatdee, Chulalongkorn University
- 9:15 a.m. Inference for Step-Stress Models—✦Nandini Kannan, National Science Foundation
- 9:35 a.m. A General Class of Multicomponent System Models with Limited Failure—✦ Sanjib Basu, Northern Illinois University; Qi Jiang, Northern Illinois University
- 9:55 a.m. Floor Discussion

299

TCC-204

■ Calibration and Semiparametric Techniques in Survey and Biostatistical Research—Topic-Contributed

Survey Research Methods Section, SSC, Biometrics Section Organizer(s): Yan Li, University of Maryland

Chair(s): Barry I. Graubard, National Cancer Institute

- 8:35 a.m. Calibration and Model-Robustness: How Close Can We Get to Full Efficiency?—◆Thomas Lumley, The University of Auckland
 8:55 a.m. Range-Restricted Calibration Weights and Related Inference Problems—◆Wilson Lu, Acadia University; Changbao Wu, University of Waterloo
- 9:15 a.m. Weighted Estimating Equations Based on Response Propensities in Terms of Covariates That Are Observed Only for Responders—◆Eric Slud, U.S. Census Bureau
- 9:35 a.m. Improving Efficiency Under Two-Phase Sampling—

✦Takumi Saegusa, Fred Hutchinson Cancer Research Center; Jon August Wellner, University of Washington

9:55 a.m. Longitudinal Functional Additive Model with Continuous Proportional Outcomes— Haocheng Li, University of Calgary; Raymond Carroll, Texas A&M University; Sarah Kozey-Keadle, National Cancer Institute

10:15 a.m. Floor Discussion

■ ● Clinical Trials: With So Many Assumptions, How Reliable Are the Results?— Topic-Contributed

Biopharmaceutical Section, Government Statistics Section, Section for Statistical Programmers and Analysts

Organizer(s): Donna L. Kowalski, Astellas Chair(s): Donna L. Kowalski, Astellas

Consequences of Misspecified Clusters in Group 8:35 a.m. Randomized Trials Abigail Shoben, The Ohio State University; Rebecca Andridge, The Ohio State University; David M. Murray, NIH Sensitivity Analyses for Handling Sample 8:55 a.m. Heterogeneity and Missing Data in Clinical Trials in Alcohol Dependence— Alitza Gueorguieva, Yale University; Stephanie O'Malley, Yale University; John H. Krystal, Yale University 9:15 a.m. Impact of Length Difference in Risk and Comparison Windows: A Cautionary Note-*Xiaoming Li, **Gilead Sciences** 9:35 a.m. How to Strengthen Analyses by Dropping Risky Assumptions: Three Examples— Devan Mehrotra, Merck Floor Discussion 9:55 a.m.

301

CC-610

CC-612

■ ● Are There Cancer Clusters in Florida? Five Answers—Topic-Contributed

Section on Statistics in Epidemiology, Health Policy Statistics Section, Biometrics Section, Scientific and Public Affairs Advisory Committee

Organizer(s): David Banks, Duke University Chair(s): David Banks, Duke University

8:35 a.m. A Cluster Analysis of Pediatric Cancer Incidence Rates in Florida: 2000–2010—✦Raid Amin, University of West Florida; Michael Hendryx, Indiana University; Matthew Shull, University of West Florida; Alexander Bohnert, Nuremberg University-Erlangen

8:55 a.m.	Wombling Analysis of Childhood Tumor Rates in Florida— ◆Matthew Heaton, Brigham Young University
9:15 a.m.	Identifying Pediatric Cancer Clusters in Florida Using Loglinear Models and Generalized Lasso Penalties— ✦ Hao Wang, Michigan State University; Abel Rodriguez, UC Santa Cruz
9:35 a.m.	Childhood Brain Cancer in Florida: A Bayesian Clustering Approach—✦Chawarat Rotejanaprasert,
9:55 a.m.	Disc: Lurdes Inoue, University of Washington
10:15 a.m.	Floor Discussion

302 CC-214 Student Paper Competition—Topic-Contributed Section on Statistics and the Environment

Organizer(s): Edward Boone, Virginia Commonwealth University Chair(s): Megan Higgs, Montana State University

8:35 a.m.	Regression-Based Covariance Functions for Nonstationary Spatial Modeling— Mark Risser, The Ohio State University; Catherine Calder, The Ohio State University
	Ohio State University

- 8:55 a.m. A Multi-Scale Reconstruction of Bivariate Paleoclimate from Tree Rings Using a Mechanistic Growth Model-+John Tipton, Colorado State University; Mevin Hooten, Colorado State University
- 9:15 a.m. A Monte Carlo Approach to Quantifying Model Error in Intractable Bayesian Hierarchical Models-◆ Staci White, The Ohio State University; Radu Herbei, The Ohio State University
- Bayesian Melding of the Dead-Reckoned Path and 9:35 a.m. GPS Measurements for an Accurate and High-Resolution Path of Marine Mammals— + Yang Liu, The University of British Columbia; Brian C. Battaile, The University of British Columbia Marine Mammal Research Unit; James Zidek, The University of British Columbia; Andrew W. Trites, The University of British Columbia Marine Mammal Research Unit
- 9:55 a.m. Floor Discussion

303 **CC-618** Dose Uncertainty and Risk Estimation in Radiation Epidemiology—Topic-Contributed

Section on Teaching of Statistics in the Health Sciences Organizer(s): Ruth Pfeiffer, National Cancer Institute Chair(s): Ruth Pfeiffer, National Cancer Institute

Risk Estimation in the NCI Study of Thyroid Disease 8:35 a.m. in Kazakhstan: Methods and Findings to Account

for Complex Uncertainty in Radiation Dosimetry-◆ Deukwoo Kwon, University of Miami; F. Owen Hoffman, Oak Ridge Center for Risk Analysis; Brian E. Moroz, National Cancer Institute; Steven Simon, National Cancer Institute

- 8:55 a.m. Application of Measurement Error Techniques to Radiation Epidemiology-+Mark Peter Little, National Cancer Institute
- 9:15 a.m. A Two-Dimensional Monte Carlo Approach to Radiation Dose Reconstruction for Epidemiologic Studies-+Steven Simon, National Cancer Institute; Owen Hoffman, Oak Ridge Center for Risk Analysis; Eduard Hofer, Retired 9:35 a.m. Accounting for Shared Dosimetry Error in Epidemiologic Analyses—◆Daniel Stram, University of Southern California
- Disc: Dale Preston, Hirosoft International 9:55 a.m.
- 10:15 a.m. Floor Discussion

304

CC-3A Advances in the Statistical Analysis of Text—Topic-Contributed

Section on Statistics in Defense and National Security Organizer(s): Wendy Martinez, Bureau of Labor Statistics Chair(s): David Marchette, Naval Surface Warfare Center

8:35 a.m.	B-Privy Dynamics in the Probability Plane: Quantitative Horizon Scanning from a Physics Perspective—✦Jeffrey L. Solka, NSWCDD; Dan Parks, NSWCDD; Richard Tatum, NSWCPC
8:55 a.m.	Evaluation of Automated Storytelling Procedures— ✦John Rigsby, Naval Surface Warfare Center; Daniel Barbar•, George Mason University
9:15 a.m.	Categorizing Sentiment Using Unstructured Text— ♦Wendy Martinez, Bureau of Labor Statistics; Lucilla Tan, Bureau of Labor Statistics
9:35 a.m.	Tracking Evolution in Text Data Streams via Online Density-Based Clustering— Avory Bryant, Naval Surface Warfare Center
9:55 a.m.	Disc: David Jakubek, Defense Science Board
10:15 a.m.	Floor Discussion

305

SBSS Student Travel Award Winners - Session 2—Topic-Contributed

Section on Bayesian Statistical Science, International Society for Bayesian Analysis (ISBA)

Organizer(s): Catherine Calder, The Ohio State University Chair(s): David B. Dahl, Brigham Young University

CC-212

● Themed Session ■ Applied Session ◆ Presenter CC-Washington State Convention Center S-Sheraton Seattle GH-Grand Hyatt TCC-The Conference Center

8:35 a.m.	Bayesian Sparse Reduced Rank Multivariate Regression—◆Gyuhyeong Goh, University of Connecticut; Kun Chen, University of Connecticut; Dipak K. Dey, University of Connecticut
8:55 a.m.	Functional Gaussian Process Model for Bayesian Nonparametric Analysis—✦Leo Duan; Xia Wang, University of Cincinnati; Rhonda Szczesniak, Cincinnati Children's Hospital Medical Center
9:15 a.m.	Scalable Bayesian Variable Selection Using Non-Local Prior Densities in Ultrahigh-Dimensional Settings— ✦ Minsuk Shin, Texas A&M University; Anirban Bhattacharya, Texas A&M University; Valen E. Johnson, Texas A&M University
9:35 a.m.	The Bayesian Group Bridge for Bilevel Variable Selection—✦ Himel Mallick, The University of Alabama at Birmingham; Nengjun Yi, The University of Alabama at Birmingham
9:55 a.m.	Efficient Bayesian Estimation and Uncertainty Quantification in Differential Equation Models— ✦ Prithwish Bhaumik, North Carolina State University; Subhashis Ghosal, North Carolina State University
10:15 a.m.	Floor Discussion

306

CC-308

Statistical Computing and Graphics Student Paper Competition—Topic-Contributed

Section on Statistical Graphics, Section on Statistical Computing

Organizer(s): Aarti Munjal, University of Colorado Denver Chair(s): Feng Liang, University of Illinois at Urbana-Champaign

8:35 a.m.	PhyViz: Phylogenetic Visualization of Genealogical Information in R— + Lindsay Rutter, Iowa State University; Dianne Cook, Iowa State University; Susan Ruth VanderPlas, Iowa State University
8:55 a.m.	Efficient Penalty Search for Multiple Changepoint Detection in Big Data—✦Kaylea Haynes, Lancaster University; Idris Eckley, University of Lancaster; Paul Fearnhead, Lancaster University
9:15 a.m.	An R Package for the Analysis of Spatially Explicit Capture-Recapture Data—✦Ben Stevenson, University of St. Andrews; David Borchers, University of St. Andrews
9:35 a.m.	Introducing Statistics with IntRo—✦Andrea Kaplan, Iowa State University; Eric Hare, Iowa State University
9:55 a.m.	Disc: Hadley Wickham, Rice University
10:15 a.m.	Floor Discussion

Topic-Contributed Panels 8:30 a.m.—10:20 a.m.

307

CC-606

■ ● Vital Collaborations Among Academia, Industry, and Government—Topic-Contributed Health Policy Statistics Section, SPAIG Committee, Korean International Statistical Society, International Chinese Statis-

tical Association, Government Statistics Section, Section on Statistical Consulting

Organizer(s): Kelly H. Zou, Pfizer Inc.

Chair(s): Kelly H. Zou, Pfizer Inc.

- Panelists: ◆ Dongseok Choi, Oregon Health & Science University
 - ◆John E. Kolassa, Rutgers University
 - Mani Lakshminarayanan, Pfizer Inc.
 - ◆Barry D. Nussbaum, EPA
 - ♦A. James O'Malley, Dartmouth College
 - ✦Wei Shen, Eli Lilly and Company

Floor Discussion 10:15 a.m.

Contributed Sessions 8:30 a.m.—10:20 a.m.

308

CC-4C1 SPEED: Health Policy and Mental Health Statistics—Contributed

Health Policy Statistics Section, Mental Health Statistics Section

Chair(s): Abhijit Dasgupta, ARAASTAT

8:35 a.m.	Developing Reliability-Adjusted Rates to Profile the Quality of Home- and Community-Based Services Delivered to Medicaid Beneficiaries Using an Empirical Bayes Framework— Sheng Wang, Mathematica Policy Research; Alex Bohl, Mathematica Policy Research, Inc.; Dejene Ayele, Mathematica Policy Research, Inc.
8:40 a.m.	An Interrupted Time Series Analysis of the Mental Health Parity and Addiction Equity Act's Impact on Utilization and Expenditures Among Behavioral Health Care 'Carve-In' Enrollees— Jessica Harwood; Susan L. Ettner, UCLA
8:45 a.m.	The Impact of Modeling Strategy and Informative Censoring on Estimated Readmission Risk— ✦ Brittney Bailey, The Ohio State University;

Abigail Shoben, The Ohio State University; Randi Foraker, The Ohio State University

- 8:50 a.m. Signal Drift and Calibration for Magnetic Resonance Spectroscopy— Laura Mariano, Draper Laboratory; Ben Rowland, Brigham and Women's Hospital; John Irvine, The Charles Stark Draper Laboratory; Alexander Lin, Brigham and Women's Hospital
- Comprehensive Risk Prediction Using Interactive 8:55 a.m. Graph-Guided Fussed Lasso Penalty-+Zhaonan Sun, IBM T.J. Watson Research Center; Fei Wang, University of Connecticut; Jianying Hu, IBM T.J. Watson Research Center
- Evaluating Missing Data Methods for Health 9:00 a.m. Disparities Study Using HCUP State Inpatient Databases-+Wei Zhang, The George Washington University; Andrew Gelman, Columbia University; Stephen Lyman, Hospital for Special Surgery; Yan Ma, The George Washington University
- A Localized Prediction Algorithm for Personalized 9:05 a.m. Trauma Care— Sara Moore; Alan Hubbard, UC Berkeley; Mitchell J. Cohen, UC San Francisco
- A Comparison of Longitudinal Data Analysis 9:10 a.m. Methods to Evaluate the Impact of HIV Legislation-+Simone Gray, CDC; Patricia Sweeney, CDC; David Purcell, CDC; Jenny Sewell, CDC; Aruna Surendera Babu, CDC; Brett Tarver, CDC; Joseph Prejean, CDC; Jonathan Mermin, CDC
- 9:15 a.m. Quantifying Telemedicine Intensive Care in the Veterans Health Administration (VHA) — Amy O'Shea, Department of Veterans Affairs; Lynelle Johnson, VA Healthcare System of Ohio; Mary Vaughan Sarrazin, CADRE, Iowa City VA Health Care System; Peter Cram, University Health Network and Mount Sinai Hospital/University of Toronto; Heather Schacht Reisinger, CADRE, Iowa City VA Health Care System
- Comparisons of Survival Analysis Methods 9:20 a.m. for Doubly Truncated Data—◆Lior Rennert, University of Pennsylvania; Sharon X. Xie, University of Pennsylvania
- Combining Item Response Theory with Multiple 9:30 a.m. Imputation to Crosswalk Between Health Assessment Questionnaire— Chenyang Gu; Roee Gutman, Brown University; Vincent Mor, Brown University
- Estimating Causal Effects of Treatment in RCTs 9:35 a.m. with Provider and Subject Noncompliance-+Elisa Sheng, University of Washington; Xiao-Hua Zhou, University of Washington
- Multiple Decision Allocation Strategies in Kidney 9:40 a.m. Paired Donation Program-+Wen Wang, University of Michigan; Mathieu Bray, University of Michigan; Peter X.K. Song, University of Michigan; Alan Leichtman, University of Michigan;

Michael Rees, University of Toledo Medical Center; Valerie Ashby, University of Michigan; Richard Eikstadt, University of Michigan; Audrey Goulding, University of Michigan; John D. Kalbfleisch, University of Michigan

- Teen Pregnancy and STI Prevention Research: 9:45 a.m. Lessons Learned in Hawaii-+Tamara Tom, University of Hawaii
- An Analysis of Factors Associated with Depression 9:50 a.m. in Adults Based on Data from the Behavioral Risk Factor Surveillance System (BRFSS) Survey-◆ Charlotte Mann, Iowa State University; Ulrike Genschel, Iowa State University; Heike Hofmann, Iowa State University
- Understanding Activity Patterns via Functional 9:55 a.m. Data Approach and Quantifying Similarities Across Species-+ Haochang Shou, University of Pennsylvania; Vadim Zipunnikov, Johns Hopkins Bloomberg School of Public Health; Lihong Cui, National Institute of Mental Health; Kathleen Merikangas, National Institute of Mental Health; Sonja Greven, LMU; Ciprian Crainiceanu, The Johns Hopkins University
- 10:00 a.m. Predicting Low Accrual in Cooperative Group Oncology Trials—**Caroline Bennette**, University of Washington; Scott D. Ramsey, Fred Hutchinson Cancer Research Center; Cara L. McDermott, University of Washington; Josh J. Carlson, University of Washington; Anirban Basu, University of Washington; David L. Veenstra, University of Washington
- 10:05 a.m. State-Level Estimates from the NHIS Restricted Data: Analyses to Support States' Implementation and Evaluation of the ACA-+Joanna Turner, University of Minnesota, SHADAC; Heather Mattson Dahlen, University of Minnesota, SHADAC
- 10:10 a.m. Know Your Control Group: Comparison of Military and Civilian Controls in the Study of Traumatic Brain Injury-+John Irvine, The Charles Stark Draper Laboratory; Laura Mariano, Draper Laboratory; Ben Rowland, Brigham and Women's Hospital; Kristin Heaton, U.S. Army Institute of Environmental Medicine; Alexander Lin, Brigham and Women's Hospital

309

SPEED: Methods in Machine and Data Mining—Contributed

Section on Statistical Learning and Data Mining, Section for Statistical Programmers and Analysts

Chair(s): Haim Bar, University of Connecticut

8:35 a.m. Innovated Interaction Screening for High-Dimensional Nonlinear Classification-+Yinfei

CC-401

Kong; Yingying Fan, University of Southern California; Daoji Li, University of Southern California; Zemin Zheng, University of Southern California

- 8:40 a.m. Functional Template Learning for Type Ia Supernova—◆Shiyuan He, Texas A&M University; Jianhua Huang, Texas A&M University; Lifan Wang, Texas A&M University
- 8:45 a.m. Sparse Generalized PCA for Selectable High-Dimensional Analysis—✦Qiaoya Zhang; Yiyuan She, Florida State University; M. Ross Kunz, Idaho National Laboratory
- 8:50 a.m. Understanding Signed Networks Using Balance Theory—◆Derek Feng,
- 8:55 a.m. Mining of Differential Correlation—◆ Kelly Nicole Bodwin, The University of North Carolina at Chapel Hill; Andrew Nobel, The University of North Carolina at Chapel Hill; Kai Zhang, The University of North Carolina at Chapel Hill
- 9:00 a.m. A Significance Test for Graph-Constrained Estimation—◆ Sen Zhao, University of Washington; Ali Shojaie, University of Washington
- 9:05 a.m. Analysis of Contour Data Using Shape Analysis Methods—✦Marepalli Rao, University of Cincinnati; Qin Wang, University of Cincinnati; Subramanyam Kasala, The University of North Carolina
- 9:10 a.m. Dynamic Stratification in Panels—♦ Etienne Josserand, Nielsen; William Waldron, Nielsen
- 9:15 a.m. A Computationally Enhanced Fuzzy Clustering Method for Big Biomedical Data—✦ Chanpaul Jin Wang, University of Massachusetts Medical School; Hua Fang, University of Massachusetts Medical School; Honggang Wang, University of Massachusetts Dartmouth
- 9:20 a.m. Mediation-Based Integrative Genomic Analysis— ◆ Sheila Gaynor, Harvard University; Xihong Lin, Harvard School of Public Health
- 9:25 a.m. Robust Adaptive Group WLAD-LASSO—✦Nedret Billor, Auburn University; Kristin Lilly, Auburn University
- 9:30 a.m. A Compromise Between the Reduction of Collinearity Problems and Bias of Estimation in Ridge Regression: With the Perspective of Loss Function—✦Xiyuan Liu, The George Washington University
- 9:35 a.m. Cohesive Regression Over Networks—◆Tianxi Li, University of Michigan; Elizaveta Levina, University of Michigan; Ji Zhu, University of Michigan
- 9:40 a.m. Multi-Sample Equal-Covariance Function Testing— ◆ Jia Guo, National University of Singapore; Jin-Ting Zhang, National University of Singapore
- 9:45 a.m. Identification of Outliers for Periodic Multivariate

Functional Data—✦Pallavi Sawant, Kansas State University

9:50 a.m. Binormal ROC and Precision-Recall Classification with Nonparametric Functions-+Yingzi Xu, North Carolina State University; Howard Bondell, North Carolina State University 9:55 a.m. Consistent Estimation of Dynamic and Multi-Layer Networks— Qiuvi Han, Harvard University; Edo Airoldi, Harvard University; Kevin Xu, Technicolor Multiple Imputation in the Presence of High-10:00 a.m. Dimensional Data-+ Domonique Watson Hodge, Emory University; Qi Long, Emory University 10:05 a.m. Data-Adaptive Shrinkage to Non-Null Target: Applications in Environmental Epidemiology-✦Yin-Hsiu Chen, University of Michigan The Continuous Configuration Model and 10:10 a.m. Community Detection for Weighted Networks-◆ John Palowitch, The University of North Carolina at Chapel Hill; Shankar Bhamidi, The University of North Carolina; Andrew Nobel, The University of North Carolina at Chapel Hill 10:15 a.m. **Floor Discussion**

Contributed Sessions 8:30 a.m.—10:20 a.m.

310 TCC-202 Spatial and Time Series Modeling—Contributed

Business and Economic Statistics Section, Government Statistics Section, Section on Statistics and the Environment

Chair(s): Kai-Sheng Song, University of North Texas

8:35 a.m.	A Parameter-Driven Logit Regression Model for Binary Time Series—◆ Rongning Wu, Baruch College; Yunwei Cui, University of Houston Downtown
8:50 a.m.	State-Space Modeling for Binomial Time Series with Excess Zeros—✦Fan Tang, The University of Iowa; Joseph Cavanaugh, The University of Iowa
9:05 a.m.	Moment-Based Estimation of VARMA Parameters— Anindya Roy, University of Maryland, Baltimore County; Tucker Sprague McElroy, U.S. Census Bureau
9:20 a.m.	Hierarchical Vector Autoregression—✦William B. Nicholson, Cornell University; David S. Matteson, Cornell University; Jacob Bien, Cornell University
9:35 a.m.	Estimation in Threshold Autoregressive Models with Adaptive LASSO: A Computational Evaluation— Yiannis Kamarianakis, Arizona State University;

Seattle JSM 2015 GENERAL PROGRAM SCHEDULE

CC-203

312

✦Maria van Schaijik, Arizona State University

- 9:50 a.m. Matrix Polynomial Factorization for Solving Vector Linear Rational Expectations Models and Computing Matrix Spectral Factorizations— Peter Zadrozny, **Bureau of Labor Statistics**
- A Variable Selection Method for Spatial 10:05 a.m. Autoregressive Models— Liqian Cai, Michigan State University; Tapabrata Maiti, Michigan State University; Arnab Bhattacharjee, Heriot-Watt University

311 Models and Inference for Patterns of Dependence—Contributed IMS

Chair(s): Masanao Yajima, Fred Hutchinson Cancer Research Center

8:35 a.m.	Distance Matrix Estimation from Noisy Observation of Low Rank Position Matrix—✦Zijian Guo, University of Pennsylvania; Tony Cai, University of Pennsylvania
8:50 a.m.	A Well-Conditioned and Sparse Estimate of Covariance and Inverse Covariance Matrix Using Joint Penalty— Ashwini Maurya, Michigan State University
9:05 a.m.	Two-Sample Test for High-Dimensional Covariance Matrices—✦Jing He, Peking University; Song Xi Chen, Peking University/Iowa State University
9:20 a.m.	Estimation of High-Dimensional Covariance Matrices with Incomplete Data—✦Anru Zhang, University of Pennsylvania; Tony Cai, University of Pennsylvania
9:35 a.m.	Asymptotics of Empirical Eigen-Structure for Ultra-High-Dimensional Spiked Covariance Model— ✦Weichen Wang, Princeton University; Jianqing Fan, Princeton University
9:50 a.m.	Nonparametric Estimates of Correlation Matrices via Block Thresholding—✦Linjun Zhang, University of Pennsylvania; Tony Cai, University of Pennsylvania
10:05 a.m.	Local and Global Inference for High-Dimensional Gaussian Copula Graphical Models— ♦ Quanquan Gu, University of Virginia; Yang Ning, Princeton University; Yuan Cao, Princeton University; Han Liu, Princeton University

CC-304 Advanced Topics in Statistical Programming—Contributed

Section for Statistical Programmers and Analysts, Government **Statistics Section**

Chair(s): Dhuly Chowdhury, RTI International

8:35 a.m. A Compendium Platform for Reproducible Statistical Analysis and Programming, Dynamic Document in Steve Xiang, Endo Pharmaceuticals 8:50 a.m. Generalized Linear Models for Non-Normal Data-♦Theresa Ngo, 9:05 a.m. NanoStringDiff: A Novel Statistical Method for Differential Expression Analysis Based on NanoString NCounter Data— + Hong Wang, University of Kentucky; Arnold Stromberg, University of Kentucky; Chi Wang, University of Kentuckv 9:20 a.m. Examining Model Fit for Logistic Regression on Large Data Sets—**Todd Connelly**, 9:35 a.m. Variable Selection Methods for Big Data: A Comparative Study-+Jun Liu; Xuejing Mao, AT&T R Package PRIMsrc: Bump Hunting by Patient 9:50 a.m. Rule Induction Method for Survival, Regression, and Classification— Jean-Eudes Dazard, Case Western Reserve University; Michael Choe, Case Western Reserve University; Michael LeBlanc, Fred Hutchinson Cancer Research Center; J. Sunil Rao, University of Miami T-Cauchy Family of Distributions and Its 10:05 a.m. Properties— Ayman Alzaatreh, Nazarbayev University; Carl Lee, Central Michigan University; Felix Famoye, Central Michigan University

CC-210 313 Bayesian Graphical Modeling—Contributed

Section on Bayesian Statistical Science, International Society for Bayesian Analysis (ISBA)

Chair(s): Rajarshi Guhaniyogi, UC Santa Cruz

- 8:35 a.m. Learning Bayesian Networks from Correlated Data-✦ Harold Bae, Oregon State University; Stefano Monti, Boston University School of Medicine; Monty Montano, Harvard Medical School; Thomas T. Perls, Boston University School of Medicine; Paola Sebastiani, Boston University
- 8:50 a.m. Suitable Prior Distributions for Additive Bayesian Networks Models + Marta Pittavino, University of Zurich; Reinhard Furrer, University of Zurich

● Themed Session ■ Applied Session ◆ Presenter CC-Washington State Convention Center S-Sheraton Seattle GH-Grand Hyatt TCC-The Conference Center

315

9:05 a.m.	Sparse Multidimensional Graphical Models: A Unified Framework— Yang Ni, Rice University; Francesco Stingo, MD Anderson Cancer Center; Veera			
9:20 a.m.	Baladandayuthapani, MD Anderson Cancer Center Hyper Markov Laws for Correlation Matrices—			
9:35 a.m.	High-Dimensional Posterior Convergence Rates for Decomposable Graphical Models—✦ Ruoxuan Xiang, University of Florida; Kshitij Khare, University of Florida; Malay Ghosh, University of Florida			
9:50 a.m.	Sparse Estimation of Network: An Approximate Bayesian Approach—✦Nilabja Guha, Texas A&M University			
10:05 a.m.	BicMix: A Bayesian Biclustering Model with Application to Differential Gene Networks— ✦ Chuan Gao, Duke University; Shiwen Zhao; Ian C. McDowell, Duke University; Christopher D. Brown, University of Pennsylvania; Barbara Engelhardt, Princeton University			
21/	CC 212			
314CC-213Environmental Model Estimation and Inference—ContributedSection on Statistics and the Environment Chair(s): Huang Huang, KAUST				
8:35 a.m.	Data-Driven Spatial Basis Functions in Fixed Rank Kriging for Large Spatial Data Sets— ♦ Emily L. Kang, University of Cincinnati			
8:50 a.m.	Intrinsic Random Functions and Universal Kriging on the Circle— Haimeng Zhang, The University of North Carolina at Greensboro; Chunfeng Huang, Indiana University - Bloomington; Scott Robeson, Indiana University - Bloomington			
9:05 a.m.	Covariance Modeling by Means of Eigenfunctions of Laplace Operator—✦Marie Turcicova, Charles University in Prague; Jan Mandel, University of Colorado Denver; Krystof Eben, Institute of Computer Science AS CR			
9:20 a.m.	Using Random Spline Coefficients to Estimate Non- Constant Factor Loadings— ◆Zhenzhen Zhang , University of Michigan			
9:35 a.m.	Estimation and Prediction for Geostatistical Regression Models via a Corrected SURE—◆Chun- Shu Chen, National Changhua University of Education; Hong-Ding Yang, National Changhua University of Education			
9:50 a.m.	Two-Dimensional Wavelet Decompositions on Irregularly Spaced Grids with Application to PM2.5 in New England—◆Joseph Antonelli, Harvard University; Brent Coull, Harvard University			
10:05 a.m.	Confidence Regions for the Contour Lines of Spatial Data—✦Joshua French, University of Colorado Denver			

CC-605 SIE CP5: Disease Prediction—Contributed

Section on Statistics in Epidemiology, Biometrics Section, **Statistics Without Borders**

Chair(s): Jessica Young, Harvard School of Public Health

Clustering Growth Trajectories Leading to Early 8:35 a.m. Childhood Obesity in Groups and Characterizing Their Co-Morbidities → Md Jobaver Hossain, Nemours/A.I. DuPont Children's Hospital; H. Timothy Bunnell, Nemours; Samuel S. Gidding, Nemours/A.I. DuPont Children's Hospital; Thomas H. Shaffer, Nemours

- 8:50 a.m. Maximum Likelihood Estimation in Semiparametric Transformation Models with Length-Biased Data-◆Yu-Jen Cheng, National Tsing Hua University
- 9:05 a.m. Parametric Mixture Models for Competing Risks Analysis of African-American Breast Cancer Patients-+Ram C. Kafle, Sam Houston State University ; Minh Pham, University of South Florida; Chris P. Tsokos, University of South Florida
- 9:20 a.m. Embedding a Nonparametric Weighting Scheme in Latent Class Regression Procedure to Evaulate Risk Factors for Multiple Pathogens of Diseases— Shang, CDC
- Density-Dependent Markov Jump Process 9.35 a m Approximations for Network-Based SIR Models-♦ Mark Burch,
- 9:50 a.m. Making Better Decisions in Optimizing Medical Sample Transportation for Ebola: Sensitivity to Incidence Assumptions-+Thomas Moore, Sandia National Laboratories; Walt Beyeler, Sandia National Laboratories; Robert Jeffers, Sandia National Laboratories; Monear Makvandi, Sandia National Laboratories; Gregory Lambert, Sandia National Laboratories: Patrick Finley, Sandia National Laboratories; Jennifer Gaudioso, Sandia National Laboratories
- 10:05 a.m. Principal Component Scores in Predicting Cardiovascular Health— **Tamika Royal-Thomas**, University of the West Indies; Daniel McGee, Florida State University

316 **CC-204** Analysis of Basketball and Hockey Data— Contributed

Section on Statistics in Sports, Section for Statistical Programmers and Analysts

Chair(s): Tim Swartz, Simon Fraser University

8:35 a.m. Ranking NAIA Men's Basketball— Jack Follis, University of St. Thomas Building an NCAA Men's Basketball Predictive 8:50 a.m.

Model and Quantifying Its Success—✦Gregory J. Matthews, Loyola University Chicago; Michael J. Lopez, Skidmore College

- 9:05 a.m. Finding Most-Efficient Entries for a Cost-Constrained NCAA Tournament Contest— ◆ Douglas Noe, Miami University; Alexander L. Martishius, Miami University; Stephen E. Wright, Miami University
- 9:20 a.m. Statistical Methods to Find the Top NBA Players from 1979 to 2014—✦Audry Alabiso, The University of Akron; Desale Habtzghi, The University of Akron
- 9:35 a.m. Developing an Analytics Program for Major Junior Hockey—✦Joshua Pohlkamp-Hartt, Queen's University; Dave Riegert, Queen's University
- 9:50 a.m. Predicting NHL Playoff Outcomes Based on Regular Season Data—♦Nilesh Shah, University of Pittsburgh
- 10:05 a.m.Predicting the Winners of Hockey Games—
◆Samuel Buttrey, Naval Postgraduate School

317 CC-306 Modeling and Estimation—Contributed SSC

Chair(s): Sudhir Paul, University of Windsor

- 8:35 a.m. A Class of Stein-Rules in Multivariate Regression Model with Structural Changes—◆Fuqi Chen, Fields Institute; SÈvÈrien Nkurunziza, University of Windsor/UniversitÈ de Sherbrooke
- 8:50 a.m. Modeling Temporally Correlated Multivariate Counts with Excess Zeros—◆Gary Sneddon, Mount Saint Vincent University; Tariqul Hasan, University of New Brunswick; Renjun Ma, University of New Brunswick
- 9:05 a.m. New Powerful Goodness-of-Fit Tests for Ordinal Logistic Regressions—✦Zheng Sun, Simon Fraser University
- 9:20 a.m. Simulation-Based Estimation in Generalized Linear Models with Categorical Response Variable and Mismeasured Covariates—✦ Rojiar Haddadian, University of Manitoba; Yuliya Martsynyuk, University of Manitoba; Liqun Wang, University of Manitoba
- 9:35 a.m. Imputation Strategies for Missing Continuous Covariates in Cluster-Randomized Trials—✦Jinhui Ma, Children's Hospital of Eastern Ontario
- 9:50 a.m. Estimating the Size and Distribution of Networked Populations with Snowball Sampling—◆Kyle Vincent, Bank of Canada; Steve Thompson, Simon Fraser University
- 10:05 a.m. Student's T-Distribution: Improved Formulae for Moments of Order Statistics—✦ David Vaughan, Wilfrid Laurier University

318 CC-205 Advances in Nonparametric Modeling: Part 5— Contributed Section on Nonparametric Statistics, SSC

Chair(s): Bilin Zeng, California State University at Bakersfield

- 8:35 a.m. Signed-Rank Analysis of a Partial Linear Model with B-Splines Estimated Monotone Nonparametric Function—✦ Eddy Kwessi, Trinity University; Brice Merlin Nguelifack, Auburn University
 8:50 a.m. On Predictions from Observations Only—✦ Marco
- 8:50 a.m. On Predictions from Observations Only—♥ Marco Shum, University of Waterloo; Tony Wirjanto, University of Waterloo; Paul Marriott, University of Waterloo
- 9:05 a.m. Aranda-Ordaz Quantile Regression for Student Performance Assessment—✦Mario Cortina-Borja, University College London; Hakim-Moulay Dehbi, Imperial College London; Marco Geraci, University of South Carolina
- 9:20 a.m. Robust Regression for Handling Cell-Wise and Case-Wise Contamination—✦Andrew Leung, The University of British Columbia; Hongyang Zhang, The University of British Columbia; Ruben Zamar, The University of British Columbia
- 9:35 a.m. Nonparametric and Semiparametric Density Estimation on the Sphere by Solving the Heat Equation—✦Jonathan Odumegwu, Central Michigan University; Mohamed Amezziane, Central Michigan University; Leela Rakesh, Central Michigan University
- 9:50 a.m. Optimal Bandwidth Selection for Kernel Functional Estimation of Location and Scale Parameters—◆Su Chen, University of Memphis
- 10:05 a.m. Nonparametric Tests of Uniform Stochastic Ordering → Chuan-Fa Tang, University of South Carolina; Joshua M. Tebbs, University of South Carolina; Dewei Wang, University of South Carolina

319 Causal Inference—Contributed

Biometrics Section

Chair(s): Philip Hougaard, H. Lundbeck A/S

CC-614

● Themed Session ■ Applied Session ◆ Presenter CC-Washington State Convention Center S-Sheraton Seattle GH-Grand Hyatt TCC-The Conference Center

321

9:20 a.m.	Assessing Moderation from Intensive Longitudinal
	Data: Application to MHealth Interventions-
	◆Audrey Boruvka, University of Michigan;
	Daniel Almirall, University of Michigan; Katie
	Witkiewitz, University of New Mexico; Predrag
	Klasnja, University of Michigan; Susan A. Murphy,
	University of Michigan

- 9:35 a.m. Double Robust Goodness-of-Fit Test of Coarse Structural Nested Mean Models with Application to Initiating HAART in HIV-Positive Patients—◆ Shu Yang, Harvard School of Public Health; Judith Lok, Harvard School of Public Health
- 9:50 a.m. Causal Analysis of a Random Coefficients Model in Multisite Randomized Trials—✦Yongyun Shin, Virginia Commonwealth University; Stephen W. Raudenbudsh, The University of Chicago
- 10:05 a.m. Floor Discussion

320

CC-615

Methods for RNA-Sequencing Data— Contributed

Biometrics Section

Chair(s): Reid Landes, Radiation Effects Research Foundation

8:35 a.m.	Fast and Flexible Determination of Differential Alternative Splicing from RNA-Seq Data—✦Naim Rashid,
8:50 a.m.	Big Data Approaches for Clinical RNA Sequencing (RNA-Seq)—✦Shihao Shen, UCLA
9:05 a.m.	Bayesian Estimation of Negative Binomial Parameters with Applications to RNA-Seq Data— ✦ Claudio Fuentes, Oregon State University; Luis Leon-Novelo, The University of Texas at Houston; Sarah Emerson, Oregon State University

- 9:20 a.m. Statistical Issues in the Analysis of Data from RNA-Seq Experiments—◆David Rocke, UC Davis; Sharon Aviran, UC Davis; Blythe Durbin-Johnson, UC Davis; Luyao Ruan, UC Davis
- 9:35 a.m. Identification of Differential Alternative Splicing Events Using Paired RNA-Seq Data—✦ Cheng Jia, University of Pennsylvania; Mingyao Li, University of Pennsylvania
- 9:50 a.m. Discrete Kernel Density Estimation for RNA-Sequence Data Sets—✦Samuel Benidt, Iowa State University
- 10:05 a.m. Outlier Detection for RNA-Seq Data via Improved Surprise Index—✦Ching-Wei Chang, National Center for Toxicological Research; Claire Boyle, Florida State University; Yu-Chung Wei, NCTR; Nysia George, FDA/NCTR

CC-619

Experimental Designs II—Contributed

Section on Physical and Engineering Sciences, Quality and Productivity Section

Chair(s): Frederick Phoa, Academia Sinica

- 8:35 a.m. Ensuring Covariate Balance in Factorial Designs via Rerandomization—◆Zach Branson, Harvard University; Tirthankar Dasgupta, Harvard University
- 8:50 a.m. Evaluating a High-Dimensional Constrained Mixture Experiment Design with Replacement Points—
 ◆ Scott K. Cooley, Pacific Northwest National Laboratory; Greg F. Piepel, Pacific Northwest National Laboratory; John D. Vienna, Pacific Northwest National Laboratory; Michael J. Schweiger, Pacific Northwest National Laboratory
- 9:05 a.m. Generating and Comparing Pareto Fronts of Experiment Designs to Simultaneously Account for Multiple Experimental Objectives—◆ Byran Jay Smucker, Miami University; Yongtao Cao, Indiana University of Pennsylvania; Timothy Robinson, University of Wyoming
- 9:20 a.m. Robust Parameter Design: A Penalized Likelihood Approach—✦Kwame Kankam, Penn State; James L. Rosenberger, Penn State
- **9:35 a.m.** Central Composite Designs Built from Strength 2 Orthogonal Arrays—**♦ Robert Mee**,
- 9:50 a.m. Randomization-Based Inference for Industrial Experiments—◆Tirthankar Dasgupta, Harvard University; Joseph Lee, Harvard University; Donald B. Rubin, Harvard University
- 10:05 a.m. Floor Discussion

322 CC-307 Statistical Computing and Scalable Learning— Contributed

Section on Statistical Computing, Section on Statistical Learning and Data Mining

- Chair(s): Seyoung Park, University of Michigan
- 8:35 a.m. Software for Scalable Ensemble Learning—◆Erin LeDell,
- 8:50 a.m. Variants of GA-Ensemble—◆Dong-Yop Oh, The University of Texas Pan American; J. Brian Gray, The University of Alabama
- **9:05 a.m.** On Deconstructing Ensemble Models—**♦** William Heavlin, Google
- 9:20 a.m. Application of ADMM Method for Large-Scale Statistical Models—✦Ganesh Subramaniam, AT&T Labs Research; Ravi Varadhan, The Johns Hopkins University; Todd Larchuk, AT&T Labs

Research; Huitong Qiu, The Johns Hopkins University

9:35 a.m.	An Efficient GLS Algorithm for Periodic Regression
	with Autoregressive Errors— Jaechoul Lee,
	Boise State University; Anthony Dini, Boise State
	University; William Negri, Boise State University

- 9:50 a.m. A Study on the Stochastic Approximation Algorithms with Decreasing Gain—♦ Samira Sadeghi,
- **10:05 a.m.** Stochastic Optimization via Forward Slice—✦ Bob Salim; Lurdes Inoue, University of Washington

323 CC-616

■ Statistical Consulting: Technical Aspects, Applications, and Development—Contributed Section on Statistical Consulting, International Chinese Statistical Association, Committee on Applied Statisticians

Chair(s): Timothy Hall, PQI Consulting

8:35 a.m.	Statistical Consulting: Exploring Bayesian Latent Class Models as a Potential Statistical Tool to Estimate Sensitivity and Specificity in Presence of an Imperfect or No Gold Standard— Jayawant Mandrekar, Mayo Clinic	9:3 9:5
8:50 a.m.	Modeling Breast Cancer Survival Data with Time- Varying Effects When Proportional Hazards Assumption of Cox Model Is in Violation— ✦ Muditha Devamitta-Perera; Chris P. Tsokos, University of South Florida	
9:05 a.m.	Increasing the Efficiency of Consumer Tests Using Robust Statistical Procedures— ↓Jason Parcon, PepsiCo	10:
9:20 a.m.	A Multivariate Sensory Study on Impact of Flavor Component Separation—✦Shankang Qu, PepsiCo; Olga Sellmann, PepsiCo; Sandhya Srihar, PepsiCo; Yuan Fang, PepsiCo	32 M
9:35 a.m.	Some Notes on Applications of Exploratory Factor Analysis—✦Xiaohui Wang, The University of Texas Pan American	Bic Inc Ch
9:50 a.m.	Consulting on an Island: A Novel Approach to Teaching Statistical Collaboration Skills—✦Ann Brearley, University of Minnesota; Barbara R. Kuzmak, University of Minnesota; Marta D. Shore, University of Minnesota; Laura J. Le, University of Minnesota	8:3 8:5
10:05 a.m.	LISA 2020: Developing Statistical Collaboration Capacity in Nigeria—	9:0

324	CC-611
Emerging Topics in Benefit-Risk Assess	ment
in Clinical Development Decision-Makir	ıg—
Contributed	-
Biopharmaceutical Section	

Chair(s): John Han,

8:35 a.m.	The Use of Adaptive Designs in Antiviral Drug Development—◆Fraser Smith, FDA/CDER/OTS/ OB/DBIV; Karen Qi, FDA/CDER/OTS/OB/DBIV
8:50 a.m.	Missing Data Handling for Composite Endpoints— ✦ Sabrina Wan, Merck; G. Frank Liu, Merck; Weili He, Merck
9:05 a.m.	Graphical Presentation of Benefit-Risk Profile— ✦Weili He, Merck; Shihua Wen, AbbVie; Scott R. Evans, Harvard University
9:20 a.m.	What Is the Role of Statisticians in Benefit-Risk Adoption Within Our Companies?—◆Susan P. Duke, GlaxoSmithKline; Greg Anglin, Eli Lilly Corporation
9:35 a.m.	Multiplicity and Subgroups in Benefit-Risk Assessment— ♦ Jonathan Norton,
9:50 a.m.	Structured Benefit-Risk Assessment Across the Lifecycle of Products: Methods, Examples, and Challenges—✦ Chunlei Ke; George Quartey, Roche; Christy Chuang-Stein, Pfizer Inc.; John Scott, FDA; Qi Jiang, Amgen; Weili He, Merck; Ramin Aramin, AstraZeneca; Guochen Song, Quintiles; Kao-tai Tsai, Celgene; Yujun Wu, Sanofi
10:05 a.m.	Some Thoughts on Benefit-Risk Assessment for Drug Development— ♦Qi Jiang, Amgen

325 CC-613 Multiple Testing Procedures—Contributed

Biopharmaceutical Section, Biometrics Section, International Indian Statistical Association

Chair(s): Jagadish Gogate, PAREXEL International

	8:35 a.m.	Multiple Testing in Clinical Trials: Some New Applications—
•	8:50 a.m.	General Multistage Gatekeeping and Graphical Multiple Testing Procedures in Clinical Trial Applications: A Case Study via Simulation—✦Yihan Li, AbbVie; Xin Wang, AbbVie; Deli Wang, AbbVie; Walt Offen, AbbVie
	9:05 a.m.	On Generalized Fixed Sequence Procedures for Controlling the FWER—◆Zhiying Qiu, Sanofi- Aventis; Wenge Guo, New Jersey Institute of Technology; Gavin Lynch, New Jersey Institute of Technology

● Themed Session ■ Applied Session ◆ Presenter CC-Washington State Convention Center S-Sheraton Seattle GH-Grand Hyatt TCC-The Conference Center

9:20 a.m.	Multiplicity Adjustment in Clinical Trials with Multiple Correlated Testing— + Boris Zaslavsky, FDA/CBER; Fang Chen, SAS Institute	Invited Sessions 10:30 a.m.—12:20 p.m.		
9:35 a.m.	Building a More Powerful Test Procedure for Correlated Endpoints—◆Sadhvi Khanna, Novartis; Vishwanath Iyer, Novartis	327 CC-611 ● Recent Advances in Statistical Methods for		
9:50 a.m.	General Mixture-Based Gatekeeping Procedures in an Adaptive-Design Setting—✦George Kordzakhia, FDA; Alex Dmitrienko, Quintiles ; Eiji Ishida, FDA	Biometrics Organizer(s)	Complex Longitudinal Data—Invited Biometrics Section, Government Statistics Section, SSC Organizer(s): Yanqing Sun, The University of North Carolina at	
10:05 a.m.	Identifying Treatment Responder Group Using Multiple Biomarkers—✦Zhaoling Meng, Sanofi- Aventis; Hui Quan, Sanofi; Tianle Chen, Biogen	Charlotte Chair(s): Peter B. Gilbert, Fred Hutchinson Cancer Research Cent		
	CC-211 Estimation—Contributed	10:35 a.m.	Robust Estimation for Longitudinal Data with Informative Observation Times—✦Xingqiu Zhao, The Hong Kong Polytechnic University; Kin-yat Liu, The Hong Kong Polytechnic University	
	Statistical Learning and Data Mining	11:00 a.m.	Analysis of Semiparametric Regression Model for	
Chair(s): Mu: 8:35 a.m.	nni Begum, Ball State University On Semiparametric Exponential Family Graphical Models—✦Yang Ning, Princeton University; Zhuoran Yang, Tsinghua University; Han Liu,		Longitudinal Data with Censored Time Origin—	
8:50 a.m.	Princeton University Multilevel Joint Gaussian Graphical Model— +Liang Shan; Inyoung Kim, Virginia Tech	11:25 a.m.	Regression Analysis of Longitudinal Networked Data— + Peter X.K. Song, University of Michigan; Yan Zhou, University of Michigan	
9:05 a.m.	Estimation of Individual Network Size from a Randomly Sampled Subnetwork— Apratim Ganguly, Boston University; Eric Kolaczyk, Boston University	11:50 a.m.	Dealing with Disease Progression Data Under Nonignorable Inspection Processes: A New Perspective from Incomplete Longitudinal Data Analysis— & Grace Yi, University of Waterloo;	
9:20 a.m.	Social Network Inference from Grouped Observations Using Star Models— ♦ Yunpeng Zhao , George Mason University; Charles Weko, George	12:15 p.m.	Baojiang Chen, University of Nebraska Medical Center; Richard Cook, University of Waterloo Floor Discussion	
	Mason University			
9:35 a.m.	Optimality of Fast Matching Algorithms for Random Networks with Applications to Structural Controllability—	IMS	CC-607 Ional Data Analysis II—Invited	
	Michailidis, University of Florida	0 ()	tor Michael Panaretos, EPFL	
9:50 a.m.	 Variable Selection for Dynamic Citation Networks— Xizhen Cai, Carnegie Mellon University; David R. Hunter, Penn State 	10:35 a.m.	Optimal Designs for Longitudinal Studies via Functional Data Analysis— ♦ Hans-Georg G.	
10:05 a.m.	Network Modeling of High-Dimensional Time Series in the Presence of Factors— ♦ Sumanta Basu, UC		Mueller, UC Davis; Hao Ji, UC Davis	
	Berkeley/Lawrence Berkeley National Laboratory; George Michailidis, University of Florida	11:00 a.m.	Modeling Covariance in Functional Data Analysis— ✦Giles Hooker, Cornell University; Cecelia Earls, Cornell University	
		11:25 a.m.	New Methods for Analyzing Partially Observed Functional Data— Aurore Delaigle, The University of Melbourne; Peter Hall, The University of Melbourne	

GENERAL PROGRAM SCHEDULE

Seattle JSM 2015

● Themed Session ■ Applied Session ◆ Presenter CC-Washington State Convention Center S-Sheraton Seattle GH-Grand Hyatt TCC-The Conference Center

11:50 a.m.	Reconstructing Ancient Sounds Using FDA—◆John Aston, University of Cambridge; John Coleman,	11:50 a.m.	Model Averaging for Causal Inference— ◆Matthew Cefalu, RAND Corporation
	University of Oxford; Davide Pigoli, University of Cambridge; Nathaniel Shiers, University of Warwick; Jim Smith, University of Warwick	12:15 p.m.	Floor Discussion
12:15 p.m.	Floor Discussion	331	CC-606
			rn Inferential Methods for Big Data
329	CC-608	Analysis-	—Invited
	vel Change-Point Detection Methods	Section on Statistics Se	Statistical Learning and Data Mining, Government ection
for Analy Technomet	zing Complex Data—Invited	Organizer(s)	: Han Liu, Princeton University
	: Peihua Qiu, University of Florida	Chair(s): Hai	n Liu, Princeton University
0 17	nua Qiu, University of Florida		
Grian(5). i en	ina giu, oniversity of Fioricia	10:35 a.m.	Confidence Intervals and Hypothesis Testing for High-Dimensional Regression— Andrea
10:35 a.m.	An Adaptive Sampling Strategy for Online High- Dimensional Process Monitoring— Kaibo Liu ,		Montanari, Stanford University; Adel Javanmard, Stanford University
	University of Wisconsin - Madison; Yajun Mei, Georgia Institute of Technology; Jianjun Shi,	11:00 a.m.	Uniform Post Selection Inference for Median
	Georgia Institute of Technology		Regression and Other Z-Estimation Problems— ✦Victor Chernozhukov, MIT; Alexandre Belloni,
11:00 a.m.	The Uncertainty of Storm Season Changes:		Duke University; Kengo Kato, The University of
	Quantifying the Uncertainty of Autocovariance		Tokyo
	Changepoints—◆Christopher Nam, Amazon; John Aston, University of Cambridge; Idris Eckley,	11:25 a.m.	Achieving Optimal Misclassification Proportion
	University of Lancaster; Rebecca Killick, University		in Stochastic Block Model—Chao Gao, Yale University; ✦ Harrison Zhou, Yale University;
	of Lancaster		Zongming Ma, University of Pennsylvania;
11:25 a.m.	An Efficient Online Monitoring Method for High- Dimensional Data Streams—◆Changliang Zou,		Anderson Ye Zhang, Yale University
	Nankai University	11:50 a.m.	Disc: Jonathan Taylor, Stanford University
11:50 a.m.	Disc: Willis A. Jensen, W.L. Gore & Associates	12:15 p.m.	Floor Discussion
12:15 p.m.	Floor Discussion		
		332	CC-2B
330	CC-211		pling Issues in the Environment—
	Driven Variable Selection for Causal	Invited	Statistics and the Environment, Government Statis-
Inference	e—Invited		, Statistics Without Borders
SSC		Organizer(s): Edward Boone, Virginia Commonwealth University	
Organizer(s): Mireille E. Schnitzer, UniversitÈ de MontrÈal		Chair(s): Bo	Li, University of Illinois at Urbana-Champaign
Chair(s): Mir	eille E. Schnitzer, UniversitÈ de MontrÈal		
		10:35 a.m.	Modeling and Clustering Time Series Pairs: Evaluating
10:35 a.m.	A New Criterion for Confounder Selection— + Tyler VanderWeele, Harvard University; Ilya Shpitser,		Temperature Patterns in Southeastern U.S. Brook Trout Streams—◆Eric P. Smith, Virginia Tech;
	University of Southampton		Xinwei Deng, Virginia Tech; Han P. Li, Virginia
11:00 a.m.	Dimension Reduction in Causal Inference: Theory		Tech
	and Data-Driven Algorithms— + Xavier de Luna,	11:05 a.m.	Improving Inference by Using Times-to-Detection on
	Ume University; Ingeborg Waernbaum, UmeÂ University; Jenny H‰ggstr^m, Ume University;		Ecological Surveys— David Borchers, University of St. Andrews; Roland Langrock, University of St.
	Emma Persson, Ume University		Andrews; Greg Distiller, University of St. Andrews;
11:25 a.m.	A Bayesian Causal Effect Estimation Algorithm—		Martin Cox, Australian Antarctic Division
	◆Denis Talbot, UniversitÈ Laval; Genevieve	11:35 a.m.	Noninvasive Sampling of Animal Populations—

- ◆ Denis Talbot, UniversitÈ Laval; Genevieve Lefebvre, UniversitÈ du QuÈbec # MontrÈal; Juli Atherton, UniversitÈ du QuÈbec * MontrÈal
- 12:05 p.m. Floor Discussion

◆ Matthew Schofield, University of Otago; Richard

Barker, University of Otago

● Themed Session ■ Applied Session ◆ Presenter CC-Washington State Convention Center S-Sheraton Seattle GH-Grand Hyatt TCC-The Conference Center

333

Recent Developments in Biomarker Evaluation-Invited

Section on Medical Devices and Diagnostics, International **Chinese Statistical Association, Biometrics Section**

Organizer(s): Qin Li, FDA/CDRH Chair(s): Yuying Jin, FDA/CDRH

- Some Statistical Method in Bridging Efficacy Studies 10:35 a.m. for Companion Diagnostic Tests-+Xiao-Hua Zhou, University of Washington
- 11:00 a.m. Evaluation of the Programmatic Performance (Repeated Application) of a Screening Test-+Gene Anthony Pennello, FDA
- Measures to Evaluate Biomarkers as Predictors of 11:25 a.m. Incident Cases and Connection to Information Theory Artick Heagerty, University of Washington ; Jason Liang, University of Washington
- Disc: Li Meijuan, FDA 11:50 a.m.
- Floor Discussion 12:15 p.m.

334 Statistical Advances of Large-Scale Factor

TCC-101

Models, VAR Models, and Functional Time Series Models—Invited

Business and Economic Statistics Section Organizer(s): Zhengjun Zhang, University of Wisconsin Chair(s): Lan Zhang, University of Illinois at Chicago

- Estimating Large Covariance Matrices with 10:35 a.m. Covariates— Jianqing Fan, Princeton University; Yuan Liao, University of Maryland; Weichen Wang, Princeton University
- Functional Time Series Analysis with Applications-11:00 a.m. ◆ Ruey Tsay, The University of Chicago
- Reduced-Rank Covariance Estimation in Vector 11:25 a.m. Autoregressive Modeling-+Richard A. Davis, Columbia University; Pengfei Zang, Columbia University; Tian Zheng, Columbia University

Disc: Beth Andrews, Northwestern University 11:50 a.m.

Floor Discussion 12:10 p.m.

CC-4C3 335

CC-213 Complex and High-Dimensional Inference in Astrostatistics—Invited

Section on Physical and Engineering Sciences, Quality and **Productivity Section**

Organizer(s): Jessi Cisewski, Carnegie Mellon University Chair(s): Byran Jay Smucker, Miami University

10:35 a.m. Incomplete Data and Measurement Error in the Galactic Mass Estimation Problem—+Gwendolyn Eadie, McMaster University; William Harris, McMaster University

- 11:00 a.m. Detecting Unspecified Structure in Low-Count Images— David A. van Dyk, Imperial College London; Nathan Stein, University of Pennsylvania; Vinay L. Kashyap, Smithsonian Astrophysical Observatory; Aneta Siemiginowska, Smithsonian Astrophysical Observatory
- 11:25 a.m. Gaussian Process Modeling of Irregularly Observed Periodic Functions with Applications to Period Luminosity Relations in Astronomy-Shiyuan He, Texas A&M University; Wenlong Yuan, Texas A&M University; + James Patrick Long, Texas A&M University; Lucas Macri, Texas A&M University; Jianhua Huang, Texas A&M University
- 11:50 a.m. Nonparametric Inference for Complex Data and Models in Astronomy-+Ann Lee, Carnegie Mellon University
- 12:15 p.m. Floor Discussion

336 CC-Ballroom 6E Annals of Statistics Special Invited Session: Recent Advances in Estimation of High-**Dimensional Matrix**—Invited

IMS, Korean International Statistical Society, International **Indian Statistical Association**

Organizer(s): Runze Li, Penn State; Peter Hall, The University of Melbourne

Chair(s): Runze Li, Penn State

Matrix Estimation by Universal Singular Value 10:35 a.m. Thresholding-+Sourav Chatterjee, Stanford University

ROP: Matrix Recovery via Rank-One Projections-11:00 a.m. Tony Cai, University of Pennsylvania; Anru Zhang, University of Pennsylvania

Asymptotic Normality and Optimality in the 11:25 a.m. Estimation of Large Gaussian Graphical Model-Zhao Ren, University of Pittsburgh; Tingni Sun, University of Maryland; ◆Cun-Hui Zhang, Rutgers University; Harrison Zhou, Yale University

GENERAL PROGRAM SCHEDULE

Seattle JSM 2015

Themed Session Applied Session + Presenter CC-Washington State Convention Center S-Sheraton Seattle GH-Grand Hyatt TCC-The Conference Center

220

- 11:50 a.m. Optimal Shrinkage of Eigenvalues in the Spiked Covariance Model—◆Iain Johnstone, Stanford University; David Donoho, Stanford University; Matan Gavish, Stanford University
- 12:15 p.m. Floor Discussion

337

CC-4C4

■ ● Bayesian Adaptive Designs for Better Clinical Decision-Making—Invited

WNAR, International Society for Bayesian Analysis (ISBA), Section on Bayesian Statistical Science

Organizer(s): Christine E. McLaren, UC Irvine Chair(s): Christine E. McLaren, UC Irvine

- 10:35 a.m. Bayesian Adaptive Optimization of Sedative Dose in Preterm Infants Being Treated for Respiratory Distress Syndrome—◆Peter F. Thall, MD Anderson Cancer Center; Hoang Q. Nguyen, MD Anderson Cancer Center; Sarah Zohar, INSERM UMR 1138; Pierre Maton, Service NÈonatal, CHC St. Vincent
- 11:00 a.m. Using Novel Phase I Clinical Trial Designs in Practice—✦Ying Yuan, MD Anderson Cancer Center
- 11:25 a.m. A Modified Continual Reassessment Method for Balancing Individual- and Population-Ethics in Phase I Clinical Trials—◆Daniel Gillen, UC Irvine; Steven Kim, UC Irvine
- 11:50 a.m. Disc: Kun He, DBV/OB/CDER/FDA
- 12:15 p.m. Floor Discussion

338

CC-4C2

■ ● Analyzing Survey Data with Regression Trees—Invited

Survey Research Methods Section, Government Statistics Section

Organizer(s): Polly Phipps, Bureau of Labor Statistics Chair(s): Dan Liao, RTI International

- **10:35 a.m.** Regression Tree Analysis of Survey Data—✦Wei-Yin Loh, University of Wisconsin
- 11:05 a.m. Using Classification and Regression Trees to Model Survey Nonresponse—✦ Sharon Lohr, Westat; Valerie Hsu, Westat; Jill Montaquila, Westat
- 11:35 a.m. A Linear Representation of Regression Trees with Applications to Survey Data—↓John L. Eltinge, Bureau of Labor Statistics; Daniell Toth, Bureau of Labor Statistics
- 12:05 p.m. Floor Discussion

339	CC-2A		
• Unifying Foundation for Statistical Inference			
	Bayesian, Fiducial, and Frequentist)		
and Beyo	nd—Invited		
	International Society for Bayesian Analysis (ISBA), Section on Bayesian Statistical Science		
Organizer(s):	Minge Xie, Rutgers University		
Chair(s): Min	ge Xie, Rutgers University		
10:35 a.m.	Confidence Distribution (CD) as a Unifying Framework for BFF Inference—✦Regina Y. Liu, Rutgers University; Minge Xie, Rutgers University		
11:00 a.m.	There's Personalized Medicine. Why Not Personalized Inference?—✦Xiao-Li Meng, Harvard University; Keli Liu, Stanford University		
11:25 a.m.	Recent Development of Reference Priors Under a General Class of Divergence—✦Dongchu Sun, University of Missouri - Columbia		

- **11:50 a.m.** Prior-Free Probabilistic Inference: Inferential

 Models
 ◆ Chuanhai Liu, Purdue University
- 12:15 p.m. Floor Discussion

Invited Panels 10:30 a.m.—12:20 p.m.

340 ■ ●

TCC-204

Tuesday

■ ● Value Added Models: A Primer and Discussion—Invited

Council of Chapters, Section on Statistical Education, Committee on Applied Statisticians, Scientific and Public Affairs Advisory Committee

Organizer(s): Jennifer Broatch, Arizona State University

Chair(s): Dan Goldhaber, University of Washington

- Panelists: +Jennifer Broatch, Arizona State University
 - ✦ Jennifer L. Green, Montana State University

◆ Robert Meyer, University of Wisconsin - Madison

✦Henry Braun, Boston College

12:15 p.m. Floor Discussion

● Themed Session ■ Applied Session ◆ Presenter CC-Washington State Convention Center S-Sheraton Seattle GH-Grand Hyatt TCC-The Conference Center

Topic-Contributed Sessions 10:30 a.m.—12:20 p.m.

341

TCC-202

343

■ Interlaboratory Testing: Youden Award Session—Topic-Contributed

W.J. Youden Award in Interlaboratory Testing

Organizer(s): Michael J. Messner, Office of Management and Budget Chair(s): Michael J. Messner, Office of Management and Budget

10:35 a.m.	Analysis of Nano-Cytotoxicity from an
	Interlaboratory Dose-Response Experiment—
	◆Blaza Toman, NIST; Matthias R^sslein, EMPA;
	John Elliott, NIST

- 10:55 a.m. Bayesian Local Contamination Models for Multivariate Outliers—◆Garritt L. Page, Pontificia Universidad CatÛlica de Chile; David Dunson, Duke University
- 11:15 a.m. Nonparametric Bayesian Multiple Imputation for Missing Data Due to Mid-Study Switching of Measurement Methods—✦ Lane Burgette, RAND Corporation; Jerry Reiter, Duke University
- 11:35 a.m. Comparing and Combining Data Across Multiple Sources via Integration of Paired-Sample Data to Correct for Measurement Error—◆Yunda Huang; Ying Huang, Fred Hutchinson Cancer Research Center; Zoe Moodie, Fred Hutchinson Cancer Research Center; Sue Li, Fred Hutchinson Cancer Research Center; Steve Self, Fred Hutchinson Cancer Research Center
- 11:55 a.m. Floor Discussion

342

CC-214

■ ● Statistical Methods for Remote Sensing Data—Topic-Contributed

Quality and Productivity Section, Section on Physical and Engineering Sciences, Section on Statistics and the Environment

Organizer(s): Amy Braverman, Jet Propulsion Laboratory Chair(s): Snigdhansu Chatterjee, University of Minnesota

- 10:35 a.m. Using the Wild Bootstrap Method on Wavelet-Decomposed Climate Time Series—✦ Megan Heyman, University of Minnesota; Snigdhansu Chatterjee, University of Minnesota; Amy Braverman, Jet Propulsion Laboratory; Noel Cressie, University of Wollongong
- 10:55 a.m. Spatial and Temporal Data Fusion for Remotely Sensed Albedo Products—◆ Elizabeth Mannshardt, North Carolina State University; Brian J. Reich, North Carolina State University; Jessica Matthews, NOAA National Climatic Data Center

•	11:15 a.m.	Statistical Analysis of Remote Sensing Data Sets Using Basis-Function Representations— Matthias Katzfuss, Texas A&M University
	11:35 a.m.	Predicting Meteorological Fields: Parallelization for Near Real-Time Forecasting Using Bayesian Hierarchical Models— Dorit Hammerling, National Center for Atmospheric Research; Matthias Katzfuss, Texas A&M University
	11:55 a.m.	Disc: Amy Braverman, Jet Propulsion Laboratory
	12:15 p.m.	Floor Discussion

CC-609

■ Genomic Biomarker Discovery: Issues with Developing and Translating Genomic Biomarkers—Topic-Contributed

Section on Statistics in Genomics and Genetics, Biometrics Section

Organizer(s): Jeffrey T. Leek, Johns Hopkins Bloomberg School of Public Health

Chair(s): Yumou Qiu, University of Nebraska - Lincoln

- 10:35 a.m. Assessing the Reproducibility and Value of Genomic Signatures—◆ Prasad Patil, The Johns Hopkins University; Jeffrey T. Leek, Johns Hopkins Bloomberg School of Public Health
 10:55 a.m. Single-Cell Sequencing and Its Implications for Biomarker Development in Cancer—◆ Christina Kandziorski, University of Wicconsin; Jaea Choi
- Biomarker Development in Cancer—◆ Christina Kendziorski, University of Wisconsin; Jeea Choi, University of Wisconsin - Madison; Keegan Korthauer, University of Wisconsin - Madison
- 11:15 a.m. Addressing Reproducibility in Genomic Signatures by Characterizing Variance and Estimation Stability—
 ✦ Hector Bravo, University of Maryland
- 11:35 a.m. Reproducibility or Bust: Design and Methodological Considerations for Biomarker Validation—
 ◆ Shannon McWeeney, Oregon Health & Science University
- 11:55 a.m.
 Cross-Study Validation of Genomic Predictions—

 ◆ Levi Waldron, Hunter College

12:15 p.m. Floor Discussion

344

CC-201

• New Horizons of Quantile Regression Analysis: Longitudinal and Recurrent Event Data—Topic-Contributed

Korean International Statistical Society, International Chinese Statistical Association, International Indian Statistical Association

Organizer(s): Mi-Ok Kim, Cincinnati Children's Hospital Medical Center Chair(s): Mi-Ok Kim, Cincinnati Children's Hospital Medical Center

CC-612

● Themed Session 🔳 Applied Session 🔶 Presenter 🛛 CC-Washington State Convention Center S-Sheraton Seattle 🛛 GH-Grand Hyatt TCC-The Conference Center

- 10:35 a.m. Copula-Based Quantile Regression for Longitudinal Data— Xingdong Feng, SHUFE; Huixia Judy Wang, The George Washington University Generalizing Quantile Regression for Counting 10:55 a.m. Processes with Applications to Recurrent Events-
- ◆Limin Peng, Emory University; Xiaoyan Sun, Emory University; Yijian Huang, Emory University; Huichuan J. Lai, University of Wisconsin - Madison
- 11:15 a.m. Quantile Marginal Regression for Longitudinal Data with Dropouts— + Hyokyoung Hong, Michigan State University; Mi-Ok Kim, Cincinnati Children's Hospital Medical Center; Hyunkeun Cho, Western Michigan University
- Zero-Inflated Quantile Regression with Its 11:35 a.m. Application in NOMAS—**♦**Ying Wei, Columbia University; Ken Cheung, Columbia University
- Disc: Andreas Hagemann, University of Michigan 11:55 a.m.
- 12:15 p.m. Floor Discussion

345

CC-619

Some Challenges and Advances in Heterogeneous Treatment Effect Evaluation and Trial Design Considerations-Topic-Contributed

Biopharmaceutical Section, Biometrics Section

Organizer(s): Mike Shi, Takeda Pharmaceuticals Chair(s): Wei Zhong, Takeda Pharmaceuticals

- Repeated Measures vs. Crossover: Selecting an 10:35 a.m. Optimal Design for a Pivotal Trial— Theodore Lystig, Medtronic, Inc.
- 10:55 a.m. Detecting Outlying Trials in Network Meta-Analysis— Jing Zhang, University of Maryland; Haoda Fu, Eli Lilly and Company; Bradley P. Carlin, University of Minnesota
- Challenges of Psychiatric Clinical Trials: Methods 11:15 a.m. to Mitigate Placebo Responses-+Mike Shi, Takeda Pharmaceuticals; Wei Zhong, Takeda Pharmaceuticals
- Systemic Utilization of Phase II Interim Efficacy 11:35 a.m. Analysis to Expedite Drug Development—♦ Jie Huang, Genentech, Inc./Roche
- 11:55 a.m. Assessing Consistency of Treatment Effect in Multiregional Clinial Trials-+Bin Zhang, Millennium Pharmaceutical, Inc.; Zhaoyang Teng, Takeda Pharmaceutical International Co.; Jing Wang, Gilead Sciences
- 12:15 p.m. Floor Discussion

346

Modern Statistical Method for Survival Analysis—Topic-Contributed

ENAR, Government Statistics Section, International Indian Statistical Association

Organizer(s): Kevin He, University of Michigan Chair(s): Yi Li, University of Michigan

- 10:35 a.m. Longitudinal PET Image Biomarkers for Conversions of Mild Cognitive Impairment to Alzheimer's Disease—♦Yanming Li, University of Michigan; Bin Nan, University of Michigan; Ji Zhu, University of Michigan
- A Pairwise-Likelihood Augmented Estimator for Cox 10:55 a.m. Model Under Left-Truncation—+ Fan Wu; Sehee Kim, University of Michigan; Jing Qin, National Institute of Allergy and Infectious Diseases; Peter Kotanko, Renal Research Institute; Rajiv Saran, Kidney Epidemiology and Cost Center; Yi Li, University of Michigan
- Covariance-Enhanced Screening for Ultra-High-11:15 a.m. Dimensional Variable Selection— Kevin He, University of Michigan; Yanming Li, University of Michigan; Ji Zhu, University of Michigan; Yi Li, University of Michigan
- Jackknife Empirical Likelihood for Linear 11:35 a.m. Transformation Models with Censored Data-✦Yichuan Zhao, Georgia State University; Hanfang Yang, Renmin University of China; Shen Liu, Renmin University of China
- Floor Discussion 11:55 a.m.
- 347

New Developments in Empirical Likelihood—Topic-Contributed Section on Nonparametric Statistics

Organizer(s): Yichuan Zhao, Georgia State University Chair(s): Zhezhen Jin, Columbia University

10:35 a.m. Small-Area Quantile Estimation-+Jiahua Chen, The University of British Columbia; Yukun Liu, East China Normal University Shrinkage Empirical Likelihood Estimator in 10:55 a.m. Longitudinal Analysis with Time-Dependent Covariates: Application to Modeling the Health of Filipino Children—♦ Dylan Small, University of Pennsylvania; Denis Heng-Yan Leung, Singapore Management University; Min Zhu, Queensland University of Technology; Jing Qin, National Institute of Allergy and Infectious Diseases Extending the Empirical Likelihood by Domain 11:15 a.m. Expansion— Min Tsao, 11:35 a.m. Marginal Empirical Likelihood and Independence

CC-204

Feature Screening—✦Chengyong Tang, Temple University; Yichao Wu, North Carolina State University; Jinyuan Chang, The University of Melbourne

11:55 a.m. Improving Estimation Efficiency by an Easy Empirical Likelihood Approach—◆Fei Tan, Indiana University Purdue University Indianapolis; Hanxiang Peng, Indiana University Purdue University Indianapolis

12:15 p.m. Floor Discussion

348

■ ● Innovative and Integrative Analysis of Disease and Biological Systems Using High-Dimensional Genomic Data Sets—Topic-Contributed

WNAR, Biometrics Section

Organizer(s): Ronglai Shen, Memorial Sloan Kettering Cancer Center Chair(s): Mengjie Chen, The University of North Carolina at Chapel Hill

10:35 a.m.	Discovery of Principles of Nature from Matrix and Tensor Modeling of Large-Scale Molecular Biological Data—◆Orly Alter, University of Utah
10:55 a.m.	Utilizing Patient-Level Characteristics for Identification of Cancer Driver Genes—✦Bin Zhu, National Cancer Institute
11:15 a.m.	Intratumor Heterogeneity Analysis Using High- Throughput DNA Sequencing— ♦ Ronglai Shen, Memorial Sloan Kettering Cancer Center; Venkatraman Seshan, Memorial Sloan Kettering Cancer Center
11:35 a.m.	A Full Bayesian Model for Integrative Clustering Analysis of Multi-Type Genomic Data—◆Qianxing Mo, Baylor College of Medicine; Cui Guo, University of Michigan; Ronglai Shen, Memorial Sloan Kettering Cancer Center

- 11:55 a.m. Further Statistical Methods for the Analysis of Ribosome Profiling Data—◆Adam Olshen, UC San Francisco; Richard Olshen, Stanford University; Saurabh Asthana, UC San Francisco
- 12:15 p.m. Floor Discussion

349 CC-210 SBSS Student Travel Award Winners - Session 1—Topic-Contributed

Section on Bayesian Statistical Science, International Society for Bayesian Analysis (ISBA), Section on Statistics in Sports

Organizer(s): Catherine Calder, The Ohio State University Chair(s): Catherine Calder, The Ohio State University

emple cate ty of	10:35 a.m.	Parallel Partial Gaussian Process Emulation for Computer Models with Massive Output— ✦ Mengyang Gu, Duke University; James Berger, Duke University
y n, Indiana is; ue	10:55 a.m.	A Multiresolution Stochastic Process Model for Predicting Basketball Possession Outcomes— ✦ Daniel Cervone; Alex D'Amour, Harvard University; Luke Bornn, Harvard University; Kirk Goldsberry, Harvard University
	11:15 a.m.	Probability Aggregation in Time-Series: Dynamic Hierarchical Modeling of Sparse Expert Beliefs— Ville Satoppa, University of Pennsylvania
CC-620 of igh-	11:35 a.m.	Functional Time Series Models for Ultrafine Particle Distributions—✦ Heidi Fischer; Robert E. Weiss, UCLA; Yifang Zhu, UCLA; Qunfang Zhang, UCLA
- cer Center at Chapel	11:55 a.m.	Thresholded Multiscale Gaussian Processes with Application to Bayesian Feature Selection for Massive Neuroimaging Data—◆Ran Shi, Emory University Rollins School of Public Health; Jian Kang, Emory University
at Chaper	12:15 p.m.	Floor Discussion

350 CC-610 ■ Recent Advances in Statistical Methods for Genetic Study of Complex Disease—Topic-Contributed

International Chinese Statistical Association, Biometrics Section

Organizer(s): Peng Wei, The University of Texas School of Public Health

Chair(s): Swati Biswas, The University of Texas at Dallas

10:35 a.m. Detecting Gene-Environment Interaction by Linear Mixed Effects Models—✦ Chao Xing, The University of Texas Southwestern Medical Center; Hung-Chih Ku, The University of Texas Southwestern Medical Center; Guan Xing, Gilead Sciences

 10:55 a.m. Detecting Rare Haplotype-Environment Interaction Under Uncertainty of Gene-Environment Independence Assumption—◆ Yuan Zhang, The University of Texas at Dallas; Swati Biswas, The University of Texas at Dallas; Shili Lin, The Ohio State University

 11:15 a.m.
 Functional Logistic Regression Approach to Detecting Gene by Longitudinal Environmental Exposure Interaction—◆ Peng Wei, The University of Texas School of Public Health

 11:35 a.m. Base-Resolution Methylation Patterns Accurately Predict Transcription Factor Bindings in Vivo—
 ◆ Hao Wu, Emory University; Steve Qin, Emory University; Ben Li, Emory University; Tianlei Xu, Emory University

GENERAL PROGRAM SCHEDULE

Seattle JSM 2015

- 11:55 a.m. A Score Test for a Proportional Odds Model with Application to Neuroimaging Genetic Data-◆Junghi Kim, University of Minnesota; Wei Pan, University of Minnesota
- Floor Discussion 12:15 p.m.

351

CC-3B

■ ● Small-Area Estimation: New Methods and Applications to Epidemiology-Topic-Contributed

Government Statistics Section, Section on Statistics and the Environment

Organizer(s): Kyle Foreman, Institute for Health Metrics and Evaluation

Chair(s): Jon Wakefield, University of Washington

- 10:35 a.m. Large-Scale Gaussian Processes for Spatiotemporal Modeling of Disease Incidence-Seth Flaxman, 10:55 a.m. Bayesian Space-Time Models for Small-Area Estimation with Sampling Weights-+ Laina Mercer, University of Washington; Jon Wakefield,
- Small-Area Estimates as Covariates: A Measurement 11:15 a.m. Error Approach— Susanna M. Makela, Columbia University; Andrew Gelman, Columbia University

University of Washington

- 11:35 a.m. Multivariate Small-Area Forecasting: Jointly Modeling Cause-Specific Mortality in U.S. Counties-+Kyle Foreman, Institute for Health Metrics and Evaluation
- Disc: Marie Ng, Institute for Health Metrics and 11:55 a.m. Evaluation
- Floor Discussion 12:15 p.m.

Topic-Contributed Panels 10:30 a.m.—12:20 p.m.

352

CC-206

The Nontechnical Skills Needed to Be an Effective Statistical Consultant—Topic-Contributed

Section on Statistical Consulting, Section on Statistical Education, Section for Statistical Programmers and Analysts, Committee on Applied Statisticians

Organizer(s): Harry Dean Johnson, Washington State University Chair(s): Harry Dean Johnson, Washington State University Panelists: ✦Murray Clayton, University of Wisconsin

- - ♦ Bruce Craig, Purdue University

◆ Christopher Holloman, The Ohio State University

✦Michelle Wiest, University of Idaho

12:15 p.m. Floor Discussion

Contributed Sessions 10:30 a.m.—12:20 p.m.

353

CC-4C1

SPEED: Topics in Genetics and **Biopharmaceutical Applications—Contributed** Section on Statistics in Genomics and Genetics, Biopharma-

ceutical Section, WNAR, Biometrics Section

Chair(s): Duo Jiang, Oregon State University

	10:35 a.m.	Error Bounds of L1 Penalized Estimator for High- Dimensional Support Vector Machine—◆Bo Peng, University of Minnesota; Lan Wang, University of Minnesota; Yichao Wu, North Carolina State University
	10:40 a.m.	Unified Approach to Variable Selection in Missing Data via Least Squares Approximation—
	10:45 a.m.	Variable Selection in Linear Models—✦Ondrej Blaha, LSU Health Sciences Center; Julia Volaufova, LSU Health Sciences Center; Lynn Roy LaMotte, LSU Health Sciences Center
	10:50 a.m.	Incorporating ENCODE Information into SNP- Based Phenotype Prediction—✦Yue-Ming Chen, The University of Texas at Houston; Peng Wei, The University of Texas School of Public Health
-	10:55 a.m.	Genome-Wide Haplotypic Testing in a Finnish Cohort Identifies a Novel Association with Low- Density Lipoprotein Cholesterol—◆Qian Zhang, University of Washington; Sharon Browning, University of Washington; Brian Browning, University of Washington
	11:00 a.m.	Prediction of Subcellular Locations for Fungal Proteins—◆James Munyon, Youngstown State University; Sepideh Khavari, Youngstown State University; Guang-Hwa Chang, Youngstown State University; Xiangjia Min, Youngstown State University
	11:05 a.m.	Unconditional Exact Tests for Binomial Proportions in the Group Sequential Setting—✦Navneet Hakhu, Axio Research; Scott Emerson, University of Washington
	11:10 a.m.	The Q-MFG Test: A Linear Mixed Effect Model

- 11:15 a.m. Misclassification of the Strata in Stratified Randomized Clinical Trials in Diabetic Study—
 ◆Anjun Cao, Johnson & Johnson
- 11:20 a.m. A New Statistical Test of Null Effect in Treatment Response—◆ Lin Taft, Indiana University Richard M. Fairbanks School of Public Health; Changyu Shen, Indiana University
- 11:25 a.m. MvGST: Multivariate and Directional Gene Set Testing—↓ John Stevens, Utah State University; Dennis Mecham, Utah State University; Garrett Saunders, Brigham Young University - Idaho; S. Clay Isom, Utah State University
- 11:30 a.m. Quality-Adjusted Survival Analysis: An Application to a Phase III Randomized Study in Multiple Myeloma—◆ Suddhasatta Acharyya, Novartis Pharmaceuticals; Ashok Panneerselvam, Novartis Pharmaceuticals; Sofia Paul, Novartis Pharmaceuticals
- 11:35 a.m. Tail-Based Robust Test to Detect Gene Differential Expression in RNA-Seq Data—↓ Jiong Chen, MD Anderson Cancer Center; Jianhua Hu, MD Anderson Cancer Center
- 11:40 a.m. Dose Escalation with Over-Dose and Under-Dose Control in Phase I/II Clinical Trials—◆Zhengjia Chen, Emory University; Ying Yuan, MD Anderson Cancer Center; Zheng Li, Emory University; Michael Kutner, Emory University; Taofeek Owonikoko, Emory University; Walter J. Curran, Emory University; Fadlo Khuri, Emory University; Jeanne Kowalski, Emory University
- 11:45 a.m. Tipping Point Analysis for Tolvaptan Clinical Study in Patients with ADPKD—✦Junfang Li; John Ouyang, Otsuka ; Matilda Hsieh, Otsuka
- 11:50 a.m. Missing Data Methods When Analyzing a Phase III Trial in an Orphan Indication—✦ Changlu Liu, Novartis; Mark Baillie, Novartis; Melanie Wright, Novartis; Mouna Akacha, Novartis
- 11:55 a.m. A Simulation Study of Bias Due to Missing Longitudinal Data—◆Katherine Kirkwood, Icahn School of Medicine at Mount Sinai; Michael Parides, Icahn School of Medicine at Mount Sinai
- 12:00 p.m. Bayesian Semiparametric Analysis of Recurrent Events Data: Investigating Risk Factors for Cardiovascular Disease Changes Over Event History—✦Li-An Lin, The University of Texas Health Science Center; Sheng Luo, The University of Texas Health Science Center; Barry R. Davis, The University of Texas Health Science Center
- 12:05 p.m. Statistics to Evaluate Biomarkers in Predicting Residual Cardiovascular Risk in a Case-Cohort Study—✦Warren Bao, Pfizer Inc.; Rana Fayyad, Pfizer Inc.; Sarah Young, Pfizer Inc.; Peter Ganz,

San Francisco General Hospital/University of California

- 12:10 p.m. Model Selection for mRNA Counts—◆Burcin Simsek, University of Pittsburgh; Satish Iyengar, University of Pittsburgh
- 12:15 p.m. Floor Discussion

354 CC-401 SPEED: Bayesian Models and Inference— Contributed

Section on Bayesian Statistical Science, Section on Statistics and the Environment, Mental Health Statistics Section

Chair(s): April Galyardt, The University of Georgia

- The Validity of Bayesian Information Criteria in 10:35 a.m. Misspecified Models-+Yoichi Miyata, Takasaki City University of Economics Bayes Factor Approaches for Hypothesis Testing 10:40 a.m. in ANOVA Models-+Min Wang, Michigan **Techonlogical University** An Integrated Population Dynamics Model of North-10:45 a.m. American Mourning Doves Using Band-Recovery and Harvest Surveys— Ark Otto, Fish and Wildlife Service Bivariate Left-Censored Bayesian Model for 10:50 a.m. Predicting Exposure: Preliminary Analysis of Worker Exposure During the Deepwater Horizon Oil Spill-◆ Caroline Groth, University of Minnesota; Sudipto Banerjee, UCLA; Gurumurthy Ramachandran, University of Minnesota; Mark R. Stenzel, Exposure Assessment Applications, LLC; Dale P. Sandler, National Institute of Environmental Health Sciences; Aaron Blair, National Cancer Institute; Richard K. Kwok, National Institute of Environmental Health Sciences; Patricia Stewart, Stewart Exposure Assessments, LLC; Lawrence S. Engel, The University of North Carolina at Chapel Hill Empirical Comparison of the Frequentist and 10:55 a.m. Bayesian Inferences in (Zero-One Inflated) Beta Regression—◆ Evercita Eugenio, University of Notre Dame; Fang Liu, University of Notre Dame Exploring Factor Analysis for Dimension Reduction 11:00 a.m. in the Context of Traits on a Phylogenetic Tree-✦Max Tolkoff; Marc A. Suchard, UCLA Bayesian Inference of Evolutionary History of 11:05 a.m.
 - Populations/Species Based on Importance Sampling of Gene Trees—✦Yujin Chung,
- 11:10 a.m. Bayesian Modeling for Change-Points Detection in Longitudinal Clinical Proteomics Experiments—
 ★Xia Wang, University of Cincinnati
- **11:15 a.m.** Order-Invariant Prior Specification in Bayesian Factor Analysis—**♦ Dennis Leung, University**

of Washington; Mathias Drton, University of Washington

- 11:20 a.m. A Bayes Interpretation of Stacking for M-Open Settings—◆Tri Le, University of Nebraska -Lincoln; Bertrand Clarke, University of Nebraska - Lincoln
- 11:30 a.m. Bayesian Species Delimitation Combining Multiple Genes and Traits in a Unified Framework—
 ◆ Claudia Solis-Lemus, University of Wisconsin
 Madison; Cecile Ane, University of Wisconsin
 Madison; L. Lacey Knowles, University of Michigan
- 11:35 a.m. Group Elicitation for Bayesian Prior—✦Grace Zhang, Merck; Faiz Ahmad, GSK; Timothy H. Montague, GlaxoSmithKline
- 11:40 a.m. Degree, Curvature, and Mixing of Random Walks on the Phylogenetic Subtree-Prune-Regraft Graph and What It Tells Us About Phylogenetic Inference via MCMC—◆ Frederick Matsen, Fred Hutchinson Cancer Research Center; Chris Whidden, Fred Hutchinson Cancer Research Center
- 11:45 a.m. Model Selection Criteria for Misspecified Quantile Regression Models in High Dimensions—
 ◆ Alexander Giessing, University of Michigan; Xuming He, University of Michigan
- 11:50 a.m. Bayesian Inference for Truncated and Interval-Valued Regression Models—✦Alicia Lloro, FDIC; Phillip Li, Office of the Comptroller of the Currency
- 11:55 a.m. Robust Bayesian Inference via Coarsening—✦ Jeffrey Miller, Duke University; David Dunson, Duke University
- 12:00 p.m. Application of a Hierarchical Model to Paleoenvironmental Time Series with Latent Times—✦Aaron Springford, Queen's University at Kingston; David J. Thomson, Queen's University at Kingston
- 12:05 p.m. Adaptive Weight Function Estimation in Functional Linear Models via Fixed Form Variational Bayes—
 ◆ Bruce Bugbee, MD Anderson Cancer Center; Jeffrey Morris, MD Anderson Cancer Center; Veera Baladandayuthapani, MD Anderson Cancer Center
- 12:10 p.m. A Bayesian Model for Multivariate Functional Principal Components Analysis—◆Kevin Cummins, UC San Diego; Wesley Thompson, UC San Diego
- 12:15 p.m. Floor Discussion

Contributed Sessions 10:30 a.m.—12:20 p.m.

355 Functional Data Analysis and Nonparametrics—Contributed IMS, Government Statistics Section

Chair(s): Jason Estes, UCLA

10:35 a.m.	Efficient Estimation of Quantile Regression via Semiparametric Mixture Model—
10:50 a.m.	Kernel Estimation in Semiparametric and Nonparametric Regression for One-Dimensional Transformation of Gaussian Processes— \$ Sucharita Ghosh, Swiss Federal Research Institute WSL
11:05 a.m.	Functional Principal Component Analysis with Long- Range Dependent Errors—Jan Beran, University of Konstanz; ✦ Haiyan Liu, Universitaet Konstanz; Klaus Telkmann, Universitaet Konstanz
11:20 a.m.	Most-Predictive Domain Selection for Functional Linear Regression— Ah Yeon Park, University of Cambridge; John Aston, University of Cambridge; FrÈdÈric Ferraty, Institut de MathÈmatiques de Toulouse
11:35 a.m.	Regularized Functional Canonical Correlation Analysis for Stochastic Processes— David King ,
11:50 a.m.	Convolutional Functional Autoregressive Models: Inference and Prediction— × Xialu Liu, Rutgers

12:05 p.m. Seasonally Nonstationary Smoothing Splines: Post-Processing of Satellite Data—✦Johan Lindstr^m, Lund University

University; Han Xiao, Rutgers University; Rong

356

CC-306

CC-203

■ ● Clinical Trials, Causal Inference, and Psychometrics—Contributed

Mental Health Statistics Section, Biometrics Section

Chen, Rutgers University

Chair(s): Zhehui Luo, Michigan State University

10:35 a.m. Nonparametric Generated Effect Modifiers for Placebo Response—◆Eva Petkova, New York University School of Medicine; Thaddeus Tarpey, Wright State University; Adam Ciarleglio, New York University; Bei Jiang, New York University School of Medicine; R. Todd Ogden, Columbia University; Zhe Su, New York University



CC-304

● Themed Session 🔳 Applied Session 🔶 Presenter 🛛 CC-Washington State Convention Center S-Sheraton Seattle 🛛 GH-Grand Hyatt TCC-The Conference Center

CC-205

- 10:50 a.m. Graphical Representation of Treatment Effect Variability in Randomized Clinical Trials-+ Joseph Rausch, Cincinnati Children's Hospital Medical Center
- On Causal Mediation Effect for Nonlinear 11:05 a.m. Outcomes-+Pan Wu, CHRISTIANACARE
- Psychometric Properties of Post-Traumatic Growth 11:20 a.m. Inventory in a Sample of Military Active Duty Service Members-+Weimin Zhang, Samueli Institute
- A Weighted Summed Score for the Center for 11:35 a.m. Epidemiologic Studies: Depression Scale for Systemic Sclerosis—♦ Daphna Harel, New York University; Russell Steele, McGill University; Brett Thombs, McGill University; Murray Baron, Jewish General Hospital; Marie Hudson, Jewish General Hospital
- A Method for Constructing a Score from Items in an 11:50 a.m. Instrument with the Concept of Agreement-+Lijia Wang, Emory University; Limin Peng, Emory University; Ying Guo, Emory University; Amita K. Manatunga, Emory University
- 12:05 p.m. Floor Discussion

357 **Bayesian Methods for Clinical Trials and** Survival Analysis—Contributed

Section on Bayesian Statistical Science, International Society for Bayesian Analysis (ISBA)

Chair(s): Lindsay Renfro, Mayo Clinic

- A March Toward Efficient Clinical Trial Designs for 10:35 a.m. Rare Endpoints: A Fixed Bayesian Design—**+**Yang Lei; Susan Carlson, KUMC; Byron J. Gajewski, University of Kansas Medical Center
- Novel Hierarchical Bayesian Modeling Enables 10:50 a.m. Multi-Cancer-Type 'Basket Trial' in Rare Cancers-◆ Elizabeth Krachey, Berry Consultants; Kert Viele, Berry Consultants; Donald Berry, MD Anderson Cancer Center; Allison Florance, GlaxoSmithKline
- Noninferiority Hypothesis Testing in Two-Arm Trials 11:05 a.m. with Log-Normal Data-+Lahiru Wickramasinghe, University of Manitoba; Saman Muthukumarana, University of Manitoba
- Covariate-Adjusted Borrowing of Historical Control 11:20 a.m. Data in Randomized Clinical Trials-+Baoguang Han, Biogen Idec; Jia (Joyce) Zhan, Indiana University; John Zhong, Biogen Idec; Dawei Liu, Biogen Idec; Stacy Rachelle Lindborg, Biogen Idec
- 11:35 a.m. Bayesian Hazard Change-Point Estimation with University; Ulku Gurler, Bilkent University
- Multiple Frailty Model for Clustered Interval-11:50 a.m. Censored— + Chun Pan, Novartis; Bo Cai, University of South Carolina; Lianming Wang, University of South Carolina

12:05 p.m. Adaptive Bayesian Prediction of Patient Accrual in Multicenter Clinical Trials-+Yu Jiang, Yale University/VA CSPCC Connecticut Health Care; Cen Wu, Yale University; Byron J. Gajewski, University of Kansas Medical Center; Shuangge Ma, Yale University; Peter Guarino, VA CSPCC Connecticut Health Care/Yale University

358 **Disparities and Other Important Issues in** Health Policy Research—Contributed

Health Policy Statistics Section

Chair(s): Tanya P. Garcia, Texas A&M University

- Improving Response Rates and Representation of 10:35 a.m. Spanish-Preferring Patients in Surveys Assessing Provider Quality: Results from a Randomized Experiment of National Disenrollment Survey-◆ Marc Elliott, RAND Corporation; Ann Haas, RAND Corporation; Megan Beckett, RAND Corporation; Cheryl Damberg, RAND Corporation
- Making Better Decisions About Health Disparity 10:50 a.m. Measurement: Slope Index of Inequality Confidence Interval Width Depends More on Number of Groups Than Overall Sample Size-+Stuart Gansky, UC San Francisco; Nancy F. Cheng, UC San Francisco; Gloria C. Mejia, Australian Research Centre for Population Oral Health; Wael Sabbah, King's College London Dental Institute; Eduardo BernabÈ, King's College London Dental Institute
- 11:05 a.m. The Concentration of Health Care Expenditures in the U.S. and Predictions of Future Spending-◆Steven Cohen, AHRQ
- 11:20 a.m. Location, Location: Leveraging Interactive Maps, Administrative and Census Data to Find and Describe the Remaining Eligible for Coverage in the ACA Marketplaces— Brett Fried, SHADAC/ University of Minnesota; Elizabeth Lukanen, SHADAC/University of Minnesota; Karen Turner, SHADAC/University of Minnesota
- Spatial Patterns of Emergency Department Use 11:35 a.m. for Low Severity Conditions Among Medicare Beneficiaries in 2012-→Colleen Kummet, General Dynamics Information Technology; Michelle Roozeboom-Baker, General Dynamics Information Technology
- Matching the National Hospital Care Survey and the 11:50 a.m. National Death Index-+Shaleah Levant, National Center for Health Statistics; Monica Wolford, National Center for Health Statistics
- A Bayesian Meta-Analysis of the Effect of Alcohol 12:05 p.m. Use on HCV-Treatment Outcomes with a Comparison of Resampling Methods to Assess Uncertainty in Parameter Estimates-+Katherine Cauthen,

Sandia National Laboratories; Gregory Lambert, Sandia National Laboratories; Patrick Finley, Sandia National Laboratories; David Ross, U.S. Department of Veterans Affairs; Maggie Chartier, U.S. Department of Veterans Affairs; Victoria J. Davey, U.S. Department of Veterans Affairs

359 CC-614 ■ ● SIE CP10: Genetic Epidemiology—Contributed

Section on Statistics in Epidemiology, Biometrics Section Chair(s): Judy Li, FDA

- 10:35 a.m. Penalized Joint Regression Analysis with Application to Feature Selection for Correlated Genetic Data—
 ◆ Shu-Ching Chang, Fred Hutchinson Cancer Research Center; Chad He, Fred Hutchinson Cancer Research Center
- 10:50 a.m. Mediation Analysis in the Presence of Partially Missing Data on the Mediator in Genomic Studies—
 ◆ Richard Barfield; Xihong Lin, Harvard School of Public Health
- 11:05 a.m. A Geometric Perspective on the Powers of Principal Component Association Tests for Multiple Phenotypes in Genetic Association Studies—
 ◆ Zhonghua Liu, Harvard University; Xihong Lin, Harvard School of Public Health
- 11:20 a.m. Constrained Functional Linear Model for Multi-Loci Genetic Mapping—✦Jiayu Huang, SUNY Stony Brook; Song Wu, SUNY Stony Brook
- 11:35 a.m. Secondary Phenotype Analysis in Ascertained Family Studies—✦Roula Tsonaka, Leiden University Medical Center; Renaud Tissier, Leiden University Medical Center; Jeanine Houwing-Duistermaat, Leiden University Medical Center
- 11:50 a.m. Multi-SNP Association Analysis Using Linkage Disequilibrium Block Construction—✦ Yun Joo Yoo, Seoul National University; Sun Ah Kim, Seoul National University; Shelley Bull, The Lunenfeld-Tanenbaum Research Institute of Mount Sinai Hospital
- 12:05 p.m. Sparse Structure Equation Models and Integer Programming for Joint Imaging and Genomic Data Analysis and Its Application to Kidney Renal Clear Cell Carcinoma—✦ Nan Lin; Panpan Wang, The University of Texas Health Science Center; Yun Zhu, Tulane University; Momiao Xiong, The University of Texas Health Science Center

360 CC-307 ■ ● Statistical Methods for Neuroimaging Data Analysis II—Contributed

Section on Statistics in Imaging, Mental Health Statistics Section, Biometrics Section

Chair(s): Benjamin Risk, Cornell University

10:35 a.m. Assessing Monte Carlo Error in Diffusion MRI-◆Yang Yang, University of Minnesota 10:50 a.m. Data-Analytical Stability of Second-Level Inference in fMRI Data Analysis-+Sanne P. Roels, Ghent University; Beatrijs Moerkerke, Ghent University; Tom Loeys, Ghent University Predicting Disease Status Using Imaging Data from 11:05 a.m. Various Modalities — Wengiong Xue, Boehringer Ingelheim; DuBois Bowman, Columbia University; Jian Kang, Emory University; Daniel Drake, Columbia University 11:20 a.m. Multiple-Response Prediction and Region Selection in State University; Lexin Li, UC Berkeley Optimizing Region-of-Interest Composites for 11:35 a.m. Capturing Treatment Effects on Brain Amyloid in Clinical Trials-+Volha Tryputsen, Janssen R&D Prediction of Lower Bounds for the Number of 11:50 a.m. Sampling Points for Approximating Shapes of Planar Contours— Chalani Prematilake, Texas Tech University; Leif Ellingson, Texas Tech University Generating Data-Driven ROIs for Quantifying 12:05 p.m. Structural Brain Changes in Frontotemporal Dementia-Aleksandr Pankov; Richard Binney, Temple University; Suneth Attygalle, UC San Francisco; John Kornak, UC San Francisco; Howard Rosen, UC San Francisco

361 Adaptive Design—Contributed

Survey Research Methods Section, Government Statistics Section

Chair(s): Nancy Bates, U.S. Census Bureau

- 10:35 a.m. Monitoring Response Data and Respondent Representativeness to Develop Adaptive Survey Design Interventions—Stephanie Coffey, U.S. Census Bureau; Benjamin Reist, U.S. Census Bureau; Gina Walejko, U.S. Census Bureau;
 ◆ Allison Zotti, U.S. Census Bureau
- 10:50 a.m. Implementing Static Adaptive Design in the National Survey of College Graduates Using the Results of an Incentive Timing Experiment—Benjamin Reist, U.S. Census Bureau; ◆ Stephanie Coffey, U.S. Census Bureau; Allison Zotti, U.S. Census Bureau

11:05 a.m. Correcting for Preferential Recruitment in

CC-3A

CC-617

363

Respondent-Driven Sampling—◆Isabelle Beaudry, University of Massachusetts Amherst; Krista J. Gile, University of Massachusetts Amherst; Corinne M. Mar, University of Washington

- 11:20 a.m. Evaluating Variance Estimators for Respondent-Driven Sampling—♦ Michael Spiller, CDC; Krista J. Gile, University of Massachusetts Amherst; Mark S. Handcock, UCLA; Corinne M. Mar, University of Washington; Cyprian Wejnert, CDC
- Monitoring Field Procedures to Develop Adaptive 11:35 a.m. Survey Design Interventions-+Gina Walejko, U.S. Census Bureau; Stephanie Coffey, U.S. Census Bureau
- Examining the Predictive Power of Response 11:50 a.m. Propensity Models in Varied Survey Designs-◆ Chandra Erdman, U.S. Census Bureau
- 12:05 p.m. **Floor Discussion**

CC-308 362 Demography and Education—Contributed

Social Statistics Section, Government Statistics Section, Section on Statistical Education

Chair(s): Morgan Earp, Bureau of Labor Statistics

10:35 a.m.	Mortality Experiences of National Health Interview
	Survey Respondents in the 2011 NHIS-Linked
	Mortality Files-+ Deborah Ingram, National
	Center for Health Statistics; Eric Miller, National
	Center for Health Statistics

- 10:50 a.m. Measuring Changes in Early Child Survival: Using Individual-Level Data to Estimate Mortality Risk Across All Births—**Antonio Ramos, UCLA;** Robert E. Weiss, UCLA
- 11:05 a.m. Quantile Regression for Assessing Educational Interventions: Developing Critical Thinking Skills Among Elementary School Students—**♦** Mack Shelley, Iowa State University; Luke Fostvedt, Pfizer Inc. Global Research and Development
- 11:20 a.m. The Impact of Shifting Demographics on High-School Performance in STEM Subjects, Interests in College Majors and Career Occupations, and College and Career Readiness-+Edwin Ndum, ACT, Inc.
- A Framework for Synthetic Control Methods with 11:35 a.m. High-Dimensional, Micro-Level Data: Applications to Neighborhood-Specific Crime Interventions-♦ Michael Robbins, RAND Corporation
- Single World Object Oriented Plates (SWOOPs): 11:50 a.m. A Graphical Framework for Causal Reasoning in Multivariate, Multilevel, and Longitudinal Settings-◆ Roddy Theobald, University of Washington; Thomas S. Richardson, University of Washington
- Effect of Music Lessons on the Intelligence of 12:05 p.m. Children— + Prantik Bera,

Methods for Risk Prediction—Contributed

Biometrics Section, International Chinese Statistical Association

Chair(s): David Fardo, University of Kentucky

Evaluating the Predictive Performance of Biomarkers 10:35 a.m. in Survival Models-+Chao-Kang Jason Liang, University of Washington; Patrick Heagerty, University of Washington A Within-Subjects Permutation Approach for 10:50 a.m. Comparing Predictive Ability of Two Continuous Predictors for a Survival Outcome—♦Ming-Wen An, Vassar College; Gwenael Le Teuff, UniversitÈ Paris Sud; Stefan Michiels, UniversitÈ Paris Sud 11:05 a.m. Prognostic Accuracy for Mixture Cure Models-◆Yilong Zhang, New York University School of Medicine; Yongzhao Shao, New York University School of Medicine 11:20 a.m. Simple Approaches to Analyzing Self-Controlled Case Series (SCCS) Data—◆Sally Hunsberger, NIAID; Michael Proschan, NIH/NIAID 11:35 a.m. Comparison of Conventional and Novel Risk-Prediction Methods Under High-Dimensional Setting— Cathy Jenkins, Vanderbilt University; Dandan Liu, Vanderbilt University; Sean Collins, Vanderbilt University; Alan Storrow, Vanderbilt University; Frank Harrell, Vanderbilt University Compare the Discriminatory Ability of 11:50 a.m. Biomarkers Subject to LOD Using Semiparametric Transformation Model—+Lixuan Yin, George Mason University; Guoqing Diao, George Mason University; Aiyi Liu, NICHD/NIH 12:05 p.m. Using Available Information in the Assessment of Diagnostic Protocols— Cecilia Cotton, University of Waterloo; Oana Danila, University of Waterloo; Stefan Steiner, University of Waterloo; Daniel Severn, University of Waterloo; R. Jock MacKay, University of Waterloo **CC-212** 364 Applications and Methods for Human and Environmental Risk Assessment—Contributed Section on Risk Analysis, Section on Statistics and the Environment

Chair(s): Jing Zhang, Miami University

- 10:35 a.m. Two-Stage Modified Toxicity Probability Interval Design for Low Target Toxicity Rate-+Sheau-Chiann Chen, Vanderbilt University; Yu Shyr, Vanderbilt University Quantifying Human Variability for Health Risk 10:50 a.m.
- Shao.

● Themed Session ■ Applied Session ◆ Presenter CC-Washington State Convention Center S-Sheraton Seattle GH-Grand Hyatt TCC-The Conference Center

11:05 a.m.	Risk Analysis of Invasive Species and Pests Using Citizen Science Data: Evaluation of Existing Analysis Techniques Using Layered Simulation—✦Marijke Welvaert, CSIRO; Peter Caley, CSIRO
11:20 a.m.	Including Treatment Assignment in Statistical Analyses for Risk-Based Monitoring—✦Kaitlyn Fernandez, Rho; Henry Bahnson, Rho; James Rochon, Rho
11:35 a.m.	Nonparametric Benefit-Risk Assessment Using Marker Processes in the Presence of a Terminal Event—✦Yifei Sun, The Johns Hopkins University; Chiung-Yu Huang, The Johns Hopkins University; Mei-Cheng Wang, The Johns Hopkins University
11:50 a.m.	Evaluating Geographically Weighted Regression Models for Environmental Chemical Risk Analysis—
12:05 p.m.	The Impact on the U.S. Blood Supply of Allocating

Younger Blood for Transfusion: A New Allocating Younger Blood for Transfusion: A New Allocation Method—✦ Arianna Simonetti, FDA/CBER; Hussein Ezzeldin, FDA/CBER; Mikhail Menis, FDA/CBER; Stephen McKean, Acumen LLC; Hector Izurieta, FDA/CBER; Steven Anderson, FDA/CBER; Richard Forshee, FDA/CBER

365 CC-613

Bayesian Modeling—Contributed

Section on Statistical Computing, Section on Bayesian Statistical Science, International Society for Bayesian Analysis (ISBA) Chair(s): Anjishnu Banerjee, Medical College of Wisconsin

10:35 a.m.	Bayesian Composite Quantile Regression— ✦ Hanwen Huang, University of Georgia; Zhongxue Chen, Indiana University - Bloomington
10:50 a.m.	A Bayesian Method for Simultaneous Registration and Clustering of Functional Observations— † Zizhen Wu
11:05 a.m.	Estimating the Strength Parameter in the Dirichlet Process Mixture Model for Defining Meaningful Groups—
11:20 a.m.	Bayesian Region Selection in Functional Data Regression—✦Yizhi Sun, Virginia Tech; Hongxiao Zhu, Virginia Tech
11:35 a.m.	Genomic Prediction Model Based on Haplotype Clusters—✦ Stephen Kachman, University of Nebraska
11:50 a.m.	Clustering of RNA-Seq Data Controlling for Batch Effects— + Kushal Dey; Matthew Stephens, The University of Chicago
12:05 p.m.	Partial Bayesian Estimation: To Be, to Not Be, or to Be Simultaneously?— ♦ Evan Greif ,

366 CC-310 Simulation-Based Curricula and Statistical Literacy—Contributed

Section on Statistical Education

Chair(s): Kathryn Hanford, University of Nebraska - Lincoln

10:35 a.m. How to Handle Intervals in a Simulation-Based Curriculum?—◆Robin Lock, St. Lawrence University 10:50 a.m. Comparison of Bootstrap Methods and T-Methods: Capture Rates of Confidence Intervals and Probability of Type I Errors in Hypothesis Tests-✦ Jeff Kollath, Oregon State University Using Physical Manipulatives in Teaching 11:05 a.m. Randomization Tests— Victoria Weber. 11:20 a.m. Reading Assignments for the Statistics Classroom-◆ Scott Mcclintock; Steve Soltys, Elizabethtown College 11:35 a.m. Quantitative Writing: Communicating Data-◆ Kimberly Massaro, The University of Texas at San Antonio; Gail Pizzola, The University of Texas at San Antonio Children Statistical Literacy: Empowering and 11:50 a.m. Informing Our Future Decision-Makers— Matilde Sanchez-Pena, Purdue University; Joyce B. Main, Purdue University 12:05 p.m. Statistical Literacy for Managers— Milo Schield, Augsburg College

367 CC-618 Misclassification and Measurement Error— Contributed

Biometrics Section

Chair(s): Bahman Shafii, University of Idaho

- 10:35 a.m. Proportional Hazards Regression Modeling with Dichotomized Longitudinal Biomarkers Measured with Error—◆Rong Fu, University of Washington; Peter B. Gilbert, Fred Hutchinson Cancer Research Center
- 10:50 a.m. Continuous Covariate Effects in Survival Analysis with Uncertain Outcomes and an Internal Validation Subsample—◆Jarcy Zee, Arbor Research Collaborative for Health; Sharon X. Xie, University of Pennsylvania
- 11:05 a.m. Proportional Hazards Model with a Mixture of Berkson and Classical Errors in Covariates and Calibration Data—✦ Jean de Dieu Tapsoba, Fred Hutchinson Cancer Research Center; Ching-Yun Wang, Fred Hutchinson Cancer Research Center
- **11:20 a.m.** Evaluation of Group Testing Algorithms in the Presence of Misclassification—**♦Yaakov**

Seattle JSM 2015

CC-605

Malinovsky, University of Maryland, Baltimore County; Paul S. Albert, Eunice Kennedy Shriver National Institute of Child Health and Human Development; Anindya Roy, University of Maryland, Baltimore County

 11:35 a.m. Case Identification and Regression Estimation in Group Testing When Dilution Effect Is Present—
 ◆ Dewei Wang, University of South Carolina; McMahan S. Christopher, Clemson University; Colin Gallagher, Clemson University

11:50 a.m. Misclassified Outcomes in Case-Control Data with Composite Sampling—◆Tianyi Cai, Harvard University; Tianxi Cai, Harvard University

12:05 p.m. Analysis in Case-Control Sequencing Association Studies with Different Sequencing Depths—◆Sixing Chen, Harvard School of Public Health; Xihong Lin, Harvard School of Public Health

368 CC-616 ■ ● Longitudinal Analysis—Contributed

Biopharmaceutical Section, Biometrics Section Chair(s): T. Ceesay, Merck

10:35 a.m.	Making Better Dose Decisions— ◆Zachary Skrivanek, Eli Lilly and Company
10:50 a.m.	Two-Stage Approach to Evaluate Cardiovascular Risk of New Anti-Diabetic Therapies— ♦ Raymond Lam , Merck; Shailaja Suryawanshi, Merck
11:05 a.m.	A New Durability Analysis Method in Clinical Studies—
11:20 a.m.	Joint Modeling of Longitudinal Responses and Survival Outcomes in Latent Class Framework— ◆Yue Liu, Merck; Lei Liu, Northwestern University; Jianhui Zhou, University of Virginia
11:35 a.m.	Assessing Association Between the Risk of Clinical Outcome Event and Patient's Disease Status That Vary by Time—✦Yiran Hu; Bo Fu, AbbVie; Yuanyuan Tang, AbbVie

- 11:50 a.m. On Two-Sample McNemar Test—✦Jim Xiang, Ortho McNeil Pharmaceutical
- 12:05 p.m. Methods of Assessing Treatment Failure/Response with Informative Censoring → Jun Zhao, AbbVie; Qi Tang, AbbVie; Bo Fu, AbbVie; Claire L. Tsao, AbbVie

369

GENERAL PROGRAM SCHEDULE

Nonparametric Regression—Contributed

Section on Statistical Learning and Data Mining Chair(s): Glen Colopy, University of Oxford

- 10:35 a.m. A Method for Confounder Adjustment in Tree-Based Survival Analysis—
 ◆ Dawei Liu, Biogen Idec; John Zhong, Biogen Idec; Stacy Rachelle Lindborg, Biogen Idec; Lei Xu, Biogen Idec; Donald Johns, Biogen Idec
- 10:50 a.m. Heteroscedastic Regression Trees for Joint Modeling of Means and Variances—✦Thomas Loughin, Simon Fraser University; Andrew Henrey, Simon Fraser University
- 11:05 a.m. High-Dimensional Heteroscedastic Regression—
 ◆Yuwen Gu, University of Minnesota; Hui Zou, University of Minnesota
- 11:20 a.m. L1 Splitting Rule in Survival Forests—✦Hoora Moradian; Denis Larocque, HEC Montreal; FranÁois Bellavance, HEC Montreal
- 11:35 a.m. Model Selection in High-Dimensional Misspecified Models—✦ Pallavi Basu, University of Southern California
- 11:50 a.m. A Flexible Procedure to Analyze High-Dimensional Data with Discrete Responses—✦Xiang Liu, University of South Florida; Tian Chen, University of Rochester; Yuanzhang Li, Walter Reed Army Institute of Research; Hua Liang, The George Washington University
- 12:05 p.m. Augmenting Traditional Estimation with Nondesigned Data: Application to the U.S. Unemployment Rate—◆ Robert Montgomery, NORC at the University of Chicago; Martin Barron, NORC at the University of Chicago; Nicki Dunnavant, NORC at the University of Chicago; Yongheng Lin, NORC at the University of Chicago; Ilana Ventura, NORC at the University of Chicago

370

Improving Analysis of Defense Systems Using Statistical Methods—Contributed

Section on Statistics in Defense and National Security Chair(s): Elizabeth Leeds Hohman, NSWC

- 10:35 a.m. Bayesian Hierarchical Models for Common Components Across Multiple System Configurations—✦ Kassie Fronczyk, Institute for Defense Analyses; Rebecca Dickinson, Institute for Defense Analyses; Alyson Wilson, North Carolina State University; Caleb Browning, North Carolina State University; Laura Freeman, IDA
- 10:50 a.m. A Bayesian Reliability Growth Grounded Assurance Test—✦Rebecca Dickinson, Institute for Defense

Seattle, Washington 163

CC-603

● Themed Session ■ Applied Session ◆ Presenter CC-Washington State Convention Center S-Sheraton Seattle GH-Grand Hyatt TCC-The Conference Center

Analyses; Kassie Fronczyk, Institute for Defense Analyses; Alyson Wilson, North Carolina State University; Caleb Browning, North Carolina State University; Laura Freeman, IDA

- 11:05 a.m. Ordinal Response Variables Observed Continuously Over Time: Data from Shadow, Gray Eagle, and OSRVT—✦ Matthew Avery, Institute for Defense Analyses
- 11:20 a.m. Best Practices for Statistically Validating Modeling and Simulation (MandS) Tools Used in Operational Testing—◆Kelly McGinnity, Institute for Defense Analyses; Rebecca Dickinson, Institute for Defense Analyses; Laura Freeman, IDA
- **11:35 a.m.** Experimental Design and Statistical Analysis: Improving Testing of the AN/BQQ-10 Submarine Sonar System—✦Laura Freeman, IDA
- 11:50 a.m. Convergence of Different Computationally Efficient Approximations of the Weight of the Forensic Evidence—Christopher Saunders, South Dakota State University; ◆ Danica M. Ommen, South Dakota State University; Cedric Neumann, South Dakota State University
- 12:05 p.m. A Statistical Approach to Crime Linkage—✦ Michael Porter, The University of Alabama

371 CC-615● Power and Sample Size I—Contributed

Biopharmaceutical Section, Survey Research Methods Section Chair(s): Hong Tian,

10:35 a.m. Robust Bayesian Dose-Finding Design for Phase I/II Clinical Trials—◆Suyu Liu, MD Anderson Cancer Center; Valen E. Johnson, Texas A&M University

10:50 a.m. Association of Dosimetric Parameters with Toxicities in Breast Brachytherapy Treatment with Multi-Lumen Balloon—✦Jian Kang, Virginia Commonwealth University

- 11:05 a.m. Using Simulation to Compare Performance of Various Prognostic Propensity Scores, Propensity Scores, and Inverse Probability Treatment Weighting (IPTW) Using Propensity Scores.→In-Lu Liu, Kaiser Permanente; Jiaxiao Shi, Kaiser Permanente Southern California; Wansu Chen, Kaiser Permanente Southern California
- 11:20 a.m. Challenges and Considerations on Sample Size Estimation in Preclinical Discovery Research: Replace, Reduce, Refine—◆Catherine Tuglus, Amgen; Lei Zhou, Amgen
- 11:35 a.m. A Dynamic Alpha Spending (DAS) Function with

CRUNCHING NUMBERS TO MANAGING DATA

CALIFORNIA UNIVERSITY OF PENNSYLVANIA'S GLOBAL ONLINE

PROFESSIONAL SCIENCE MASTER'S IN APPLIED MATHEMATICS PROGRAM advances your career with applied education in "big data" analysis. Get from where you are to where you want to be with a Professional Science Master's degree from Cal U.

Add it all up at calu.edu/go



Phone: 866-595-6348 • E-mail: appliedmath@calu.edu

00%

Informative B-Value for a Stratified Study Design— ◆ Das Purkayastha, Novartis; Jagannath Ghosh, Novartis Pharmaceuticals

- **11:50 a.m.** Evaluation of Multiplicity Control Strategies for a New Study with Multiple Endpoints and Two Doses—✦Hua Guo, Actavis; Kaifeng Lu,
- 12:05 p.m. A Novel Tipping Point Approach—♦ Gregory Levin, FDA; Thomas Permutt, FDA; Daniel Rubin, FDA

Contributed Poster Presentations 10:30 a.m.—12:20 p.m.

372 CC-4B Contributed Oral Poster Presentations: Biopharmaceutical Section—Contributed

Biopharmaceutical Section

Chair(s): Lan Xue, Oregon State University Biopharmaceutical Section

- 1 Practical Approach to Missing Item Imputation in Asthma Quality-of-Life Questionnaire—**◆Tulin Shekar, Merck**
- 2 Optimal Designs for Multiregional Clinical Trials with Regional Consistency Requirement—◆Zhaoyang Teng, Takeda Pharmaceutical International Co.; Mark Chang, AMAG Pharmaceuticals
- 3 Continuous Blinding Monitoring for Randomized Controlled Clinical Trials—✦Yufan Zhao, Incyte Corporation ; Yingqi Zhao, University of Wisconsin -Madison; Kevin Hou, Incyte Corporation
- 4 Statistical Methods for MIMIC Assay Data→ Robert D. Small, Sanofi Pasteur
- 5 Reducing Alpha Adjustment When Tests Are Structurally Correlated—✦Jonathan Siegel, Bayer HealthCare Pharmaceuticals
- 6 Improved Power for 2x2, 3x3, and 4x4 Crossover Trials with Baselines—◆Thomas Jemielita; Mary Putt, University of Pennsylvania; Devan Mehrotra, Merck
- 7 A Computational Procedure for Mean Kinetic Temperature Using Unequally Spaced Data—✦Amy B. Lock, USDA; Christopher Tong, USDA
- 8 Network Meta-Analysis Combining Aggregated and Individual Patient Data—✦Anna Wiksten, Novartis Pharma AG; Ekkehard Glimm, Novartis
- 9 Performance Evaluation of New Trial-Level Surrogacy Measures in Binary-Binary Endpoint Scenario in Clinical Trials—✦Yiyi Chu, The University of Texas Health Science Center; Qian Shi, Mayo Clinic; Daniel Sargent, Mayo Clinic
- 10 Hypothesis Testing of Covariate-Adaptive Randomized Clinical Trials with Survival Outcomes—✦Lu Wang, The University of Texas Health Science Center; Hongjian Zhu,

The University of Texas School of Public Health; Jing Ning, MD Anderson Cancer Center

- 11 Bayesian Modeling and Prediction of Accrual in Multi-Regional Clinical Trials—✦Yi Deng, Emory University; Xiaoxi Zhang, Pfizer Inc.; Qi Long, Emory University
- 12 Bayesian Decision-Making on Opening Higher Dose Cohort with Limited Safety Data—✦Lixin Lang, Bristol-Myers Squibb; Kay Tatsuoka, Bristol-Myers Squibb
- 13 Unblinded Sample Size Re-Estimation and the Negative Binomial Model in Clinical Trials—✦ Jerry Weaver, Novartis Pharmaceuticals; Paul Gallo, Novartis Pharmaceuticals
- 14 Correlations of Patient-Reported Outcomes with PSA and Survival Endpoints in Prostate Cancer Patients— ◆Xuemei Li, Janssen R&D
- 15 Using Simulations for Regulatory Decision-Making: How Many Simulations Do We Need to Run?→Paul Schuette, FDA/CDER
- 16 A Bayesian Approach for Designing Phase II Clinical Trials with Rare Tumor Types in Oncology—♦ Santosh Sutradhar, Novartis Pharmaceuticals; Satrajit Roychoudhury, Novartis Pharmaceuticals
- Generalized Error Rates for Subgroup Analyses—
 ◆Xiaolei Xun, Novartis; Frank Bretz, Novartis; Willi Maurer, Novartis
- 18 Sizing Clinical Trials When Comparing Two Interventions Using Two Time-to-Event Outcomes—✦Tomoyuki Sugimoto, Hirosaki University; Toshimitsu Hamasaki, National Cerebral and Cardiovascular Center; Scott R. Evans, Harvard University; Takashi Sozu, Kyoto University School of Public Health
- Exact Statistical Tests for Comparing Tumor Incidence Trend in Transgenic Mouse Carcinogenicity Studies—
 ◆ Lei Shu, AbbVie; Lanju Zhang, AbbVie; Bo Yang, AbbVie
- 20 Evaluating Methods for Estimating a Treatment Effect During Treatment-Switching in Time-to-Event Clinical Trials—◆ Carl Dicasoli, Bayer HealthCare Pharmaceuticals; Martin Homering, Bayer HealthCare Pharmaceuticals; Christian Kappeler, Bayer HealthCare Pharmaceuticals; Harald Siedentop, Bayer HealthCare Pharmaceuticals; Thomas Schmelter, Bayer HealthCare Pharmaceuticals; Daniel Haverstock, Bayer HealthCare Pharmaceuticals
- 21 A Guidance of Using Meta-Analysis Method for Data with Rare Event—✦Yao Yu, AbbVie; Yuanyuan Tang, AbbVie; Qi Tang, AbbVie; Shihua Wen, AbbVie
- Evidence for Model-Based Dose Response for Biological Products for Rheumatoid Arthritis and Psoriasis—
 ◆Anindita Banerjee, Pfizer Inc.; Joseph Wu, Pfizer Inc.; Bo Jin, Pfizer Inc.; Steven Martin, Pfizer Inc.
- 23 Regularized Outcome Weighted Subgroup Identification for Differential Treatment Effects—♦Yaoyao Xu, AbbVie; Menggang Yu, University of Wisconsin - Madison; Yingqi Zhao, University of Wisconsin - Madison; Quefeng Li, Princeton University; Sijian Wang, University of

Tuesday

● Themed Session ■ Applied Session ◆ Presenter CC-Washington State Convention Center S-Sheraton Seattle GH-Grand Hyatt TCC-The Conference Center

Wisconsin - Madison; Jun Shao, University of Wisconsin - Madison

- 24 Exact Inference for 3-Treatment, 3-Period, 6-Sequence Crossover Design—✦Ching-Ray Yu, Pfizer Inc.; Michael Riggs, Pfizer Inc.; Sam Weerahandi, Pfizer Inc.
- 25 Randomness and Variability in Restricted Randomization—✦Hui Shao; William F. Rosenberger, George Mason University
- 26 An Adaptive Method for the Normalization of MicroRNA Array Data—◆Qing Zhao; Yuda Zhu, Genentech, Inc.; Karin Staflin, Genentech, Inc.
- 27 Assessing Agreement: A Graphical Approach→Paul Hshieh, CBER/FDA; Tie-Hua Ng, FDA/CBER
- 28 Graphical Approaches to Evaluate Liver Safety Data in Clinical Trials→Melissa Schultz, University of Wisconsin; Scott Diegel, University of Wisconsin
- 29 Statistical Assessment of Clinical Trials with Discordant Pairs of Observations—✦James Lee, Daiichi Sankyo Pharma Development; Dar Shong Hwang, B.R.S.I.; Chyi-Hung Hsu, Janssen R&D
- 30 Generalized Log Transformation in Radiographic Data Analyses—✦Jiacheng Yuan, Novartis; Didier Renard, Novartis; Heinz Schmidli, Novartis Pharma AG; Gregory Ligozio, Novartis; Peter Mesenbrink, Novartis; Luminita Pricop, Novartis; Micha Levi, Novartis; Shephard Mpofu, Novartis
- 31 Agreement on the Interpretations of Beta-Amyloid Images—✦Jonathan Mahnken, The University of Kansas Medical Center; Alvin Beltramo, The University of Kansas Medical Center
- 32 Extending Logistic Regression Likelihood Ratio Test Analysis to Detect Signals of Vaccine-Vaccine Interactions in Vaccine Safety Surveillance-✦Kijoeng Nam, CBER/FDA; Nicholas C. Henderson, University of Wisconsin - Madison; Patricia Rohan, CBER/FDA; Emily Jane Woo, CBER/FDA; Estelle Russek-Cohen, FDA
- Blinded Sample Size Recalculation for Survival Data—
 ♦ Kentaro Sakamaki, Yokohama City University
- 34 Bayesian Isotonic Regression Dose-Response-✦Wen Li, Accenture Accelerated R&D Services; Jeffrey A. Davidson, Accenture Accelerated R&D Services; Haoda Fu, Eli Lilly and Company
- 35 Bayesian-Commensurate Approach for Safety Assessment in Clinical Studies with Count Outcomes− ♦Wei-Chen Chen, FDA; Judy Li, FDA
- 36 Hierarchical Bayesian Models for Understanding the Pharmacokinetics and Pharmacodynamics of Lorenzo's Oil→Cynthia Basu, University of Minnesota; Mariam Ahmed, University of Minnesota; James C. Cloyd, University of Minnesota; Richard C. Brundage, University of Minnesota; Bradley P. Carlin, University of Minnesota
- 37 Construction of Tolerance Interval Based on Small Data Sets—✦Yuanyuan Duan, AbbVie; Lanju Zhang, AbbVie; Jorge Quiroz, AbbVie Pharmaceutical Research & Development

- 38 Modern Ideas of Better DMC Report—✦Yao Yao, Axio Research; David Kerr, Axio Research; Tingting Li, Axio Research; Kent Koprowicz, Axio Research
- 39 Application of a Class of Copula-Type Models in Early-Phase Dose Drug Combination Trials Using Conditional Escalation with Overdose Control—◆ Galen Cook-Wiens, Cedars Sinai Medical Center; Mourad Tighiouart, Cedars Sinai Medical Center; Andre Rogatko, Cedars Sinai Medical Center
- 40 A Simulation Study Using Inverse Probability Weighting to Adjust for Multiple Types of Bias in Observational Studies-◆Diqiong Xie, FDA
- 41 A Case Study on Practical Patient-Level Benefit-Risk Assessment in a Clinical Trial—✦Bo Fu, AbbVie; Shihua Wen, AbbVie
- 42 Shortcomings of the CONSORT 2010 Statement in the Reporting of Adaptive Trials—✦ Steven A. Julious, University of Sheffield; Munyaradzi Dimairo, University of Sheffield; Abigail Stevely, University of Sheffield; Susan Todd, University of Reading
- 43 Predicting Survival Probability in Clinical Trials Beyond Follow-Up Periods—✦Jerry Cheng, Rutgers University; John Kostis, Rutgers University; Javier Cabrera, Rutgers University
- 44 A Bayesian Meta-Analysis Method for Estimating Risk Difference of Rare Events—✦Qi Tang; Yuanyuan Tang, AbbVie; Yao Yu, AbbVie; Shihua Wen, AbbVie
- 45 Dose-Finding for Drug Combination in Early Cancer Phase I Trials Using Conditional Continual Reassessment Method—✦Quanlin Li; Mourad Tighiouart, Cedars Sinai Medical Center
- 46 Dose-Finding for Drug Combination in Early Cancer Phase I Trials in the Presence of a Baseline Binary Covariate Using Conditional Escalation with Overdose Control→ Sungjin Kim, Cedars Sinai Medical Center; Mourad Tighiouart, Cedars Sinai Medical Center
- 47 More Balanced Treatment Allocation When Randomization by Site—✦ Ruji Yao; Norman Ying Yao, Miller Institute for Basic Research in Science
- 48 Identification of Stably Expressed Genes from Arabidopsis RNA-Seq Data—◆Bin Zhuo; Yanming Di, Oregon State University; Sarah Emerson, Oregon State University
- 49 A Novel Method of Subgroup Identification by Using Virtual Twins and GUIDE (VG) for Development of Personalized Medicines—✦ Jia Jia; Qi Tang, AbbVie; Wangang Xie, AbbVie; Richard Rode, AbbVie
- 50 Statistical Analysis on Models Defined by Differential Equations—✦ Hongyuan Wang; David Allen, University of Kentucky
- 51 Retrospective Meta-Analyses for Phase I Studies—
 ◆ Sarah Zohar, INSERM UMR 1138; Anand Vidyashankar, George Mason University; Jie Xu, George Mason University
- 52 Data-Driven Prior Distributions for a Phase II COPD Dose-Finding Clinical Trial→Shuyen Ho, GSK; Steven

● Themed Session 🔳 Applied Session 🔶 Presenter 🛛 CC-Washington State Convention Center S-Sheraton Seattle 🛛 GH-Grand Hyatt TCC-The Conference Center

Novick, GlaxoSmithKline

373 CC-4B **Contributed Oral Poster Presentations: Business** and Economic Statistics Section—Contributed

Business and Economic Statistics Section

Chair(s): Lan Xue, Oregon State University

Business and Economic Statistics Section

- 53 Reasons for Misreporting Government Transfers: Evidence from Multiple Surveys and Programs— Pablo Celhay,
- A Capital Asset Pricing Model in the Presence of Market 54 Structural Breaks—♦ Su Yang, Mount Sinai High School; Haipeng Xing, SUNY Stony Brook
- Resampling Inhomogeneous Marked Point Processes-55 ♦ William Garner, Gilead Sciences; Dimitris Politis, UC San Diego
- On the Limit of Conditional Spearman's Rho Under the 56 Common Factor Model-+ Taehan Bae, University of Regina; Ian Iscoe, IBM
- Examining Diagnostics for Trading-Day Effects from 57 X13-ARIMA-SEATS-✦Osbert Pang, U.S. Census Bureau; Brian Monsell, U.S. Census Bureau
- The Citation Pattern for Business and Statistics Journals: 58 Changes in the 21st Century → Mary Whiteside, The University of Texas at Arlington; Mark Eakin, The University of Texas at Arlington; Sridhar Nerur, The University of Texas at Arlington
- Change in Trading Rules and Its Impact on the 59 Distributional Properties of Commodity Futures-◆Yoshinori Kawasaki, Institute of Statistical Mathematics; Yoshimitsu Aoki, Quick Corp.
- **Business Failure Prediction for Canadian Charitable** 60 Organizations Using Data Mining Methods-+Xu Wang, St. Francis Xavier University; Zhougin He, St. Francis Xavier University
- Approximate Bayesian Computation for Lorenz Curves 61 from Grouped Data-♦Kazuhiko Kakamu, Kobe University: Genva Kobavashi, Chiba University
- 62 Dependence Modeling via Voronoi-Based Cluster Analysis-+ Ricardo Couto, IBMEC; Luiz Duczmal, Universidade Federal de Minas Gerais; Denise Burgarelli, UFMG; Felipe ilvares da Silva, UFMG
- Multivariate Statistical Methods in Multi-Criteria 63 Decision-Making-+Fassil Nebebe, Concordia University; Tak Kwan Mak, Concordia University
- Bayesian Nonparametrics with Moment Conditions-64 ◆ Reza Solgi, Harvard University; Luke Bornn, Harvard University; Neil Shephard, Harvard University
- An Investigation of the Day-of-the-Week Effect on the 65 Volatility of Returns of Individual S&P 500 Sectors-♦V.A. Samaranayake, Missouri University of Science and Technology; Juan Liu, Missouri University of Science and Technology

66 Causal Inference in Large-Scale Observational Studies: A Case Study of eBay Mobile App Releases-+Vadim von Brzeski, UC Santa Cruz/eBay Research Labs; Matt Taddy, The University of Chicago; David Draper, UC Santa Cruz/ eBay Research Labs

374

CC-4B **Contributed Oral Poster Presentations: Section** on Medical Devices and Diagnostics-Contributed

Section on Medical Devices and Diagnostics

Chair(s): Lan Xue, Oregon State University

Section on Medical Devices and Diagnostics

- 67 Correction of Verification Bias by Application of Homogeneous Log-Linear Models for a Single Binary-Scale Diagnostic Test-+ Haresh Rochani, Georgia Southern University; Robert Vogel, Georgia Southern University; Hani Samawi, Georgia Southern University; JingJing Yin, Georgia Southern University
- 68 Reference Databases for Ophthalmic Optical Coherence Tomography Devices-+ Arkendra De, FDA/CDRH
- Modeling Brain Desynchronization by EEG Sensor 69 Variance in Epileptic Patients— Craig Krebsbach, University of Rhode Island; Gavino Puggioni, University of Rhode Island
- A Nonparametric Test for Comparing ROC Curves from 70 a Paired Design-+Marla Carmen Pardo, Complutense University of Madrid; Alba Marla Franco-Pereira, Complutense University of Madrid

375

Contributed Oral Poster Presentations: Section on Statistics in Imaging-Contributed Section on Statistics in Imaging

Chair(s): Lan Xue, Oregon State University

Section on Statistics in Imaging

- 71 Clustering High-Dimensional Manifold Data in Symmetric Spaces—◆Chao Huang, The University of North Carolina at Chapel Hill; Hongtu Zhu, The University of North Carolina at Chapel Hill
- Random Graph Mixture Model for Estimating the 72 Shared Latent Structure in Groups of Brain Networks-◆ Christopher Bryant, The University of North Carolina at Chapel Hill; Hongtu Zhu, The University of North Carolina at Chapel Hill; Joseph Ibrahim, The University of North Carolina
- **ROIs Analysis: Comparison of the Activation Pattern** 73 Differences Between Two Occasions by Using Feature Extraction—♦ Jinae Lee, Yonsei University; Cheolwoo Park, University of Georgia; Kara A. Dyckman, University of Georgia; Nicole A. Lazar, University of Georgia; Benjamin P. Austin, University of Wisconsin; Qingyang Li, Child Mind Institute; Jennifer E. McDowell, University of Georgia; Hyungwook Park, Ulsan National

CC-4B

Institute of Science and Technology

- Induced Correlation Resulting from Respiration and 74 Motion Correction Processing Operations in fMRI-◆ Emily Paulson, Marquette University; Daniel Rowe, Marquette University
- Global Intensity Normalization Induces Correlation in 75 fMRI-♦Kevin Liu, Marquette University; Daniel Rowe, Marquette University
- Scalar-to-Image Linear Mixed Effects Models for 76 Longitudinal Image Data-+ Baiguo An, The University of North Carolina at Chapel Hill
- Spatio-Temporal Gaussian Process Models for 77 Neuroimaging Data—✦Jung Won Hyun, St. Jude Children's Research Hospital; Yimei Li, St. Jude Children's Research Hospital; Chao Huang, The University of North Carolina at Chapel Hill; Hongtu Zhu, The University of North Carolina at Chapel Hill

376

CC-4B

Contributed Oral Poster Presentations: Transportation Statistics Interest Group– Contributed

Transportation Statistics Interest Group

Chair(s): Lan Xue, Oregon State University

Transportation Statistics Interest Group

78 Applying Structural Equation Modeling to Public Transit Supply and Demand—+John Handley, Xerox Corporation

377

CC-4B **SPEED:** Health Policy and Mental Health Statistics, Part 2—Contributed

Mental Health Statistics Section, Health Policy Statistics Section

Chair(s): Abhijit Dasgupta, ARAASTAT

Health Policy Statistics Section

- 1 Developing Reliability-Adjusted Rates to Profile the Quality of Home- and Community-Based Services Delivered to Medicaid Beneficiaries Using an Empirical Bayes Framework— Sheng Wang, Mathematica Policy Research
- 2 An Interrupted Time Series Analysis of the Mental Health Parity and Addiction Equity Act's Impact on Utilization and Expenditures Among Behavioral Health Care 'Carve-In' Enrollees-+Jessica Harwood; Susan L. Ettner, UCLA
- The Impact of Modeling Strategy and Informative 3 Censoring on Estimated Readmission Risk-+Brittney Bailey, The Ohio State University; Abigail Shoben, The Ohio State University; Randi Foraker, The Ohio State University

Mental Health Statistics Section

4 Signal Drift and Calibration for Magnetic Resonance Spectroscopy-+Laura Mariano, Draper Laboratory; Ben Rowland, Brigham and Women's Hospital; John Irvine, The Charles Stark Draper Laboratory; Alexander Lin, Brigham and Women's Hospital

Health Policy Statistics Section

- 5 Comprehensive Risk Prediction Using Interactive Graph-Guided Fussed Lasso Penalty-+Zhaonan Sun, IBM T.J. Watson Research Center; Fei Wang, University of Connecticut; Jianying Hu, IBM T.J. Watson Research Center
- 6 Evaluating Missing Data Methods for Health Disparities Study Using HCUP State Inpatient Databases—♦Wei Zhang, The George Washington University; Andrew Gelman, Columbia University; Stephen Lyman, Hospital for Special Surgery; Yan Ma, The George Washington University
- 7 A Localized Prediction Algorithm for Personalized Trauma Care-◆Sara Moore; Alan Hubbard, UC Berkeley; Mitchell J. Cohen, UC San Francisco
- 8 A Comparison of Longitudinal Data Analysis Methods to Evaluate the Impact of HIV Legislation—♦ Simone Gray, CDC; Patricia Sweeney, CDC; David Purcell, CDC; Jenny Sewell, CDC; Aruna Surendera Babu, CDC; Brett Tarver, CDC; Joseph Prejean, CDC; Jonathan Mermin, CDC
- 9 Quantifying Telemedicine Intensive Care in the Veterans Health Administration (VHA)-◆Amy O'Shea, Department of Veterans Affairs; Lynelle Johnson, VA Healthcare System of Ohio; Mary Vaughan Sarrazin, CADRE, Iowa City VA Health Care System; Peter Cram, University Health Network and Mount Sinai Hospital/ University of Toronto; Heather Schacht Reisinger, CADRE, Iowa City VA Health Care System

Mental Health Statistics Section

10 Comparisons of Survival Analysis Methods for Doubly Truncated Data-+Lior Rennert, University of Pennsylvania; Sharon X. Xie, University of Pennsylvania

Health Policy Statistics Section

11 Combining Item Response Theory with Multiple Imputation to†Crosswalk Between Health Assessment Questionnaire-Chenyang Gu; Roee Gutman, Brown University; Vincent Mor, Brown University

Mental Health Statistics Section

Estimating Causal Effects of Treatment in RCTs with 12 University of Washington; Xiao-Hua Zhou, University of Washington

Health Policy Statistics Section

- 13 Multiple Decision Allocation Strategies in Kidney Paired Donation Program—♦Wen Wang, University of Michigan; Mathieu Bray, University of Michigan; Peter X.K. Song, University of Michigan; Alan Leichtman, University of Michigan; Michael Rees, University of Toledo Medical Center; Valerie Ashby, University of Michigan; Richard Eikstadt, University of Michigan; Audrey Goulding, University of Michigan; John D. Kalbfleisch, University of Michigan
- 14 Teen Pregnancy and STI Prevention Research: Lessons

Learned in Hawaii-+ Tamara Tom, University of Hawaii **Mental Health Statistics Section**

- An Analysis of Factors Associated with Depression in 15 Adults Based on Data from the Behavioral Risk Factor Surveillance System (BRFSS) Survey—◆Charlotte Mann, Iowa State University; Ulrike Genschel, Iowa State University; Heike Hofmann, Iowa State University
- Understanding Activity Patterns via Functional Data 16 Approach and Quantifying Similarities Across Species-◆ Haochang Shou, University of Pennsylvania; Vadim Zipunnikov, Johns Hopkins Bloomberg School of Public Health; Lihong Cui, National Institute of Mental Health; Kathleen Merikangas, National Institute of Mental Health; Sonja Greven, LMU; Ciprian Crainiceanu, The Johns Hopkins University

Health Policy Statistics Section

- 17 Predicting Low Accrual in Cooperative Group Oncology Trials—◆Caroline Bennette, University of Washington; Scott D. Ramsey, Fred Hutchinson Cancer Research Center; Cara L. McDermott, University of Washington; Josh J. Carlson, University of Washington; Anirban Basu, University of Washington; David L. Veenstra, University of Washington
- State-Level Estimates from the NHIS Restricted Data: 18 Analyses to Support States' Implementation and Evaluation of the ACA-+Joanna Turner, University of Minnesota, SHADAC; Heather Mattson Dahlen, University of Minnesota, SHADAC

Mental Health Statistics Section

19 Know Your Control Group: Comparison of Military and Civilian Controls in the Study of Traumatic Brain Injury-◆ John Irvine, The Charles Stark Draper Laboratory; Laura Mariano, Draper Laboratory; Ben Rowland, Brigham and Women's Hospital; Kristin Heaton, U.S. Army Institute of Environmental Medicine; Alexander Lin, Brigham and Women's Hospital

Contributed Poster Presentations 11:35 a.m.—12:20 p.m.

378

CC-4B SPEED: Methods in Machine and Data Mining, Part 2—Contributed

Section for Statistical Programmers and Analysts, Section on Statistical Learning and Data Mining

Chair(s): Haim Bar, University of Connecticut

Section on Statistical Learning and Data Mining

1 Innovated Interaction Screening for High-Dimensional Nonlinear Classification- Yinfei Kong; Yingying Fan, University of Southern California; Daoji Li, University of Southern California; Zemin Zheng, University of

Southern California

2 Functional Template Learning for Type Ia Supernova-◆ Shiyuan He, Texas A&M University; Jianhua Huang, Texas A&M University; Lifan Wang, Texas A&M University

Section for Statistical Programmers and Analysts

3 Sparse Generalized PCA for Selectable High-Dimensional University; M. Ross Kunz, Idaho National Laboratory

Section on Statistical Learning and Data Mining

- 4 Understanding Signed Networks Using Balance Theory-◆ Derek Feng,
- Mining of Differential Correlation—♦ Kelly Nicole 5 Bodwin, The University of North Carolina at Chapel Hill; Andrew Nobel, The University of North Carolina at Chapel Hill; Kai Zhang, The University of North Carolina at Chapel Hill
- 6 A Significance Test for Graph-Constrained Estimation-◆ Sen Zhao, University of Washington; Ali Shojaie, University of Washington

Biometrics Section

7 Analysis of Contour Data Using Shape Analysis Methods-◆ Marepalli Rao, University of Cincinnati; Oin Wang, University of Cincinnati; Subramanyam Kasala, The University of North Carolina

Section on Statistical Learning and Data Mining

- 8 Nielsen: William Waldron, Nielsen
- A Computationally Enhanced Fuzzy Clustering Method 9 for Big Biomedical Data-✦Chanpaul Jin Wang, University of Massachusetts Medical School; Hua Fang, University of Massachusetts Medical School; Honggang Wang, University of Massachusetts Dartmouth
- Mediation-Based Integrative Genomic Analysis-+ Sheila 10 Gaynor, Harvard University; Xihong Lin, Harvard School of Public Health
- Robust Adaptive Group WLAD-LASSO-♦Nedret Billor, 11 Auburn University; Kristin Lilly, Auburn University

Social Statistics Section

12 A Compromise Between the Reduction of Collinearity Problems and Bias of Estimation in Ridge Regression: With the Perspective of Loss Function-+Xiyuan Liu, The George Washington University

Section on Statistical Learning and Data Mining

- 13 Cohesive Regression Over Networks-+ Tianxi Li, University of Michigan; Elizaveta Levina, University of Michigan; Ji Zhu, University of Michigan
- Multisample Equal-Covariance Function Testing-+Jia 14 Guo, National University of Singapore; Jin-Ting Zhang, National University of Singapore
- Identification of Outliers for Periodic Multivariate 15 Functional Data-+Pallavi Sawant, Kansas State University
- Binormal ROC and Precision-Recall Classification with 16

Nonparametric Functions-+Yingzi Xu, North Carolina State University; Howard Bondell, North Carolina State University

Consistent Estimation of Dynamic and Multi-Layer 17 Networks-+Qiuyi Han, Harvard University; Edo Airoldi, Harvard University; Kevin Xu, Technicolor

Section on Statistics in Epidemiology

- Multiple Imputation in the Presence of High-Dimensional 18 Data— Domonique Watson Hodge, Emory University; Qi Long, Emory University
- 19 Data-Adaptive Shrinkage to Non-Null Target: Applications in Environmental Epidemiology-+Yin-Hsiu Chen, University of Michigan

Section on Statistical Learning and Data Mining

The Continuous Configuration Model and Community 20 Detection for Weighted Networks-+John Palowitch, The University of North Carolina at Chapel Hill; Shankar Bhamidi, The University of North Carolina: Andrew Nobel, The University of North Carolina at Chapel Hill

Speaker with Lunch 12:30 p.m.—1:50 p.m.

379

CC-303

Economic Outlook Luncheon (Added fee \$\$\$)—Speaker with Lunch

Business and Economic Statistics Section Organizer(s): Robert A. Cage, Bureau of Labor Statistics

TL09 Big Data and the Social Sciences-+ Seth Stephens-Davidowitz, The New York Times/Social Science **Research Council**

Roundtables with Lunch 12:30 p.m.—1:50 p.m.

CC-Ballroom 6E 380 **Biopharmaceutical Section P.M. Roundtable** Discussion (Added fee \$\$\$) **Biopharmaceutical Section**

Organizer(s): Olga Marchenko, Quintiles

TL10 Challenges and Opportunities in Early Oncology Trials—◆ Rong Liu, Bayer HealthCare **TL11** Logistics and Implementation of Adaptive Design Trials—◆ Eva Miller, InVentiv Health Clinical

381

382

CC-Ballroom 6E Government Statistics Section P.M. Roundtable Discussion (Added fee \$\$\$)

Government Statistics Section

Organizer(s): Morgan Earp, Bureau of Labor Statistics Writing for Publication— Ingegerd Jansson, **TL12** Statistics Sweden

CC-Ballroom 6E

Health Policy Statistics Section P.M. Roundtable Discussion (Added fee \$\$\$)

Health Policy Statistics Section

Organizer(s): Frank Yoon, Mathematica Policy Research Developing a Research Institute of Health Care **TL13** Delivery Science—✦ Madhuchhanda Mazumdar, Icahn School of Medicine at Mount Sinai

383

CC-Ballroom 6E

Mental Health Statistics Section P.M.

Roundtable Discussion (Added fee \$\$\$)

Mental Health Statistics Section

Organizer(s): Zhehui Luo, Michigan State University Closing the Research Practice Gap in Personalized **TL14** Medicine-+ Eric Laber, North Carolina State University

384

CC-Ballroom 6E

CC- Ballroom 6E

Quality and Productivity Section P.M. Roundtable Discussion (Added fee \$\$\$)

Quality and Productivity Section

Organizer(s): John Louis Szarka,

Considerations, Challenges, and Opportunities in the **TL15** Use of Outsourced Statisticians for CMC Statistical Support— Benjamin Ahlstrom, Amgen

385

Section on Bayesian Statistical Science P.M. Roundtable Discussion (Added fee \$\$\$) Section on Bayesian Statistical Science

Organizer(s): David B. Dahl, Brigham Young University **TL16** Bayes and Big Data—♦ Steven Scott, Google

● Themed Session ■ Applied Session ◆ Presenter CC-Washington State Convention Center S-Sheraton Seattle GH-Grand Hyatt TCC-The Conference Center

386	CC- Ballroom 6E	391	CC- Ballroom 6E	
	n Risk Analysis P.M. Roundtable	Health Policy Statistics Section P.M. Roundtable		
	on (Added fee \$\$\$) Risk Analysis		on (Added fee \$\$\$) cy Statistics Section	
	Michael Pennell, The Ohio State University		Frank Yoon, Mathematica Policy Research	
TL17	What Can Be the Extent of Contributions of Statistical	WL12	The Future of Public Use Data—◆ John Czajka,	
	Sciences to Cyber-Risk and CLOUD Computing Domain in a Security- and Privacy-Conscious World?—		Mathematica Policy ResearchInvited Sessions 2:00 p.m.—3:50 p.m.	
	✦ Mehmet Sahinoglu, Auburn University		L L	
		392	CC-615	
387	CC- Ballroom 6E		age of Nonparametric Credible Sets—	
	n Statistical Computing P.M.	Invited		
	ole Discussion (Added fee \$\$\$) Statistical Computing	IMS		
	Wendy Martinez, Bureau of Labor Statistics		: Subhashis Ghoshal, North Carolina State University r Pruenster, University of Torino	
TL18	How Many Simulations Do We Need to Run?—	Chan(s). Igor	rruchster, University of Tohnio	
		2:05 p.m.	Bayesian Inference for Quantile Estimation— Catia Scricciolo, Bocconi University; Judith Rousseau,	
388	CC- Ballroom 6E		UniversitÈ Paris-Dauphine/CREST	
Section o	n Statistical Consulting P.M.	2:30 p.m.	Semiparametric Estimation of the Weights and the	
	ble Discussion (Added fee \$\$\$)		Number of Components in a Finite Nonparametric	
	Statistical Consulting		Mixture— 4 Judith Rousseau, UniversitÈ Paris- Dauphine/CREST; Elisabeth Gassiat, UniversitÈ	
Company Lte	Isabella R. Ghement, Ghement Statistical Consulting		Paris Sud; Elodie Vernet, UniversitÈ Paris Sud	
TL19	Managing Analytic Projects: What Works and What	2:55 p.m.	Coverage of Uniform Credible Regions for	
	Doesn't—✦ Chuck Kincaid, Experis Business Analytics		Regression Function and Derivatives—Willliam Weimin Yoo, North Carolina State University;	
			◆ Subhashis Ghoshal, North Carolina State	
389	CC- Ballroom 6E		University	
Section o	n Statistical Education P.M.	3:20 p.m.	Coverage of Credible Sets Based on Gaussian Process Priors—✦Aad van der Vaart, Leiden University	
	ole Discussion (Added fee \$\$\$)	3:45 p.m.	Floor Discussion	
	Statistical Education	5.45 p.m.	11001 Discussion	
Organizer(s): TL20	Patricia Humphrey, Georgia Southern University Innovative Ways for Teaching Large Statistics	202		
	Courses—♦ Stacey Hancock, UC Irvine	393	CC- Ballroom 6E	
			lion Lecture III: Recent Developments ne Learning for Personalized	
390	CC- Ballroom 6E		e—Invited	
	n Teaching of Statistics in the Health P.M. Roundtable Discussion (Added		International Statistical Society, Biometrics Sec- ational Indian Statistical Association	
fee \$\$\$)		Organizer(s):	Igor Pruenster, University of Torino	
	Feaching of Statistics in the Health Sciences	Chair(s): Mo	ulinath Banerjee, University of Michigan	
Organizer(s): TL21	Amy Nowacki, Cleveland Clinic Statistical Training for Residents, Fellows, and Staff:			
	How, What, and How Often?—♦ William Brady,	2:05 p.m.	Medallion Lecture: Recent Developments in Machine Learning for Personalized Medicine— + Michael	
	Roswell Park Cancer Institute		Kosorok, The University of North Carolina at Chapel Hill	
		3:35 p.m.	Floor Discussion	

Tuesday

● Themed Session ■ Applied Session ◆ Presenter CC-Washington State Convention Center S-Sheraton Seattle GH-Grand Hyatt TCC-The Conference Center

of Practic Advances Section for Organizer(s):	CC-201 nging Joint Models in the Toolbox cing Statisticians: Recent Software S—Invited Statistical Programmers and Analysts Dimitris Rizopoulos, Erasmus Medical Center ine Howing-Duistermaat, Leiden University Medical	396 ■ ● A Estima —Invit JABES-Jo Statistics Statistics Associati
2:05 p.m.	Fitting Joint Models in R Using Packages JM and JMbayes—✦Dimitris Rizopoulos, Erasmus Medical Center	Organizer Chair(s): I 2:05 p.m.
2:35 p.m.	The stjm Package in Stata: Joint Modeling of Longitudinal and Survival Data— ♦ Michael Crowther, University of Leicester	
3:05 p.m.	JMFit: A SAS Macro for Joint Models of Longitudinal and Survival Data— ♦ Mark Ernest Boye, Eli Lilly and Company	2:30 p.m.
3:35 p.m.	Disc: Paul S. Albert, Eunice Kennedy Shriver National Institute of Child Health and Human Development	2:55 p.m.
3:45 p.m.	Floor Discussion	

395

Bayesian Decision Analysis: Making the **Best Decisions—Invited**

Section on Bayesian Statistical Science, International Society for Bayesian Analysis (ISBA)

Organizer(s): Abel Rodriguez, UC Santa Cruz Chair(s): Emily Fox, University of Washington

2:05 p.m.	Making Robust Decisions with Approximate Models in Complex Data Domains— + Chris Holmes, University of Oxford
2:30 p.m.	Decision-Focused Inference on Nertworked Probabilistic Systems— Jim Smith, University of Warwick
2:55 p.m.	A Framework for Strategic Financial Risk Management— Jesus Rios, IBM Research
3:20 p.m.	Dynamics, Sparsity, and Optimization in High- Dimensional Portfolio Decisions— Mike West , Duke University; Kaoru Irie, Duke University

Floor Discussion 3:45 p.m.

CC-4C2dvances in Space-Time Covariance tion and Serially Dependent Extremes ed

urnal of Agricultural, Biological, and Environmental , Korean International Statistical Society, Section on and the Environment, International Indian Statistical on

(s): Dipankar Bandyopadhyay, University of Minnesota Dipankar Bandyopadhyay, University of Minnesota

- Low-Rank Spatially Varying Cross-Covariance Estimation — Aajarshi Guhaniyogi, UC Santa Cruz; Andrew O. Finley, Michigan State University; Sudipto Banerjee, UCLA; Rich Kobe, Michigan State University A Hierarchical Model for Serially Dependent Extremes: A Study of Heat Waves in the Western U.S.— + Brian J. Reich, North Carolina State University; Benjamin Shaby, Penn State; Dan Cooley, Colorado State University Nonparametric Estimation of Spatial and Space-Time
 - Covariance Function— + Bo Li, University of Illinois at Urbana-Champaign; InKyung Choi, United Nations; Xiang Wang, Purdue University

Disc: Sudipto Banerjee, UCLA 3:20 p.m.

3:45 p.m. Floor Discussion

397

CC-204

CC - 214

Health Surveillance via Social Media -Invited

Section on Statistics in Defense and National Security, Government Statistics Section, Biometrics Section, Statistics Without Borders, Scientific and Public Affairs Advisory Committee

Organizer(s): Jeffrey L. Solka, NSWCDD

Chair(s): Avory Bryant, Naval Surface Warfare Center

Quantified Temporal and Geographic Mental Health 2:05 p.m. Signals from Social Media—◆Glen Coppersmith, The Johns Hopkins University Digital Surveillance of Foodborne Illnesses and 2:30 p.m. Hospital; Sheryl Kluberg, Boston Children's Hospital; Jared Hawkins, Harvard Medical School; John S. Brownstein, Boston Children's Hospital Biosurveillance Using Twitter Data-+David 2:55 p.m. Marchette, Naval Surface Warfare Center Disc: Jeffrey L. Solka, NSWCDD 3:20 p.m. 3:45 p.m. Floor Discussion

CC-4C3

● Themed Session 🔳 Applied Session 🔶 Presenter 🛛 CC-Washington State Convention Center S-Sheraton Seattle 🛛 GH-Grand Hyatt TCC-The Conference Center

400

398

CC-2B • Current Issues in Assessing Performance of Medical Facilities—Invited

Health Policy Statistics Section, Scientific and Public Affairs **Advisory Committee**

Organizer(s): Susan S. Ellenberg, University of Pennsylvania Chair(s): Susan S. Ellenberg, University of Pennsylvania

- The COPSS Report on the CMS Model for 2:05 p.m. Comparing Hospitals-+Steven Fienberg, Carnegie Mellon University
- Statistical Considerations in Assessing Hospital 2:30 p.m. Performance + Sharon-Lise Normand, Harvard Medical School: Ann Lovett, Harvard Medical School; Robert Wolf, Harvard Medical School; Treacy Silbaugh, Harvard Medical School; Katya Zelevinsky, Harvard Medical School; Matthew Cioffi, Harvard Medical School; Caroline Wood, Harvard Medical School
- Hospital Mortality Rate Estimation for Public 2:55 p.m. Veronika Rockova, University of Pennsylvania; Ville Satoppa, University of Pennsylvania; Paul Rosenbaum, University of Pennsylvania; Jeffrey Silber, University of Pennsylvania; Nabanita Mukherjee, Novartis Healthcare Pvt. Ltd.
- Models and Methods for Profiling Medical 3:20 p.m. Providers-+John D. Kalbfleisch, University of Michigan; Kevin He, University of Michigan; Yanming Li, University of Michigan
- 3:45 p.m. Floor Discussion

399

Evaluation of Strategies to Assess Cardiovascular Risk in Patients with Type 2 Diabetes—Invited

ENAR, Health Policy Statistics Section

Organizer(s): Qi Jiang, Amgen Chair(s): Qi Jiang, Amgen

- Assessing CV Risk in T2DM Products: Regulatory 2:05 p.m. Experiences and Examples at CDER/FDA-◆Janelle K. Charles, FDA
- Are There Alternative Strategies to the Current 2:25 p.m. Practice of Large Cardiovascular Outcome Trials for Assessing CV Risk of Products for Type 2 Diabetes?—◆Christy Chuang-Stein, Pfizer Inc.
- Disc: Estelle Russek-Cohen, FDA 2:45 p.m.
- Disc: Matilde Sanchez-Kam, Arena Pharmaceuticals 3:05 p.m.
- Disc: Frank Rockhold, GSK 3:25 p.m.
- Floor Discussion 3:45 p.m.

Prior-Less Distributional/Posterior Statistical Inference: Methods and Applications—Invited **General Methodology**

Organizer(s): Xiao-Li Meng, Harvard University Chair(s): Regina Y. Liu, Rutgers University

2:05 p.m. Prior-Less Posterior Inference with Double Empirical Bayes—◆Ryan Martin, University of Illinois at Chicago 2:30 p.m. Generalized Fiducial Inference for Covariance Estimation-+Jan Hannig, The University of North Carolina at Chapel Hill; Wei Jenny Shi, The University of North Carolina at Chapel Hill; Thomas C.M. Lee, UC Davis; Randy C.S. Lai, UC Davis 2:55 p.m. Fusion Learning by Individual-to-Clique (FLIC): Efficient Approach to Enhancing Individual Inference Through Adaptive Combination of Confidence Distributions— Minge Xie, Rutgers University; Regina Y. Liu, Rutgers University; Jieli Shen, Rutgers University 3:20 p.m. Uncertainty Quantification for Massive Data Problems with Application to Solar Physics ✦Thomas C.M. Lee, UC Davis; Jan Hannig, The University of North Carolina at Chapel Hill; Randy C.S. Lai, UC Davis Floor Discussion 3:45 p.m.

401

Causality—Invited Section on Statistics in Epidemiology, Biometrics Section

Organizer(s): Tyler VanderWeele, Harvard University Chair(s): Thomas S. Richardson, University of Washington

Causal Inference and Sensitivity Analysis with 2:05 p.m. Interference-+M. Elizabeth Halloran, ASA 2:30 p.m. Structural Nested Models and G-Estimation: The Partially Realized Promise-+Stijn Vansteelandt, Ghent University; Marshall Joffe, University of Pennsylvania 2:55 p.m. Epidemiology Meets Quantum: Statistics, Causality, and Bell's Theorem-+Richard David Gill, Leiden University Disc: James M. Robins, Harvard University 3:20 p.m. 3:40 p.m. Floor Discussion

CC-609

Seattle, Washington 173

CC-608

The ASA now offers two levels of accreditation: Accredited Professional Statistician (PStat®) and Graduate Statistician (GStat).



Why Should You Go gstat or pstat®?

"Most of my work as a **practicing statistician** over the last 25 years has dealt with highly sensitive and confidential data. The **pstot**[®] accreditation now puts an official stamp that indicates solid ethical conduct was followed on the many mathematical and statistical models we have developed. "

---Nina Kajiji PStat[®], Phd, MS, MBA, Adjunct Professor, University of Rhode Island and Principal of The NKD Group, Inc.





As a **graduate student** who is about to launch his career in statistics, ASA accreditation is a great way for me to stand out from pools of applicants. The **gstot** allows me to start the accreditation process early. It's a great way for students and early career statisticians to demonstrate their dedication to the statistics community.

> ---Forrest Williamson GStat, PhD Candidate, Department of Statistical Science at Baylor University

www.amstat.org/accreditation

● Themed Session 🔳 Applied Session 🔶 Presenter 🛛 CC-Washington State Convention Center S-Sheraton Seattle GH-Grand Hyatt TCC-The Conference Center

404

402 CC-2A Adherence in Clinical Research—Invited

Mental Health Statistics Section, Health Policy Statistics Section, Biometrics Section

Organizer(s): Douglas Gunzler, Case Western Reserve University Chair(s): Nathan Morris, Case Western Reserve University

- Predictors of Clinical Appointment Attendance 2:05 p.m. for Individuals with Serious Mental Illness and Diabetes—◆Douglas Gunzler, Case Western **Reserve University**
- From LATE to ATE—+Zhehui Luo, Michigan 2:30 p.m. State University
- Improved Methods to Assess the Impact of 2:55 p.m. Nonadherence to Medications—
 Majnu John, North Shore LIJ Health System; Todd Lencz, North Shore LIJ Health System; Janina Ferbinteanu, SUNY Downstate Medical Center; Juan Gallego, North Shore LIJ Health System; Delbert Robinson, North Shore LIJ Health System
- 3:20 p.m. Statistical Inference for the Mean Outcome Under a Possibly Non-Unique Optimal Treatment Strategy-◆Alexander R. Luedtke, UC Berkeley; Mark Johannes van der Laan, UC Berkelev
- Floor Discussion 3:45 p.m.

Invited Panels 2:00 p.m.—3:50 p.m.



CC-3B Career Insights from Women in Leadership— Invited

Committee on Women in Statistics, Government Statistics Section, Joint Committee on Women in the Mathematical Sciences, Caucus for Women in Statistics, Statistics Without Borders, Section on Statistical Consulting, Scientific and Public Affairs **Advisory Committee**

Organizer(s): Satkartar Kinney, NISS; Huixia Judy Wang, The George Washington University; Dalene Stangl, Duke University

Chair(s): Stacy Rachelle Lindborg, Biogen Idec

Panelists: ♦ Nancy Geller, NIH/NHLBI

- ✦Alicia Carriquirry, Iowa State University
- ◆Jing Shyr, IBM
- ♦ Nell Sedransk, NISS

Floor Discussion 3:35 p.m.

CC-206

• Statistics Education Through Online Education—Invited

Section on Teaching of Statistics in the Health Sciences, Section on Statistical Education

Organizer(s): Ananda Jayawardhana, Pittsburg State University Chair(s): Patricia Humphrey, Georgia Southern University

- Panelists: ◆ John McGready, Johns Hopkins Bloomberg School of Public Health
 - ◆James L. Rosenberger, Penn State
 - ◆ Simon Sheather, Texas A&M University
 - ◆ Camille Fairbourn, Utah State University
- 3:35 p.m. Floor Discussion

405

TCC-204

Tuesday

From Consulting to Collaboration to Leadership: Increasing the Impact of Statistical Practice (W. J. Dixon Award Winners)—Invited Section on Statistical Consulting, Statistics Without Borders, **Committee on Applied Statisticians**

Organizer(s): Kim Love-Myers, University of Georgia

- Chair(s): Eric A. Vance, LISA, Virginia Tech
- Panelists: ◆ Doug Zahn, Zahn & Associates
 - ✦Dallas Johnson, Kansas State University
 - Michael Kutner, Emory University
 - Ronald Snee, Snee Associates LLC
 - ✦ Frank Harrell, Vanderbilt University
- Floor Discussion 3:35 p.m.

Topic-Contributed Sessions 2:00 p.m.—3:50 p.m.

406

CC-607 Moving Beyond Fixed Biomarker Trial **Designs**—Topic-Contributed

Section on Medical Devices and Diagnostics

Organizer(s): Nusrat Rabbee, UC Berkeley Chair(s): Nusrat Rabbee, UC Berkeley

2:05 p.m. Adaptive Enrichment Designs with Population Selection Based on an Ordinal Biomarker- Michael Rosenblum, Johns Hopkins Bloomberg School of Public Health; Yu Du, The Johns Hopkins University; Aaron Fisher, The Johns Hopkins University; Tianchen Qian,

2:25 p.m.	Auto-Adaptive Alpha Allocation: A Strategy to Mitigate Risk on Study Assumptions—♦Yue Shentu, Merck; Cong Chen, Merck Research Laboratories; Lei Pang, Merck	3:2
2:45 p.m.	The Application of Group Sequential Stopping Boundaries to Evaluate the Effect of an Experimental Agent Across a Range of Marker Expression— + Eric Holmgren, Oncomed	4(
3:05 p.m.	Designing a Confirmatory Trial with a Continuous Biomarker Endpoint and an Undetermined Threshold Tested at Both the Interim and Final— ✦Adarsh Joshi, Gilead Sciences; Jenny Zhang, Gilead Sciences; Nusrat Rabbee, UC Berkeley; Liang Fang, Gilead Sciences	E Se Or Ch
3:25 p.m.	The Statistical Issues and Challenges for Follow-On Companion Diagnostic Devices— +Meijuan Li , FDA	2:0
3:45 p.m.	Floor Discussion	2:2
407 Biometri	CC-620 cs Section Student Paper Award Session	2:4
	-Contributed	3:0
Biometrics S	Section	
0 ()	Rebecca Hubbard, University of Pennsylvania	
Chair(s): Micl	hael J. Daniels, The University of Texas at Austin	
2:05 p.m.	PLEMT: A Novel Pseudolikelihood-Based EM Test for Homogeneity in Generalized Exponential Tilt Mixture Models— Chuan Hong, The University of Texas School of Public Health; Yong Chen,	3:2

- The University of Texas School of Public Health; Yang Ning, Princeton University; Shuang Wang, Columbia University Mailman School of Public Health; Hao Wu, Emory University; Raymond Carroll, Texas A&M University
- Tensor Generalized Estimating Equations for 2:25 p.m. Longitudinal Imaging Analysis—**×Xiang Zhang**; Lexin Li, UC Berkeley; Hua Zhou, North Carolina State University; Dinggang Shen, The University of North Carolina at Chapel Hill
- Generalized Linear Models for Longitudinal Data 2:45 p.m. with Biased Sampling Designs: A Sequential Offsetted Regressions Approach— Lee McDaniel, Louisiana State University Health Sciences Center; Jonathan Schildcrout, Vanderbilt University; Enrique F. Schisterman, NIH; Paul J. Rathouz, University of Wisconsin - Madison
- 3:05 p.m. Comparing Treatment Policies with Assistance from the Structural Nested Mean Model-Xi Lu, University of Michigan; Kevin Lynch, University of Pennsylvania; David Oslin, University of Pennsylvania; Susan A. Murphy, University of Michigan

3:25 p.m.	Regression Analysis of Bivariate Failure Time Data-
	◆Shanshan Zhao, NIEHS; Ross Prentice, Fred
	Hutchinson Cancer Research Center

5 p.m. Floor Discussion

38

CC-205

Innovations and New Frontiers in Statistics ducation—Topic-Contributed

ction on Statistical Education, Government Statistics Section

ganizer(s): Davit Khachatryan, Babson College nair(s): Ani Eloyan, The Johns Hopkins University

5 p.m. Revamping the Undergraduate Curriculum in Light of the ASA Guidelines-+Kari Lock Morgan, Penn State 5 p.m. Messy Data: Teaching Students Early on About the Realities of Data-+Ann Cannon, Cornell College Incorporating Statistical Consulting Case Studies 5 p.m. in Introductory Time Series Courses-+Davit Khachatryan, Babson College A Study of Peer-Review Grading Within Graduate 5 p.m. The Johns Hopkins University; Zhenke Wu, The Johns Hopkins University; Jeffrey T. Leek, Johns Hopkins Bloomberg School of Public Health; Hongkai Ji, Johns Hopkins Bloomberg School of Public Health

Floor Discussion 5 p.m.

409

CC-310

Evaluating Alternative Imputation Methods for Economic Census Products: The Cook-Off—Topic-Contributed

Survey Research Methods Section, Government Statistics Section

Organizer(s): Katherine Jenny Thompson, U.S. Census Bureau Chair(s): Demetra Lytras, U.S. Census Bureau

- 2:05 p.m. Exploratory Data Analysis of Economic Census Products: Methods and Results-+Yukiko Ellis, U.S. Census Bureau; Katherine Jenny Thompson, U.S. **Census Bureau** 2:25 p.m. Implementation of Ratio Imputation and Sequential Regression Multivariate Imputation on Economic Census Products-+Maria M. Garcia, U.S. Census Bureau; Darcy Steeg Morris, U.S. Census Bureau; L. Kaili Diamond, U.S. Census Bureau Implementation of Hot Deck Imputation on 2:45 p.m.
 - Economic Census Products—**♦** Kevin Tolliver, Auburn University; Laura Betchel, U.S. Census Bureau

GENERAL PROGRAM SCHEDULE

Seattle JSM 2015

● Themed Session 🔳 Applied Session 🔶 Presenter 🛛 CC-Washington State Convention Center S-Sheraton Seattle 🛛 GH-Grand Hyatt TCC-The Conference Center

3:05 p.m.	Evaluation of Alternative Imputation Methods for Economic Census Products: The Cook-Off—
3:25 p.m.	Disc: Trivellore Raghunathan, University of Michigan
3:45 p.m.	Floor Discussion

410

CC-211

■ ● Scalable Bayesian Learning and Computing—Topic-Contributed

Section on Statistical Computing, Section on Bayesian Statistical Science, International Society for Bayesian Analysis (ISBA), Section on Statistics in Defense and National Security

Organizer(s): Tian Zheng, Columbia University Chair(s): Tian Zheng, Columbia University

- 2:05 p.m. Bayesian Inference for Social Networks Using Aggregated Relational Data— Shirin Golchi, Columbia University; Tian Zheng, Columbia University
- Asymptotics of Variational Inference-+Ted 2:25 p.m. Westling, University of Washington; Tyler McCormick, University of Washington
- A Hierarchical Relational Topic Model with Latent 2:45 p.m. Impact Factors for Large Document Networks-◆Linda Tan, National University of Singapore; Tian Zheng, Columbia University
- Bayesian Nonparametric Inference on Latent 3:05 p.m. Graphs-+James Johndrow; Anirban Bhattacharya, Texas A&M University; David Dunson, Duke University
- Disc: Francesca Petralia, Mount Sinai Medical 3:25 p.m. School
- Floor Discussion 3:45 p.m.

411

CC-307

Protecting Privacy While Maximizing the Utility of Government Data: Evaluating Current Approaches and Exploring New Alternatives-**Topic-Contributed**

Government Statistics Section, Section on Statistical Consulting, Committee on Applied Statisticians, Scientific and Public **Affairs Advisory Committee**

Organizer(s): Michael B. Hawes, U.S. Department of Education Chair(s): Michael B. Hawes, U.S. Department of Education

Standards and Guidelines for Data Disclosure 2:05 p.m. Control: A Review— Thomas Krenzke, Westat; Shep Roey, Westat; Lin Li, Westat; Jane Li, Westat

- 2:25 p.m. Quality Assessment of the National Survey on Drug Use and Health (NSDUH) Public Use Files-◆ Neeraja Sathe, RTI International; Feng Yu, RTI International; Lanting Dai, RTI International; Jonaki Bose, Substance Abuse and Mental Health Services Administration; Art Hughes, Substance Abuse and Mental Health Services Administration
- Assessing the Utility of Top-Coded Consumer 2:45 p.m. of Labor Statistics; Daniell Toth, Bureau of Labor Statistics
- Developing and Testing the Microdata Analysis 3:05 p.m. System— Michael Freiman, U.S. Census Bureau; Amy Lauger, U.S. Census Bureau; Marlow Lemons, U.S. Census Bureau; Bryan Schar, U.S. Census Bureau
- 3:25 p.m. Synthetic Longitudinal Business Databases for International Comparisons-+Joerg Drechsler, Institute for Employment Research; Lars Vilhuber, Cornell University
- Floor Discussion 3:45 p.m.

412

CC-610

Tuesday

Practical Issues with the PFS Endpoint in Cancer Clinical Trial—Topic-Contributed **Biopharmaceutical Section**

Organizer(s): Sudhakar Rao, Janssen R&D Chair(s): Sudhakar Rao, Janssen R&D

2:05 p.m.	A Model to Analyze Survival in a Clinical Trial Where the Treatment Is Primarily Expected to Delay Disease Progression— Dianne M. Finkelstein, Massachusetts General Hospital/Harvard University; David A. Schoenfeld, Massachusetts General Hospital/Harvard University
2:25 p.m.	Is the Median PFS Difference Meaningful for Assessing Treatment Effect?— Steven Snapinn , Amgen
2:45 p.m.	An Audit Plan in Oncology Clinical Trials— ♦ Steven Sun, Johnson & Johnson
3:05 p.m.	Use of PFS and PFS2 in Cancer Clinical Trials— ◆Tommy Fu, Celgene; Marie-Laure Bravo, Celgene; Chengqing Wu, Celgene; Guang Chen, Celgene; Zhinuan Yu, Celgene; Qiang Xu, Celgene
3:25 p.m.	Disc: Surya Mohanty, Johnson & Johnson
3:45 p.m.	Floor Discussion

● Themed Session ■ Applied Session ◆ Presenter CC-Washington State Convention Center S-Sheraton Seattle GH-Grand Hyatt TCC-The Conference Center

413 CC-4C4 ■ Linking Survey Data to Administrative Recorded Leaves in Concert Rise, and		2:45 p.m.	Statistical Challenges in Solar Power Forecasting— ✦YoungDeok Hwang, IBM T.J. Watson Research Center	
Records: Issues in Consent, Bias, and Efficiency—Topic-Contributed Social Statistics Section, Government Statistics Section, Sec- tion on Statistical Consulting		3:05 p.m.	Evaluation of Wine Judge Performance Through Three Characteristics: Bias, Discrimination, and Variation—◆Jing Cao; Lynne Stokes, Southern Methodist University	
Organizer(s): Scott Fricker, Bureau of Labor Statistics Chair(s): Randall Powers, Bureau of Labor Statistics		3:25 p.m.	New Econometric Models in Consumer Demand—	
2:05 p.m.	Demographic and Attitudinal Predictors of Respondent Reactions to Using Administrative Records— 4 Jennifer Childs, U.S. Census Bureau; Gina Walejko, U.S. Census Bureau; Casey	3:45 p.m.	Floor Discussion	
2:25 p.m.	Eggleston, U.S. Census Bureau Methods for Exploratory Assessment of Consent- to-Link in a Household Survey—◆Scott Fricker, Bureau of Labor Statistics; John L. Eltinge, Bureau of Labor Statistics; Daniel Yang, Bureau of Labor Statistics	Processin Contribu Section on Organizer(s)	istical Methods for Improved ng and Analysis of fMRI Data—Topic- ited Statistics in Imaging : Ranjan Maitra, Iowa State University njan Maitra, Iowa State University	
2:45 p.m.	Record-Linkage Refusal and Chronic Health Conditions in the National Health Interview Survey—✦ Jennifer D. Parker, National Center for Health Statistics; Judith Weissman, National Center for Health Statistics; Renee Gindi, National Center for Health Statistics; Donna Miller,	2:05 p.m. 2:25 p.m.	False Activation in Partially Sampled Dual Task fMRI—✦ Mary Kociuba, Marquette University; Daniel Rowe, Marquette University Single Coil Multi-Slice Aliasing and Separation for	
3:05 p.m.	National Center for Health Statistics; Eric Miller, National Center for Health Statistics Linking the Survey of Earned Doctorates to University Administrative Records—✦Wan-Ying Chang, National Science Foundation/NCSES; Julia Lane, American Institutes for Research; Michelle Yin, American Institutes for Research; Joshua Tokle, American Institutes for Research	2:45 p.m.	 fMRI—◆ Daniel Rowe, Marquette University; Mary Kociuba, Marquette University Improved Activation Detection via Complex-Valued AR(P) Modeling of fMRI Voxel Time Series— ◆ Daniel Adrian, Grand Valley State University; Ranjan Maitra, Iowa State University; Daniel Rowe, Marquette University 	
3:25 p.m.	Disc: Joseph Sakshaug, Institute for Employment Research	3:05 p.m.	Disentangling Brain Graphs: The Conflation of Network and Connectivity Analyses— ♦ Sean Simpson, Wake Forest School of Medicine; Paul Laurienti, Wake Forest School of Medicine	
 3:45 p.m. Floor Discussion 414 CC-4C1 ■ ● Statistical Advances and Challenges in Energy Economics, Risk, and Business Analytics—Topic-Contributed Business and Economic Statistics Section, International Chinese Statistical Association 		3:25 p.m.	Spatially Weighted Reduced-Rank Framework for Neuroimaging Data with Application to Alzheimer's Disease—✦ Mihye Ahn, The University of Nevada, Reno; Haipeng Shen, The University of North Carolina at Chapel Hill; Chao Huang, The University of North Carolina at Chapel Hill; Yong Fan, University of Pennsylvania; Hongtu Zhu, The University of North Carolina at Chapel Hill	
Organizer(s): Kai-Sheng Song, University of North Texas Chair(s): Ta-Hsin Li, IBM T.J. Watson Research Center			CC-612 naceutical Section Student Paper	
2:05 p.m.	Copula-Structured M4 Processes with Application to High-Frequency Financial Data—✦Zhengjun Zhang, University of Wisconsin; Bin Zhu, AIG	Award Session—Topic-Contributed Biopharmaceutical Section Organizer(s): Girish Aras, Amgen		
2:25 p.m.	Uncertainty Estimation in Electricity Demand Forecasting—✦Bei Chen, IBM Research; Mathieu Sinn, IBM Research	Chair(s): Ricl 2:05 p.m.	hard McNally, Covance Inc. A Bayesian Credible Subgroups Approach to Identifying Patient Subgroups with Positive Treatment	

Effects—✦ Patrick M. Schnell, University of Minnesota; Qi Tang, AbbVie; Walt Offen, AbbVie; Bradley P. Carlin, University of Minnesota

- 2:25 p.m. Optimal Dynamic Treatment Regimes for Treatment Initiation with Continuous Random Decision Points—✦Yebin Tao, University of Michigan; Lu Wang, University of Michigan; Haoda Fu, Eli Lilly and Company
- 2:45 p.m. Sequential Multiple Assignment Randomization Trials with EnRichment (SMARTer) Design—✦Ying Liu, Columbia University; Yuanjia Wang, Columbia University; Donglin Zeng, The University of North Carolina
- 3:05 p.m. Dose-Finding Strategies in Combination Therapy— ✦ Priyam Mitra, Rutgers University; Helen Zhou, Bristol-Myers Squibb; Yun Shen, Bristol-Myers Squibb
- 3:25 p.m. Semiparametric Proportional Rates Regression for the Composite Endpoint of Recurrent and Terminal Events—✦Lu Mao; Danyu Lin, The University of North Carolina
- **3:45 p.m.** Floor Discussion

Topic-Contributed Panels 2:00 p.m.—3:50 p.m.

417

CC-606

■ ● Decisions and Challenges: Generating Objective Evidence in Integrative Health Research—Topic-Contributed

Biometrics Section

Organizer(s): Qian H. Li, NCCAM/NIH

Chair(s): Laura Lee Johnson, FDA

- - ✦Kerry Lee, Duke University
 - \bullet Tor Tosteson, Dartmouth College
 - ✦Claudia Witt, University of Zurich
 - ✦Ming Tan, Georgetown University

3:45	nm	Floor	Discur	
5:45	p.m.	LIOOL	Discu	551011

Topic-Contributed Poster Presentations 2:00 p.m.—3:50 p.m.

418 2015 SPAAC Poster Competition—Topic-Contributed

Scientific and Public Affairs Advisory Committee Chair(s): Daniel F. McCaffrey, Educational Testing Service Scientific and Public Affairs Advisory Committee

- 1 Linear Mixed Joint Model with Trigonometric Basis for Longitudinal Outcomes—✦Peng Wu, Columbia University; Yuanjia Wang, Columbia University; Bernard Timothy Walsh, Columbia University Medical Center; Evelyn Attia, Columbia University Medical Center
- Low Physical and Emotional Wellness Among Canadian Child Care Workers Associated with Productivity, Absenteeism, and Turnover—
 ◆ Oluwagbohunmi Awosoga, University of Lethbridge; Jon Doan, University of Lethbridge; Megan Kornblum, University of Lethbridge
- 3 Cluster Analysis and Data Mining Techniques with Several Applications—✦Kelly H. Zou, Pfizer Inc.; Ching-Ray Yu, Pfizer Inc.; Franklin W. Sun, Pfizer Inc.
- 4 Spatial Bayesian Hierarchical Modeling of the Association Between Air Pollution Exposures and Birth Outcomes—✦An-Ting Jhuang, North Carolina State University; Montserrat Fuentes, North Carolina State University; Brian J. Reich, North Carolina State University; Amy Herring, The University of North Carolina at Chapel Hill
- 5 Metric-Based Boxplots for Functional Data in the Presence of Time-Warping Variability—✦Weiyi Xie, The Ohio State University; Sebastian Kurtek, The Ohio State University
- 6 The Principal Direction of Mediation-◆Oliver ChÈn, Johns Hopkins Bloomberg School of Public Health; Elizabeth Ogburn, Johns Hopkins Bloomberg School of Public Health; Ciprian Crainiceanu, The Johns Hopkins University; Brian Caffo, The Johns Hopkins University; Martin A. Lindquist, The Johns Hopkins University
- 7 Population Reconstruction Using a State-Space Model Based on an In Situ Mark-Resighting Method to Assess the Abundance of Spawners at Fish-Spawning Aggregation—✦ Lynn Waterhouse; Brice X. Semmens, Scripps Institution of Oceanography; Christy Pattengill-Semmens, REEF; Croy McCoy, Department of Environment, Cayman Islands Government; Bradley Johnson, Department of Environment, Cayman Islands Government; Phillipe Bush, Department of Environment, Cayman Islands Government; Scott Heppell, Department of Environment, Cayman Islands Government

CC-4B

- Themed Session Applied Session ◆ Presenter CC-Washington State Convention Center S-Sheraton Seattle GH-Grand Hyatt TCC-The Conference Center
- 8 Oscope: A Statistical Approach for Identifying Oscillatory Genes in a Static RNA-Seq Experiment—
 ◆ Jeea Choi, University of Wisconsin - Madison; Shuyun Ye, University of Wisconsin - Madison; Christina Kendziorski, University of Wisconsin

Section on Physical and Engineering Sciences

9 Statistical Evaluation of Surface Metrology Data in Firearm Identification—◆Tracy Morris, University of Central Oklahoma; Deion Christophe, University of Central Oklahoma

Scientific and Public Affairs Advisory Committee

- 10 Results on a Robust Class of Multiple Testing Procedure—✦Nasrine Bendjilali, Rowan University; Boualem Bendjilali, RVCC; Wei-Min Huang, Lehigh University
- 11 Effect of Data Transformations on the Interpretability of Principal Component Analysis Results—✦Melanie Edwards, Exponent, Inc.; Mihai Aldea, Exponent, Inc.
- 12 Analysis of Weather, Temporal, Population, and Socio-Economic Factors in Determining Crime Rates in Five U.S. Cities and Projections for the Future—✦Zhangxin Xue, Southern Methodist University
- 13 Comparing Missing Data Approaches in Structural Equation Modeling with Data Missing Not at Random—✦ Jin-Wen Hsu, Kaiser Permanente; Wansu Chen, Kaiser Permanente Southern California; Kristi Reynolds, Kaiser Permanente; Mary Helen Black, Kaiser Permanente

Contributed Sessions 2:00 p.m.—3:50 p.m.

419

CC-308

Time Series, Regression, Quantiles, and Interval-Valued Data—Contributed

Business and Economic Statistics Section, Government Statistics Section, International Indian Statistical Association Chair(s): Laura Tupper, Cornell University

- 2:05 p.m. Interval Response Data in Experimental Economics—◆ Daniel Walton, Brigham Young University; James McDonald, Brigham Young University; Olga Stoddard, Brigham Young University
- 2:20 p.m. Time Series Analysis for Symbolic Interval-Valued Data—✦ Seyed Yaser Samadi, Southern Illinois University Carbondale; Lynne Billard, University of Georgia
- 2:35 p.m. A Generalized Regression Specification Using the Skewed Generalized T Distribution—◆Carter Davis, Brigham Young University; Daniel Walton,

Brigham Young University; James McDonald, Brigham Young University

2:50 p.m. Partially Adaptive Quantile Estimation—✦James McDonald, Brigham Young University; David J. Mauler, Brigham Young University

3:05 p.m. On Threshold Quantile Regression with Heteroskedasticity: Stock Return-Volume Relations— ◆ Cathy W.S. Chen, Feng Chia University; Mike K.P. So, The Hong Kong University of Science and Technology; Thomas C. Chiang, Drexel University

3:20 p.m. Structural Change Detection for Regression Quantiles Under Time Series Nonstationarity—✦Weichi Wu; Zhou Zhou, University of Toronto

3:35 p.m. Discrepancy-Based Parameter Estimation for Balancing Efficiency and Robustness in Fitting State-Space Models—✦ Nan Hu, The University of Iowa; Joseph Cavanaugh, The University of Iowa

420 CC-611 Statistical Methods in Genetics and Subgroup Identification—Contributed

ENAR, Biometrics Section

Chair(s): Wei Chen, University of Pittsburgh Children's Hospital of Pittsburgh

Evaluation of Biomarkers for Treatment Selection 2:05 p.m. Using Individual Participant Data Meta-Analysis-♦ Chaeryon Kang, University of Pittsburgh; Holly Janes, Fred Hutchinson Cancer Research Center 2:20 p.m. An Omnibus Test for Differential Abundance Analysis of Metagenomic Data—+Jun Chen, Mayo Clinic; Diane Grill, Mayo Clinic; Karla Ballman, Mayo Clinic Multiple Biomarkers Algorithms for Optimal Disease 2:35 p.m. Prediction— + Ping Xu, University of South Florida; Jeffrey Krischer, University of South Florida 2:50 p.m. Subgroup Mixable Inference with Time-to-Event Outcomes in Personalized Medicine Development-♦ Ying Ding, University of Pittsburgh 3:05 p.m. Analysis of Genomic Data via Likelihood Ratio Test in Composite Kernel Machine Regression— Zhao, Fred Hutchinson Cancer Research Center; Michael C. Wu, Fred Hutchinson Cancer Research Center Association Analysis of Survival Traits at Gene Level 3:20 p.m. by Functional Regression Models-+ Ruzong Fan, Eunice Kennedy Shriver National Institute of Child Health and Human Development; Yifan Wang, FDA; Qi Yan; Ying Ding, University of Pittsburgh; Daniel E. Weeks, University of Pittsburgh; Haobo Ren, Regeneron Pharmaceuticals; Richard Cook, University of Waterloo; momiao Xiong, The University of Texas at Houston; Wei Chen,

University of Pittsburgh Children's Hospital of Pittsburgh

Cancer Is Not a 'Bad Luck' Disease— + Chi Zhang, 3:35 p.m. University of Georgia; Sha Cao, University of Georgia; Ying Xu, University of Georgia

421 **CC-605** Bayesian Modeling in the Life Sciences and

Medicine—Contributed

Section on Bayesian Statistical Science, International Society for Bayesian Analysis (ISBA)

Chair(s): Christine Peterson,

- Analysis of Proteomics Data: Bayesian Alignment of 2:05 p.m. Functions-+ David Hitchcock, University of South Carolina; Wen Cheng, Wells Fargo; Ian Dryden, University of Nottingham; Huiling Le, University of Nottingham
- Bayesian Spectral Analysis of Replicated Multiple 2:20 p.m. Time Series with Multiple Covariates—**♦**Ori Rosen, The University of Texas at El Paso; Robert Krafty, Temple University; Sally Wood, The University of Sydney Business School
- Bayesian Methods for Detecting Boundaries of 2:35 p.m. Images—♦ Meng Li; Subhashis Ghosal, North Carolina State University; Aad van der Vaart, Leiden University
- 2:50 p.m. Identifying Significant Regions of Brain Activation with the Use of fMRI Metadata — + Meredith Ray, University of Memphis; Hongmei Zhang, University of Memphis; Jian Kang, Emory University
- 3:05 p.m. A Bayesian Model for Saliency-Based Analysis of Eye-Tracking Data-+Daniel Campbell, Boston Scientific; Frederick Shic, Yale University; Joseph Chang, Yale University
- 3:20 p.m. Modeling Pulsatile Hormone Association with Cox Cluster Models—✦Huayu Liu, University of Colorado Anshutz Medical Campus; Nichole Carlson, University of Colorado Anshutz Medical Campus; Alex Polotsky, University of Colorado Anshutz Medical Campus
- Optimum Covariate Space in Random Change Point 3:35 p.m. Models-+Kumar Rajan; Denis A. Evans, Rush University Medical Center

CC-306 Statistical Quality and Estimation Validation:

Measuring the Benefits—Contributed

Government Statistics Section, Committee on Applied Statisticians

Chair(s): Tamara Rib, IRS

422

	2:05 p.m.	Estimation Process Used in the Occupational Requirements Survey—
)	2:20 p.m.	Occupational Requirements Survey (ORS) Estimate Validation—✦ Kristin Smyth, Bureau of Labor Statistics
	2:35 p.m.	Measuring Benefits from Improving Accuracy of the 2020 Census: Apportionment of the U.S. House of Representatives and Allocation of Federal Funds—
L	2:50 p.m.	Improving the Annual Survey of Local Government Finances' Sample Design and Estimation—◆Joseph Barth, U.S. Census Bureau; Elizabeth Love, U.S. Census Bureau
	3:05 p.m.	Are State-Level Estimates for the American Housing Survey Feasible?—◆Ernest Lawley, U.S. Census Bureau; Stephen Ash, U.S. Census Bureau; Kathy Zha, U.S. Census Bureau
	3:20 p.m.	Has the Quality of Official Statistics Improved Over the Last 25 Years?— ◆David Marker, Westat
	3:35 p.m.	Floor Discussion

423

Disclosure Avoidance, Data Privacy, and Perturbed Data: Protecting Sensitive Data— Contributed

Government Statistics Section

Chair(s): Gwyn Ferguson, Bureau of Labor Statistics

Disclosure Avoidance Techniques at the U.S. Census 2:05 p.m. Bureau—♦William Wisniewski, U.S. Census Bureau; Laura McKenna, U.S. Census Bureau; Amy Lauger, U.S. Census Bureau Data Privacy Protection via Integration of Data 2:20 p.m. Synthesis and Differential Privacy-+Claire Bowen, University of Notre Dame; Fang Liu, University of Notre Dame 2:35 p.m. Measuring the Degree of Difference in Perturbed Data—Marlow Lemons, U.S. Census Bureau; ◆ Aref Dajani, U.S. Census Bureau; Jiashen You, U.S. Census Bureau 2:50 p.m. Synthetic Data Satisfying the Requiremets of a New Attribute Disclosure Risk Criterion-+Anna Oganyan, National Center for Health Statistics Comparing Sensitivity Rules for Protecting Tabular 3:05 p.m. Data—◆Jacob Bournazian, Energy Information Administration 3:20 p.m. On a Comparison of Singly and Multiply Imputed Partially Synthetic Data Under Plug-In Sampling-

CC-304

● Themed Session ■ Applied Session ◆ Presenter CC-Washington State Convention Center S-Sheraton Seattle GH-Grand Hyatt TCC-The Conference Center

	✦Martin Klein, U.S. Census Bureau		Institute on Aging
3:35 p.m.	Generalized Linear Models with Variables Subject to Post-Randomization Method, with Dependent Covariates— Yong Ming Jeffrey Woo, University of Virginia; Aleksandra B. Slavkovic, Penn State	2:35 p.m.	Causal Inference Framework for PCOR Using Observational Data—◆Yi Zhang, Medical Technology and Practice Patterns Institute; Mae Thamer, Medical Technology and Practice Patterns Institute; Onkar Kshirsagar, MTPPI
Contribut	CC-210 mental Health and Monitoring— ted statistics and the Environment, Statistics Without	2:50 p.m.	An Extended Propensity Score Approach for Comparative Effectiveness in Main-Validation Study Designs to Account for Missing Confounders— ✦Katherine Evans, Harvard University; Eric Tchetgen Tchetgen, Harvard University
Borders Chair(s): Emi	ly L. Kang, University of Cincinnati	3:05 p.m.	Comparison of Approaches for Handling Missingness in Covariates for Propensity Score Models—✦ Donna Coffman, Penn State; Jiangxiu Zhu, Penn State
2:05 p.m.	Multivariate Statistical Methods for Sediment Contaminant Exposure and Effects— Margaret Nikolov, U.S. Naval Academy; Virginia Brodie, USNA, Marine Corps	3:20 p.m.	Issues in Methodological Strategies for Marginal Structural Models with Large Data Sets—◆Bret Zeldow; Jason Roy, University of Pennsylvania
2:20 p.m.	Pollution Mixtures and Risk of Low Birth Weight— ✦Boubakari Ibrahimou, Florida International University; Yiliang Zhu, University of South Florida; Hamisu Salihu, University of South Florida	3:35 p.m. 426	Floor Discussion
2:35 p.m.	Prediction of SPM and PM2.5 Concentration Using Land Use Data and Spatial Correlation— Tomoshige Nakamura; Mihoko Minami, Keio University	Data Quality—Contributed Survey Research Methods Section, Government Statistics Section, Committee on Applied Statisticians, Committee on Applied Statisticians	
2:50 p.m.	Modeling Carbon Edge Effects Detected by Remote Sensing Across the Pantropics—◆Ivan Ramler, St. Lawrence University; Rebecca Chaplin-Kramer, Natural Capital Project; Richard Sharp, Natural Capital Project; Nick Haddad, North Carolina State University	Chair(s): Barl 2:05 p.m.	 Decomposing the Interviewer Variance Introduced by Standardized and Conversational Interviewing— Brady T. West, University of Michigan Institute for Social Research; Frederick G. Conrad,
3:05 p.m.	Estimating Species Abundance and Basal Area of Oaks in Shenandoah National Park— ↓ Jing Zhang, Miami University; M. Henry H. Stevens, Miami University		Institute for Social Research; Frauke Kreuter, Joint Program in Survey Methodology; Felicitas Mittereder, Institute for Social Research; Jen Durow, Institute for Social Research
3:20 p.m.	Approaches to Effective Sample Size Estimation for Trend Detection in Time Series—✦Christopher Comiskey; Charlotte Wickham, Oregon State University; Alix I. Gitelman, Oregon State University	2:20 p.m.	Assessing Measurement Errors in a Survey on Energy Use by Manufacturing Businesses—◆ Kenneth Pick, U.S. Census Bureau; Tom Lorenz, U.S. Energy Information Administration; Mary Susan Bucci, U.S. Census Bureau; Leif E. Crider, U.S. Census Bureau
3:35 p.m.	Floor Discussion	2:35 p.m.	Quality and Measurement Error Assessment of Juvenile Interviews in the NCVS— Caroline Blanton, RTI International; Marcus Berzofsky,
Section on S	CC-617 usal Inference—Contributed on Statistics in Epidemiology, Biometrics Section : David Vock, University of Minnesota Causal Analysis in Large Marketing Data Sets—		RTI International; Kimberly Peterson, RTI International; Philip Lee, RTI International; Lynn Langton, Bureau of Justice Statistics; Michael Planty, Bureau of Justice Statistics
Chair(s): Dav 2:05 p.m.			Repeating After You: Dependent Interviewing in Establishment Surveys—✦Jennifer Edgar, Bureau of Labor Statistics; Heather Ridolfo, NASS
2:20 p.m.	 ◆ Igor Mandel, Telmar, Inc. Methods to Overcome Violations of an Instrumental Variable Assumption: Converting a Confounder into an Instrument—◆ Michelle Shardell, National 	3:05 p.m.	Improving Editing Efficiency: How a Comprehensive Program Interface Reduces the Time Cost of the Comment Review Process— ♦ Richard Windle, Federal Reserve Board

● Themed Session 🔳 Applied Session 🔶 Presenter 🛛 CC-Washington State Convention Center S-Sheraton Seattle GH-Grand Hyatt TCC-The Conference Center

3:20 p.m. Using Mixture Models for Heaped Data with Rounded Responses and True Spikes—✦Minsun Riddles, Westat; Sharon Lohr, Westat; Ardeshir Eftekharzadeh, IRS3:35 p.m. Characterizing Discrepancies in Reported Acreage Between the Census of Agriculture and June Agricultural Survey— ✦Michael Bellow, USDA/NASS; Heather Ridolfo, NASS

427 CC-603 Advances in Nonparametric Testing: Part 1— Contributed

Section on Nonparametric Statistics

Chair(s): Yehua Li, Iowa State University

- 2:05 p.m. A Permutation Test for Three-Dimensional Rotation Data—✦Melissa Bingham, University of Wisconsin - La Crosse; Daniel Bero, Iowa State University
- 2:20 p.m. Rank Repeated Measures Analysis of Covariance— ✦ Chunpeng Fan, Sanofi U.S. Inc.; Donghui Zhang, Sanofi U.S. Inc.
- 2:35 p.m. Bayesian Tapering Test for Comparing Two Estimated Spectral Densities with Application to EEG Data—◆ Chenyi Pan; Dan Spitzner, University of Virginia
- 2:50 p.m. A Novel Rank-Sum Test for Clustered Data When the Number of Subjects in a Group Within a Cluster Is Informative—✦ Sandipan Dutta, University of Louisville; Somnath Datta, University of Louisville
- 3:05 p.m. Dynamics of DNA Minicircles in Motion via Fourier Analysis of Functional Time Series—♦ Shahin Tavakoli, University of Cambridge; Victor Michael Panaretos, EPFL
- 3:20 p.m. A Permutation-Based Framework for Accurate Predication of Differentially Expressed Genes— ♦Weichun Huang, NIH/NIEHS
- 3:35 p.m. Significance Testing in Nonparametric Multiplicative Error Models Based on the Bootstrap—✦Shuo Li, Guanghua School of Management, Peking University; Xiaojun Song, Guanghua School of Management, Peking University; Yundong Tu, Guanghua School of Management, Peking University

428 CC-619 ■ Health Applications with Missing Data— Contributed

Biometrics Section, Government Statistics Section Chair(s): Rebecca Scherzer, UC San Francisco

2:05 p.m. Statistical Analysis and Handling of Missing Data in Cluster Randomized Trials: A Systematic Review—


✦ Mallorie Fiero, The University of Arizona;
 Shuang Huang, The University of Arizona; Melanie
 L. Bell, The University of Arizona

- 2:20 p.m. Imputing the Transcriptome in Inaccessible Tissues in and Beyond the GTEx Project—✦ Jiebiao Wang, The University of Chicago; Eric Gamazon, Vanderbilt University; Barbara Stranger, The University of Chicago; Hae Kyung Im, The University of Chicago; Nancy Cox, Vanderbilt University; Dan L. Nicolae, The University of Chicago; Lin S. Chen, The University of Chicago
- 2:35 p.m. Analysis of Self-Report and Biochemically Verified Tobacco Abstinence Outcomes with Missing Data: A Two-Stage Imputation Approach—✦Xianghua Luo, University of Minnesota; Yiwen Zhang, University of Minnesota; Janet L. Thomas, University of Minnesota
- 2:50 p.m. The Effects of the Order of Applying Multiple Imputation in Subset Analysis Examining the Association Between Body Mass Index (BMI) and Transrectal Ultrasound Prostate Weight—◆ Irene Helenowski, Northwestern University; Hakan Demirtas, University of Illinois at Chicago; Jennifer A. Doll, University of Wisconsin -Milwaukee; Borko D. Jovanovic, Northwestern University; Michael J. Gurley, Northwestern University; Timothy M. Kuzel, Northwestern University
- 3:05 p.m. Using Two-Fold Fully Conditional Specification to Impute Longitudinal Healthy Aging Index Scores—✦ Elizabeth L. McCabe, Boston University School of Public Health; Joanne M. Murabito, National Heart, Lung, and Blood Institute/Boston University Framingham Heart Study; Kathryn L. Lunetta, Boston University School of Public Health; Susan Cheng, Brigham and Women's Hospital; Martin G. Larson, Boston University
- 3:20 p.m. Using Multiple Imputation to Address the Inconsistent Distribution of a Controlling Variable When Modeling an Infrequent Outcome—✦Yujia Zhang, CDC; Sara Crawford, CDC; Sheree Boulet, CDC; Michael Monsour, CDC; Bruce Cohen, Massachusetts Department of Public Health; Patricia McKane, Michigan Department of Community Health; Karen Freeman, Florida Department of Health
- 3:35 p.m. Estimation to Assess Surrogate Marker in Vaccine Trials—✦SoYoung Kim, Fred Hutchinson Cancer Research Center; Ying Huang, Fred Hutchinson Cancer Research Center

● Themed Session ■ Applied Session ◆ Presenter CC-Washington State Convention Center S-Sheraton Seattle GH-Grand Hyatt TCC-The Conference Center

3:20 p.m. Increasing the Accuracy of Gene Expression CC-618 Classifiers by Incorporating Pathway Information: A Methods for Next-Generation Sequencing Latent Group Selection Approach— + Yaohui Zeng, and -Omics Data-Contributed The University of Iowa; Patrick Breheny, The **Biometrics Section** University of Iowa Chair(s): Dongmei Li, University of Rochester A Comparison of Aggregate P-Value Methods and 3:35 p.m. Multivariate Statistics for Self-Contained Tests of Metabolic Pathway Analysis— Matthew Mitchell, Modeling the Next Generation Sequencing Read Metabolon Inc. Count Data for DNA Copy Number Variant Study-✦Tieming Ji, University of Missouri - Columbia; Jie Chen, Georgia Regents University 430 **TCC-202** Bayesian Functional Data Methods in Copy Number Statistical Process Control and QA— Alteration Studies: Applications in Urothelial Bladder Contributed Carcinoma— Miranda Lynch, University of Connecticut Health Center; Jessica M. Clement, Quality and Productivity Section, Section on Physical and Engi-University of Connecticut Neag Comprehensive neering Sciences, Committee on Applied Statisticians **Cancer Center** Chair(s): Vaneeta Kaur Grover, The Chemours Company A Network-Based Approach for Detecting

Differentially Expressed Metabolic Pathways with Adjustments for Background Features— ◆Teal Guidici, University of Michigan; George	2:05 p.m.	Robust Techniques for Phase I Profile Monitoring— ✦Abdel-Salam Gomaa, Qatar University
Michailidis, University of Florida	2:20 p.m.	Statistical Methods in Data Harmonization-+Yan
Estimating Dynamic Gene Regulation Network— ♦ Yunlong Nie, Simon Fraser University		Wang, UCLA; Jian Zhang, Kaiser Permanente Southern California; Honghu Liu, UCLA
A Bayesian Approach to Biomarker Selection Through MiRNA Regulatory Network— Francesco Stingo, MD Anderson Cancer Center; Thierry	2:35 p.m.	A Study of the Robustness of the AEWMA Chart— ✦ Rong Zheng, The University of Alabama; Subha Chakraborti, The University of Alabama
Chekouo, MD Anderson Cancer Center; Kim-Anh Do, MD Anderson Cancer Center; James Doecke, CSIRO	2:50 p.m.	An Adaptive Exponentially Weighted Moving Average Control Chart—◆Amitava Mitra, Auburn University; Kang Bok Lee, Auburn University



ASA President's Address and **Founders & Fellows Recognition**

2015 ASA President **David Morganstein** will give the talk

"Statistics: Making Better Decisions" and honor new

Fellows and Founders Award winners tonight at 7:00.

CC-Ballroom 6ABC

429

2:05 p.m.

2:20 p.m.

2:35 p.m.

2:50 p.m.

3:05 p.m.

● Themed Session 🔳 Applied Session 🔶 Presenter 🛛 CC-Washington State Convention Center S-Sheraton Seattle GH-Grand Hyatt TCC-The Conference Center

3:05 p.m.	Effect of Phase I Sample Size on the Performance of the Multivariate Sign EWMA Chart— + Yinaze Dovoedo, University of North Alabama; Subha Chakraborti, The University of Alabama
2.20 n m	An Empirical Depth Based Statistical Process Contr

- An Empirical Depth-Based Statistical Process Control 3:20 p.m. Scheme for Multivariate Data-+Junvie Pailden, Southern Illinois University Edwardsville
- Building Quality Assurance for the Occupational 3:35 p.m. Requirements Survey— **Tamara Harney**, Bureau of Labor Statistics; Karen Brown, Bureau of Labor Statistics

431 **CC-616** Semiparametric Methods—Contributed **Biometrics Section**

Chair(s): Dong Wang, Dow AgroSciences, LLC

- Maximum Likelihood Estimation for Multivariate 2:05 p.m. Semiparametric Density Ratio Model-Scott Marchese, Concordance-Assisted Learning for Estimating 2:20 p.m. Optimal Individualized Treatment Regimes-◆ Caiyun Fan, Shanghai University of Finance and Economics; Wenbin Lu, North Carolina State University; Rui Song, North Carolina State
 - University; Yong Zhou, Academy of Mathematics and Systems Science Chinese Academy of Sciences
- Parameter Estimation in Multivariate Single Index 2:35 p.m. Model—◆Jingwei Wu, Indiana University School of Medicine; Hanxiang Peng, Indiana University Purdue University Indianapolis; Wanzhu Tu, Indiana University School of Medicine
- Varying Index Coefficient Model for Dynamic 2:50 p.m. Gene-Environment Interactions— Jingyi Zhang, Michigan State University; Xu Liu, Michigan State University; Yuehua Cui, Michigan State University
- Generalized Semiparametric Varying-Coefficient 3:05 p.m. Regression Models for Longitudinal Data with Applications to Treatment Switching—Li Qi; Yanging Sun, The University of North Carolina at Charlotte; Peter B. Gilbert, Fred Hutchinson Cancer Research Center
- Change-Plane Analysis for Subgroup Identification 3:20 p.m. and Sample Size Calculation-+Ailin Fan, North Carolina State University; Wenbin Lu, North Carolina State University; Rui Song, North Carolina State University
- 3:35 p.m. Goodness-of-Fit Test for Smoothing Spline ANOVA Models: Missing Covariates and Interaction Terms- Sebastian Teran Hidalgo; Michael Kosorok, The University of North Carolina at Chapel Hill; Michael C. Wu, Fred Hutchinson Cancer Research Center

432 CC - 212Advances in Graphical Frameworks and Methods Part 2—Contributed

Section on Statistical Graphics

Chair(s): Mahbubul Majumder, University of Nebraska - Omaha

Dynamic Causal Networks with Multi-Scale Temporal 2:05 p.m. Structure—◆Xinyu Kang, Boston University; Apratim Ganguly, Boston University; Eric Kolaczyk, Boston University 2:20 p.m. Structural Factor Equation Models for Causal Network Construction via Acyclic Directed Mixed Graphics— Yan Zhou, University of Michigan; Peter X.K. Song, University of Michigan; Xiaoquan William Wen, University of Michigan Discovering and Evaluating Trend Patterns in 2:35 p.m. Financial Time Series— James Shine; James Gentle, George Mason University; Charles Perry, USDA (Retired) 2:50 p.m. Network Visualization in Ggplot2: Geom_Net-◆ Samantha Tyner, Iowa State University; Heike Hofmann, Iowa State University Oracally Efficient Estimation for Single-Index Link 3:05 p.m. Function with Simultaneous Confidence Band-✦Lijie Gu, Soochow University; Lijian Yang, Soochow University Nonparametric Confidence Regions for 3:20 p.m. L-Moments-+Jonathan Hosking, Comparing Means Using Adjusted Confidence 3:35 p.m. Intervals—**Kimihiro Noguchi, Western** Washington University; Fernando Marmolejo-Ramos, Stockholm University

433 **CC-203** Statistical Learning Applications—Contributed

Section on Statistical Learning and Data Mining

Chair(s): Eric P. Smith, Virginia Tech

Detecting Signal Regions in Whole-Genome 2:05 p.m. Harvard School of Public Health On the Estimation of Population Eigenvalues and the 2:20 p.m. Asymptotic Properties of PCA in High-Dimensional Data—◆Rounak Dey, University of Michigan; Seunggeun Lee, University of Michigan 2:35 p.m. Comparison of Batch Effect Correction Methods in DNA Methylation Data—**+**Xinhui Wang; Susan Groshen, University of Southern California; Juan Pablo Lewinger, University of Southern California; Kimberly Siegmund, University of Southern California

● Themed Session ■ Applied Session ◆ Presenter CC-Washington State Convention Center S-Sheraton Seattle GH-Grand Hyatt TCC-The Conference Center

2:50 p.m.	Latent U.S. Auto Industry Network Under Spatial Autoregressive Error Structure—◆Sayan Chakraborty, Michigan State University; Tapabrata Maiti, Michigan State University	43 C Bid Ch
3:05 p.m.	Summarizing Topics: From Word Lists to Phrases—	2:0
3:20 p.m.	Words Segmentation in Chinese Language Processing—✦Xinxin Shu, Merck; Annie Qu, University of Illinois at Urbana-Champaign; Junhui Wang, City University of Hong Kong; Xiaotong Shen, University of Minnesota	2:2
3:35 p.m.	Topic Analysis for Chinese Micro-Blog Data— ✦Wenqian Cheng, London School of Economics and Political Science; Piotr Fryzlewicz, London School of Economics	2:3
434	CC-213	
Section on S	al Data Analysis—Contributed Statistical Learning and Data Mining, Section on d the Environment	2:5
Chair(s): Dou	ıglas Noe, Miami University	
2:05 p.m.	Nonlinear Dimension Reduction for Functional Data— ◆ Jun Song, Penn State; Bing Li, Penn State	3:0
2:20 p.m.	Functional Regression with Functional Response by Signal Compression—✦Ruiyan Luo, Georgia State University; Xin Qi, Georgia State University	3:2
2:35 p.m.	Combined Analysis of Amplitude and Phase Variations in Functional Data—✦Sung Lee, University of Pittsburgh; Sungkyu Jung, University of Pittsburgh	3:3
2:50 p.m.	Interactive Inference for Spatial Image Analysis— ✦ Hannah Director, Los Alamos National Laboratory; James Gattiker, Los Alamos National Laboratory	
3:05 p.m.	Estimation and Inference in Regime-Switching Dynamic Networks— Jing Ma, University of Michigan; George Michailidis, University of Florida	4 Se St
3:20 p.m.	Variable Selection for Model-Based Clustering of Functional Data—✦Kyra Singh, University of Rochester; Tanzy Love, University of Rochester; Jacqueline Williams, University of Rochester;	Cł 2:0
	Jacob Finkelstein, University of Rochester; Carl Johnston, University of Rochester	
3:35 p.m.	Submodularity in Statistics— ♦ Kory Johnson, The Wharton School; Robert Stine, The Wharton School; Dean Foster, Yahoo Lab	2:2

35 linical Trial Design III—Contributed

Biopharmaceutical Section

Chair(s): Wanjie Sun,

2:05 p.m. Evaluation of QT Correction Methods and Gender Effect on QTc Intervals Following Moxifloxacin Administration—✦Bhavnaba Solanki, Janssen R&D; Jayalakshmi Natarajan, Janssen R&D

2:20 p.m. Drug Exposure and Dose-Limiting Toxicities in Early-Phase Oncology Trials—✦Yihua Zhao, Boehringer Ingelheim; Shu Zhang, Boehringer Ingelheim

2:35 p.m. A Profile-Based Stratified Randomization and Its Application to a Double-Blind, Placebo-Controlled Clinical Trial—✦ Andrew Francis Magyar, Allergan, Inc.; Jihao Zhou, Allergan, Inc.; Brenda Jenkins, Allergan, Inc.; Cornelia Haag-Molkenteller, Allergan, Inc.

2:50 p.m. Shelf Life Estimation: Bayesian Augmented Mixed Model Approach—✦ Maryna Ptukhina, University of Nebraska - Lincoln; Walter Stroup, University of Nebraska - Lincoln

- 3:05 p.m. Improving the Operational Efficiency of Phase II and III Trials—✦ Jitendra Ganju, Hyperion Therapeutics
- Bias-Corrected Estimation of Treatment Effects in Biomarker-Based Randomized Clinical Trials—
 ♦ Kiichiro Toyoizumi, Shionogi & Co., Ltd. ; Shigeyuki Matsui, Nagoya University Graduate School of Medicine
- 3:35 p.m. Statistical Tests on Concentration-QTc Hysteresis— ✦Kuenhi Tsai, Merck; Li Fan, Merck; Fang Liu, Merck; Devan Mehrotra, Merck; Georg Ferber, Statistical Consultant

36

TCC-101

CC-613

Media Metrics—Contributed

Section on Statistics in Marketing, Committee on Applied Statisticians

Chair(s): Michael Baker, Nielsen

- 2:05 p.m. Optimal Internet Media Selection—◆ Courtney Paulson; Gareth James, University of Southern California; Lan Luo, University of Southern California
 2:20 p.m. How Social Media Can Improve Donation Campaigns—◆ Chen Wang, University of Maryland; William Rand, University of Maryland; Shawn Mankad, University of Maryland
- **2:35 p.m.** Optimization and Clustering for Mobile Offer– Targeting Campaigns—✦Alex Zolot, Nokia

CC-4B

CC-4B

- A Case Study on the Effectiveness of Facebook 2:50 p.m. Advertising to College Students—**Margaretha** Hsu, Shippensburg University; April Bailey, St. Petersburg College
- Cross-Panel Imputation— + Yunting Sun, Google 3:05 p.m.
- The Impact of Audience Imputation on Standard 3:20 p.m. Errors of TV Ratings-+Lukasz Chmura; Scott Bell, Nielsen; Victoria Tsay, Nielsen
- Business Analytics in Telecommunication Marketing: 3:35 p.m. A Case Study + Kamyar Moud

CC-614 437 Statistical Issues Specific to Therapeutic Areas **III**—Contributed

Biopharmaceutical Section

Chair(s): Richard Zink, SAS Institute

- 2:05 p.m. Bayesian Adaptive Design Implementation in Oncology Early Phase Trials-+Yuehui Wu, GlaxoSmithKline; Allison Florance, GlaxoSmithKline
- Statistical Methods for Adding New Arms to an 2:20 p.m. Ongoing Response-Adaptive Trial— Matteo Cellamare; Lorenzo Trippa, Dana-Farber Cancer Institute: Steffen Ventz, Dana-Farber Cancer Institute
- Improving ELISA Assay Efficiency in 2:35 p.m. Pharmacokinetic Studies— Anna Decker; William Forrest, Genentech, Inc.; Hanine Anezinos, Genentech, Inc.; Kelly Loyet, Genentech, Inc.; Moulay Hicham Alaoui Ismaili, Genentech, Inc.
- 2:50 p.m. Imputing a 'Small' Number of Categorical Missing Values in a Clinical Trial— Derek Janszen, AstraZeneca
- 3:05 p.m. Estimation of a Linear Parametric Function Associated with the Lognormal Distribution-◆ Jiangtao Gou, Northwestern University; Ajit Tamhane, Northwestern University
- An Ensemble of Classifiers for Time Course 3:20 p.m. Classification of Response to Treatment in Psoriatic Patients-+Joel Correa da Rosa, Rockefeller University; Sandra Garcet, Rockefeller University; Mayte Suarez Farinas, Rockefeller University
- 3:35 p.m. Optimal Design for a Survival Study for Low Incidence Failure Time Data-+Birtukan Adamu, University of Alberta; Keumhee Carriere Chough, University of Alberta

Contributed Poster Presentations 2:00 p.m.—3:50 p.m.

438

Contributed Oral Poster Presentations: Section on Statistics in Marketing-Contributed

Section on Statistics in Marketing

Chair(s): Lan Xue, Oregon State University

Section on Statistics in Marketing

- Prediction of Opening Weekend Box Office Performance-14 ✦Animesh Mitra,
- Effective-Experience Model for Analyzing Data Given by 15 Age and Period for Food/Dish Preference-+Nobutane Hanayama, Shobi University

439

Contributed Oral Poster Presentations: Section on Statistics in Sports-Contributed Section on Statistics in Sports

Chair(s): Lan Xue, Oregon State University

Section on Statistics in Sports

- The Effect of 'Freebies' on Runs Allowed and Winning 16 in NCAA Division I Baseball-+ Daniel Mundfrom. Eastern Kentucky University; Michelle L. Smith, Eastern Kentucky University
- Effect of Pressure on PGA Golfer's Performance-17 ◆ Jeffrey Wu, Eastside High School; Russell Zaretski, University of Tennessee; Yunfeng Dai, University of Florida
- Does Fast-Paced Offense Pay off in the NFL?-+Masaru 18 Teramoto, University of Utah; Chad L. Cross, Nevada State College; Vincent J. Dalbo, Central Queensland University
- Analysis of Bowling Effectiveness in Twenty20 Cricket-19 ◆Ananda Manage, Sam Houston State University; Yang Liu, Baylor Scott & White Healthcare

440

CC-4B

Contributed Oral Poster Presentations: Section on Teaching of Statistics in the Health Sciences—Contributed

Section on Teaching of Statistics in the Health Sciences Chair(s): Lan Xue, Oregon State University

Section on Teaching of Statistics in the Health Sciences

- 20 Measurement Error in a Bivariate Model-Application in Nutrition— Hui Lin, DuPont Pioneer
- PowerPoint Macro-Enabled Shows for Computer 21 Tutorials-+ David Groh, Good Samaritan College
- 22 An Application of Joint Hypothesis Testing in a Randomized Clinical Trial-+Nicole Zimmerman,

● Themed Session ■ Applied Session ◆ Presenter CC-Washington State Convention Center S-Sheraton Seattle GH-Grand Hyatt TCC-The Conference Center

Cleveland Clinic; Edward Mascha, Cleveland Clinic; Negmeldeen Mamoun, Cleveland Clinic

441

CC-4B

Contributed Oral Poster Presentations: Social Statistics Section—Contributed

Social Statistics Section

Chair(s): Lan Xue, Oregon State University Social Statistics Section

- 23 Estimations of the Roman Life Expectancy Using Ulpian¥s Table—◆ Peter Pflaumer,
- 24 Group-Level Outcomes in Multi-Level Designs: An Empirical Comparison of Analysis Strategies—✦ Jeffrey Kromrey, University of South Florida; V. Lynn Foster-Johnson, Dartmouth College
- 25 Cross-Validation on Network Models-✦Beau Dabbs, Carnegie Mellon University
- 26 Modified Peters-Belson: Bias in Treatment-Prognostic Score Interaction—✦Josh Errickson, University of Michigan
- 27 Latent Space Modeling Approach for Temporal Networks—✦ Samrachana Adhikari, Carnegie Mellon University; Brian Junker, Carnegie Mellon University
- 28 Modeling the Impact of a School-Based Optometry Intervention on Longitudinal Academic Performance Measures—✦Erin Lindsey Duffy, UCLA; Rebecca Dudovitz, UCLA; David Elashoff, UCLA
- 29 Measurement Error and Penalized Likelihoods for Variable and Factor Selection in Factor Analysis—✦ Alana Unfried, North Carolina State University; Dennis Boos, North Carolina State University; Leonard Stefanski, North Carolina State University

442 CC-4B Contributed Oral Poster Presentations: Section on Statistical Consulting—Contributed

Section on Statistical Consulting

Chair(s): Lan Xue, Oregon State University Section on Statistical Consulting

- 30 Effect Size Measures and Meta-Analysis for Alternating Treatment Single-Case Design Data—✦Leann Long, West Virginia University; Mathew Bruckner, West Virginia University; Regina Carroll, West Virginia University; George Kelley, West Virginia University
- 31 Case Study: Improved Statistical Exploration and Analytics of Categorical Survey Data Related to Food Safety—✦Andy Mauromoustakos, University of Arkansas; Phil Crandall, University of Arkansas; Corliss Obryan, University of Arkansas; Kevin Thompson, University of Arkansas
- 32 Rank-Based Statistical Methods for Longitudinal Studies—✦Raymond Hoffmann, Medical College of Wisconsin

33 An Effective Strategy for Initializing the EM Algorithm in Finite Mixture Models—✦Semhar Michael, The University of Alabama; Volodymyr Melnykov, The University of Alabama

443

Contributed Oral Poster Presentations: Section on Statistical Education—Contributed Section on Statistical Education

Chair(s): Lan Xue, Oregon State University

Section on Statistical Education

- 34 Prediction of True Scores from Observed Scores and Ancillary Data—◆Lili Yao, Educational Testing Service; Shelby Haberman, Educational Testing Service; Sandip Sinharay, CTB
- 35 The What, Why, and How of Guided Inquiry Exercises (GIEs)→Kenneth Brown, College of San Mateo
- 36 Applied Statistics at Penn State Online: Maximizing the Peer Review of Teaching—✦Mosuk Chow, Penn State; Glenn Johnson, Penn State; James L. Rosenberger, Penn State
- 37 An Examination of the Factors Affecting the Efficacy of the Jumbo-Hybrid Model for Introductory Statistics Courses—✦Robin Jeffries, California State University at Chico; Kathy Gray, California State University at Chico
- 38 Classroom Demonstration: Data Visualization in Introductory Statistics Classes—-Maps and Bubble Charts—✦Eric Suess, California State University at East Bay
- 39 Lexical Ambiguity in Statistics: The Interaction Between Normal and Average—✦ Neal Rogness, Grand Valley State University; Chao Beatrice Zhang, University of Georgia; Diane Fisher, University of Louisiana at Lafayette; Jennifer Kaplan, University of Georgia
- 40 Student-Designed Data-Oriented Class Projects for a Forensic Science Course—✦Elizabeth J. Malloy, American University; Laurel MacMillan, American University; James E. Girard, American University; Richard Bennett, American University
- 41 Comparison Between Face-to-Face and Online Teaching in Statistics—✦ Shalima Zalsha, Sam Houston State University; Ferry Butar Butar, Sam Houston State University
- 42 Teaching Graduate-Level Statistics Courses in a Hybrid Format—✦Lisa Kay, Eastern Kentucky University

444

CC-4B

CC-4B

Contributed Oral Poster Presentations: Government Statistics Section—Contributed Government Statistics Section

Chair(s): Lan Xue, Oregon State University

- Government Statistics Section
- 43 The Political Districting of Kuwait: Heuristic Approaches—

CC-4B

◆ Shafiqah Alawadhi, Kuwait University; Rym Mahallah, Kuwait University

- Three Elections and Three Tests: Applying Electoral 44 Forensics to the Rajapaksa Era in Sri Lanka-◆Ole Forsberg, Oklahoma State University
- The Analysis of Pilot Survey Data for the 2020 Rolling 45 Census in Statistics Korea-♦KyungMi Kim, Statistics Korea
- 46 Education and Child Development Research at NORC-◆ Stephen Cohen, NORC at the University of Chicago; Jake Bartolone, NORC at the University of Chicago; Tom Hoffer, NORC at the University of Chicago; Michael Yang, NORC at the University of Chicago; Marie Halverson, NORC at the University of Chicago
- Community Development Stakeholder Data: Exploring 47 Economic Inclusion and Emerging Issues Using Diffusion Indexes—♦ Barbara Robles, Board of Governors of the Federal Reserve System; Kelly Edmiston, Federal Reserve Bank of Kansas City
- Consumer Use of Mobile Financial Services: Results from 48 the 2012–2015 Reports–✦Alexandra Brown, Federal Reserve Board of Governors
- Maternal Demographic Trends for Five Metropolitan 49 Atlanta Counties, 1968–2013–♦Clinton J. Alverson, CDC/ONDIEH/NCBDDD; Michael J. Atkinson, CDC/ ONDIEH/NCBDDD
- 50 Community Credit: A New Perspective on America's Communities—✦ Kausar Hamdani, Federal Reserve Bank of New York
- Conditional AIC Under Covariate Shift with Application 51 to Small-Area Prediction-♦Yuki Kawakubo; Shonosuke Sugasawa, The University of Tokyo; Tatsuya Kubokawa, The University of Tokyo
- Visualizing the Suburban Poor: Who Are They?-52 ◆ Eunjoo Jeung, University of Nebraska - Omaha; Jace Crist, University of Nebraska - Omaha; Venkata Sesha Raghava Gorajala, University of Nebraska - Omaha; B. Shine Cho, University of Nebraska - Omaha; Jonah Williams, University of Nebraska - Omaha
- Time Series Analysis in UK Office for National Statistics-53 ◆ Ping Zong, UK Office for National Statistics; Duncan Elliott, Office for National Statistics; Tariq Aziz, UK Office for National Statistics; Jennifer Davis, UK Office for National Statistics; Cathy Jones, UK Office for National Statistics
- 54 A Study on Program Evaluation via Difference-in-Difference Approach→Heungsun Park, Hankuk University of Foreign Studies; Bonyong Koo, LIG Insurance

445

Contributed Oral Poster Presentations: Survey Research Methods Section—Contributed Survey Research Methods Section

Chair(s): Lan Xue, Oregon State University

Survey Research Methods Section

- 55 Examples of Singletons for Which Variance Software Fix-Ups Are Not Adequate -+ Iris Shimizu, National Center for Health Statistics; Roberto Valverde, National Center for Health Statistics
- 56 Use of Smartphones as a New Survey Mode: A Feasibility Study-+Shaohua Hu, CDC; Naomi Freedner-Maguire, ICF International; James Dayton, ICF International; Linda Neff, CDC
- Better Mean Estimation After Post-Stratification → Jesse 57 Frey, Villanova University; Timothy Feeman, Villanova University
- 58 Targeted Sampling, Mixed Mode, Incentives, and Paying for Completion: What Works for Reaching Hard-to-Survey Low-Income Households with Civil Legal Needs?-◆ Danna Moore, Washington State University Social & Economic Science Research Center: Arina Gertseva, Social & Economic Sciences Research Center; Nathan Palmer, Social & Economic Sciences Research Center
- Resident Physician's Knowledge and Attitudes Toward 59 Biostatistics and Research Methods Concepts—♦ Bahaa Abaalkhail, King Abdulaziz University; Sami Alzahrani, King Abdulaziz University
- Adjusting for Effects of Survey Mode Difference Across 60 a Longitudinal Mixed-Mode Study-+ Heather Kitada, Oregon State University; Virginia Lesser, Oregon State University; Lan Xue, Oregon State University
- 61 Sampling Allocation Strategies for the Redesigned National Health Interview Survey (NHIS)-+Van Parsons, National Center for Health Statistics; Erin Dienes, National Center for Health Statistics
- Making Better Decisions in Item Selection for 62 Computerized Adaptive Testing – ♦ Hua-Hua Chang, University of Illinois; Hyeon-Ah Kang, University of Illinois at Urbana-Champaign
- 63 Semiparametric Estimation for Generalized Linear Models with Missing Covariates-+Yinan Fang, Iowa State University; Jae-kwang Kim, Iowa State University
- A Dynamic Systems Approach to Patterns of Affect 64 and Cognitive Difficulty in Interviewer-Respondent Interactions-♦Matt Jans, UCLA
- Health Care Access for Adults with Disabilities-65 ✦Frances Chevarley, AHRQ; Amy Taylor, AHRQ
- 66 Using Calibration Training to Improve the Reliability of Conversational Interviewing-+William Mockovak, Bureau of Labor Statistics; Morgan Earp, Bureau of Labor Statistics: Alice Yu, Bureau of Labor Statistics
- 67 Box-Cox Transformed Linear Mixed Models for Small-Area Estimation→Shonosuke Sugasawa, The University of Tokyo; Tatsuya Kubokawa, The University of Tokyo

● Themed Session ■ Applied Session ◆ Presenter CC-Washington State Convention Center S-Sheraton Seattle GH-Grand Hyatt TCC-The Conference Center

448

- 68 The Accuracy of a National Generalized Variance Function for Subnational Estimation—✦ Philip Lee, RTI International; Bonnie Shook-Sa, RTI International; Marcus Berzofsky, RTI International; Lynn Langton, Bureau of Justice Statistics; Michael Planty, Bureau of Justice Statistics
- 69 Developing Generalized Variance Functions for Estimates of Recidivism Rates—✦Karol Krotki, RTI International; Marcus Berzofsky, RTI International; David Heller, RTI International
- 70 Income Interpolation from Categories Using a Percentile-Constrained Inverse-CDF Approach—♦George Couzens, RTI International; Marcus Berzofsky, RTI International; Kimberly Peterson, RTI International
- 71 Factors Associated with Change in Retrospective Reports of Life Events—✦ Mary Beth Ofstedal, University of Michigan; William Chopik, University of Michigan; Jacqui Smith, University of Michigan
- 72 Weighting Approach for a 2014 Statewide Dual Frame RDD Survey—✦Liza Nirelli McNamee, University of Idaho ; Monica Reyna, University of Idaho ; Priscilla Salant, University of Idaho; J.D. Wulfhorst, University of Idaho
- 73 A Data Management Model for Multinational Surveys Toward Meta-Analysis—Maureen Kelly, RTI International; ✦ Annette Green, RTI International; Safaa Amer, RTI International
- 74 A Practical Balancing for a Random Sample from a Finite Population by Systematic Selection—✦ Hee-Choon Shin, National Center for Health Statistics; Jibum Kim, Sungkyunkwan University
- 75 On the Use of Recursive Residuals in Small-Area Estimation—✦Yahia S. El-Horbaty, University of Southampton/Helwan University

446

CC-4B

Contributed Oral Poster Presentations: International Chinese Statistical Association— Contributed

International Chinese Statistical Association

Chair(s): Lan Xue, Oregon State University

International Chinese Statistical Association

76 Testing Equality of Average Cost-Effectiveness Ratios in Multiple Treatments—**◆Tsai-Yu Lin, Feng Chia University; Chi-Rong Li, Chung Shan Medical University**

447

CC-4B

Contributed Oral Poster Presentations: Statistical Society of Canada—Contributed SSC

Chair(s): Lan Xue, Oregon State University **SSC**

77 Ties in the National Hockey League: An Overtime Bonus—
 ◆ Paramjit Gill, The University of British Columbia

Contributed Oral Poster Presentations: Section for Statistical Programmers and Analysts— Contributed

CC-4B

CC-4B

Section for Statistical Programmers and Analysts

Chair(s): Lan Xue, Oregon State University

Section for Statistical Programmers and Analysts

78 Jury Simulation— Catherine Durso, University of Denver

449

SPEED: Topics in Genetics and Biopharmaceutical Applications, Part 2— Contributed

Section on Statistics in Genomics and Genetics, Biometrics Section, Biopharmaceutical Section, WNAR

Chair(s): Duo Jiang, Oregon State University

Section on Statistics in Genomics and Genetics

1 Error Bounds of L1 Penalized Estimator for High-Dimensional Support Vector Machine—◆Bo Peng, University of Minnesota; Lan Wang, University of Minnesota; Yichao Wu, North Carolina State University

Biopharmaceutical Section

- 2 Unified Approach to Variable Selection in Missing Data via Least Squares Approximation—◆ Eric Reyes; Cody Roberts, Rose-Hulman Institute of Technology
- 3 Variable Selection in Linear Models—✦Ondrej Blaha, LSU Health Sciences Center; Julia Volaufova, LSU Health Sciences Center; Lynn Roy LaMotte, LSU Health Sciences Center

Section on Statistics in Genomics and Genetics

4 Incorporating ENCODE Information into SNP-Based Phenotype Prediction—✦Yue-Ming Chen, The University of Texas at Houston; Peng Wei, The University of Texas School of Public Health

WNAR

6

5 Genome-Wide Haplotypic Testing in a Finnish Cohort Identifies a Novel Association with Low-Density Lipoprotein Cholesterol—◆Qian Zhang, University of Washington; Sharon Browning, University of Washington; Brian Browning, University of Washington

Section on Statistics in Genomics and Genetics

Prediction of Subcellular Locations for Fungal Proteins—
James Munyon, Youngstown State University; Sepideh Khavari, Youngstown State University; Guang-Hwa Chang, Youngstown State University; Xiangjia Min, Youngstown State University

Biopharmaceutical Section

7 Unconditional Exact Tests for Binomial Proportions in the Group Sequential Setting—◆Navneet Hakhu, Axio Research; Scott Emerson, University of Washington

Section on Statistics in Genomics and Genetics

8 The Q-MFG Test: A Linear Mixed Effect Model to Detect

Maternal-Offspring Genetic Effects—✦Michelle M. Creek, UCLA; Eric M. Sobel, UCLA; Janet S. Sinsheimer, UCLA

Biopharmaceutical Section

- Misclassification of the Strata in Stratified Randomized 0 Clinical Trials in Diabetic Study-+Anjun Cao, Johnson & Johnson
- A New Statistical Test of Null Effect in Treatment 10 Response—✦Lin Taft, Indiana University Richard M. Fairbanks School of Public Health; Changyu Shen, Indiana University

Section on Statistics in Genomics and Genetics

11 MvGST: Multivariate and Directional Gene Set Testing-◆John Stevens, Utah State University; Dennis Mecham, Utah State University: Garrett Saunders, Brigham Young University - Idaho; S. Clay Isom, Utah State University

Biopharmaceutical Section

Quality-Adjusted Survival Analysis: An Application to 12 a Phase III Randomized Study in Multiple Myeloma-◆ Suddhasatta Acharyya, Novartis Pharmaceuticals; Ashok Panneerselvam, Novartis Pharmaceuticals; Sofia Paul, Novartis Pharmaceuticals

Biometrics Section

13 Tail-Based Robust Test to Detect Gene Differential Expression in RNA-Seq Data-+Jiong Chen, MD Anderson Cancer Center; Jianhua Hu, MD Anderson **Cancer Center**

Biopharmaceutical Section

- Dose Escalation with Over-Dose and Under-Dose Control 14 in Phase I/II Clinical Trials-+Zhengjia Chen, Emory University; Ying Yuan, MD Anderson Cancer Center; Zheng Li, Emory University; Michael Kutner, Emory University; Taofeek Owonikoko, Emory University; Walter J. Curran, Emory University; Fadlo Khuri, Emory University; Jeanne Kowalski, Emory University
- Tipping Point Analysis for Tolvaptan Clinical Study in 15 Patients with ADPKD-+Junfang Li; John Ouyang, Otsuka ; Matilda Hsieh, Otsuka
- Missing Data Methods When Analyzing a Phase III Trial 16 in an Orphan Indication-✦Changlu Liu, Novartis; Mark Baillie, Novartis; Melanie Wright, Novartis; Mouna Akacha, Novartis
- A Simulation Study of Bias Due to Missing Longitudinal 17 Data-+ Katherine Kirkwood, Icahn School of Medicine at Mount Sinai; Michael Parides, Icahn School of Medicine at Mount Sinai
- 18 Bayesian Semiparametric Analysis of Recurrent Events Data: Investigating Risk Factors for Cardiovascular Disease Changes Over Event History-◆Li-An Lin, The University of Texas Health Science Center; Sheng Luo, The University of Texas Health Science Center; Barry R. Davis, The University of Texas Health Science Center

Statistics to Evaluate Biomarkers in Predicting Residual 19 Cardiovascular Risk in a Case-Cohort Study-+Warren Bao, Pfizer Inc.; Rana Fayyad, Pfizer Inc.; Sarah Young, Pfizer Inc.; Peter Ganz, San Francisco General Hospital/ University of California

Biometrics Section

Model Selection for mRNA Counts-+Burcin Simsek, 20 University of Pittsburgh; Satish Iyengar, University of Pittsburgh

Contributed Poster Presentations 3:05 p.m.—3:50 p.m.

450

CC-4B

SPEED: Bayesian Models and Inference, Part 2—Contributed

Section on Bayesian Statistical Science, Mental Health Statistics Section, Section on Statistics and the Environment

Chair(s): Jianfei Zheng,

Section on Bayesian Statistical Science

- The Validity of Bayesian Information Criteria in Misspecified 1 Models-+Yoichi Miyata, Takasaki City University of Economics
- Bayes Factor Approaches for Hypothesis Testing in 2 ANOVA Models-♦Min Wang, Michigan Techonlogical University

Section on Statistics and the Environment

- 3 An Integrated Population Dynamics Model of North-American Mourning Doves Using Band-Recovery and Harvest Surveys-+Mark Otto, Fish and Wildlife Service
- Bivariate Left-Censored Bayesian Model for Predicting 4 Exposure: Preliminary Analysis of Worker Exposure During the Deepwater Horizon Oil Spill → Caroline Groth, University of Minnesota; Sudipto Banerjee, UCLA; Gurumurthy Ramachandran, University of Minnesota; Mark R. Stenzel, Exposure Assessment Applications, LLC; Dale P. Sandler, National Institute of Environmental Health Sciences; Aaron Blair, National Cancer Institute; Richard K. Kwok, National Institute of Environmental Health Sciences; Patricia Stewart, Stewart Exposure Assessments, LLC; Lawrence S. Engel, The University of North Carolina at Chapel Hill

Section on Bavesian Statistical Science

- 5 Empirical Comparison of the Frequentist and Bayesian Inferences in (Zero-One Inflated) Beta Regression-◆ Evercita Eugenio, University of Notre Dame; Fang Liu, University of Notre Dame
- 6 Exploring Factor Analysis for Dimension Reduction in the Context of Traits on a Phylogenetic Tree—♦ Max Tolkoff; Marc A. Suchard, UCLA

- Themed Session Applied Session ◆ Presenter CC-Washington State Convention Center S-Sheraton Seattle GH-Grand Hyatt TCC-The Conference Center
- Bayesian Inference of Evolutionary History of 7 Populations/Species Based on Importance Sampling of Gene Trees-+Yujin Chung,

Quality and Productivity Section

Bayesian Modeling for Change-Points Detection in Longitudinal Clinical Proteomics Experiments-+Xia Wang, University of Cincinnati

Section on Bayesian Statistical Science

- Order-Invariant Prior Specification in Bayesian Factor 9 Analysis— Dennis Leung, University of Washington; Mathias Drton, University of Washington
- A Bayes Interpretation of Stacking for M-Open Settings-10 ✦Tri Le, University of Nebraska - Lincoln; Bertrand Clarke, University of Nebraska - Lincoln
- **Bayesian Species Delimitation Combining Multiple Genes** 11 and Traits in a Unified Framework-+Claudia Solis-Lemus, University of Wisconsin - Madison; Cecile Ane, University of Wisconsin - Madison; L. Lacey Knowles, University of Michigan
- Group Elicitation for Bayesian Prior→Grace Zhang, 12 Merck; Faiz Ahmad, GSK; Timothy H. Montague, GlaxoSmithKline
- Degree, Curvature, and Mixing of Random Walks on the 13 Phylogenetic Subtree-Prune-Regraft Graph and What It Tells Us About Phylogenetic Inference via MCMC-◆ Frederick Matsen, Fred Hutchinson Cancer Research Center; Chris Whidden, Fred Hutchinson Cancer **Research Center**
- Model Selection Criteria for Misspecified Quantile 14 Regression Models in High Dimensions—✦Alexander Giessing, University of Michigan; Xuming He, University of Michigan
- Bayesian Inference for Truncated and Interval-Valued 15 Regression Models-+Alicia Lloro, FDIC; Phillip Li, Office of the Comptroller of the Currency
- 16 Robust Bayesian Inference via Coarsening-+Jeffrey Miller, Duke University; David Dunson, Duke University

Section on Statistics and the Environment

Application of a Hierarchical Model to Paleoenvironmental 17 Time Series with Latent Times—+Aaron Springford, Queen's University at Kingston; David J. Thomson, Queen's University at Kingston

Section on Bayesian Statistical Science

18 Adaptive Weight Function Estimation in Functional Linear Models via Fixed Form Variational Bayes— Bruce Bugbee, MD Anderson Cancer Center; Jeffrey Morris, MD Anderson Cancer Center; Veera Baladandayuthapani, MD Anderson Cancer Center

Mental Health Statistics Section

A Bayesian Model for Multivariate Functional Principal 19 Components Analysis— Kevin Cummins, UC San Diego; Wesley Thompson, UC San Diego

Invited Sessions 4:00 p.m.—5:50 p.m.

451

CC-Ballroom 6ABC

CC-Ballroom 6E

Deming Lecture—Invited

ASA, Deming Lectureship Committee, ENAR, IMS, International Chinese Statistical Association, International Indian Statistical Association, International Society for Bayesian Analysis (ISBA), Korean International Statistical Society, SSC, WNAR, Royal Statistical Society, Statistics Without Borders, Conference on Statistical Practice Steering Committee

Organizer(s): Nancy Gordon,

4:05 p.m.	Reliability: The Other Dimension of Quality— ♦William Meeker, Iowa State University

5:35 p.m. Floor Discussion

452 ■ ● Wald Lecture I—Invited

IMS, Korean International Statistical Society, International Indian Statistical Association

Organizer(s): Antonio Lijoi, University of Pavia

Chair(s): Marie Davidian, North Carolina State University

- 4:05 p.m. Sequential Decision-Making and Personalized Treatment: The Future Is Now!—◆Susan A. Murphy, University of Michigan
- 5:45 p.m. Floor Discussion

Invited Sessions 8:00 p.m.—9:30 p.m.

453

CC-Ballroom 6ABC ASA President's Address and Founders and Fellows Recognition—Invited

ASA, ENAR, IMS, International Chinese Statistical Association, International Indian Statistical Association, International Society for Bayesian Analysis (ISBA), Korean International Statistical Society, SSC, WNAR, Royal Statistical Society, Statistics Without Borders, Conference on Statistical Practice Steering Committee

Organizer(s): David Morganstein, Westat Chair(s): Nathaniel Schenker, ASA

> Statistics: Making Better Decisions-♦ David Morganstein, Westat

GENERAL PROGRAM SCHEDULE

WEDNESDAY AUGUST 12

Session Tag Descriptions

We expect both theme and applied sessions to draw a diverse audience.

• THEME

JSM theme sessions are directly relevant to the JSM 2015 theme, "Statistics: Making Better Decisions." Theme sessions are designed to expand the frontiers of statistical thought, emphasize new directions, and promote interdisciplinary collaboration.

APPLIED

JSM applied sessions have applications at the heart of the presentations. Because these sessions are grounded in applications across many areas of science and engineering, they may involve interdisciplinary work and include presentations by nonstatisticians. Applied sessions vary in scope, ranging from presentations on state-of-the-art statistical methodology applied to real-world problems to those that are tutorial in nature.

JSM hours		9:00 a.m.—6:00 p.m.CC-Upper Pike Street Lobby Seattle Restaurant and Tourism Information Center—Other
7:00 a.m.—6:00 p.m. Speaker Management Room	CC-604	2:30 p.m.—9:00 p.m.CC-4B Exhibitor Move Out—Other
7:30 a.m.—4:30 p.m. JSM Main Registration	CC-Atrium Lobby	
7:30 a.m.—6:00 p.m. Cyber Center	CC-Atrium Lobby	Committee/Business Meetings & Other Activities
7:30 a.m.—4:30 p.m. ASA Membership/Help Desk/Press Desk	CC-Atrium Lobby	7:00 a.m.—8:30 a.m. S-Aspen Scientific and Public Affairs Committee Business Meeting
8:00 a.m.—2:30 p.m. Exhibitor Lounge	CC-4B	Chair(s): Jerry Reiter, Duke University
8:00 a.m.—6:30 p.m. JSM Luggage Storage	CC-454	7:00 a.m.—8:30 a.m. CC-309 Conference on Statistical Practice Steering Committee Business Meeting (Closed) Chair(s): Jim Rutherford, Chevron Oronite Company, LLC
8:00 a.m.—2:30 p.m. JSM Career Service	CC-4A	7:00 a.m.—8:30 a.m. S-University Working Group on Media Training for Statisticians
9:00 a.m.—2:30 p.m. EXPO 2015	CC-4B	Chair(s): Rob Santos, The Urban Institute 7:00 a.m.—8:30 a.m. S-Columbia
9:00 a.m.—2:30 p.m. ASA Marketplace	CC-4B	Working Group on Prioritizing the Statistics Education Research Agenda (Closed)
9:00 a.m.—2:30 p.m. American Statistical Association Booth #50	CC-4B	Chair(s): Ronald Wasserstein, ASA 7:30 a.m.—9:00 a.m. S-Virginia

● Themed Session ■ Applied Session ◆ Presenter CC-Washington State Convention Center S-Sheraton Seattle GH-Grand Hyatt TCC-The Conference Center

Statistics Surveys Editors Meeting Organizer(s): Elyse Gustafson, IMS; Elyse Gustafson, IMS	1:30 p.m.— CC-4B, Spotlight Seattle Popcorn Break, Sponsored by XLSTAT
8:00 a.m.—4:00 p.m. S-Redwood A Meeting Within a Meeting (MWM) Statistics Workshop for Math and Science Teachers: Day 2 (Closed) Chair(s): Katherine Halvorsen, Smith College	3:00 p.m.—3:30 p.m. S-Grand Ballroom D Lifetime Data Analysis Interest Group Meeting Chair(s): Mei-Ling Ting Lee, University of Maryland
8:00 a.m.—4:00 p.m. S-Redwood B Beyond AP Statistics (BAPS) Workshop Chair(s): Roxy Peck, California Polytechnic State University	5:00 p.m.—6:30 p.m.S-Willow BSection on Statistics and the Environment MixerChair(s): Catherine Calder, The Ohio State University
8:30 a.m.—10:30 a.m. S-Boren Diversity in Statistics Mentoring Program (Closed)	6:00 p.m.—7:00 p.m. S-Willow A PStat/GStat Reception Chair(s): Donna LaLonde, ASA
Chair(s): Sydeaka Watson, The University of Chicago 8:30 a.m.—12:00 p.m. S-Seneca NISS/ASA/IMS Writing Workshop Chair(s): Keith Crank, Retired	6:00 p.m.—7:30 p.m. S-Grand Ballroom B Section on Statistical Education Business Meeting Chair(s): William Notz, The Ohio State University
10:00 a.m. CC-4B, Spotlight Seattle JSM Coffee House	6:00 p.m.—7:30 p.m. CC-303 2015 JSM Program Committee/Committee on Meetings Appreciation Reception (By Invitation Only) Chair(s): TBD TBD,
10:00 a.m.—11:00 a.m. S-University Advisory Committee on Continuing Education Debriefing Chair(s): Steven McKay, ASA	6:00 p.m.—8:00 p.m. S-Grand Ballroom D Survey Research Methods Business Meeting Chair(s): Michael Elliott, University of Michigan
11:00 a.m.—12:30 p.m.S-Willow BJSM Docent Orientation (Closed)S-Willow BChair(s): Mary Kwasny, ASA BoardS-Willow B	6:00 p.m.—9:00 p.m. S-Grand Ballroom C ICSA General Member Meeting Organizer(s): Zhezhen Jin, Columbia University
12:00 p.m.—1:30 p.m. S-Virginia Working Group on Getting Information About Careers in Statistics into High School Statistics Classes (Closed) Chair(s): Anna Nevius, ASA	6:00 p.m.—9:00 p.m. S-Aspen ADSWG Face-to-Face Meeting Organizer(s): Zoran Antonijevic
12:00 p.m.—2:00 p.m. CC-309 ENAR 2016 Spring Meeting Planning Luncheon (By Invitation Only)	Continuing Education (Added Fee)
Organizer(s): Jianwen Cai, ENAR; Jose' Pinheiro, ENAR	
12:30 p.m.—2:00 p.m. S-University NISS/ASA/IMS Writing Workshop	CE_27T Introducing the SAS BCHOICE Procedure for Bayesian Choice Models (ADDED FEE) 8:00 a.m.—9:45 a.m. S-Grand Ballroom A
Chair(s): Keith Crank, Retired 12:30 p.m.—2:00 p.m. TCC-102 IASA Pariana Editors Masting (Closed)	ASA, SAS Instructor(s): Amy Shi, SAS Institute
JASA Reviews Editors Meeting (Closed) Chair(s): David van Dyk, Imperial College London 12:30 p.m.—2:00 p.m. S-Aspen	CE_28T Introduction to Data Mining with CART Classification and Regression Trees (ADDED FEE)
Committee on Meetings Business Meeting (Closed) Chair(s): Xuming He, University of Michigan	8:00 a.m.—9:45 a.m. S-Grand Ballroom B ASA, Salford Systems Instructor(s): Kaitlin Onthank; Ling Chen

● Themed Session ■ Applied Session ◆ Presenter CC-Washington State Convention Center S-Sheraton Seattle GH-Grand Hyatt TCC-The Conference Center

CE_29T Predicting the Future Course of a '	Trial (ADDED FEE)	CE_37T	
8:00 a.m.—9:45 a.m.	S-Willow A	Interactive Model Building in JMP Pro (ADDED FEE)	
ASA, Cytel Inc.		3:00 p.m.—4:45 p.m. S-Grand Ballro	om A
Instructor(s): Cyrus Mehta, Cytel Inc.		ASA, SAS	
		Instructor(s): Mia Stephens, SAS Institute; Clay Barker, SAS In	stitute
CE_30T		Michael Crotty, SAS Institute	
Enter a Data Science Competition.	You Don't Need to Be an	CE 20T	
Expert! (ADDED FEE)	S-Grand Ballroom B	CE_38T Improve Your Regression with Modern Regression Ana	Incio
8:00 a.m.—9:45 a.m. ASA, Salford Systems	S-Grand Ballfoorn B	Techniques: Linear, Logistic, Nonlinear, Regularized, O	
-		LARS, LASSO, Elastic Net, MARS, TreeNet Gradient	п о ,
Instructor(s): Kaitlin Onthank; Ling Ch	len	Boosting, Random Forests (ADDED FEE)	
CE_31T		3:00 p.m.—4:45 p.m. S-Grand Ballro	oom B
Analyzing Item Responses with the	IPT Procedures An	ASA, Salford Systems	
Introduction with Applications (AI		Instructor(s): Kaitlin Onthank; Ling Chen	
10:00 a.m.—11:45 a.m.	S-Grand Ballroom A		
ASA, SAS		CE_39T	
Instructor(s): Xinming An, SAS Institu	te	Multilevel and Mixed Models in Stata (ADDED FEE)	
			llow A
CE_32T		ASA, Stata	
Applied Data Mining Analysis: A S	tep-by-Step Introduction	Instructor(s): Bill Rising	
Using Real-World Data Sets (ADD			
10:00 a.m.—11:45 a.m.	S-Grand Ballroom B		
ASA, Salford Systems			
Instructor(s): Kaitlin Onthank; Ling Ch	nen	Roundtables with Coffee	
CE 22T		7:00 a.m.—8:15 a.m.	
CE_33T Modern Dose Escalation Trial Des	ions for Oncology in Fast		
(ADDED FEE)	igns for Oneology in Lust		
10:00 a.m.—11:45 a.m.	S-Willow A	454 CC- Ballroo	m 6
ASA, Cytel Inc.		Section on Physical and Engineering Science	ces
Instructor(s): Lingyun Liu, Cytel Inc.		A.M. Roundtable Discussion (Added fee)	
		Section on Physical and Engineering Sciences	
CE_34T		Organizer(s): Ananda Sen, University of Michigan	
Practical Finite Mixture Modeling	with SAS (ADDED FEE)	WL01 Infusing Bayesian Thinking in Collaborative	
1:00 p.m.—2:45 p.m.	S-Grand Ballroom A	Projects—◆Alyson Wilson, North Carolina St	ate
ASA, SAS		University	
Instructor(s): Dave Kessler, SAS Institu	ite		
CE_35T		455 CC- Ballroo	m 6
Evolution of Classification: From 1	Logistic Regression and	Health Policy Statistics Section A.M.	
Decision Trees to Bagging/Boosti		Roundtable Discussion (Added fee)	
(ADDED FEE)		Health Policy Statistics Section	
1:00 p.m.—2:45 p.m.	S-Grand Ballroom B	Organizer(s): Frank Yoon, Mathematica Policy Research	
ASA, Salford Systems		WL02 Using Electronic Health Records to Enhance H	ealth
Instructor(s): Kaitlin Onthank; Ling Ch	nen	Policy Research—✦Thomas E. Love, Case We Reserve University	
CE_36T			
Power and Sample-Size Analysis in	Stata (ADDED FEE)		
1:00 p.m.—2:45 p.m.	S-Willow A		
ACA Chata			
ASA, Stata			

Instructor(s): Yulia Marchenko, StataCorp LP

● Themed Session 📱 Applied Session 🔶 Presenter CC-Washington State Convention Center S-Sheraton Seattle GH-Grand Hyatt TCC-The Conference Center

456 CC-Ballroom 6E Section on Statistical Education A.M. Roundtable Discussion (Added fee) Section on Statistical Education Organizer(s): Patricia Humphrey, Georgia Southern University 461 Don't Forget: Quantitative Statistics Courses Are WL03 Very Qualitative—✦Leanna House, Virginia Tech; Scotland Leman, Virginia Tech CC-Ballroom 6E 457 Mental Health Statistics Section A.M. Roundtable Discussion (Added fee) **Mental Health Statistics Section** Organizer(s): Zhehui Luo, Michigan State University **WL04** Applying Item Response Theory to Develop and Improve Patient-Reported Outcome Measures-+ Lan Yu, University of Pittsburgh 458 CC-Ballroom 6E Section on Statistical Learning and Data Mining A.M. Roundtable Discussion (Added fee) Section on Statistical Learning and Data Mining Organizer(s): Howard Bondell, North Carolina State University WL05 A Statistician's Journey to Big Data—+ James Hess, CC-Ballroom 6E 459 Survey Research Methods Section A.M. 462 Roundtable Discussion (Added fee) **Survey Research Methods Section** Organizer(s): Yan Li, University of Maryland Record Linkage: Introductory Overview-+ William WL06 E. Winkler, U.S. Census Bureau CC-Ballroom 6E 460 Section on Teaching of Statistics in the Health Sciences A.M. Roundtable Discussion (Added fee) Section on Teaching of Statistics in the Health Sciences Organizer(s): Amy Nowacki, Cleveland Clinic 8:35 a.m. WL07 Teaching Statistics in a Hybrid or Online Format-♦ Kirk Anderson, Grand Valley State University 9:00 a.m. 9:25 a.m.

Special Presentation 8:30 a.m.—10:20 a.m.

461 CC-4C2 Introductory Overview Lecture: Recent Advances in Machine Learning and Data Mining—Invited

ASA, ENAR, WNAR, IMS, International Chinese Statistical Association, International Indian Statistical Association, Korean International Statistical Society, International Society for Bayesian Analysis (ISBA), Royal Statistical Society, International Statistical Institute, SSC, Section on Statistical Consulting

Organizer(s): Xiaotong Shen, University of Minnesota Chair(s): Annie Qu, University of Illinois at Urbana-Champaign

8:35 a.m.	Heterogeneous Treatment Effects in Digital Experimentation— Matt Taddy , The University of Chicago
9:05 a.m.	Introduction to Statistical Network Analysis— 4 Ji Zhu, University of Michigan
9:35 a.m.	The Multi-Facets of a Data Science Project to Answer: How Are Organs Formed?—◆Bin Yu, UC Berkeley
10:05 a.m.	Floor Discussion

462 CC- Ballroom 6E Late-Breaking Session II: Meeting the Challenges of a Pandemic: The Statistical Aspects of Dealing with Ebola—Invited

ASA, ENAR, IMS, International Chinese Statistical Association, International Indian Statistical Association, International Statistical Institute, International Society for Bayesian Analysis (ISBA), Korean International Statistical Society, Royal Statistical Society, SSC, WNAR, Statistics Without Borders, Scientific and Public Affairs Advisory Committee

Organizer(s): Estelle Russek-Cohen, FDA Chair(s): Boguang Zhen, FDA/CBER

B:35 a.m. Design, Analysis, and Interpretation of Ebola Vaccine Efficacy Trials in West Africa—◆Ira M. Longini, University of Florida; Natalie Dean,
D:00 a.m. Statistical Challenges in Developing Immune

 Correlates to Support Licensure of Ebola Vaccines—
 ◆ Ivan S.F. Chan, Merck Research Laboratories; Kenneth Liu, Merck Research Laboratories; Sheri A. Dubey, Merck Research Laboratories; John Konz, Merck Research Laboratories

9:25 a.m. A Flexible Randomized Clinical Trial for Evaluating Therapeutics for Ebola Disease—✦ Michael Proschan, NIH/NIAID; Lori Dodd, NIAID/NIH

● Themed Session 🔳 Applied Session 🔶 Presenter 🛛 CC-Washington State Convention Center S-Sheraton Seattle 🛛 GH-Grand Hyatt TCC-The Conference Center

9:50 a.m.	Disc: Estelle Russek-Cohen, FDA
10:05 a.m.	Disc: Dionne Price, FDA/CDER

Floor Discussion 10:15 a.m.

Invited Sessions 8:30 a.m.—10:20 a.m.

463

CC-607

Markov Chain Monte Carlo for
Contemporary Statistical Applications—Invited
International Society for Bayesian Analysis (ISBA), Conference on Statistical Practice Steering Committee, Section on Bayes- ian Statistical Science
Organizer(s): James M. Flegal, UC Riverside
Chair(s): James M. Flegal, UC Riverside

- Toward Efficient MCMC for Some High-8:35 a.m. Dimensional Latent Variable Models-+Murali Haran, Penn State
- An Unbiased and Scalable Monte Carlo Method for 9:00 a.m. Bayesian Inference for Big Data—+ Murray Pollock, University of Warwick; Paul Fearnhead, Lancaster University; Adam Michael Johansen, University of Warwick; Gareth O. Roberts, University of Warwick
- Parallelization of MCMC Algorithms-+Natesh 9:25 a.m. Pillai, Harvard University; Guillaume Basse, Harvard University; Aaron Smith, University of Waterloo; Ben Calderhead, Imperial College London
- High-Dimensional MCMC Output Analysis-9:50 a.m. ◆Galin Jones, University of Minnesota; Dootika Vats, University of Minnesota; James M. Flegal, **UC** Riverside
- Floor Discussion 10:15 a.m.

464 **CC-608** Power Priors: Past and Present—Invited

ENAR, Section on Bayesian Statistical Science, International Society for Bayesian Analysis (ISBA)

Organizer(s): Fang Chen, SAS Institute Chair(s): Fang Chen, SAS Institute

- 8:35 a.m. The Power Prior in Bayesian Designs of Clinical Trials—**♦** Ming-Hui Chen, University of Connecticut
- The Power Prior: Theory and Applications-9:00 a.m. ◆Joseph Ibrahim, The University of North Carolina; Ming-Hui Chen, University of Connecticut; Fang Chen, SAS Institute; Yeongjin Gwon, University of Connecticut

9:25 a.m.	Borrowing from Historical Data in Clinical Trials: Power Priors and Alternative Methods of Borrowing—✦Scott M. Berry, Berry Consultants
9:50 a.m.	Disc: Beat Neuenschwander, Novartis Pharma AG
10:15 a.m.	Floor Discussion

465

CC-610

Post-Selection Inference—Invited

IMS, International Indian Statistical Association Organizer(s): Jonathan Taylor, Stanford University

Chair(s): Jonathan Taylor, Stanford University

- Inference Conditional on Model Selection with a 8:35 a.m. Focus on Procedures Characterized by Quadratic Inequalities — Joshua Loftus, Stanford University 9:00 a.m. Phase Transitions for High-Dimensional Clustering University of Chicago; Jiashun Jin, Carnegie Mellon University; Wanjie Wang, University of Pennsylvania Valid Post-Selection Inference—♦Kai Zhang, 9:25 a.m. The University of North Carolina at Chapel Hill; Richard Berk, University of Pennsylvania; Lawrence D. Brown, University of Pennsylvania; Andreas Buja, University of Pennsylvania; Linda Zhao, University of Pennsylvania Reasoning About Uncertainty in High-Dimensional 9:50 a.m. Regression—✦Adel Javanmard, University of Southern California
- Floor Discussion 10:15 a.m.

466 **CC-4C3** Perils and Potentials of Self-Selected Entry to Epidemiological Studies and Surveys-Invited

Royal Statistical Society, Biometrics Section, Section on Statistical Consulting Organizer(s): Peter J. Diggle, Lancaster University

Chair(s): Peter J. Diggle, Lancaster University

- 8:35 a.m. Perils and Potentials of Self-Selected Entry to Epidemiological Studies and Surveys: Part II, Survey Focus—**♦**Thomas A. Louis, Johns Hopkins Bloomberg School of Public Health/U.S. Census Bureau 9:05 a.m. Perils and Potentials of Self-Selected Entry to Epidemiological Studies and Surveys: Part I, Epidemiology Focus—♦ Niels Keiding, University of Copenhagen
- Floor Discussion 9:35 a.m.

● Themed Session 🔳 Applied Session 🔶 Presenter 🛛 CC-Washington State Convention Center S-Sheraton Seattle 🛛 GH-Grand Hyatt TCC-The Conference Center

469

467 CC-611 Statistical Inference for Stochastic Differential Equations—Invited IMS

Organizer(s): Michael S rensen, University of Copenhagen Chair(s): Per A. Mykland, The University of Chicago

- Estimation of Neuronal Hypoelliptic or Elliptic 8:35 a.m. Multi-Dimensional Stochastic Models-+Adeline Samson, Universite Grenoble Alpes; Susanne Ditlevsen, University of Copenhagen; Michele Thieullen, UniversitÈ Pierre et Marie Curie
- MCMC Methods for Inference with High-9:00 a.m. Dimensional SDEs—**♦**Omiros Papaspiliopoulos, ICREA-UPF
- Assessment of Uncertainty in High-Frequency 9:25 a.m. Data: The Observed Asymptotic Variance-Per A. Mykland, The University of Chicago; ◆Lan Zhang, University of Illinois at Chicago
- Bridge Simulation and Estimation for Multivariate 9:50 a.m. Stochastic Differential Equations-+Michael S rensen, University of Copenhagen
- Floor Discussion 10:15 a.m.

468 **CC-4C4** ■ ● The Fifth 'V' in Big Data Is *Variables*— Invited

Section on Statistical Learning and Data Mining, Section on Statistics in Sports, Government Statistics Section, International Indian Statistical Association

Organizer(s): Cynthia Rudin, MIT Chair(s): Tyler McCormick, University of Washington

8:35 a.m.	Graphical Regression—✦Hsin-Cheng Huang, Institute of Statistical Science; Xiaotong Shen, University of Minnesota; Wei Pan, University of Minnesota
8:55 a.m.	Estimating Managing and Coaching Skills Using Counterfactual Analysis of Fantasy Football Data— Kaiser Fung, New York University
9:15 a.m.	Metro Maps of Information— + Dafna Shahaf, Stanford University
9:35 a.m.	Learning Interpretable Classification Rules via Boolean Compressed Sensing—✦Dmitry Malioutov, IBM Research; Kush Varshney, IBM Research; Sanjeeb Dash, IBM Research
9:55 a.m.	Disc: Tian Zheng, Columbia University
10:15 a.m.	Floor Discussion

Causal Inference Meets Big Data—Invited Social Statistics Section, Health Policy Statistics Section, Government Statistics Section, Biometrics Section

Organizer(s): Booil Jo, Stanford University Chair(s): Megan S. Schuler, Penn State

- Causal Interaction in High Dimension-Kosuke 8:35 a.m. Imai, Princeton University; Naoki Egami, The University of Tokyo Validation of Trial Results Using Statistical Learning 8:55 a.m. and Propensity Score Approaches-+Booil Jo, Stanford University; Phil Lavori, Stanford University; Elizabeth Stuart, Johns Hopkins Bloomberg School of Public Health
- Competing Strategies for Estimating Causal Response 9:15 a.m. Surfaces Using Bayesian Nonparametric Models-◆ Jennifer Hill, New York University; Vincent Dorie, New York University
- 9:35 a.m. Causal Inference in a Multidimensional Latent Mediator Model for the Relationship Between Predictive Cues and Neural Acitivty in the Brain's Pain Processing Network— Michael Sobel, Columbia University; Martin A. Lindquist, The Johns Hopkins University
- 9:55 a.m. Disc: Tyler VanderWeele, Harvard University
- Floor Discussion 10:15 a.m.
- 470

CC-612

CC-307

Making Better Decisions via Learning and **Integrating Data Information Without Extensive** Assumptions—Invited

Section on Nonparametric Statistics, SSC

Organizer(s): Naisyin Wang, University of Michigan

Chair(s): Naisyin Wang, University of Michigan

- Analysis of Aggregated Functional Data from 8:35 a.m. Mixed Populations with Application to Energy Consumption— Nancy Heckman, The University of British Columbia; Amanda Lenzi, Technical University of Denmark; Camila de Souza, The University of British Columbia; Ronaldo Dias, University of Campinas; Nancy Garcia, University of Campinas
- 9:00 a.m. Decision-Making in Post Clinical Trials— + Heping Zhang, Yale University
- 9:25 a.m. Estimation and Model Selection in Generalized Additive Partial Linear Models for Correlated Data with Diverging Number of Covariates-+Lan Xue, Oregon State University; Lily Wang, Iowa State University; Annie Qu, University of Illinois at Urbana-Champaign; Hua Liang, The George Washington University

CC-609

● Themed Session 🔳 Applied Session 🔶 Presenter 🛛 CC-Washington State Convention Center S-Sheraton Seattle 🛛 GH-Grand Hyatt TCC-The Conference Center

- Identifying Longitudinal Trends Within EEG 9:50 a.m. Experiments— → Damla Senturk, UCLA; Kyle Hasenstab, UCLA; Donatello Telesca, UCLA; Catherine Sugar, UCLA; Shafali Jeste, UCLA
- Floor Discussion 10:15 a.m.

471

CC-213

CC-2B

Modeling for Marine Ecology and Applications—Invited

Section on Statistics and the Environment

Organizer(s): Margaret Short, University of Alaska - Fairbanks Chair(s): Mevin Hooten, Colorado State University

8:35 a.m.	Integrated Gaussian Processes for Transfer Functions in Fisheries Applications— ♦ Bruno Sanso, UC Santa Cruz
9:05 a.m.	Habitat Management of Benthic Fishes in the Missouri River Using Hierarchical Bayesian Modeling—✦Ali Arab, Georgetown University; Mark L. Wildhaber, U.S. Geological Survey
9:35 a.m.	A Bayesian State Space Model for Movement of Halibut in the Gulf of Alaska—✦Margaret Short, University of Alaska - Fairbanks; Andrew Seitz, University of Alaska Fairbanks School of Fisheries and Ocean Sciences; Julie Nielsen, University of Alaska Fairbanks School of Fisheries and Ocean Sciences; Ani Mikheeva, University of Alaska Institutional Research and Analysis

Floor Discussion 10:05 a.m.

472

Doing Good with Data Viz—Invited

Section on Statistical Graphics, Section on Statistics in Defense and National Security, Government Statistics Section, Statistics Without Borders, Scientific and Public Affairs Advisory Committee

Organizer(s): Naomi B. Robbins, NBR Chair(s): Naomi B. Robbins, NBR

- Represnting Uncertainty in the Statistical Analysis of 8:35 a.m. War Crimes— + Patrick Ball, Human Rights Data Analysis Group Data Visualization Literacy in the Social Sector-9:05 a.m. ✦Jake Porway, DataKind Powerful Visualizations for Understanding Gun 9:35 a.m. Violence, Terrorism, Environmental Issues-+Dino Citraro, Periscopic, Inc.
- 10:05 a.m. Floor Discussion

473

New Challenges in Modern Survival Analysis—Invited

WNAR, International Chinese Statistical Association, Biometrics Section

Organizer(s): Yichuan Zhao, Georgia State University Chair(s): Yichuan Zhao, Georgia State University

- 8:35 a.m. Estimation of Concordance Probability with Censored Regression Models—**◆**Zhezhen Jin, Columbia University; Xinhua Liu, Columbia University 9:00 a.m.
- A Computationally Efficient Method for the Analysis of Big Survival Data-Kevin He, University of Michigan; +Yi Li, University of Michigan; Yanming Li, University of Michigan; Ji Zhu, University of Michigan
- 9:25 a.m. Bias Correction in Subgroup Analysis with Survival Outcomes-+Lu Tian, Stanford University; LJ Wei, Harvard University; Fei Jiang, Harvard University
- Varying-Coefficient Model with High-Dimensional 9:50 a.m. Network-Structured Covariates as Disease Onset Signature— Donglin Zeng, The University of North Carolina; Yuanjia Wang, Columbia University; Xiang Li, Columbia University; Karen Marder, Columbia University

Floor Discussion 10:15 a.m.

Invited Panels 8:30 a.m.—10:20 a.m.

5	474	CC-3B						
		C Decision-Making: Behind Closed						
	Doors—Invited							
	Biopharma	ceutical Section						
	Organizer(s)	: David Kerr, Axio Research						
	Chair(s): Day	vid Kerr, Axio Research						
	Panelists:	◆John M. Lachin, The George Washington University						
		✦Catherine M. Tangen, Fred Hutchinson Cancer Research Center						
		✦KyungMann Kim, University of Wisconsin - Madison						
		◆Stephen L. George, Duke University						
	10:15 a.m.	Floor Discussion						



● Themed Session 🔳 Applied Session 🔶 Presenter 🛛 CC-Washington State Convention Center S-Sheraton Seattle 🛛 GH-Grand Hyatt TCC-The Conference Center

Topic-Contributed Sessions 8:30 a.m.—10:20 a.m.

475

CC-613

Analysis—Topic-Contributed ENAR, Biometrics Section, International Indian Statistical Association

Recent Progress in Longitudinal Data

Organizer(s): Hongyuan Cao, University of Missouri - Columbia Chair(s): Colin O. Wu, NIH

8:35 a.m.	Regression Analysis of Longitudinal Data with Informative and Recurrent Episode Observation
	Processes—◆Jianguo Sun, University of Missouri
8:55 a.m.	Modeling Repeated Labor Curves in Consecutive

- 8:55 a.m. Pregnancies: A Latent Process Approach That Characterizes Autoregressive Dependence Across Pregnancies—◆Paul S. Albert, Eunice Kennedy Shriver National Institute of Child Health and Human Development; Olive Buhule, Eunice Kennedy Shriver National Institute of Child Health and Human Development
- Simultaneous Nonparametric Regression Analysis 9:15 a.m. for Sparse Longitudinal Data-+Hongyuan Cao, University of Missouri - Columbia; Weidong Liu, Shanghai Jiaotong University; Zhou Zhou, University of Toronto
- 9:35 a.m. Modeling Intensive Longitudinal Study Using a Mixed-Effects Location Scale Model: Examining the Mean and Within-Subject Variance of Time to First Cigarette—✦Donald Hedeker, The University of Chicago; Robin Mermelstein, University of Illinois at Chicago
- 9:55 a.m. Modeling Multivariate Conditional Distributions Using Copula for Longitudinal Data-+Xin Tian, National Heart, Lung, and Blood Institute; Colin O. Wu, NIH
- 10:15 a.m. Floor Discussion

476

TCC-204

Recent Advances in Statistical Inference for High-Dimensional and Functional Time Series—Topic-Contributed

International Chinese Statistical Association, International Indian Statistical Association, Business and Economic Statistics Section

Organizer(s): Xiaofeng Shao, University of Illinois at Urbana-Champaign

Chair(s): Xiaofeng Shao, University of Illinois at Urbana-Champaign

	8:35 a.m.	White Noise Testing and Model Diagnostic Checking for Functional Time Series—
-	8:55 a.m.	Estimating Time-Varying Networks for High- Dimensional Time Series— Xiaohui Chen, University of Illinois at Urbana-Champaign; Mengyu Xu, The University of Chicago; Wei Biao Wu, The University of Chicago
	9:15 a.m.	Prediction via Regime Switching for Functional Time Series— ♦ Shaojun Guo,
	9:35 a.m.	Lead-Lag Relationship Among High-Dimensional Time Series— + Han Xiao, Rutgers University
	9:55 a.m.	Functional Lagged Regression— ◆Siegfried H^ rmann, UniversitÈ libre de Bruxelles
	10:15 a.m.	Floor Discussion

CC-614 477 Recent Advances in the Assessment of and Solutions for Measurement Error-Topic-Contributed

Section on Statistics in Epidemiology, SSC

Organizer(s): Elizabeth Stuart, Johns Hopkins Bloomberg School of Public Health

Chair(s): Xiaoye Ma, University of Minnesota

8:35 a.m. Bayesian Adjustment for Measurement Error: Under What Conditions Is Adjustment Effective?— + Paul Gustafson, The University of British Columbia 8:55 a.m. Bayesian Approach for Addressing Differential Covariate Measurement Error in Propensity Score Methods— Hwanhee Hong; Kara Rudolph, Johns Hopkins Bloomberg School of Public Health; Elizabeth Stuart, Johns Hopkins Bloomberg School of Public Health Methods to Estimate Causal Effects with Propensity 9:15 a.m. Scores When Both Treatment and Covariates Are Mismeasured— Danielle Braun, Harvard School of Public Health; Malka Gorfine, Technion-Israel Institute of Technology; Giovanni Parmigiani, Harvard University; Francesca Dominici, Harvard School of Public Health; Corwin Zigler, Harvard School of Public Health 9:35 a.m. Analysis of Multivariate Survival Data Under Semiparametric Copula Models with/Without Measurement Error—♦ Wenqing He, University of Western Ontario; Grace Yi, University of Waterloo; Naisyin Wang, University of Michigan Disc: Daniel F. McCaffrey, Educational Testing 9:55 a.m. Service 10:15 a.m. Floor Discussion

● Themed Session ■ Applied Session ◆ Presenter CC-Washington State Convention Center S-Sheraton Seattle GH-Grand Hyatt TCC-The Conference Center

478 Bayesian	CC-308 Approaches for Complex Data in	9:35 a.m.
•	-Topic-Contributed	
tical Societ Section on Section	earch Methods Section, Korean International Statis- y, International Society for Bayesian Analysis (ISBA), Bayesian Statistical Science, Government Statistics	9:55 a.m. 10:15 a.m.
0 ()	kartar Kinney, NISS	
8:35 a.m.	 Bayesian Estimation Under Informative Sampling— ◆ Terrance Savitsky, Bureau of Labor Statistics; Daniell Toth, Bureau of Labor Statistics; Michael Sverchkov, Bureau of Labor Statistics 	480 ■● Sta Compan Section on Defense ar
8:55 a.m.	Bayesian Modeling and Imputation for Missing Mixed Ordinal-Categorical Data in Large-Scale Surveys— ✦ Maria De Yoreo, Duke University; Jerry Reiter, Duke University	Association Organizer(s) Chair(s): Aly
9:15 a.m.	A Bayesian Semiparametric Area-Level Model for Small-Area Estimation— ◆Neung Ha, NISS	8:35 a.m.
9:35 a.m.	Bipartite Matching Estimation for Record Linkage— ✦ Mauricio Sadinle, Carnegie Mellon University	8:55 a.m.
9:55 a.m.	Bayesian Simultaneous Edit and Imputation for Categorical Microdata— Daniel Manrique-Vallier, Indiana University; Jerry Reiter, Duke University	9:15 a.m.
10:15 a.m.	Floor Discussion	9:35 a.m.
479	CC-3A	9:55 a.m. 10:15 p.m.
	cent Developments in Adaptive d Clinical Development Programs—	
0	ontributed	481
-	ceutical Section	Red
	: James Bolognese, Cytel Inc. nes Bolognese, Cytel Inc.	Compon
Chair(s): Jan	Imaging Section on	
8:35 a.m.	Optimizing Adaptive Design for Phase II Dose- Finding Trials Incorporating Long-Term Success and Financial Considerations— ♦ Narinder Nangia ,	Organizer(s) Chair(s): Yir
	AbbVie; Jingjing Gao, AbbVie; James Bolognese, Cytel Inc.; Jaydeep Bhattacharyya, Cytel Inc.; Nitin Patel, Cytel Inc.	8:35 a.m.
8:55 a.m.	Joint Optimization of Phase II and Phase III Designs When One or Two Doses Can Be Carried into Phase III—✦ Nitin Patel, Cytel Inc.; James Bolognese, Cytel Inc.; Jaydeep Bhattacharyya, Cytel Inc.	
9:15 a.m.	Antiviral Treatments for Pandemic Influenza: A Bayesian Adaptive and Open Platform Randomized Trial— ♦ Benjamin Saville, Berry Consultants	8:55 a.m.

9:35 a.m. Finding Disease-Modifying Therapies for Alzheimer's Disease: A Bayesian Adaptive Development Platform—
◆ Melanie Quintana, Berry Consultants; Scott M. Berry, Berry Consultants; Mark Fitzgerald, Berry Consultants
9:55 a.m. Disc: Vlad Dragalin, Janssen

10:15 a.m. Floor Discussion

CC-204

■ ● Statistics at Scale: Applications from Tech Companies—Topic-Contributed

Section on Statistical Computing, Section on Statistics in Defense and National Security, International Indian Statistical Association

Organizer(s): Hilary Parker, Etsy Chair(s): Alyssa Frazee, Stripe

8:35 a.m. Experimentation at Scale: Lessons from Production at Etsy— → Hilary Parker, Etsy
8:55 a.m. Unravelling Bias in Online Experimentation— → Chris Harland, Microsoft
9:15 a.m. How Credible Are Observational Estimates of Causal Effects from Big Data?— → Eytan Bakshy, Facebook; Dean Eckles, Facebook
9:35 a.m. Automated Forecasting with Big Data— → Sean Taylor, Facebook; Alex Peysakhovich, Facebook
9:55 a.m. Disc: Sandy Griffith, Flatiron Health
10:15 p.m. Floor Discussion

CC-201

Recent Advances in Independent Component Analysis with Applications to Imaging Studies—Topic-Contributed Section on Statistics in Imaging

Organizer(s): Ying Guo, Emory University

Chair(s): Ying Guo, Emory University

8:35 a.m. Group Parametric Independent Colored Sources: Detection of Hidden Brain Activities from Groups of High-Dimensional Neuroimaging Data—◆Dong Wang; Seonjoo Lee, Columbia University; Haipeng Shen, The University of North Carolina at Chapel Hill; Young Truong, The University of North Carolina at Chapel Hill

8:55 a.m. Independent Component Analysis for Large-Scale Discrete Data—✦Jian Kang, Emory University; Ying Guo, Emory University

GENERAL PROGRAM SCHEDULE

Seattle JSM 2015

9:15 a.m.	Multilevel Independent Component Analysis to
	Identify Functional Networks During Multiple
	Cognitive Tasks— Seonjoo Lee, Columbia
	University

- Likelihood Component Analysis-+ Benjamin Risk, 9:35 a.m. Cornell University; David S. Matteson, Cornell University; David Ruppert, Cornell University
- Implications of Matrix Decomposition Methods in 9:55 a.m. Analyzing Imaging Data— Ani Eloyan, The Johns Hopkins University

482

TCC-202

■ ● History of Clinical Trials in the Last Fifty Years with Recent Advances-Topic-Contributed

Committee on ASA Archives and Historical Materials, Biometrics Section, International Indian Statistical Association

Organizer(s): Nitis Mukhopadhyay, University of Connecticut Chair(s): Nitis Mukhopadhyay, University of Connecticut

8:35 a.m.	Clinical Trials and Epidemiology: Reflections of the Statistician for the National Wilms Tumor Study— ✦Norman Breslow, University of Washington
8:55 a.m.	The History of Cardiovascular Clinical Trials at the National Heart, Lung, and Blood Institute—✦Myron A. Waclawiw, National Heart, Lung, and Blood Institute; Nancy Geller, NIH/NHLBI
9:15 a.m.	Recent History of Clinical Trials and Survival Analysis—✦David Harrington, Dana-Farber Cancer Institute
9:35 a.m.	Early-Phase Clinical Trials—✦Nancy Flournoy, University of Missouri - Columbia; Assaf Oron, Seattle Children's Research Institute
9:55 a.m.	Statistical Methods and Historical Context in Clinical Trials—✦William F. Rosenberger, George Mason University
10:15 a.m.	Floor Discussion
	CC-615 w and Diverse Applications of Cost- Two-Phase Sampling Designs—Topic- ited

Biometrics Section, WNAR, Statistics Without Borders, Survey **Research Methods Section**

Organizer(s): Jie Kate Hu, The Climate Corporation Chair(s): Daniel Heitjan, Southern Methodist University

A Composite Likelihood Approach in Testing for 8:35 a.m. Hardy Weinberg Equilibrium Using Family-Based Genetic Survey Data—**♦**Yan Li, University of Maryland; Lingxiao Wang, University of Maryland; Barry I. Graubard, National Cancer Institute

- Bayesian Hierarchical Models for Smoothing in 8:55 a.m. Two-Phase Studies, with Application to Small-Area Estimation— Michelle Ross, University of Pennsylvania; Jon Wakefield, University of Washington 9:15 a.m.
- Analysis of Biased Sampling in Longitudinal Data-◆ Leila Zelnick, University of Washington; Patrick Heagerty, University of Washington ; Jonathan Schildcrout, Vanderbilt University
- Using the Additive Hazards Model with Two-9:35 a.m. Phase Sampling in Atherosclerosis Risk in Community Study—◆Jie Kate Hu, The Climate Corporation; Kwun Chuen Gary Chan, University of Washington; Norman Breslow, University of Washington; David Couper, The University of North Carolina at Chapel Hill

Floor Discussion 10:05 a.m.

484

CC-304 2015 Student Paper Award (GSS/SSS/SRMS)-**Topic-Contributed**

Government Statistics Section

Organizer(s): Jenny Guarino, U.S. Department of Transportation Chair(s): Jenny Guarino, U.S. Department of Transportation

8:35 a.m. Randomization Inference for Treatment Effect Variation— + Peng Ding, Assessing Feasibility of Respondent-Driven Sampling 8:55 a.m. Using Pilot Data with an Application to Older Lesbian, Gay, and Bisexual Adults-+Maryclare Griffin, University of Washington; Elena Erosheva, University of Washington; Karen Fredriksen-Goldsen, University of Washington 9:15 a.m. Dirichlet Process Mixture Models for Nested Unordered Categorical Data—+Jingchen Hu, Duke University; Jerry Reiter, Duke University; Quanli Wang, Duke University Adapting Threshold Regression to Analyzing Survival 9:35 a.m. Data Collected in Complex Surveys-+Dandan Liao, University of Maryland; Yan Li, University of Maryland; Mei-Ling Ting Lee, University of Maryland An Imputation-Based Solution to Using Mismeasured 9:55 a.m. Covariates in Propensity Score Analysis— + Yenny Webb-Vargas, Johns Hopkins Bloomberg School of Public Health; Kara Rudolph, Johns Hopkins Bloomberg School of Public Health; David Lenis, Johns Hopkins Bloomberg School of Public Health; Peter Murakami, Johns Hopkins Bloomberg School of Public Health; Elizabeth Stuart, Johns Hopkins Bloomberg School of Public Health

Floor Discussion 10:15 a.m.

● Themed Session 📱 Applied Session 🔶 Presenter CC-Washington State Convention Center S-Sheraton Seattle GH-Grand Hyatt TCC-The Conference Center

Topic-Contributed Panels 8:30 a.m.—10:20 a.m.

485

CC-606

■ ● Creating Collaboration Around All Data Scientists for Better Business Decisions—Topic-Contributed

Section on Physical and Engineering Sciences, International Chinese Statistical Association, Quality and Productivity Section, Section for Statistical Programmers and Analysts, Business and Economic Statistics Section, Section on Statistical Consulting, Committee on Applied Statisticians

Organizer(s): Sarah Kalicin, Intel Corporation

Chair(s): Sarah Kalicin, Intel Corporation

- ◆Rita R. Chattopadhyay, Intel Corporation
- ◆ Paula Greve, Intel Corporation
- ♦ Genetha Gray, Intel Corporation

10:15 a.m. Floor Discussion

486 CC-206 ■ ● The Current Landscape of Business Analytics and Data Science at Higher Education Institutions: Who Is Teaching What?—Topic-Contributed Business and Economic Statistics Section, Section on Statistical Education, Statistics in Business Schools Interest Group Organizer(s): Amy L. Phelps, Duquesne University Chair(s): Debra Stiver, The University of Nevada, Reno Panelists: ◆Amy L. Phelps, Duquesne University A Kathurre Stacket LaSelle University

- ✦Kathryn Szabat, LaSalle University
- ◆ Billie Anderson, Ferris State University
- ◆ Jeffrey Camm, University of Cincinnati
- ◆Aric LaBarr, North Carolina State University

12:15 p.m. Floor Discussion

Contributed Sessions 8:30 a.m.—10:20 a.m.

487 CC-401 SPEED: Topics in Statistics in Sports and Education—Contributed

Section on Statistical Education, Section on Statistics in Sports Chair(s): Catherine Crespi, UCLA

8:35 a.m. Major League Baseball Free Agent Fits: Examining Production Output Distributions Through Simulation-+Pamela Badian-Pessot, Smith College; Daniel Aucoin, University of Massachusetts Amherst; Austin Champagne, University of Massachusetts Amherst 8:40 a.m. The Winner of the 2014 Heisman Memorial Trophy Is .--+ Jessica Sanders; Tracy Morris, University of Central Oklahoma Survive and Advariance— Caitlin Phelps, North 8:45 a.m. Carolina State University; Nicholas Kapur, North Carolina State University; Marschall Furman, North Carolina State University 8:50 a.m. Punt, Pass, or Kick? What the Numbers Say

You Should Do—✦Mary Bayles; Ariel Webb, University of Central Oklahoma; Yuting Wang Manley, University of Central Oklahoma; Tracy Morris, University of Central Oklahoma

- 8:55 a.m. Ranking NCAA Football Teams Through Expected Points—✦Zachary Knowlton; Gilbert Fellingham, Brigham Young University
- 9:00 a.m. NFL Play Predictions—✦William Burton, North Carolina State University; Michael Dickey, North Carolina State University
- 9:05 a.m. The Quality of Pitches in Major League Baseball— ◆ Philippa Swartz, Simon Fraser University; Michael Grosskopf, Simon Fraser University; Derek Bingham, Simon Fraser University; Tim Swartz, Simon Fraser University
- 9:10 a.m. Regression Hoochie Koo: Using Music to Reinforce Regression Concepts—✦ Steven Patch, The University of North Carolina at Asheville
- 9:15 a.m. The Relationship Between Verbal Reasoning Skills and Statistical Literacy in Undergraduate Students— ◆Elizabeth Johnson, George Mason University; Diana Keosayian, Wilkes University
- 9:20 a.m. A Randomized Trial in a Massive Online Open Course Shows People Don't Know What a Statistically Significant Relationship Looks Like, but They Can Learn—✦ Aaron Fisher, The Johns Hopkins University; G. Brooke Anderson, Colorado State University; Roger Peng, The Johns Hopkins University; Jeff Leek, The Johns Hopkins University

Themed Session	Applied Session	- 🔶	Presenter	CC-Washington State Convention Center S-She	raton
		•	ricscritter	ce mushington state convention center 5 she	lacon

on Seattle GH-Grand Hyatt TCC-The Conference Center

9:30 a.m. Reinforcing Experimental Design with Activities— ◆ Paul Stephenson, Grand Valley State University; Phyllis Curtiss, Grand Valley State University; Mary Richardson, Grand Valley State University; Diann Reischman, Grand Valley State University		9:00 a.m.	Optimal and Coherent Data Visualization in R for the Empirical Study of CPI-U Standard Errors— ✦Harold Gomes, Bureau of Labor Statistics	
		9:05 a.m.	Results from a CATI Follow-Up of Respondents from a Face-to-Face 2013 National Survey of	
9:35 a.m.	Course Enrollment Optimization System in the Insufficient Teaching Resources— ♦ Guanyu Hu,		Egypt—✦David Peng, D3 Systems; Samuel Solomon, D3 Systems	
9:40 a.m.	Changing How Students Think About Statistics— ✦Paul Plummer, University of Central Missouri	9:10 a.m.	Sensitivity Analysis of Bias of Estimates from Web Surveys with Nonrandomized Panel Selection—	
9:45 a.m.	Methods for Improving Student Success in Introductory Statistics Courses at Oregon State		◆Vladislav Beresovsky, National Center for Health Statistics	
	University—	9:15 a.m.	Travel Price Indices: Joy and Headaches of Online Collection—✦Catherine Deshaies-Moreault, Statistics Canada; Martin Beaulieu, Statistics Canada	
9:50 a.m.	Using the Raspberry Pi and Arduino for Teaching Data Analysis— Benjamin Ogorek,	9:20 a.m.	The Effect of CE Sample Sizes on CPI Standard	
9:55 a.m.	Are Pie Charts Really So Bad? An Experiment on Data Visualization— ♦ Michael Posner, Villanova		Errors—✦Jenny FitzGerald, Bureau of Labor Statistics	
	University; Joseph Reiter, Villanova University	9:25 a.m.	Challenges and Rewards of Editing Complex Survey Data from the National Ambulatory Medical Care	
10:00 a.m.	Integrating Statistics Across Disciplines: A Secondary School Case Study— Kyle Barriger, Castilleja School		Survey— Kelly Myrick, National Center for Health Statistics	
10:05 a.m.	 Statistics Bootcamp: Enhancing Student Performance During the First Year of Graduate Training in Biostatistics—◆Jo Wick, University of Kansas Medical Center; Devin C. Koestler, University of Kansas Medical Center 		Gravimetric Anomaly Detection Using Compressed Sensing—◆Ryan Kappedal, Air Force Institute of Technology; Marina Meila, University of Washington; Hoyt Koepke, University of Washington	
10:10 a.m. Floor Discussion		9:35 a.m.	Application of Industry-Specific Sample Strata in PPI Variance Estimation— Teresa E. Hesley, Bureau of Labor Statistics	
488 SPEED	CC-4C1 Issues in Sample Survey and	9:40 a.m.	On the Range of Self-Normalized Cramer-Type Moderate Deviations— ✦ Lin Ge, MSU Meridian	
Governmention	ent Statistics—Contributed t Statistics Section, Survey Research Methods Sec-	9:45 a.m.	Field-Testing the Collection of New Data Elements in the Occupational Employment Statistics Survey— ✦ Carrie Jones, Bureau of Labor Statistics; Cori Martinelli, Bureau of Labor Statistics	
Chair(s): Xiao	ochun Li,	9:50 a.m.	Decomposing Wage Inequality Using OES Data—	
8:35 a.m.	Who Are the Non-Voters?— Bingchen Liu; Lynne Stokes, Southern Methodist University	9:55 a.m.	◆ Elizabeth Cross, Bureau of Labor Statistics Trend Estimation of Multivariate Time Series	
8:40 a.m.	Census Tract-Level Disparities: Examining Food Swamps and Food Deserts—✦Lucy D'Agostino McGowan, Vanderbilt University; Alice Toll, Vanderbilt University		with Controlled Smoothness— ♦ Lilia L. Ramirez Ramirez, Instituto TecnolÛgico AutÛnomo de MÈxico; Victor Guerrero, Instituto TecnolÛgico AutÛnomo de MÈxico; Alejandro Islas-Camargo, Instituto TecnolÛgico AutÛnomo de MÈxico	
8:45 a.m.	Exploring the Modifiable Areal Unit Problem— Talha Ali, Yale School of Public Health; Owais Gilani, University of Michigan School of Public Health	10:00 a.m.	Insurgency Prediction Using Multiple High-Volume Social Media Data Sources—◆Gizem Korkmaz, Virginia Tech; Shane Reese, Brigham Young University; Dave Higdon, Virginia Tech; Sallie	
8:50 a.m.	B:50 a.m. Determinants of Poverty in U.S.—✦Guillermo Basulto-Elias, Iowa State University; Natalia A. Da Silva, Iowa State University		Keller, Virginia Tech; Naren Ramakrishnan, Virginia Tech	
8:55 a.m.	An Assessment of Developmental Trajectory of Baby Boomers in the United States: A Latent Growth Curve Modeling Application— Kranti Dugar, University of Denver	10:05 a.m.	Accessing and Exploring NCES Data Through Online Training Modules and Data Tools— ✦Andrew White, National Center for Education Statistics; Jennifer L. Nielsen, Manhattan Strategy Group	

- Themed Session Applied Session ◆ Presenter CC-Washington State Convention Center S-Sheraton Seattle GH-Grand Hyatt TCC-The Conference Center
- 10:10 a.m. Interactive X-13ARIMA-SEATS Seasonal Adjustment Using R—◆James Livsey, U.S. Census Bureau

10:15 a.m. Floor Discussion

Contributed Sessions 8:30 a.m.—10:20 a.m.

489

CC-210

Time Series, Change Points, and Business Analytics—Contributed

Business and Economic Statistics Section, Government Statistics Section, Section on Statistics and the Environment

Chair(s): Robert A. Cage, Bureau of Labor Statistics

		9:50
8:35 a.m.	Change Point Analyses in Correlated Data— ✦Kyungduk Ko, Boise State University	9:50
8:50 a.m.	Multiple Change-Points Estimation in GARCH Models— Sichen Zhou, SUNY Stony Brook; Haipeng Xing, SUNY Stony Brook	10:0
9:05 a.m.	Temporal Aggregation Effects on a Structural Variance Change of a Time Series Process—✦Bu Hyoung Lee, Temple University; William W.S. Wei, Temple University	49
9:20 a.m.	Martingale Difference Divergence Matrix and Its Application to Dimentional Reduction for Multivariate Time Series—◆ Chung Eun Lee; Xiaofeng Shao, University of Illinois at Urbana- Champaign	IIS Inte Cha
9:35 a.m.	A Multivariate State Space Model for IBNR Reserve—◆ Daiane Rodrigues Dos Santos, Pontificia Universidade CatÛlica; Cristiano Augusto Coelho Fernandes, Pontificia Universidade CatÛlica; Joel Correia Da Rosa, Rockefeller University	8:50
9:50 a.m.	Rendezvous of Time Series Model and Temporal Data Mining— ♦ Seong-Tae Kim ,	9:05
10:05 a.m.	Statistical Challenges for a Crowd-Sourcing–Based Delivery Platform of Software Development—✦Ta- Hsin Li, IBM T.J. Watson Research Center	9:20
490 Theory a	CC-618 nd Foundations—Contributed	9:35
Chair(s): Gre	gory Watson, UCLA	9:50
8:35 a.m.	The Inverse Weibull Distribution as a Failure Model	

Under Various Loss Functions and Based on

Progressive First-Failure Censored Data—**Amal** Helu, Carnegie Mellon University Qatar; Hani Samawi, Georgia Southern University An Upper Bound for the Bond Percolation Threshold

8:50 a.m. An Upper Bound for the Bond Percolation Threshold of the Cubic Lattice—✦ John Wierman, The Johns Hopkins University

9:05 a.m. Admissibility of the Usual Confidence Set for the Mean of a Univariate or Bivariate Normal Population: The Unknown-Variance Case—✦ Hannes Leeb, University of Vienna; Paul Kabaila, La Trobe University

- 9:20 a.m. Finite Sample Properties of Tests Based on Prewhitened Nonparametric Covariance Estimators—✦ David Preinerstorfer, University of Vienna
- 9:35 a.m. Network Cross-Validation for Determining the Number of Communities in Network Data—◆Jing Lei, Carnegie Mellon University; Kehui Chen, University of Pittsburgh
- 9:50 a.m. Post-Selection Inference: A Review and Comparison of the Existing Methods—✦Vikneswaran Gopal; Claudio Fuentes, Oregon State University
- 10:05 a.m. Causal Inference for Ordinal Outcomes—
 ◆ Alexander Volfovsky, Harvard University; Edo Airoldi, Harvard University; Donald B. Rubin, Harvard University

191

CC-212

IISA-Sponsored Session—Contributed

nternational Indian Statistical Association Chair(s): Raghavendra Kurada, SAS Institute

8:35 a.m.	On the Construction of a Joint Distribution Given Two Discrete Conditionals—✦Indranil Ghosh; Saralees Nadarajah, University of Manchester
8:50 a.m.	Copula Based Gaussian Kernel Dependency Measures—✦Angshuman Roy, Indian Statistical Institute, Kolkata
9:05 a.m.	Approximate Sufficient Dimension Reduction: A Multiresolution Analysis— Siamak Noorbaloochi , VA Medical Center
9:20 a.m.	Calibration of Differently Measured Components of a Sum—✦Kaushik Jana, Indian Statistical Institute; Debasis Sengupta, Indian Statistical Institute; Kalyan Rudra, West Bengal
9:35 a.m.	A Study of the Performance of Two-Stage Adaptive Optimal Designs in a Logistic Dose-Response Model—✦Karabi Nandy, UCLA; Rajesh Nandy, University of North Texas Health Science Center
9:50 a.m.	Non-Marginal Decisions: New Bayesian Multiple Testing Procedures—✦Noirrit Kiran Chandra, Indian Statistical Institute, Kolkata; Sourabh Bhattacharya, Indian Statistical Institute, Kolkata

● Themed Session 🔳 Applied Session 🔶 Presenter 🛛 CC-Washington State Convention Center S-Sheraton Seattle 🛛 GH-Grand Hyatt TCC-The Conference Center

Crime-State in India-+Pallavi Ray, Indian 10:05 a.m. Statistical Institute

492

CC-605

Bayesian Network Analysis and Applications in Demography—Contributed

Section on Bayesian Statistical Science, International Society for Bayesian Analysis (ISBA)

Chair(s): Oksana Chkrebtii, The Ohio State University

8:35 a.m.	Bayesian Community Detection— ◆ Stephanie van der Pas, Leiden University; Aad van der Vaart, Leiden University
8:50 a.m.	Bayesian Zero-Inflated Latent Class Model for Longitudinal Data—✦Si Yang, University of Rhode Island; Gavino Puggioni, University of Rhode Island
9:05 a.m.	Bayesian Probabilistic Projection of International Migration—◆Jonathan Azose, University of Washington; Adrian Raftery, University of Washington
9:20 a.m.	Deterministic Bayesian Variable Selection for Binary Outcomes— Matthew Koslovsky; Michael Swartz, The University of Texas Health Science Center; Anna Wilkinson, The University of Texas at Austin School of Public Health

- 9:35 a.m. Compact Bayesian Models of Massive Social Graphs—**Zehang Li, University of Washington**; Tyler McCormick, University of Washington; Joshua Blumenstock, University of Washington
- Bilinear Mixed Effects Models for Affiliation 9:50 a.m. Networks: Segregation of Adolescents in Their Extracurricular Activities-+Yanan Jia, The Ohio State University; Catherine Calder, The Ohio State University; Christopher Browning, The Ohio State University
- 10:05 a.m. Accounting for HIV Prevalence in Bayesian Projections of Life Expectancy for All Countries-✦Jessica Godwin, University of Washington; Adrian Raftery, University of Washington

493

CC-306 Modern Statistical Methods for Observational Studies and Survey Data—Contributed **Health Policy Statistics Section, Biometrics Section**

Chair(s): Huaihou Chen, University of Florida

8:35 a.m. Helping Fixed Effects Stay Fixed: A Novel Application of Propensity Score Weights-+Amelia Haviland, Carnegie Mellon University; Matthew Eisenberg, Carnegie Mellon University

- 8:50 a.m. The Reduction in ED and Hospital Admissions in Medical Home Practices Is Specific to Primary Care-Sensitive Chronic Conditions-+Hsiu-Ching Chang, BlueCross BlueShield of MI; Lee Green, University of Alberta; Amanda Markovitz, Harvard University; Michael Paustian, BlueCross BlueShield of MI
- 9:05 a.m. Using Causal Framework to Estimate an Impact of Changes in Demand and Pricing on the Health Care Bill → Irina Bondarenko, University of Michigan; Trivellore Raghunathan, University of Michigan; David Catler, NBER; James Shafer, University of Pennsylvania; Kaushik Ghosh, National Bureau of Economic Research
- Propensity Score Approaches to Estimating 9:20 a.m. Treatment Effect on Censored Cost-→Jiaqi Li, University of Pennsylvania; Nandita Mitra, University of Pennsylvania; Elizabeth Handorf, Fox Chase Cancer Center; Justin Bekelman, University of Pennsylvania
- 9:35 a.m. Semiparametric Instrumental Variable Estimation in an Endogenous Treatment Model—+ Chan Shen, MD Anderson Cancer Center; Roger Klein, Rutgers University
- 9:50 a.m. Variable-Ratio Matching with Fine Balance in a Study of Peer Health Exchange-+Samuel Pimentel, The Wharton School; Frank Yoon, Mathematica Policy Research; Luke Keele, Penn State
- Estimates of Potentially Achievable Vaccination 10:05 a.m. Coverage with Simultaneous Administration of Vaccines Among Children in the United States-◆Zhen Zhao, CDC; Philip J. Smith, CDC; Holly A. Hill, CDC

494

Online Surveys—Contributed

Survey Research Methods Section, Government **Statistics Section**

Chair(s): Catherine Durso, University of Denver

8:35 a.m. Alternative Methods for Inference Based on Nonprobability Samples: A Simulation Study-✦ Hanzhi Zhou, Mathematica Policy Research 8:50 a.m. 2014 Census Test Results on Alternative Methods to Optimize Self-Response for the 2020 Census-◆ Michael Bentley, U.S. Census Bureau; Cynthia Rothhaas, U.S. Census Bureau 9:05 a.m. Asking About Prescription Drugs: Order and Encouragement Experiments— Mick Couper, University of Michigan; Mary Beth Ofstedal, University of Michigan The Income Gap in Survey Research: Nonresponse 9:20 a.m. to Income Questions in Online Panel Research-

♦ Nicole Buttermore, GfK; Frances M. Barlas, GfK

CC-310

496

Custom Research; Maya Grosul, GfK; Mansour Fahimi, GfK

- 9:35 a.m. Purposefully Mobile: Experimentally Assessing Device Effects in an Online Survey—♦ Frances M. Barlas, GfK Custom Research; Randall K. Thomas, GfK Custom Research; Patricia Graham, GfK Custom Research
- 9:50 a.m. The Matrix Lives On: Improving Grids for Online Surveys—✦Randall K. Thomas, GfK Custom Research; Frances M. Barlas, GfK Custom Research; Patricia Graham, GfK Custom Research; Thomas Subias, GfK Custom Research
- 10:05 a.m. Understanding School-Level Nonresponse and Developing Strategies to Maximize Participation in School-Based Substance Use Surveys → Ashley Clark, Indiana University; Heather Terhune Marti, Indiana University; Stacey Giroux Wells, Indiana University; Yi-Chun Lin, Indiana University; Julia Strzeszkowski, Indiana University; Randy Layman, Indiana University; Erin Ables, Indiana University; Rosie King, Indiana University; Mikyoung Jun, Indiana University

495 CC-214 Topics in Biostatistics—Contributed ssc

Chair(s): Angelo Canty, McMaster University

- 8:35 a.m. Improving Efficiency of Parameter Estimation in Case-Cohort Studies—✦Ying Yan; Haibo Zhou, The University of North Carolina at Chapel Hill; Jianwen Cai, The University of North Carolina at Chapel Hill
- 8:50 a.m. Modeling Length-Biased Multistate Data from Prospective Cohort Studies—◆Nathalie Moon, University of Waterloo; Leilei Zeng, University of Waterloo; Richard Cook, University of Waterloo
- 9:05 a.m. Two-Stage Sequential Design for Binary Dose-Response Clinical Trials—✦XIAOLI Yu; Jiahua Chen, The University of British Columbia; Rollin Brant, The University of British Columbia
- 9:20 a.m. Generalized Levene's Test of Homoscedasticity for Correlated Data with Group Uncertainty—◆ David Soave, University of Toronto; Lei Sun, University of Toronto
- 9:35 a.m. The Generalized Likelihood Ratio for Genetic Association Studies—✦Weili Li, University of Toronto; Lisa J. Strug, The Hospital for Sick Children
- 9:50 a.m. Latent Growth Mixture Models for Longitudinal and Discrete Survival Data—◆Depeng Jiang, University of Manitoba; Robert Tate, University of Manitoba
- 10:05 a.m. Floor Discussion

Topics in Transportation Statistics— Contributed

TCC-101

Transportation Statistics Interest Group Chair(s): Ching-Ray Yu, Pfizer Inc.

8:35 a.m. Bayesian Random Exposure Poisson Regression Models for Evaluating the Safety Impact of Virginia Tech Transportation Institute; Feng Guo, Virginia Tech Quantifying the Causal Effect of Speed Cameras on 8:50 a.m. Road Traffic Accidents via an Approximate Bayesian Doubly Robust Estimator-+Daniel Graham, Imperial College London; Haojie Li, Imperial College London Evaluating the Benefits of Satellite-Based Final 9:05 a.m. Approaches in Aviation Using Statistical Techniques and Simplified Queueing Theory-+Nastaran Coleman, Federal Aviation Administration Factor Importance and Predictive Models for 9:20 a.m. Wang, The University of Alabama; Jenna Simandl, The University of Alabama; Michael Porter, The University of Alabama; Andrew Graettinger, The University of Alabama; Randy Smith, The University of Alabama Validating Ramp Crash Prediction Models Used for 9:35 a.m. Roadway Design Decision-Making with a Negative Binomial Generalized Linear Model-+Lindsay M. Lucas, MRIGlobal; Karin M. Bauer, MRIGlobal 9:50 a.m. Modeling Jointly Low, Moderate, and Heavy Rainfall Intensities Without a Threshold Selection— **Apphael Huser, KAUST; Philippe** Naveau, Laboratoire des Sciences du Climat et l'Environnement Predicting Regolith Depth Using Bayesian 10:05 a.m. Hierarchical Spatial Models— Wen-Hsi Yang, CSIRO; David Clifford, The Climate Corporation; Ross Searle, CSIRO Land and Water Flagship; John Wilford, Geoscience Australia 497 **CC-619** Advances in Nonparametric Testing: Part 2— Contributed Section on Nonparametric Statistics Chair(s): Karunarathna Kulasekera, University of Louisville

8:35 a.m. Methods-Improving Estimate of Diagnostic Odds Ratio—✦Yisong Huang, Georgia Southern University; JingJing Yin, Georgia Southern University; Hani Samawi, Georgia Southern University

	College of Wisconsin; John Meurer, The Medical College of Wisconsin; Peter Tarassenko, Tomsk State University; Rodney Sparapani, Medical College of Wisconsin	
9:05 a.m.	Partially Sequential Median Ranked Set Sample Test Procedure—✦Michael Matthews, The Ohio State University; Elizabeth Stasny, The Ohio State University; Douglas Wolfe, The Ohio State University	
9:20 a.m.	Testing the Equality of Multiple Spectral Densities of Time Series in the Frequency Domain—✦Lei Jin, Texas A&M University	49 9 ■ <i>A</i>
9:35 a.m.	Application of Pearson's Chi-Square Test for Comparing Zero-Inflated Distributions—✦William Johnson, Pennington Biomedical Research Center; Robbie A. Beyl, Pennington Biomedical Research Center; Jeffrey Burton, Pennington Biomedical Research Center; Jacob Romer, Pennington Biomedical Research Center	tion Chai 8:35
9:50 a.m.	Asymptotic Permutation Tests in General Factorial Designs—✦Frank Konietschke, The University of Texas at Dallas	8:50
10:05 a.m.	Floor Discussion	9:05
498		
Bayesiar Point, ar Section on	CC-620 n Nonparametrics, U-Statistics, Saddle nd Quantile Model—Contributed Nonparametric Statistics iyan Luo, Georgia State University	9:20
Bayesiar Point, ar Section on	n Nonparametrics, U-Statistics, Saddle nd Quantile Model—Contributed Nonparametric Statistics	9:20
Bayesian Point, an Section on Chair(s): Ru	A Semiparametric Bayesian Approach for Quantile Regression with Clustered Data—✦Woo Sung Jang, SAS Institute; Huixia Judy Wang, The George	
Bayesian Point, an Section on Chair(s): Ru 8:35 a.m.	A Semiparametric Bayesian Approach for Quantile Regression with Clustered Data—✦Woo Sung Jang, SAS Institute; Huixia Judy Wang, The George Washington University Semiparametric Bayesian Inference with Correlated Recurrence Time (Gap-Time) Data—✦A.K.M Rahman, Emory University; Edsel Pena, University	
Bayesian Point, an Section on Chair(s): Ru 8:35 a.m. 8:50 a.m.	 Nonparametrics, U-Statistics, Saddle d Quantile Model—Contributed Nonparametric Statistics iyan Luo, Georgia State University A Semiparametric Bayesian Approach for Quantile Regression with Clustered Data—◆Woo Sung Jang, SAS Institute; Huixia Judy Wang, The George Washington University Semiparametric Bayesian Inference with Correlated Recurrence Time (Gap-Time) Data—◆A.K.M Rahman, Emory University; Edsel Pena, University of South Carolina Nonparametric Bayesian Analysis of the Two-Sample Problem with Censoring—◆Kan Shang, University of Minnesota; Cavan Reilly, University 	
Bayesian Point, an Section on Chair(s): Ru 8:35 a.m. 8:50 a.m. 9:05 a.m.	 Nonparametrics, U-Statistics, Saddle d Quantile Model—Contributed Nonparametric Statistics iyan Luo, Georgia State University A Semiparametric Bayesian Approach for Quantile Regression with Clustered Data—♦ Woo Sung Jang, SAS Institute; Huixia Judy Wang, The George Washington University Semiparametric Bayesian Inference with Correlated Recurrence Time (Gap-Time) Data—♦ A.K.M Rahman, Emory University; Edsel Pena, University of South Carolina Nonparametric Bayesian Analysis of the Two-Sample Problem with Censoring—♦ Kan Shang, University of Minnesota; Cavan Reilly, University of Minnesota Nonparametric Bernstein-Von Mises Theorem— 	
Bayesian Point, an Section on Chair(s): Ru 8:35 a.m. 8:50 a.m. 9:05 a.m. 9:05 a.m.	 Nonparametrics, U-Statistics, Saddle d Quantile Model—Contributed Nonparametric Statistics iyan Luo, Georgia State University A Semiparametric Bayesian Approach for Quantile Regression with Clustered Data—◆Woo Sung Jang, SAS Institute; Huixia Judy Wang, The George Washington University Semiparametric Bayesian Inference with Correlated Recurrence Time (Gap-Time) Data—◆A.K.M Rahman, Emory University; Edsel Pena, University of South Carolina Nonparametric Bayesian Analysis of the Two- Sample Problem with Censoring—◆Kan Shang, University of Minnesota; Cavan Reilly, University of Minnesota Nonparametric Bernstein-Von Mises Theorem— ◆ Dana Yang, Yale University 	9:35

Signs of Residuals for Testing Regression Coefficients

in Quantile Regression-+ Sergey Tarima, Medical

8:50 a.m.

Multiple Imputation Method for Left-Censored and Partially Observed Biomarker Data—✦MinJae Lee, The University of Texas Health Science Center; Mohammad Rahbar, The University of Texas Health Science Center; John Reveille, The University of Texas Health Science Center; Michael Weisman, Cedars Sinai Medical Center; Michael M. Ward, NIAMS/NIH; Lianne Gensler, UC San Francisco; Matthew Brown, The University of Queensland Diamantina Institute

499 CC-616 ■ Analysis of Recurrent Events—Contributed

Biometrics Section, International Chinese Statistical Association

Chair(s): Sean Devlin, Memorial Sloan Kettering Cancer Center

- Hierarchical Mixed Effect Model Approach for a.m. Analysis of Recurrent Events— Mojgan Golzy, SUNY Buffalo; Randy Carter, SUNY Buffalo Semiparametric Modeling of Bivariate Recurrent a.m. Events— Jing Yang, Emory University; Limin Peng, Emory University Joint Dynamic Modeling of Recurrent Competing a.m. Risks and a Terminal Event—✦Piaomu Liu, University of South Carolina; Edsel Pena, University of South Carolina Analyzing Recurrent Breast Implant-Associated a.m. Anaplastic Large-Cell Lymphoma with Informative Censoring Using a Joint Frailty Model—+Jun Liu, MD Anderson Cancer Center; Jing Ning, MD Anderson Cancer Center; Roberto Miranda, MD Anderson Cancer Center; Mark Warren Clemens, MD Anderson Cancer Center Estimating the Ratio of Multivariate Recurrent Event a.m. Rates with Applications to a Blood Transfusion Study-→ Jin Piao, The University of Texas Health Science Center; Jing Ning, MD Anderson Cancer Center; Mohammad Rahbar, The University of Texas Health Science Center; Sangbum Choi, The University of Texas at Houston; Chuan Hong, The University of Texas School of Public Health; Deborah J. del Junco, The University of Texas Health Science Center; Elaheh Rahbar, Wake Forest University; Erin E. Fox, The University of Texas Health Science Center; John Holcomb, The University of Texas Health Science Center; Mei-Cheng Wang, The Johns Hopkins University Joint Models to Estimate the Early Mortality a.m.
 - Hazard and Multiple Recurrent Rates/Ratios of Blood Product Transfusions in Massively Bleeding Patients—✦Elaheh Rahbar, Wake Forest University; Sangbum Choi, The University of Texas at Houston; Mohammad Rahbar, The University of Texas Health Science Center; Jing Ning, MD Anderson Cancer Center; Chuan Hong,



INTERNATIONAL CONFERENCE ON HEALTH POLICY STATISTICS

PROVIDENCE, RHODE ISLAND, USA OCTOBER 7–9, 2015

The International Conference on Health Policy Statistics (ICHPS) aims to create interfaces between methodologists and health service researchers, health economists, and policy analysts so they can exchange and build on ideas they will disseminate to the broader health policy community.

THEME Statistical Science at the Forefront of Health Policy Research

REGISTRATION OPENS June 1, 2015

See www.amstat.org/meetings/ichps/2015 for details.

Sponsorship Opportunities: www.amstat.org/meetings/ ichps/2015/sponsors.cfm



Organized by the Health Policy Statistics Section of the American Statistical Association

CONFERENCE HIGHLIGHTS

11 STATE-OF-THE-ART WORKSHOPS ON TOPICS SUCH AS:

- Causal Inference
- Comparative Effectiveness Research
- Patient-Reported Outcomes
- · Predictive Modeling
- Real-World Observational Data
- · Research Incubator & Synthesis
- · Social Network Analysis

KEYNOTE & PLENARY SESSIONS SPEAKERS

- Gail R. Wilensky, Economist and Senior Fellow, Project HOPE
- Marc L. Berger, Vice President of Real World Data and Analytics, Pfizer Inc.
- Constantine A. Gatsonis, Henry Ledyard Goddard University Professor and Head of the Center for Statistical Sciences, Brown University

AN ARRAY OF INVITED, TOPIC-CONTRIBUTED, CONTRIBUTED, AND POSTER SESSIONS WITH TOPICS SUCH AS:

- · Bayesian Methods
- Causal Inference
- Decision Analysis
- Medical Record Linkage
- · Meta-Analysis
- · Personalized Medicine
- · Real-World Observational Studies

GENERAL PROGRAM SCHEDULE

Seattle JSM 2015

The University of Texas School of Public Health; Jin Piao, The University of Texas Health Science Center; Deborah J. del Junco, The University of Texas Health Science Center; Erin E. Fox, The University of Texas Health Science Center; John Holcomb, The University of Texas Health Science Center

10:05 a.m. Floor Discussion

500 CC-2A ROC and Multi-Reader Studies for Diagnostic Devices—Contributed

Section on Medical Devices and Diagnostics

Chair(s): Justin Rogers, Abbott

8:35 a.m.	Design and Analysis Considerations for Diagnostic Test Studies with Multiple Readers— ♦ Changhong Song, FDA
8:50 a.m.	Interpretation of Multi-Reader Diagnostic Radiologic Data-Analysis Parameters, with Applications to Simulation Models and Sample Size Estimation—
9:05 a.m.	Discriminating Three or More Ordinal Outcomes

- 905 a.m. Discriminating Three of More Ordinal Outcomes with Continuous Measurements by Combining Cumulative Logit Regression and ROC Curve Analysis—✦ Rey DeCastro, CDC
- 9:20 a.m. Exact Confidence Band for Binormal ROC Curve— ◆ JingJing Yin, Georgia Southern University; Lili Tian, SUNY Buffalo
- 9:35 a.m. A New Diagnostic Accuracy Measure and Cut-Points Selection Criterion—◆Tuochuan Dong, Novartis
- 9:50 a.m. Optimal Design Strategy to Achieve a Pre-Specified Power When the Biomarker Is Subject to Measurement Error—✦ Matthew Thomas White, Boston Children's Hospital; Sharon X. Xie, University of Pennsylvania
- 10:05 a.m. Application of Receiver Operating Characteristic Method for Evaluating Optimal Threshold of Echocardiogram Parameters for Prediction of Clinical Outcome in a Medical Device Trial—✦Hong Wang, Boston Scientific; Peter Lam, Boston Scientific

501

CC - 603

Computer Experiments—Contributed

Section on Physical and Engineering Sciences, Quality and Productivity Section

Chair(s): Peter Marcy, Los Alamos National Laboratory

8:35 a.m. Maximum Projection Designs for Computer Experiments—✦Shan Ba, Procter & Gamble Company; V. Roshan Joseph, Georgia Institute of Technology; Evren Gul, Georgia Institute of

	Technology
8:50 a.m.	Pareto Optimization of Physical Systems Using Tuned Computer Simulators—◆P.H. Allen Chen, The Ohio State University; Thomas Santner, The Ohio State University; Angela Dean, The Ohio State University
9:05 a.m.	Uncertainty Quantification Methods with Application to Physical Sciences— * K. Sham Bhat, Los Alamos National Laboratory; Curtis Storlie, Los Alamos National Laboratory; David Mebane, West Virginia University
9:20 a.m.	Additive Gaussian Process for Computer Models with Qualitative and Quantitative Factors— \ Xinwei Deng, Virginia Tech; Chunfang Lin, Queen's University
9:35 a.m.	Computer Experiment Modeling for an Energy- Efficient Data Center—✦Yufan Liu; Ying Hung, Rutgers University
9:50 a.m.	Model Emulation and Calibration in Radiation Transport Experiments—✦Michael Grosskopf, Simon Fraser University; Derek Bingham, Simon Fraser University; Marv Adams, Texas A&M University; Daryl Hawkins, Texas A&M University; Aaron Holzaepfel, Texas A&M University

502 Pager

CC-203

Recent Advances in Monte Carlo Methods— Contributed

Section on Statistical Computing, Section on Bayesian Statistical Science, International Society for Bayesian Analysis (ISBA)

Chair(s): Resmi Gupta, Cincinnati Children's Hospital Medical Center

 8:35 a.m. When MCMC Goes Online: Stream MCMC—		
 Dimensional Markov Chain Monte Carlo—↓ Lei Gong, UC Riverside; James M. Flegal, UC Riverside 9:05 a.m. Semiparametric Particle Filters—↓ Carles Breto, Universidad Carlos III de Madrid 9:20 a.m. Importance Sampling Techniques for Sequentially Choosing Interventions When Reconstructing Directed Networks—↓ James Henderson, University of Michigan; George Michailidis, University of Florida 9:35 a.m. Multivariate Output Analysis for Markov Chain Monte Carlo—↓ Dootika Vats, University of Minnesota; Galin Jones, University of Minnesota; James M. Flegal, UC Riverside 9:50 a.m. Parallel and Interacting Stochastic Approximation Annealing Algorithms for Global Optimization— 	8:35 a.m.	
 9:20 a.m. Importance Sampling Techniques for Sequentially Choosing Interventions When Reconstructing Directed Networks— James Henderson, University of Michigan; George Michailidis, University of Florida 9:35 a.m. Multivariate Output Analysis for Markov Chain Monte Carlo— Dootika Vats, University of Minnesota; Galin Jones, University of Minnesota; James M. Flegal, UC Riverside 9:50 a.m. Parallel and Interacting Stochastic Approximation Annealing Algorithms for Global Optimization— 	8:50 a.m.	Dimensional Markov Chain Monte Carlo—✦Lei Gong, UC Riverside; James M. Flegal, UC
 Choosing Interventions When Reconstructing Directed Networks—◆James Henderson, University of Michigan; George Michailidis, University of Florida 9:35 a.m. Multivariate Output Analysis for Markov Chain Monte Carlo—◆ Dootika Vats, University of Minnesota; Galin Jones, University of Minnesota; James M. Flegal, UC Riverside 9:50 a.m. Parallel and Interacting Stochastic Approximation Annealing Algorithms for Global Optimization— 	9:05 a.m.	1
 Monte Carlo — Dootika Vats, University of Minnesota; Galin Jones, University of Minnesota; James M. Flegal, UC Riverside 9:50 a.m. Parallel and Interacting Stochastic Approximation Annealing Algorithms for Global Optimization— 	9:20 a.m.	Choosing Interventions When Reconstructing Directed Networks— James Henderson, University of Michigan; George Michailidis,
Annealing Algorithms for Global Optimization-	9:35 a.m.	Monte Carlo— Dootika Vats, University of Minnesota; Galin Jones, University of Minnesota;
	9:50 a.m.	Annealing Algorithms for Global Optimization-

Konomi, University of Cincinnati; Guang Lin, Purdue University; Faming Liang, University of Florida

10:05 a.m. Improving Simulated Annealing Through Derandomization—✦Mathieu Gerber, Harvard University; Luke Bornn, Harvard University

503 CC-617 ■ Applied Risk Prediction—Contributed

Biometrics Section

Chair(s): Eva Miller, InVentiv Health Clinical

8:35 a.m.	Relative Risks Analysis in Dietary Index Modeling for HEI-2005—✦Yanqing Wang, Fred Hutchinson Cancer Research Center; Shujie Ma, UC Riverside; Raymond Carroll, Texas A&M University
8.50 a m	A Bayesian Screening Approach for Hepatocellular

- 8:50 a.m. A Bayesian Screening Approach for Hepatocellular Carcinoma Using Two Longitudinal Biomarkers—
 ◆ Nabihah Tayob; Francesco Stingo, MD Anderson Cancer Center; Kim-Anh Do, MD Anderson Cancer Center; Ziding Feng, MD Anderson Cancer Center
- 9:05 a.m. Long-Term Effects and Over Diagnosis of Chest X-Ray and CT Scan in Lung Cancer—✦Dongfeng Wu, University of Louisville
- 9:20 a.m. Automatic Adjudication of Symptom-Based Exacerbations in Bronchiectasis Patients Treated with Azithromycin—✦ Mark Wheldon, Auckland University of Technology; Alain C. Vandal, Auckland University of Technology; Anne-Cecile Bourien, Ecole Nationale de la Statistique et de l'Analyse de l'Information; Lata Jayaram, Monash Health; Noel Karalus, Waikato District Health Board; Cecilia Tong, Centre for Clinical Trials and Effective Practice; Hans Hockey, Biometrics Matters Ltd.; Conroy Wong, Counties Manukau District Health Board
- 9:35 a.m. Copula Modeling for Developing a Biomarker Panel for Prediction of Dengue Hemorrhagic Fever—
 ◆ Hyunsu Ju, The University of Texas Medical Branch; Jong-Min Kim, University of Minnesota, Morris
- 9:50 a.m. Personalized Predictions Using Exogenous Covariates—✦Jie Fan; J. Sunil Rao, University of Miami
- 10:05 a.m. Floor Discussion

504 CC-211 Advances in Machine Learning—Contributed

Section on Statistical Learning and Data Mining, ENAR Chair(s): Qiuyi Han, Harvard University

Reinforcement Learning for Categorical Data and 8:35 a.m. Marginalized Transition Models + Stephen Carden, Georgia Southern University 8:50 a.m. Exploiting Feature Information in Matrix Completion-+Anran Wang, North Carolina State University; Lexin Li, UC Berkeley; Hua Zhou, North Carolina State University Spectral Regularization Algorithms for Learning 9:05 a.m. Corrupted Low-Rank Matrices— Yiwei Zhang, University of Michigan; Ji Zhu, University of Michigan Projection Test for High-Dimensional Mean with 9:20 a.m. Optimal Direction— Yuan Huang, Penn State; Runze Li, Penn State Using Moments and L-Moments to Characterize 9:35 a.m. Graphical Networks-+ Fairul Mohd-Zaid, Air Force Research Lab; Christine Schubert Kabban, Air Force Institute of Technology Convex Modeling of Interactions with Strong 9:50 a.m. Heredity—◆Asad Haris; Daniela Witten, University of Washington; Noah Simon, University of Washington Graph-Guided Matrix Completion-+Eric Chi, 10:05 a.m. Rice University; Arvind Rao, MD Anderson Cancer Center; Christopher Harshaw, Rice University; Ashok Veeraraghavan, Rice University; Salman Asif, Rice University; Richard Baraniuk, Rice University 505 **CC-205**

Clinical Trial Design IV—Contributed Biopharmaceutical Section, Mental Health Statistics Section

Chair(s): Lyrica Liu, Amgen

Allele-Specific RNA Expression Modeling Using 8:35 a.m. Finite Mixture Models + Rong Lu, The Ohio State University; Ryan Smith, The Ohio State University; Michal Seweryn, The Ohio State University; Danxin Wang, The Ohio State University; Amy Webb, The Ohio State University; Wolfgang Sadee, The Ohio State University; Grzegorz Rempala, The **Ohio State University** 8:50 a.m. A More Powerful Method to Analyze Bioequivalence for Endogenous Substances in a Crossover Design-◆ Li Fan, Merck; Lata Maganti, Merck; Lori A. Mixson, Merck; Devan Mehrotra, Merck Incorporating Historical Data in Bayesian Phase 9:05 a.m. I Trial Design: Evaluating the Similarity in Dose-

Toxicity Relationship Between Subgroups-◆ Kentaro Takeda, Astellas; Satoshi Morita, Kyoto University Graduate School of Medicine

- On the Similarity of Two Dose-Response Curves-9:20 a.m. ◆ Bo Jin, Pfizer Inc.; Kerry Barker, Pfizer Inc.
- A Comparison of Confidence/Credible Interval 9:35 a.m. Methods for the Area Under the ROC Curve for Continuous Diagnostic Tests with Small Sample Size— Dai Feng, Merck Research Laboratories; Giuliana Cortese, University of Padova; Richard Baumgartner, Merck
- Interim Treatment Selection Using Exact Binomial 9:50 a.m. Distribution in Clinical Trials— + Bob Zhong, Johnson & Johnson; Gordon Lan, Johnson & Johnson; Surya Mohanty, Johnson & Johnson; Jose Pinheiro, Johnson & Johnson; Sudhakar Rao, Janssen R&D; Kyle Wathen, Johnson & Johnson
- Adjusting for Baseline on the Analysis of Repeated 10:05 a.m. Binary Responses with Missing Data—◆Honghua Jiang; Pandurang M. Kulkarni, Eli Lilly and Company; Craig H. Mallinckrodt, Eli Lilly and Company; Linda Shurzinske, Eli Lilly and Company; Geert Molenberghs, Universiteit Hasselt/Katholieke Universiteit Leuven; Ilya Lipkovich, Quintiles

Invited Sessions 10:30 a.m.—12:20 p.m.



CC-608 ■ ● Differential and/or Biased Missingness:

Myths, Methods, and Manifestations—Invited **Biometrics Section, Mental Health Statistics Section, Section** on Medical Devices and Diagnostics, Section on Statistical **Consulting, Committee on Applied Statisticians**

Organizer(s): William L. Mietlowski, Novartis Oncology Chair(s): William L. Mietlowski, Novartis Oncology

- Knowledge Translation in Statistical Methods: 10:35 a.m. Applied Myth-Busting in the Field of Missing Data-◆ Melanie L. Bell, The University of Arizona; Mallorie Fiero, The University of Arizona; Nicholas Horton, Amherst College; Chiu-Hsieh Hsu, The University of Arizona
- Intention-to-Treat Analysis with Treatment 11:00 a.m. Discontinuation and Missing Data in Clinical Trials-◆ Roderick Little, University of Michigan; Shan Kang, University of Michigan
- Rank-Based Regression Models for Longitudinal 11:25 a.m. Data—**Xin** Tu, University of Rochester; Tian Chen, University of Rochester; Wan Tang, University of Rochester

11:50 a.m. Comparison of Three Longitudinal Rank-Based Tests with Progression-Free Survival (PFS) in Randomized Phase II Oncology Studies When the Phase III Design Is Based on Overall Survival-+Tian Chen, University of Rochester; Weichao Bao, Novartis Oncology; Fei Ma, Novartis Oncology; Yunro Chung, The University of North Carolina at Chapel Hill; William L. Mietlowski, Novartis Oncology

Floor Discussion 12:15 p.m.

CC-609 507 • Using Biomarkers for Better Decisions in Cancer Clinical Trials—Invited **ENAR**, Biometrics Section

Organizer(s): Ken Cheung, Columbia University Chair(s): Ken Cheung, Columbia University

- 10:35 a.m. Power Estimation in Biomarker Studies When Events Are Already Observed— Mei-Yin Polley, National **Cancer Institute** Using Biomarkers for Better Decisions in Cancer 11:00 a.m. Clinical Trials—**♦**Yimei Li, University of Pennsylvania; Ming Wang, Penn State; Ken Cheung, Columbia University 11:25 a.m. Sequential Designs for Individualized Dosing in Phase I Cancer Clinical Trials-+Xuezhou Mao, Sanofi-Aventis U.S.; Ken Cheung, Columbia University 11:50 a.m. Disc: Daniel Heitjan, Southern Methodist University Floor Discussion 12:10 p.m.
- 508

CC-Ballroom 6E

Wald Lecture II—Invited IMS

Organizer(s): Antonio Lijoi, University of Pavia Chair(s): James M. Robins, Harvard University

10:35 a.m. Offline Data Analysis Methods and Learning Algorithms for Constructing Mobile Treatment Policies-+Susan A. Murphy, University of Michigan

Floor Discussion 12:05 p.m.

● Themed Session ■ Applied Session ◆ Presenter CC-Washington State Convention Center S-Sheraton Seattle GH-Grand Hyatt TCC-The Conference Center

509 CC-205 ■ ● Statistics for High-Frequency Data—Invited

Organizer(s): Per A. Mykland, The University of Chicago Chair(s): Michael S⁻rensen, University of Copenhagen

- **10:35 a.m.** Estimating the Degree of Activity of Jumps of a Discretely Observed Semimartingale—
- 11:05 a.m. Between Data Cleaning and Inference: Pre-Averaging and Robust Estimators of the Efficient Price—◆Per A. Mykland, The University of Chicago; Lan Zhang, University of Illinois at Chicago
- **11:35 a.m.** Continuous Time Analysis of Fleeting Discrete Price Moves—◆Neil Shephard, Harvard University
- **12:05 p.m.** Floor Discussion

510

CC-4C3

■ ● Statistics and Decision-Making in the Supreme Court—Invited

Scientific and Public Affairs Advisory Committee, Conference on Statistical Practice Steering Committee

Organizer(s): Mary W. Gray, American University

Chair(s): Mary W. Gray, American University

- 10:35 a.m. Deadly Statistics: IQ Scores and Capital Punishment in Hall v. Florida— ◆ David Kaye, Penn State
 11:00 a.m. Supreme Court Rulings Impleneting the Sixth Amendment Right to an 'Impartial' Jury— ◆ Joseph B. Kadane, Carnegie Mellon University
 11:25 a.m. Evidence-Based Sentencing and the Scientific Rationalization of Discrimination— ◆ Sonja Starr, University of Michigan
 11:50 a.m. Statistical Issues Arising in Class-Action Equal
- Employment Cases— Weiwen Miao, Haverford College; Joseph L. Gastwirth, The George Washington University
- 12:15 p.m. Floor Discussion

511 CC-2A Monte Carlo Methods Facing New Challenges in Statistics and Sciences—Invited

Section on Statistical Computing, International Chinese Statistical Association

Organizer(s): Zhiqiang Tan, ASA Chair(s): Ming-Hui Chen, University of Connecticut

 10:35 a.m. Local and Stochastic WHAM and Applications in Computational Biophysics—◆Zhiqiang Tan, ASA; Bin Zhang, Temple University; Ronald Levy, Temple University

- 11:00 a.m. A New Monte Carlo Method for Computing Marginal Likelihoods—Yu-Bo Wang, University of Connecticut; Ming-Hui Chen, University of Connecticut; ◆ Lynn Kuo, University of Connecticut; Paul O. Lewis, University of Connecticut
- 11:25 a.m. Stan: What Comes Next—✦Andrew Gelman, Columbia University; Bob Carpenter, Columbia University; Daniel Lee, Columbia University; Michael Betancourt, University of Warwick
- 11:50 a.m. A Bootstrap Metropolis-Hastings Algorithm for Bayesian Analysis of Big Data—✦ Faming Liang, University of Florida; Jinsu Kim, Texas A&M University; Qifan Song, Purdue University
- 12:15 p.m. Floor Discussion

512 CC-607 ■ ● Bayesian Models for Neuroimaging Data—Invited

Section on Statistics in Imaging, Section on Bayesian Statistical Science, International Society for Bayesian Analysis (ISBA)

Organizer(s): Marina Vannucci, Rice University

Chair(s): Mark Fiecas, University of Warwick

- **10:35 a.m.** Source Localization in MEG—**♦** Robert Kass, Carnegie Mellon University
- 10:55 a.m. A Bayesian Approach to the Study of Dynamic Functional Connectivity Networks in fMRI Data—
 ◆ Michele Guindani, MD Anderson Cancer Center; Marina Vannucci, Rice University; Ryan Warnick, Rice University; Erik Erhardt, University of New Mexico; Elena Allen, University of New Mexico; Vince D. Calhoun, University of New Mexico
- 11:15 a.m. Bayesian Approaches for Simultaneous Inference of Brain Activation and Connectivity in Multi-Subject Studies—◆ Raquel Prado, UC Santa Cruz; Hernando Ombao, UC Irvine; Zhe Yu, UC Irvine
- 11:35 a.m. Toward Real-Time Bayesian Inference for Magnetoencephalography—✦Adam Michael Johansen, University of Warwick; Alberto Sorrentino; John Aston, University of Cambridge; Tom E. Nichols, University of Warwick; Wilfrid S. Kendall, University of Warwick
- 11:55 a.m. Disc: DuBois Bowman, Columbia University
- **12:15 p.m.** Floor Discussion

513

TCC-101

■ ● Quantifying and Improving Referee Decision-Making in Sports—Invited

Section on Statistics in Sports

Organizer(s): Michael J. Lopez, Skidmore College Chair(s): Kendra K. Schmid, University of Nebraska Medical Center

● Themed Session 🔳 Applied Session 🔶 Presenter 🛛 CC-Washington State Convention Center S-Sheraton Seattle GH-Grand Hyatt TCC-The Conference Center

10:35 a.m.	Pecuniary Bias Among College Football Referees— ◆Ryan Rodenberg, Florida State University
10:55 a.m.	Refs: They're Just Like Us! Adversarial and Social Pressures in the National Football League— ✦Michael J. Lopez, Skidmore College
11:15 a.m.	Umpire Performance Improvements in MLB and Impacts on Run Scoring— Brian Mills, University of Florida
11:35 a.m.	Acquiring, Visualizing, and Modeling MLB Umpire Strike/Ball Decisions with PITCHf/x Data— Carson Sievert, Iowa State University
11:55 a.m.	Disc: Trey Causey, Facebook
12:15 p.m.	Floor Discussion

514 CC-2B ■ ● Novel Algorithms for Big Data Analytics— Invited

General Methodology

Organizer(s): Ping Ma, University of Georgia Chair(s): Ping Ma, University of Georgia

10:35 a.m.	Variable Screening in Biothreat Detection Using Weighted Leverage Score— ♦ Wenxuan Zhong, University of Georgia
11:00 a.m.	Case-Specific Random Forests for Big Data Prediction— ◆Dan Nettleton, Iowa State University
11:25 a.m.	Generative Modeling of Convolutional Neural Networks— ◆Ying Nian Wu, UCLA
11:50 a.m.	Large-Scale Tagging of Unstructured Data— ◆Junhui Wang, City University of Hong Kong; Xiaotong Shen, University of Minnesota; Yiwen Sun, University of Minnesota; Annie Qu, University of Illinois at Urbana-Champaign
12:15 p.m.	Floor Discussion

515

CC-3A

Sirken Award Session—Invited Sirken Award

Organizer(s): Ronald Wasserstein, ASA Chair(s): John Czajka, Mathematica Policy Research

10:35 a.m.	Surveys as Social Interactions— ♦ Norman M.
	Bradburn, NORC at the University of Chicago

Floor Discussion 11:05 a.m.

516

CC-4C2

Utilizing Administrative Records and Adaptive Design in the 2020 Census—Invited

Government Statistics Section, Statistics Without Borders

Organizer(s): Vincent Thomas Mule, U.S. Census Bureau Chair(s): Vincent Thomas Mule, U.S. Census Bureau

10:35 a.m.	Adaptive Design Research for the 2020 Census— ◆Scott Konicki, U.S. Census Bureau
11:00 a.m.	 ◆ Scott Roller, U.S. Census Bureau Market Research for the 2020 Census— ◆ Andrew Keller, U.S. Census Bureau
11:25 a.m.	Administrative Record Research to Reduce Contacts in the 2020 Census— ADarcy Steeg Morris, U.S. Census Bureau
11:50 a.m.	Disc: Michael Larsen, The George Washington University
12:15 p.m.	Floor Discussion

CC-4C4 517 Making Better Decisions with Data Science—Invited

Section on Statistical Consulting, Government Statistics Section, Section on Statistical Education, Statistics Without Borders, Committee on Applied Statisticians

Organizer(s): Chuck Kincaid, Experis Business Analytics Chair(s): Matt Rosales, Experis Business Analytics

10:35 a.m.	Collaborative Data Science with CoLaboratory— ✦Kayur Patel, Google
11:00 a.m.	Going Deep and Living to Tell the Tale: Keys to Delivering Impactful End-to-End Stories to Executive Audiences— ◆Paul Swiontkowski, Microsoft
11:25 a.m.	Disc: Chuck Kincaid, Experis Business Analytics
11:50 a.m.	Floor Discussion

518

Recent Advances in Nonparametric Inference Based on Copula-Induced Dependence—Invited

Journal of Nonparametric Statistics

Organizer(s): Irene Gijbels, KU Leuven

Chair(s): Irene Gijbels, KU Leuven

- Nonparametric Copula Estimation Under Bivariate 10:35 a.m. Censoring—◆Olivier Lopez, CREST-Ensai; Svetlana Gribkova, UniversitÈ Pierre et Marie Curie
- Nonparametric Conditional Copula Estimation-11:05 a.m. ♦ Marek Omelka, Charles University in Prague;

CC-203

● Themed Session ■ Applied Session ◆ Presenter CC-Washington State Convention Center S-Sheraton Seattle GH-Grand Hyatt TCC-The Conference Center

Irene Gijbels, KU Leuven; Noel Veraverbeke, Hasselt University

- 11:35 a.m. Quantile and Copula Spectra for Time Series—
 ◆ Stanislav Volgushev, Ruhr University Bochum; Holger Dette, Ruhr University Bochum; Marc Hallin, ECARES/Princeton; Tobias Kley, Ruhr University Bochum
- 12:05 p.m. Floor Discussion

519

Noether Award—Invited

CC-3B

Noether Award Committee, ASA, International Indian Statistical Association

Organizer(s): Dennis Boos, North Carolina State University Chair(s): Dennis Boos, North Carolina State University

- 10:35 a.m. Nonlinear Function-on-Function Regression Models—✦Arnab Maity, North Carolina State University
- 11:05 a.m.
 Fifty Years of Nonparametric Statistics—♦Willem R. van Zwet, University of Leiden
- 11:35 a.m. Floor Discussion

Topic-Contributed Sessions 10:30 a.m.—12:20 p.m.

520 CC-307 ■ ● Survival Methods for Risk Analysis— Topic-Contributed Section on Risk Analysis Organizer(s): Xin He, University of Maryland Chair(s): Jing Zhang, University of Maryland		
10:35 a.m.	Risk Analysis Using First Hitting Times and Threshold Regression— ♦ Mei-Ling Ting Lee, University of Maryland	
10:55 a.m.	Evaluating Calibration of Risk Prediction Models— Auth Pfeiffer, National Cancer Institute	
11:15 a.m.	A Model for Time-to-Fracture with a Shock Stream Superimposed on Progressive Degradation: The Study of Osteoporotic Fractures—◆Xin He, University of Maryland; G.A. Whitmore, McGill University; Geok Yan Loo, University of Maryland; Marc C. Hochberg, University of Maryland, Baltimore; Mei-Ling Ting Lee, University of Maryland	

11:35 a.m.	A Semiparametric Inverse-Gaussian Model and Inference for Survival Data with a Cured Proportion— Sangbum Choi, The University of Texas at Houston; Xuelin Huang, MD Anderson Cancer Center; Janice Cormier, MD Anderson Cancer Center; Kjell Doksum, University of
	Wisconsin - Madison
11:55 a.m.	Disc: Yu-Wei Chang, Boehringer Ingelheim
12:15 p.m.	Floor Discussion

521 CC-310 ■ ● Statistical Challenges in Environmental and Ecological Monitoring—Topic-Contributed

Section on Statistics and the Environment

Organizer(s): Peter F. Craigmile, The Ohio State University Chair(s): Peter F. Craigmile, The Ohio State University

- 10:35 a.m. Challenges in Modeling Air Pollution and Understanding Its Impact on Human Health—
 ◆ Alastair Rushworth; Duncan Lee, University of Glasgow; Sujit Sahu, University of Southampton; Sabyasachi Mukhopadhyay, University of Southampton
 10:55 a.m. Revisiting the Analytic Framework: Spatial
- Measurement Error in Air Pollution Epidemiology— ✦Adam Szpiro, University of Washington
- 11:15 a.m. A Bayesian Functional Data Model for Coupling High-Dimensional LiDAR and Forest Variables Over Large Geographic Domains—✦Andrew O. Finley, Michigan State University; Sudipto Banerjee, UCLA; Yuzhen Zhou, Michigan State University; Bruce Cook, NASA Goddard Space Flight Center
- 11:35 a.m. National Aquatic Resource Surveys: Use of Geospatial Data in Their Design and Spatial Prediction at Nonmonitored Locations—◆Anthony R. Olsen, EPA Western Ecology Division; Thomas M. Kincaid, EPA Western Ecology Division; Marc H. Weber, EPA Western Ecology Division; Ryan A. Hill, ORISE U.S. EPA Western Ecology Division; Scott G. Leibowitz, EPA Western Ecology Division
- **11:55 a.m.** Statistical Ecology: Responding to Technological Advances in Field Methods—**♦ Stephen Buckland, University of St. Andrews**

12:15 p.m. Floor Discussion

GENERAL PROGRAM SCHEDULE

● Themed Session 🔳 Applied Session 🔶 Presenter 🛛 CC-Washington State Convention Center S-Sheraton Seattle 🛛 GH-Grand Hyatt TCC-The Conference Center

522

Survey Data Collection: Going Online or Going Off-Track? Exploring Statistical Issues in Online Nonprobability Panels Research-**Topic-Contributed**

Survey Research Methods Section, Statistics Without Borders, Section on Statistical Consulting, Committee on Applied Statisticians

Organizer(s): Stanislav Kolenikov, Abt SRBI Chair(s): Stanislav Kolenikov, Abt SRBI

10:35 a.m.	A Compositional Approach to Survey Inference— ◆J. Brick, Westat
10:55 a.m.	A Model-Based Approach for Achieving a Representative Sample—✦George Terhanian, NPD Group; John Bremer, Toluna; Jonathan Olmsted, NPD Group
11:15 a.m.	Variance Estimation for Surveys from Internet Panels— ◆Douglas Rivers, Stanford University
11:35 a.m.	Matching Nonprobability Internet Panel Samples with Probability Samples—✦Charles DiSogra, Abt SRBI; K.P. Srinath, Abt SRBI; Andrew Burkey, Abt SRBI
11:55 a.m.	Disc: Michael Sverchkov, Bureau of Labor Statistics
12:15 p.m.	Floor Discussion

523

CC-201

Recent Developments in Missing Data Methodologies in Nontraditional Missing Data Problems—Topic-Contributed

Mental Health Statistics Section, Health Policy Statistics Section

Organizer(s): Danping Liu, NIH

Chair(s): Zheyu Wang, The Johns Hopkins University

- A Characterization of Missingness-at-Random in 10:35 a.m. a Generalized Shared-Parameter Joint Modeling Framework for Longitudinal and Time-to-Event Data and Sensitivity Analysis—**Geert Molenberghs**, Universiteit Hasselt/Katholieke Universiteit Leuven; Edmund Njeru Njagi, Universiteit Hasselt; Michael G. Kenward, London School of Hygiene and Tropical Medicine; Geert Verbeke, KU Leuven/Universiteit Hasselt; Dimitris Rizopoulos, Erasmus Medical Center
- Handling Missing Data in Multi-Rater Measurement 10:55 a.m. Agreement Data: A Within-Cluster-Resampling Approach—◆Zhen Chen, NICHD/NIH; Yunlong Xie, NICHD/NIH

CC G1	12	11:15 a.r
LC-0		11.15 a.i

- Merging Multiple Longitudinal Studies with Studym. Specific Missing Covariates— + Lu Wang, University of Michigan; Peter X.K. Song, University of Michigan; Fei Wang, Ford Motor Credit
- Biomarker Combination with Partially Observed Gold 11:35 a.m. Standard— Danping Liu, NIH; Ashok Chaurasia, Eunice Kennedy Shriver National Institute of Child Health and Human Development; Zheyu Wang, The Johns Hopkins University
- 11:55 a.m. Causal Analysis in Multi-Arm Trials with Truncation by Death— Linbo Wang, University of Washington; Thomas S. Richardson, University of Washington; Xiao-Hua Zhou, University of Washington
- Floor Discussion 12:15 p.m.

524

CC-210

Advances in Bayesian Computation

Motivated by Applications—Topic-Contributed IMS, Section on Bayesian Statistical Science, International Society for Bayesian Analysis (ISBA), International Indian Statistical Association

Organizer(s): James M. Flegal, UC Riverside Chair(s): Murali Haran, Penn State

- 10:35 a.m. Fast, Fully Bayesian Spatiotemporal Inference for fMRI Data-+John Hughes, University of Minnesota; Donald Musgrove, University of Minnesota; Lynn Eberly, University of Minnesota
- Estimating Standard Errors for Importance 10:55 a.m. Sampling Estimators with Multiple Markov Chains-◆ Vivekananda Roy, Iowa State University; Aixin Tan, The University of Iowa; James M. Flegal, UC Riverside
- 11:15 a.m. Relative Fixed-Width Stopping Rules for High-Dimensional MCMC-+James M. Flegal, UC Riverside; Lei Gong, UC Riverside
- An MCMC Algorithm for Parameter Estimation in 11:35 a.m. Signals with Hidden Intermittent Instability-+Radu Herbei, The Ohio State University; Nan Chen, New York University; Dimitrios Giannakis, New York University; Andrew J. Majda, New York University
- 11:55 a.m. A Modified Conditional Metropolis-Hastings Sampler-+Alicia Johnson, Macalester College

Floor Discussion 12:15 p.m.

● Themed Session 🔳 Applied Session 🔶 Presenter 🛛 CC-Washington State Convention Center S-Sheraton Seattle GH-Grand Hyatt TCC-The Conference Center

525

TCC-202

CC-615

Causal Inference and Experiments in Networks—Topic-Contributed

Business and Economic Statistics Section, Government Statistics Section

Organizer(s): Dean Eckles, Facebook

Chair(s): Elizabeth Ogburn, Johns Hopkins Bloomberg School of Public Health

10:35 a.m.	Protocols for Randomized Experiments to Identify
	Network Contagion— Andrew C. Thomas,
	University of Florida

- 10:55 a.m. Identification and Estimation of Spatial Causal Effects— **Peter M. Aronow, Yale University;** Cyrus Samii, New York University
- Design and Analysis of Experiments in Networks: 11:15 a.m. Reducing Bias from Interference-+ Dean Eckles, Facebook; Brian Karrer, Facebook; Johan Ugander, Microsoft Research
- Estimation of Monotone Treatment Effects in 11:35 a.m. Network Experiments— David Choi, Carnegie Mellon University
- 11:55 a.m. Disc: Guido Imbens, Stanford University Graduate School of Business
- Floor Discussion 12:15 p.m.

526

New Challenges in Multiplicity Adjustments—Topic-Contributed

Biopharmaceutical Section

Organizer(s): Frank Bretz, Novartis Chair(s): Dong Xi, Novartis

- Group-Sequential Strategies for Clinical Trials 10:35 a.m. When Comparing Two Interventions Using Multiple Co-Primary Endpoints — Toshimitsu Hamasaki, National Cerebral and Cardiovascular Center; Koko Asakura, National Cerebral and Cardiovascular Center; Scott R. Evans, Harvard University
- Visualizing Multiple Objectives in Flexible and Group 10:55 a.m. Sequential Designs— + Florian Klinglmueller, Medical University Vienna
- Power and Type-1 Error of Global Versus Local Tests 11:15 a.m. with Special Reference to Closed Testing Procedures for Multiple Endpoints in Clinical Trials-+ Dror Rom, Prosoft Clinical
- Logical Inference on Efficacy in Subgroups and Their 11:35 a.m. Combinations in Personalized Medicine-+Jason Hsu, The Ohio State University
- 11:55 a.m. Thresholding of a Continuous Biomarker Based on a New Concept That Correctly Infers Efficacy in the

Target Subgroup—♦Yi Liu; Jason Hsu, The Ohio State University; Szu-Yu Tang, Ventana Medical Systems, Inc.

Floor Discussion 12:15 p.m.

527

CC-212

Modern Nonparametric Methods for Complex Data—Topic-Contributed

Section on Nonparametric Statistics, International Indian Statistical Association

Organizer(s): Li-Shan Huang, National Tsing Hua University Chair(s): Yu-Jen Cheng, National Tsing Hua University

- 10:35 a.m. Differential Equation-Assisted Local Polynomial Regression—♦ Willard Braun, The University of British Columbia Partly Parametric Generalized Additive Model-10:55 a.m. ◆ Kung-Sik Chan, The University of Iowa; **Tianyang Zhang**, Travelers Semiparametric Estimation Approach for the 11:15 a.m. Sufficient Dimension-Reduction Model-+Chin-Tsang Chiang, National Taiwan University Nonparametric Flow Cytometric Classifiers-11:35 a.m. ◆Ollivier Hyrien, University of Rochester; Andrea Baran, University of Rochester; Michael Becker, University of Rochester Nonparametric Analysis of Covariance in Partial 11:55 a.m. Linear Models with Factor-by-Curve Interactions-◆Li-Shan Huang, National Tsing Hua University
 - Floor Discussion 12:15 p.m.

CC-304

528 Functional, Missing, and High-Dimensional Covariates in Mixed Models-Topic-Contributed

International Indian Statistical Association

```
Organizer(s): Akshita Chawla, Michigan State University
Chair(s): Tapabrata Maiti, Michigan State University
```

- Estimating Effects of Functional Covariates in 10:35 a.m. Functional Mixed Models— Fabian Scheipl, Ludwig Maximilians University Munich; Sonja Greven, LMU
- 10:55 a.m. Improved Random Effect Specification for Semiparametric Mixed Models-Philip Reiss, New York University School of Medicine; + Pei-Shien Wu, New York University School of Medicine; Jeff Goldsmith, Columbia University
- Kenward-Roger Approximation for Linear Mixed 11:15 a.m. Models with Missing Covariates-+Akshita Chawla, Michigan State University; Tapabrata Maiti,

531

Michigan State University; Samiran Sinha, Texas A&M University

- 11:35 a.m. Estimation and Variable Selection in High-Dimensional Linear Mixed Models— Abhishek Kaul, Michigan State University; Akshita Chawla, Michigan State University; Tapabrata Maiti, Michigan State University
- Generalized Function-on-Function Regression-11:55 a.m. ◆ Janet S. Kim, North Carolina State University; Ana-Maria Staicu, North Carolina State University; Arnab Maity, North Carolina State University
- Floor Discussion 12:15 p.m.

Topic-Contributed Panels 10:30 a.m.—12:20 p.m.

529

CC-204

• The Quest for Good Assessments for **Research and Evaluation**—Topic-Contributed **Section on Statistical Education**

Organizer(s): Laura Ziegler, Iowa State University Chair(s): Joan Garfield, University of Minnesota

- Panelists: ✦Laura Ziegler, Iowa State University
 - ✦Elizabeth Fry, University of Minnesota
 - ✦Matt Beckman, University of Minnesota
 - ✦Anelise Sabbag, University of Minnesota
 - ◆ Ethan Brown, University of Minnesota

12:15 p.m. Floor Discussion

530

CC-206

Statistical Competencies for TSHS Learners: Evolution and Evaluation-Topic-Contributed

Section on Teaching of Statistics in the Health Sciences, Section on Statistical Education

Organizer(s): Felicity Boyd Enders, Mayo Clinic

Chair(s): Steven Grambow, Duke University

◆ Felicity Boyd Enders, Mayo Clinic Panelists:

> ◆ Bob Oster, The University of Alabama at Birmingham

◆ Leah J. Welty, Northwestern University Feinberg School of Medicine

◆Susan Perkins, Indiana University

Floor Discussion 12:15 p.m.

CC-606

Issues That Arise During the FDA **Review of Applications Containing Patient**and Clinician-Reported Outcomes-Topic-Contributed

Health Policy Statistics Section

Organizer(s): Laura Lee Johnson, FDA

Chair(s): Paul Kluetz, FDA/CDER/OND/OHOP Panelists:

- ◆Laura Lee Johnson, FDA
 - ◆ Scott Komo, FDA/CDER/OTS/OB/DBIV
 - ✦Thomas Birkner, FDA/CDER/OTS/OB/DBI
 - ✦LaRee Tracy, FDA/CDER/OTS/OB/DBIV
 - ◆ Stephen Wilson, FDA/CDER/OTS/OB/DBIII
 - ◆Wen-Hung Chen, FDA/CDER/OND/SEALD
 - ✦Martin Ho, FDA/CDRH

Floor Discussion 12:15 p.m.

Contributed Sessions 10:30 a.m.—12:20 p.m.

532

TCC-204

Bayesian Modeling for Business and Economics—Contributed

Business and Economic Statistics Section, Section on Bayesian Statistical Science, International Society for Bayesian Analysis (ISBA)

Chair(s): Rongning Wu, Baruch College

10:35 a.m.	Modeling with Mixture of the Popular Models— ✦Min Deng, University of Maryville of St. Louis
10:50 a.m.	Marginal Parametric Data Fusion Without Conditional Independence— ◆Takahiro Hoshino, The University of Tokyo
11:05 a.m.	Prior Specification for Multivariate Regime-Switching Asset Simulations—
11:20 a.m.	Establishing the Foundation of Hedge Fund Asset Allocation Decisions Using Bayesian Modeling— ✦Weiren Chang, JP Morgan
11:35 a.m.	Bayesian Analysis of LOT Liquidity Model— ✦Wandi Zhao, Peking University; Mingjin Wang, Peking University
11:50 a.m.	Bayesian Estimation Applications in Sales and Use Tax Audit Sampling— ♦ Roger Pfaffenberger ,

● Themed Session ■ Applied Session ◆ Presenter CC-Washington State Convention Center S-Sheraton Seattle GH-Grand Hyatt TCC-The Conference Center

The Impact of Piped Water on the Mortality 12:05 p.m. in Inter-War Tokyo: Bayesian Disease Mapping Approach—+Genya Kobayashi, Chiba University; Kota Ogasawara, Tokyo Institute of Technology; Shinichiro Shirota, Duke University

533 **CC-603** Statistical Design for Sophisticated Studies— Contributed

International Chinese Statistical Association

Chair(s): Yueh-Yun Chi, University of Florida

- Optimal Sample Size and Allocation in Disease 10:35 a.m. Diagnostic Testing with Multi-Level Structures- Chong Wang, Iowa State University; Yinan Fang, Iowa State University; Jeffrey Zimmerman, Iowa State University
- The Minimum Required Number of Clusters with 10:50 a.m. Unequal Cluster Sizes in Cluster-Randomized Trials-◆Zhiying You; Rui Wang, Brigham and Women's Hospital; Qing Li, Medical University of South Carolina
- 11:05 a.m. Identification of Dispersion and Location Effects from Partially Replicated Factorial Designs-+Chen-Tuo Liao; Shin-Fu Tsai, Feng Chia University
- 11:20 a.m. A New Construction of Nested Orthogonal Arrays → Shin-Fu Tsai, Feng Chia University
- One-Way MANOVA of High-Dimension with a 11:35 a.m. Small Sample Size-+Jiajuan Liang,
- 11:50 a.m. An Evaluation of Statistical Methods for DNA Li, University of Rochester; Zidian Xie, University of Rochester; Marc Le Pape, University of Hawaii; Timothy Dye, University of Rochester
- Clustering Walter Skeat's 45 Parallel Extracts of 12:05 p.m. William Langland's Piers Plowman—**+**Roger Bilisoly, Central Connecticut State University

534 CC-213 **Bayesian Semiparametric and Nonparametric**

Methods—Contributed Section on Bayesian Statistical Science, International Society

for Bayesian Analysis (ISBA)

Chair(s): Debdeep Pati, Florida State University

- 10:35 a.m. Semiparametric Bayesian Method for High-Dimensional Spherical Data—+ Thomas Jiang, National Chengchi University
- High-Dimensional Nonparametric Regression with 10:50 a.m. Additive Gaussian Process Priors-+Surya Tokdar, **Duke University**

	11:05 a.m.	Bayesian Local Extrema Splines—✦ Matthew Wheeler, NIOSH/CDC; David Dunson, Duke University; Amy Herring, The University of North Carolina at Chapel Hill
2	11:20 a.m.	Flexible Functional Clustering Using Dirichlet Processes—✦Christoph Hellmayr, Duke University; Alan Gelfand, Duke University
>	11:35 a.m.	BERRRI: Bayesian Extendable Reduced Rank Regression Using the Indian Buffet Process Prior—✦Ashlee Valente; Geoffrey S. Ginsburg, Duke University; Barbara Engelhardt, Princeton University
	11:50 a.m.	Cluster Analysis via Random Partition Distributions—
	12:05 p.m.	Floor Discussion

CC-214 535 Bayesian Latent Variable Modeling-Contributed

Section on Bayesian Statistical Science, International Society for Bayesian Analysis (ISBA)

Chair(s): Xiaojing Wang, University of Connecticut

10:35 a.m. Bayesian Model-Based Clustering of Trajectories-✦Meredith Stevenson, Boston University; Paola Sebastiani, Boston University Bayesian Adaptive Lasso for Ordinal Regression with 10:50 a.m. Latent Variables— Xiang-Nan Feng, The Chinese University of Hong Kong; Xinyuan Song; Hao-Tian Wu, Sun Yat-Sen University 11:05 a.m. Multivariate Bayesian Lasso Regression for Latent Achievement Scores— Trevor Park, University of Illinois at Urbana-Champaign; Steven A. Culpepper, University of Illinois at Urbana-Champaign 11:20 a.m. Bayesian Local Influence of Semiparametric Structural Equation Models— **Ming Ouyang**, The Chinese University of Hong Kong; Xiaodong Yan, Yunnan University; Niansheng Tang, Yunnan University; Xinyuan Song, 11:35 a.m. Bayesian Quantile Structural Equation Models-♦ Yifan Wang, The Chinese University of Hong Kong; Xiang-Nan Feng, The Chinese University of Hong Kong; Xinyuan Song, Bayesian Density Regression for Discrete 11:50 a.m. Outcomes—+Georgios Papageorgiou, 12:05 p.m. **Floor Discussion**

GENERAL PROGRAM SCHEDULE

536 CC-611 Sampling Design and Pre-Survey Benefits— Contributed

Government Statistics Section, Survey Research Methods Section

Chair(s): Paul Guerino, Centers for Medicare and Medicaid Services

		1'
10:35 a.m.	Occupational Requirements Survey Sample Design—	
10:50 a.m.	Occupational Requirements Survey (ORS) Data Review Process—✦Ruth Meharenna,	1
11:05 a.m.	 Striking the Balance Between Respondent Protection and Ease of Use: Findings from Testing of the Consumer Expenditure Survey's Web Diary Design— ♦ Nhien To, Bureau of Labor Statistics; Laura Erhard, Bureau of Labor Statistics; Brandon Kopp, Bureau of Labor Statistics 	1 [.]
11:20 a.m.	Using Alternative Mailing Strategies to Boost Internet Response in an Establishment Survey—✦Sharon Stang, Bureau of Labor Statistics; William Mockovak, Bureau of Labor Statistics	5
11:35 a.m.	Testing a Formless Initial Mail-Out in the Business R&D and Innovation Survey—✦Richard Hough, U.S. Census Bureau; Brandon Shackelford, Twin Ravens Consulting	E N S C
11:50 a.m.	Sampling Design for the Primary Farm Household Survey of the Taiwanese Agriculture Study—	1(1(
12:05 p.m.	Results and Data Analysis for the 2013 Fishing, Hunting, and Wildlife–Associated Recreation Survey's Pre-Screener Test— Matthew Herbstritt, U.S. Census Bureau	1

537 CC-306 ■ Marketing Research Methods—Contributed

Section on Statistics in Marketing

Chair(s): Sam Weerahandi, Pfizer Inc.

- 10:35 a.m. Predictive Model-Building for High-Dimensional Marketing Data—✦Atreyee Majumder, Michigan State University; Tapabrata Maiti, Michigan State University
- 10:50 a.m. Tying Mystery Shop Surveys to Business Outcomes—
 ♦ Kurt Pflughoeft, MaritzCX; Sharon Alberg, MaritzCX
- **11:05 a.m.** How Did Marketing Discipline Evolve from 2005 to 2014? An Illustrative Application of Statistical

Methods on a Textual Data Set—✦Igor Barahona, Technical University of Catalonia; Daria Micaela Hern•ndez, Centro de Estudios EconÛmicos y Sociales; HÈctor Hugo PÈrez, Popular Autonomous University of Puebla State; Norma Estela Pimentel, Popular Autonomous University of Puebla State

- 11:20 a.m. A Modeling of Category-Level Purchase and Brand-Level Purchase That Allows Simultaneous Brand Purchase—✦Kei Miyazaki, Kansai University; Takahiro Hoshino, The University of Tokyo
- 11:35 a.m. Trinomial Modeling in One Binary Logit Regression—✦ Stan Lipovetsky, GfK North America
- 11:50 a.m. Application of Principal Component Analysis of Distribution in Sport Analytic—◆Sun Makosso-Kallyth, Degroote-Pain Centre-McMaster University; Brahim Brahim, BigData Visualizations
- **12:05 p.m.** Modern Visualizations for Cluster Partitions—✦ Ewa Nowakowska, GfK; Joseph Retzer, Market Probe

538 Environmental Exposure and Land Use Modeling—Contributed

Section on Statistics and the Environment

Chair(s): Thomas Fisher, Miami University

0:35 a.m. Modeling and Making Fairer Comparison of PM2.5 in Beijing — **Xuan Liang**, Peking University; Song Xi Chen, Peking University/Iowa State University 0:50 a.m. Modeling U.S. Infant Bronchiolitis Rates in the Presence of Spatial Uncertainty—**Candace** Berrett, Brigham Young University; Matthew Heaton, Brigham Young University; Chantel Sloan, Brigham Young University Exploring Exposure Assessment Using EPA Toxic 1:05 a.m. Release Sites in Georgia-+→ Jeffrey Switchenko, Emory University; Catherine Bulka, Emory University; Lance Waller, Emory University; Christopher Flowers, Emory University 11:20 a.m. Analysis of Seasonal Daily Pattern of CO2 Concentration in Antarctica Using Doubly Cyclic Smoothing Splines-+Mihoko Minami, Keio University; Ryo Kiguchi, Keio University 11:35 a.m. Probabilistic Worldwide CO2 Forecasts-Alec Zimmer, University of Washington; Adrian Raftery, University of Washington; Dargan Frierson, University of Washington Pollen-Based Spatial Reconstruction of Past Land 11:50 a.m. Cover: Estimating Latent GMRFs with Dirichlet Observations-+Behnaz Pirzamanbein, Lund University; Johan Lindstr[^]m, Lund University; Marie-JosÈ Gaillard-Lemdahl, Linnaeus University; Anneli Poska, Lund University

CC-308

● Themed Session 🔳 Applied Session 🔶 Presenter 🛛 CC-Washington State Convention Center S-Sheraton Seattle GH-Grand Hyatt TCC-The Conference Center

A Parcel-Level Model for U.S. Agricultural Land 12:05 p.m. Use—**♦** Jonathan Lisic,

539 **CC-619**

■ ● SIE C3: Causal Inference—Contributed Section on Statistics in Epidemiology, Biometrics Section

Chair(s): Yan Wang, UCLA

- Mitigating the Effects of Artificial Censoring in 10:35 a.m. Structural Nested Failure-Time Models-+David Vock, University of Minnesota
- The Causal Inference Paradigm for Network 10:50 a.m. Meta-Analysis with Implications for Feasibility and Practice-+Mireille E. Schnitzer, UniversitÈ de MontrÈal; Russell Steele, McGill University; MichËle Bally, McGill University; Ian Shrier, McGill University
- Causal Inference Under Graph-Based Interference-11:05 a.m. ◆ Shannon Terry, Nationwide; Benjamin Ogorek,
- 11:20 a.m. Causal Modeling for Disparity in Treatment Response— Chen-Pin Wang, Department of **Epidemiology and Biostatistics**
- Causal Mediation Analysis with Measurement Error 11:35 a.m. in Both Exposure and Mediator-+Cheng Zheng, University of Wisconsin - Milwaukee
- 11:50 a.m. SimcAusal R Package: Conducting Transparent and Reproducible Simulation Studies of Causal Effect Estimation with Complex Longitudinal Data-◆Oleg Sofrygin, Kaiser Permanente Northern California/UC Berkeley; Mark Johannes van der Laan, UC Berkeley; Romain Neugebauer, Kaiser Permanente Northern California
- Estimation of the Treatment Effect in the Presence 12:05 p.m. of Interference in Cluster-Randomized Trials of Infectious Disease Prevention— Nicole Carnegie, University of Wisconsin - Milwaukee; Rui Wang, Harvard School of Public Health; Victor De Gruttola, Harvard School of Public Health

CC-620 540 ■ ● SIE CP8: Genetic Epidemiology-Contributed

Section on Statistics in Epidemiology, Biometrics Section Chair(s): Michael P. Jones, The University of Iowa

Detection of Shared Genetic Variants Between 10:35 a.m. Complex Diseases While Preserving LD Structure-◆ Julie Kobie, University of Pennsylvania Perelman School of Medicine; Sihai Zhao, University of Illinois at Urbana-Champaign; Yun R. Li, Children's Hospital of Philadelphia; Hakon Hakonarson, Children's Hospital of Philadelphia; Hongzhe Li, University of Pennsylvania

- 10:50 a.m. Extending Concepts of Gene-Environment Interaction Testing to a DNA Methylation Framework-+Emily Slade, Harvard School of Public Health; Peter Kraft, Harvard School of Public Health
- 11:05 a.m. Rare-Variant Kernel Machine Test for Longitudinal Data for Population and Family Samples— **\\$Qi Yan;** Wei Chen, University of Pittsburgh Children's Hospital of Pittsburgh; Nianjun Liu, The University of Alabama at Birmingham
- Detection of Differentially Methylated Regions Using 11:20 a.m. Kernel Distance and Scan Statistics-+Fengjiao Hu, Georgia Regents University; Hongyan Xu, Georgia Regents University; Varghese George, Georgia **Regents University**
- 11:35 a.m. Testing for Gene-Environment Interactions Under Environment Misspecification-+Ryan Sun, Harvard University; Xihong Lin, Harvard School of Public Health
- From GWAS to Possible Therapeutic: The Story of 11:50 a.m. a Prevalent Neurodegenerative Disease-+ David Fardo, University of Kentucky; Pete Nelson, University of Kentucky
- PCA-Seq: Inferring Population Structure with Rare 12:05 p.m. Variants from Sequencing Data— Jennifer Kirk, University of Washington; Timothy Thornton, University of Washington

CC-610

541 Weighting and Design Effects—Contributed

Survey Research Methods Section, Government Statistics Section, International Indian Statistical Association

Chair(s): Ashley Clark, Indiana University

- 10:35 a.m. Survey Weighting Adjustments and the Design Effect: A Case Study—+ Golshid Chatrchi, Statistics Canada; FranÁois Brisebois, Statistics Canada
- Assessing the Utility of Interviewer Observations for 10:50 a.m. Nonresponse Adjustments in the National Health Interview Survey-+James Dahlhamer, National Center for Health Statistics; Renee Gindi, National Center for Health Statistics; Chris Moriarity, National Center for Health Statistics; Chandra Erdman, U.S. Census Bureau
- Geo-Sampling Weights and Design Effect-11:05 a.m. ◆ Cynthia Bland Augustine, RTI International; Jamie Ridenhour, RTI International; Jennifer Unangst, RTI International; Safaa Amer, RTI International
- An Alternative Raking Approach to Reduce Design 11:20 a.m. Effects-+Nadarajasundaram Ganesh, NORC at the University of Chicago; Vicki Pineau, NORC at the University of Chicago; Kennon Copeland, NORC at the University of Chicago; Zhen Zhao,

CDC; Philip J. Smith, CDC; Meena Khare, National Center for Health Statistics; David Yankey, CDC

- 11:35 a.m. Design, Sampling Weights, Reweighting for Unit Nonresponse, and Monitoring of the Texas Adolescent Tobacco and Marketing Surveillance (TATAMS) Study-+Adriana Perez, The University of Texas Health Science Center; Christian D. Jackson, The University of Texas Health Science Center; Joanne Delk, The University of Texas Health Science Center; Keryn E. Pasch, The University of Texas at Austin; Pablo Martinez, The University of Texas Health Science Center; Raja I. Malkani, Texas Department of Insurance; Melissa Blythe Harrell, The University of Texas Health Science Center
- Efficiency of Standard Regression Model-Based 11:50 a.m. Ratio-Synthetic Estimators in Sample Surveys Combining Time Series and Cross-Sectional Data-◆ Prabhakar Ghangurde,

Floor Discussion 12:05 p.m.

542

CC-605

Society and Networks—Contributed Social Statistics Section, Government Statistics Section

Chair(s): Ron S. Jarmin, U.S. Census Bureau

- 10:35 a.m. Estimating Personal Network Size for Respondent-Driven Sampling Data— Katherine McLaughlin, UCLA; Mark Handcock, UCLA
- 10:50 a.m. Social Interaction in Activity-Based Online Communities—◆Emma Spiro, University of Washington; Zack Almquist, University of Minnesota
- 11:05 a.m. Application of the Local GWESP Statistic in Exponential Random Graph Models for Add Health Social Network Data-+Junchi Guo; Michael Larsen, The George Washington University
- Network Time Series— Cheng You, Penn State; 11:20 a.m. Dennis Lin, Penn State
- Dynamic Social Network Analysis of Smoking 11:35 a.m. Opinion-Gregory Lambert, Sandia National Laboratories; Thomas Moore, Sandia National Laboratories; Patrick Finley, Sandia National Laboratories; Nancy Brodsky, Sandia National Laboratories; Stephen Verzi, Sandia National Laboratories; Katherine Cauthen, Sandia National Laboratories
- 11:50 a.m. Selective Formation of Social and Spatial Groups at a Massive Gathering-+Ian Barnett, Harvard University; Jukka-Pekka Onnela, Harvard University; Tarun Khanna, Harvard University
- Did the Military Interventions in the Mexican Drug 12:05 p.m. War Increase Violence?— + Valeria Espinosa, Google; Donald B. Rubin, Harvard University

543 **CC-613** Model Selection Methods for High-Dimensional Data II—Contributed

Biometrics Section

Chair(s): Patrick Breheny, The University of Iowa

10:35 a.m. Sample Size Calculation While Controlling False Discovery Rate for Differential Expression Analysis with RNA-Seq Experiments-+ Ran Bi, Iowa State University; Peng Liu, Iowa State University False Discovery Rate Control for Spatial Data-10:50 a.m. ✦Alexandra Chouldechova, Carnegie Mellon University Reproducibility Assessment for Feature Selection in 11:05 a.m. High-Dimensional Data— + Chris Fraley, Insilicos LLC; Qunhua Li, Penn State Adaptive Feature Screening via Backward Elimination 11:20 a.m. Distance Correlation—◆Guifang Fu, Utah State University Flexible Multivariate Bayesian Variable Selection: 11:35 a.m. Application to DNA Methylation Induced by Air Pollution-+Kyu Ha Lee, Harvard School of Public Health; Mahlet Tadesse, Georgetown University; Brent Coull, Harvard University Sequential Multiple Testing for Variable Selection to 11:50 a.m. Control Error Rate—✦Hailu Chen, UC Riverside; Cui Xinping, UC Riverside 12:05 p.m. Joint Modeling of Multiplatform Omics Data with the Application to a Lung Adenocarcinoma Study-✦Xuebei An, MD Anderson Cancer Center; Jianhua Hu, MD Anderson Cancer Center; Kim-Anh Do, MD Anderson Cancer Center

544 **CC-614** Mixed Effects Models for Longitudinal Data-Contributed

Biometrics Section, ENAR, Section on Statistics and the Environment, SSC

Chair(s): Juhui James Jiao, J&J PRD

- 10:35 a.m. Covariance Structures for Nested Repeated Measures Designs—♦ Jeffrey Burton, Pennington Biomedical Research Center; Robbie A. Beyl, Pennington Biomedical Research Center; William Johnson, Pennington Biomedical Research Center 10:50 a.m. Estimators of Regression Coefficients in Models for Time Series of Counts-+Rachel Altman, Simon Fraser University; Abdollah Safari, Simon Fraser University; Brian Leroux, University of Washington 11:05 a.m. Combining Generalized Linear Mixed Modeling and Random Effects Modeling to Provide a
 - Comprehensive Understanding of Individual Level

● Themed Session 🔳 Applied Session 🔶 Presenter CC-Washington State Convention Center S-Sheraton Seattle GH-Grand Hyatt TCC-The Conference Center

- 11:20 a.m. A Comparison of Bootstrap Methods for Mixed Model Analysis of Longitudinal Data—✦ Mark Reiser, Arizona State University; Xiao Wang, Arizona State University
- 11:35 a.m. Conditional Modeling of Longitudinal Data with Terminal Event—✦Shengchun Kong, Purdue University; Bin Nan, University of Michigan; John D. Kalbfleisch, University of Michigan
- 11:50 a.m. Power Analysis for the Test on the Location of Quadratic Growth Curves—✦Wanchunzi Yu, Arizona State University; Mark Reiser, Arizona State University
- 12:05 p.m. Floor Discussion

545 CC-211 Technology and Big Data in the Classroom— Contributed

Section on Statistical Education

Chair(s): Zenaida Mateo, University of Manitoba

10:35 a.m.	Keeping It Real: Using Big Data and Interactive Visualization Tools in the Classroom—✦Mia Stephens, SAS Institute; Rob Carver, Stonehill College	
10:50 a.m.	What's in a Name? The Evolution of Statistical Terms Such as Analytics, Big Data, and Data Science— →John McKenzie, Babson College	
11:05 a.m.	Dynamite Plots and Deceit— Steven Millard, Probability, Statistics, & Information; Jane Shofer, University of Washington	
11:20 a.m.	Demonstration of Statistical Concepts with Animated Graphics and Simulations in R— Andrej Blejec , National Institute of Biology	
11:35 a.m.	IntRo: Software for Introductory Statistics—	
11:50 a.m.	Teaching Introductory Regression with R Using Package Regclass—✦Adam Petrie,	
12:05 p.m.	Teaching Statistical Computing Leveraging the Github Ecosystem— Colin Rundel,	
546 CC-616 Adaptive Design III—Contributed		

Biopharmaceutical Section Chair(s): LingLing Han,

10:35 a.m. Interim Equivalence Test with Application in Drug Development—**♦ Yansong Cheng**,

10:50 a.m.	Issues in Planning and Conduct of Sample Size Re- Assessment in Medical Device Trials— +Laura Lu , FDA/CDRH
11:05 a.m.	An ROC-Based Approach to Interim Go/No-Go Decision-Making and Design Optimization in Late Phase Clinical Trials—✦ Deli Wang, AbbVie; Cui Lu, AbbVie; Lanju Zhang, AbbVie; Bo Yang, AbbVie Pharmaceutical Research & Development
11:20 a.m.	Recurrent Event Analyses Illustrated in the Pivotal Exacerbation Study SPARK in the Respiratory Area—✦Hua Li, Novartis; Paul Gallo, Novartis Pharmaceuticals; Richard Cook, University of Waterloo
11:35 a.m.	Robust Optimal Interval Design with an Application to Dose-Finding in Drug-Combination Trials— ◆ Ruitao Lin, The University of Hong Kong; Guosheng Yin, The University of Hong Kong
11:50 a.m.	Multiple Comparisons with Two Controls for Ordered Categorical Responses—◆Ping Yang, The Chinese University of Hong Kong; Siu Hung Cheung, The Chinese University of Hong Kong; Wai Yin Poon, The Chinese University of Hong Kong

12:05 p.m. Floor Discussion

547

CC-401

New Developments in Machine Learning— Contributed

Section on Statistical Learning and Data Mining

Chair(s): Wesley Tansey, The University of Texas at Austin

10:35 a.m.	A Variational EM Approach for Fitting Mixed Membership Models with Rank Data—✦Y. Samuel Wang, University of Washington; Elena Erosheva, University of Washington
10:50 a.m.	Use of Flow Field Forecasting for Bivariate Responses—
11:05 a.m.	Learning Statistical Manifolds for Subsequent Inference—✦ Michael Trosset, Indiana University; Carey E. Priebe, The Johns Hopkins University
11:20 a.m.	Kernel Partial Correlation with an Application to Single Cell Sequencing Data Analysis— \Rightarrow Ji Hwan Oh, Purdue University; Hyonho Chun; Faye Zheng Purdue University; Rebecca Doerge, Purdue University
11:35 a.m.	Regression Estimation Diagnostics Measures for High-Dimensional Regression—◆Yanjia Yu, University of Minnesota, Twin Cities; Yuhong Yang, University of Minnesota, Twin Cities

- 11:50 a.m. Measuring the Convergence Rate of Random Forests via the Bootstrap-+ Miles Lopes, UC Berkeley
- 12:05 p.m. Statistics on Data Streams with Applications on Mining High-Impact Computer Network Events-◆ Shrijita Bhattacharya, University of Michigan; Stilian Stoev, University of Michigan; George Michailidis, University of Florida; Michael Kallitsis, Merit Network, Inc.

548

CC-4C1

Network Analysis—Contributed

Section on Statistical Learning and Data Mining, ENAR, International Chinese Statistical Association

Chair(s): Ashley Petersen, University of Washington

- 10:35 a.m. Two Sample Mean Test in High-Dimensional Compositional Data + Yuanpei Cao, University of Pennsylvania; Wei Lin, Peking University; Hongzhe Li, University of Pennsylvania
- Using Data Depth vs. Depth Classifier for Detecting 10:50 a.m. Communities in Networks-+Yahui Tian, The University of Texas at Dallas
- 11:05 a.m. Analysis of the Formation of the Structure of Social Networks Using Latent Space Models for Ranked Dynamic Networks— Daniel Sewell, University of Illinois at Urbana-Champaign; Yuguo Chen, University of Illinois at Urbana-Champaign
- Nonparametric Network Denoising-+Yuan 11:20 a.m. Zhang, University of Michigan; Elizaveta Levina, University of Michigan; Ji Zhu, University of Michigan
- On Additive Partial Correlation Operator and 11:35 a.m. Nonparametric Estimation of Graphical Models-◆ Kuang-Yao Lee, Yale University; Bing Li, Penn State; Hongyu Zhao, Yale School of Public Health
- Network Reconstruction for Ordinary Differential 11:50 a.m. Equations— Shizhe Chen, University of Washington; Daniela Witten, University of Washington; Ali Shojaie, University of Washington
- Directed Network Modeling Problems for High-12:05 p.m. Dimensional Data-+ Sung Won Han, New York University

CC-617 Power and Sample Size II—Contributed

Biopharmaceutical Section

549

Chair(s): Grace Liu, Johnson & Johnson, Janssen R&D

- 10:35 a.m. Using Mixture Model for the Time-to-Event Data in Oncology Studies— Weichao Bao, Novartis Oncology; Jason Liao, Novartis Pharmaceuticals
- 10:50 a.m. Testing the Difference in the Cumulative Risk

Distributions of Two Events-Sujata Patil, Memorial Sloan Kettering Cancer Center; Deborah Kuk, Memorial Sloan Kettering Cancer Center

- 11:05 a.m. A Population-Enrichment Adaptive Design Strategy for Vaccine Efficacy Trial-+Shu-Chih Su, Merck Research Laboratories; Ivan S.F. Chan, Merck **Research Laboratories**
- Joint Analysis of Two Distinct but Interrelated 11:20 a.m. Disease Processes in Multiple Sclerosis-+Tristan Massie, FDA
- Metrics for Comparison of Phase I Dose-Finding 11:35 a.m. Designs—♦ Hong Wang, University of Pittsburgh **Cancer Institute**
- 11:50 a.m. Statistical Approaches to Outliers Test in Bioassay Analytical Testing Data—**♦**Lingmin Zeng, MedImmune; Binbing Yu, MedImmune; Harry Yang, MedImmune
- Multiplicity Adjustment for Noninferiority Design-12:05 p.m. ◆ Jing Zhao, Merck Research Laboratories

550

Multiplicity II—Contributed

Biopharmaceutical Section Chair(s): Wei Zhang, FDA

10:35 a.m. Conditional Type I Error and Conditional Power of Historical Control Studies-+Bingzhi Zhang, Sanofi; Hui Quan, Sanofi Estimation of Biomarker Responses in Presence of 10:50 a.m. Missing Biomarker Status-+Shengyan Hong, Simultaneous Tolerance Intervals and Prediction 11:05 a.m. Intervals for Some Multivariate Normal Populations-+Malick Mbodj, FDA A Bayesian Analysis of Disease Modification Using 11:20 a.m. Doubly Randomized Delayed-Start and Matched-Control Design Paradigms-+ Ibrahim Turkoz. Janssen R&D; Marc Sobel, Temple University Measurement of Average Bioequivalence or 11:35 a.m. Noninferiority-+Wanjie Sun, FDA; Stella Grosser, FDA; Yi Tsong, FDA Composite Score-Based Decision Rule as a Predictive 11:50 a.m. Signature for Patient Subgroup Identification—**Xin** Huang; Yan Sun, AbbVie; Lu Tian, Stanford University; Viswanath Devanarayan, AbbVie 12:05 p.m. Floor Discussion

CC-618

Contributed Poster Presentations 10:30 a.m.—12:20 p.m.

551

CC-4B

Contributed Oral Poster Presentations: Section on Statistical Graphics-Contributed

Section on Statistical Graphics

Chair(s): Lan Xue, Oregon State University

Section on Statistical Graphics

- Multi-Layered Networks Estimation with Penalized 1 Maximum Likelihood-+Jiahe Lin; Sumanta Basu, University of Michigan; George Michailidis, University of Florida; Moulinath Banerjee, University of Michigan
- Introduction and Application of a New Type of Jittered 2 Scatter Plot: The Line-Up Jittered Scatter Plot−♦ Charlie C. Liu, Kythera Biopharmaceuticals, Inc.; Todd M. Gross, Kythera Biopharmaceuticals, Inc.

552

CC-4B

Contributed Oral Poster Presentations: Section on Statistical Learning and Data Mining-Contributed

Section on Statistical Learning and Data Mining Chair(s): Lan Xue, Oregon State University

Section on Statistical Learning and Data Mining

- 3 A B-Spline Hidden Markov Clustering Model with an Application to Wikipedia Elite Editor Activities Modeling-♦Wutao Wei.
- Gaussian Processes for Advanced Warning of Patient 4 Deterioration → Glen Colopy, University of Oxford; Stephen J. Roberts, University of Oxford; David A. Clifton, IBME - University of Oxford
- Projection Pursuit Classification Random Forest-5 ◆Natalia A. Da Silva, Iowa State University; Eun-Kyung Lee, Ewha Womans University; Dianne Cook, Iowa State University
- Inference on Mean Treatment Effects After Model 6 Selection → Jingshen Wang, University of Michigan
- Data Mining to Explore Trends in Undergraduate 7 Retention and Graduation Rates at NKU−♦Mark Lancaster, Northern Kentucky University; Kacie Kotnik, Northern Kentucky University; Nathaniel Hudson, Northern Kentucky University; Amy Becknell, Northern Kentucky University; Madhura Kulkarni, Northern Kentucky University; Maureen Doyle, Northern Kentucky University; Kristi Haik, Northern Kentucky University; Joseph Nolan, Northern Kentucky University
- 8 Climate Changes and Agricultural Production: A Big Data Analysis Approach-+Hsi-Guang Sung, Microsoft; Elva Chen, Santa Clara Univeristy
- Fungi Identify the Geographic Origin of Dust Samples-9 ◆Neal Grantham, North Carolina State University:

Brian J. Reich, North Carolina State University; Krishna Pacifici, North Carolina State University; Eric Laber, North Carolina State University; Holly L. Menninger, North Carolina State University; Jessica B. Henley, University of Colorado; Albert Barberan, University of Colorado; Jonathan W. Leff, University of Colorado; Noah Fierer, University of Colorado; Robert Dunn, North Carolina State University

- 10 Effect of Variable Selection Bias in Logistic Regression: Simulation Study-+Tristan Grogan; David Elashoff, UCLA
- An Approach for Constructing Regression Tree on 11 Interval-Valued Variables— Asanao Shimokawa, Tokvo University of Science; Yohei Kawasaki, University of Shizuoka; Etsuo Miyaoka, Tokyo University of Science
- Batch Sampling for Computer Experiments: Methods and 12 Simulation-✦Aaron Quan, The Ohio State University
- Comparing Clustering Algorithms and Transformation 13 Methods for Categorical Data—♦Tingting Zhang, Press Ganey Associates; Jenhao Cheng, Press Ganey Associates
- Online Statistical Learning Algorithms—♦ Joshua Day, 14 North Carolina State University
- 15 Choosing the Number of Clusters in Monothetic Clustering → Tan V. Tran, Montana State University; Mark C. Greenwood, Montana State University
- 16 Reduced-Rank Signal Extraction Approach for Sparse Multivariate Response Regression—**+**Xin Qi, Georgia State University; Ruiyan Luo, Georgia State University
- Maximum Likelihood Estimation of the Mixture of 17 Log-Concave Densities with Application to Mixture Regression—✦Hao Hu, North Carolina State University
- 18 Discovering and Predicting Influential Users During Urgent Diffusion Events on Social Media-+ Hechao Sun, University of Maryland Robert H. Smith School of Business; Shawn Mankad, University of Maryland; William Rand, University of Maryland

553

CC-4B **Contributed Oral Poster Presentations: Section** on Statistical Computing—Contributed

Section on Statistical Computing

Chair(s): Lan Xue, Oregon State University

Section on Statistical Computing

- Functional Modeling of Longitudinal Data with the SSM 19 Procedure-*Rajesh Selukar, SAS Institute
- 20 Advances in the Development of a High-Level Matrix Language—✦Luis Frank, University of Buenos Aires; Guillermo Frank, University of Buenos Aires
- A Study of the Effects of Correlation and Prevalent Rate 21 Distribution in the Item List of Non-Random Response Models: ICT, DICT, SSC-♦Jay Schaffer, University of Northern Colorado; Caroline Emsermann, University of Northern Colorado
- 22 Statistical Characteristics of Coverage Optimization

Based on a Sample Mean Approach—✦Martin Levy, University of Cincinnati; James J. Cochran, The University of Alabama; Zhiyuan Dong, Integral Analytics

- 23 Sample Size and Unusual Data Points-✦Morteza Marzjarani,
- 24 Time-Varying Dynamic Orthogonal Component Analysis—✦Xiao Wang; Mohsen Pourahmadi, Texas A&M University
- 25 Nonparametric Modeling and Break-Point Detection for Time Series of Counts—✦ Qi Gao, UC Davis; Thomas C.M. Lee, UC Davis; Chun Yip Yau, Chinese University of Hong Kong

Section on Statistical Learning and Data Mining

26 Trend-Filtered Projections for PCA—✦Liubo Li, The Ohio State University; Vincent Vu, The Ohio State University

Section on Statistical Computing

- 27 Extended Transformed-Transformer (ETT) Method for Generating Families of Continuous Distributions—◆Eno Akarawak, University of Lagos; Ismail Adedeji Adeleke, University of Lagos; Raymond Okonkwo Okafor, University of Lagos
- 28 Sample Size Determination for Complex Longitudinal Trials via Monte Carlo Simulation→Simcha Pollack, St. Francis Hospital; Robert Fireworker, St. John's University Tobin College of Business; Leonard Presby, William Paterson University
- 29 Variable Selection for Adaptive MAVE—✦Hossein Moradi Rekabdarkolaee, Virginia Commonwealth University; Qin Wang, Virginia Commonwealth University; Edward Boone, Virginia Commonwealth University
- 30 The Multivariate Extended Skew Normal Distribution and Its Quadratic Forms—♦ Weizhong Tian, New Mexico State University; Tonghui Wang, New Mexico State University; Cong Wang, New Mexico State University
- 31 A Sensitivity Analysis of Different Regression Models for Competing Risks Data Through a Simulation Study→Yuliang Liu, The University of Alabama at Birmingham; Charity J. Morgan, The University of Alabama at Birmingham; Gary R. Cutter, The University of Alabama at Birmingham

554

Contributed Oral Poster Presentations: Section on Statistics in Epidemiology—Contributed Section on Statistics in Epidemiology

CC-4B

Chair(s): Lan Xue, Oregon State University

Section on Statistics in Epidemiology

- 32 Likelihood-Based Inference on Weakly Interacting State-Space Processes—◆Joon Ha Park,
- 33 Clustering Technique Applied to a Case-Control Study of the Association of Emergency Department Respiratory Admissions and School Outdoors and Indoors Exposures, New York State—◆ JeanPierre Munsie, CEH/New York

State Department of Health; Cris Pantea, CEH/New York State Department of Health; Shao Lin, CEH/New York State Department of Health

- 34 Female Genital Circumcision and the Risk of HIV Infection Among the Kikuyu People of Kenya: A Propensity Scores Analysis—✦Alula Hadgu, CDC; Maya R. Sternberg, CDC
- 35 A Novel Empirical Bayes Mixture Model for Pharmacovigilance Research Using the FDA Adverse Event Reporting System→Pengyue Zhang, Indiana University
- 36 Assessing Bias Due to Competing Risk of Death in Traditional Survival Analysis of the Longitudinal Health and Retirement Study of the Elderly U.S. Population—
 ◆ Jia Li, NIOSH; Sharon Silver, NIOSH; Toni Alterman, NIOSH; Marie Sweeney, NIOSH; Walter Alarcon, NIOSH
- 37 Estimating Polio Campaign Coverage and Immunity Status from Dose Histories—✦Arend Voorman, Bill and Melinda Gates Foundation; Alexander Upfill-Brown, Institute for Disease Modeling; Hil Lyons, Institute for Disease Modeling; Guillaume Chabot-Couture, Institute for Disease Modeling
- 38 Measuring Sexual Orientation and Discordant Sexual Identity Among U.S. Adults—✦ Christopher Johnson, CDC; Tricia Martin, CDC; Emeka Oraka, CDC; Muazzam Nasrullah, CDC; Elizabeth DiNenno, CDC
- 39 A Bayesian Model for Identifying and Predicting the Spatio-Temporal Dynamics of Urban Insect Infestations—◆ Erica Billig, University of Pennsylvania; Michael Levy, University of Pennsylvania; Jason Roy, University of Pennsylvania
- 40 Some Hybrid Approaches to Prediction of a Binary Outcome—✦Ho-Lan Peng, The University of Texas Health Science Center; Chih-Hsien Wu; Wenyaw Chan, The University of Texas School of Public Health
- 41 Multi-State Model with Missing Continuous Covariate—
 ◆Wenjie Lou, University of Kentucky; Richard J. Kryscio, University of Kentucky
- 42 Goodness-of-Fit Test for Multinomial Regression Model in NUN Study—◆Zhiheng Xie; Richard J. Kryscio, University of Kentucky
- 43 Efficiency and Model Selection Compared Between Nested Case Control and Full Cohort Incidence Studies—
 ◆ Reid Landes, Radiation Effects Research Foundation; Daisuke Haruta, Radiation Effects Research Foundation
- 44 Comparison of Methods for Adjustment of Confounding by Indication in Assessing Respiratory Syncytial Virus (RSV) Immunoprophylaxis Impact on Childhood Asthma—◆ Tebeb Gebretsadik, Vanderbilt University School of Medicine; Kecia Carroll, Vanderbilt University; Gabriel Escobar, Kaiser Permanente; Pingsheng Wu, Vanderbilt University; Sherian Xu Li, Kaiser Permanente Division of Research; Eileen M. Walsh, Kaiser Permanente Division of Research; Edward F. Mitchel; Chantel Sloan, Brigham Young University; William D. Dupont, Vanderbilt University; Tina V. Hartert, Vanderbilt University

- Themed Session 🔳 Applied Session 🔶 Presenter 🛛 CC-Washington State Convention Center S-Sheraton Seattle GH-Grand Hyatt TCC-The Conference Center
- Network Dynamics of Physician Care Networks—♦ Figaro 45 Loresto, The University of Texas Medical Branch; Daniel Jupiter, The University of Texas Medical Branch; Deepak Adhikari, The University of Texas Medical Branch; Taylor Sohn Riall, The University of Texas Medical Branch; Yong-Fang Kuo, The University of Texas Medical Branch
- Bootstrap Estimates of Synthetic Cohort Incidence 46 Estimates—♦ Bryan Sayer, Social & Scientific Systems
- A Piecewise Exponential Change Point Model to 47 Estimate the Duration of the Effect of World Trade Center Exposure on Incident Diagnoses of Chronic Rhinosinusitis-Charles B. Hall, Albert Einstein College of Medicine; + Jessica Weakley, Montefiore Medical Center; Xiaoxue Liu, Montefiore Medical Center; Rachel Zeig-Owens, Montefiore Medical Center; Mayris Webber, Montefiore Medical Center; David Prezant, Fire Department of the City of New York
- Considerations in Poisson and Negative Binomial Model 48 Selection for Identification of Risk Factors for Caries Development in Potentially Heterogeneous High-Risk Populations—♦ Keyla Pagan-Rivera; Deborah Dawson, The University of Iowa; Karin Weber-Gasparoni, The University of Iowa; John J. Warren, The University of Iowa; Katherine W.O. Kramer, Health Integrity LLC; Teresa A. Marshall, The University of Iowa; David C. Johnsen, The University of Iowa
- 49 Using the Parental Phenotypes in Case-Parent Studies-◆David M. Umbach, NIEHS/NIH; Min Shi, National Institute of Environmental Health Sciences; Clarice R. Weinberg, NIH/NIEHS
- A Comparison of Methods to Address Unmeasured 50 Confounding When Internal or External Validation Data Are Available-+ Dane R. Van Domelen, Emory University; Robert H. Lyles, Emory University; Sunni L. Mumford, Eunice Kennedy Shriver National Institute of Child Health and Human Development; Emily Mitchell, NICHD; Enrique F. Schisterman, NIH
- Meta-Analysis Comparing National Children's Study 51 Values to Comparable Literature Values-+John Rogers, Westat
- Survival Disparities Among Asian-American and White 52 Women with Cervical Cancer→Van T. Nghiem, The University of Texas School of Public Health; Kalatu R. Davies, MD Anderson Cancer Center; Wenyaw Chan, The University of Texas School of Public Health; Zuber D. Mulla, Texas Tech University Health Sciences Center; Scott B. Cantor, MD Anderson Cancer Center
- Comparison of Confounder Adjustment Methods for the 53 Safety of Emerging Treatment with Group Sequential Monitoring → Xuesheng Xu, Kaiser Permanente Colorado; Susan Shetterly, Kaiser Permanente Colorado; Andrea Cook, Group Health Research Institute; Marsha Raebel, Kaiser Permanente Colorado; Sunali Goonesekera, Harvard Medical School/Harvard Pilgrim Health Care Institute; Azadeh Shoaibi, FDA; Jason Roy, University of Pennsylvania; Bruce Fireman, Kaiser Permanente Northern California
- Prevalence of Blood Lead Level (BLL) Among School 54

Children in Evansville, Indiana, and Its Impact on School Performance-+ Shailendra N. Banerjee, National Center for Environmental Health; Mary Jean Brown, National Center for Environmental Health; Randal Young, Agency for Toxic Substances and Disease Registry

- 55 Association Between Ozone and Mortality Among Asthma Patients—✦Mayada Ali Aljehani, Loma Linda University; Mark Ghamsary, Loma Linda University; Keiji Oda, Loma Linda University
- 555

CC-4B **Contributed Oral Poster Presentations: Section** on Statistics in Genomics and Genetics-Contributed

Section on Statistics in Genomics and Genetics

Chair(s): Lan Xue, Oregon State University

Section on Statistics in Genomics and Genetics

- 56 Pre-Processing Steps for Agilent MicroRNA Arrays: Does the Order Matter?—◆Qin Zhou, Memorial Sloan Kettering Cancer Center; Rebecca Huang, Columbia University; Li-Xuan Qin, Memorial Sloan Kettering Cancer Center
- Rooting Phylogenetic Trees Through Bayesian Models of 57 DNA Sequence Evolution— \blacklozenge Sarah Heaps.
- 58 Permutation-Based Genomewide Association Test for Case-Dependent Quantitative Trait—♦ Wei Xue, The University of North Carolina at Chapel Hill
- Selecting the Dimension of Population Structure Models 59 Using Hardy-Weinberg Equilibrium as a Measure of Goodness-of-Fit→Wei Hao, Princeton University
- Application of Iterated Curve Registration to Single 60 Molecule Genomics-◆Subhrangshu Nandi, University of Wisconsin - Madison; Michael Newton, University of Wisconsin; David C. Schwartz, University of Wisconsin -Madison
- Latent Class Quantitative Trait Loci Mapping-♦ Shuvun 61 Ye. University of Wisconsin - Madison: Christina Kendziorski, University of Wisconsin
- Issues in the Statistical Analysis in Metabolomics Data 62 with Application to Pressure-Overloaded and Infarcted Mouse Hearts-+Jasmit Shah; Guy N. Brock, University of Louisville; Shesh N. Rai, University of Louisville
- Epistasis Analysis for Temporal Quantitative Trait with 63 Both GWAS and Next-Generation Sequencing Data-◆ Dung-Yang Lee, The University of Texas Health Science Center; Craig Hanis, The University of Texas Health Science Center; Momiao Xiong, The University of Texas Health Science Center
- **Recalibration of Genomic Risk Prediction Models** 64 in Prostate Cancer to Improve Individual-Level Predictions—♦ Voleak Choeurng, GenomeDx Biosciences; Bin Luo, University of Western Ontario; Kasra Yousefi, GenomeDx Biosciences; Zaid Haddad, GenomeDx Biosciences; Heesun Shin, GenomeDx Biosciences; Ashley Ross, Johns Hopkins Medical Institution; Edward

Schaeffer, Johns Hopkins Medical Institution; Robert Den, Thomas Jefferson University; Adam Dicker, Thomas Jefferson University; Jeffrey Karnes, Mayo Clinic; Elai Davicioni, GenomeDx Biosciences; Darby Thompson, EMMES Canada

- 65 Pattern Identification of SNP-SNP Interactions→Hui-Yi Lin, Moffitt Cancer Center; Dung-Tsa Chen, Moffitt Cancer Center
- 66 Blocking and Randomization Improve Prediction Accuracy in MicroRNA Array→Huei-Chung Huang, Memorial Sloan Kettering Cancer Center; Qin Zhou, Memorial Sloan Kettering Cancer Center; Li-Xuan Qin, Memorial Sloan Kettering Cancer Center
- 67 Fast Spatial Ancestry Using Microsatellites: An Update to OriGen-✦John Michael Ranola,
- 68 Consensus and Differential GO Pathway Analysis and Visualization When Multiple Transcriptomic Studies or Conditions Are Jointly Analyzed—♦ Chien-Wei Lin, University of Pittsburgh; George C. Tseng, University of Pittsburgh
- 69 A Genetic Association Study of Osteopontin and Metabolic Syndrome Using Structural Equations Modeling—✦Julie Tackett, Research Consultant
- 70 Identification of Core Subset of Gene-Sets Associated with a Continuous Phenotype—✦Shabnam Vatanpour, University of Alberta
- 71 Haplotype Phasing and Identifying Allele-Specific Expression Using MCMC-◆ Benjamin Deonovic, The University of Iowa; Jason Weirather, The University of Iowa; Kin Fai Au, The University of Iowa

556 CC-4B Contributed Oral Poster Presentations: SSC— Contributed

SSC

Chair(s): Lan Xue, Oregon State University **SSC**

72 Assessing the Interpretability of Different Pooling Methods Within a Meta-Analysis— Victoria Borg Debono, McMaster University; Jason Busse, McMaster University; Li Wang, McMaster University; Lehana Thabane, McMaster University; Rachel Couban, McMaster University

557 CC-4B Contributed Oral Poster Presentations: Host Chapter-Puget Sound—Contributed

Host Chapter-Puget Sound

Chair(s): Lan Xue, Oregon State University

Host Chapter-Puget Sound

73 Evaluation of Methods for Calling, Phasing, and Imputing Genotypes in Dairy Cows—◆David Whitney, University of Washington; Michael Keehan, Livestock Improvement Incorporation; Brian Browning, University of Washington

558

CC-4B

CC-4B

CC-4B

CC-4B

Contributed Oral Poster Presentations: International Chinese Statistical Association— Contributed

International Chinese Statistical Association

Chair(s): Lan Xue, Oregon State University

International Chinese Statistical Association

- 74 Using Dissimilarity Information to Cluster SNP Sets and Test for Disease Association—◆Chuhsing Kate Hsiao, National Taiwan University; Charlotte Wang, National Taiwan University; Jung-Ying Tzeng, North Carolina State University; Wen-Hsin Kao, National Taiwan University
- 75 Empirical Likelihood Inference for Partially Linear Models-✦Haiyan Su, Montclair State University

559

Contributed Oral Poster Presentations: Korean International Statistical Society—Contributed Korean International Statistical Society

Chair(s): Lan Xue, Oregon State University

Korean International Statistical Society

76 Discriminative Ability of Classification Methods with High-Dimensional Data—✦Miriam Elman, Oregon Health & Science University; Dongseok Choi, Oregon Health & Science University

560

Contributed Oral Poster Presentations: Section on Statistical Education—Contributed

Section on Statistical Education

Chair(s): Lan Xue, Oregon State University

Section on Statistical Education

77 Development and Initial Testing of the Online Undergraduate Statistics Inventory—✦Raymond Mooring, Analysis Made Easy

ibuted Oral I

Contributed Oral Poster Presentations: WNAR—Contributed WNAR

WNA

561

Chair(s): Lan Xue, Oregon State University **WNAR**

 A Mixed Linear Model Method for Association Testing on the X Chromosome in Samples with Unknown Structure—
 ◆ Caitlin Mchugh, University of Washington; Timothy Thornton, University of Washington

● Themed Session ■ Applied Session + Presenter CC-Washington State Convention Center S-Sheraton Seattle GH-Grand Hyatt TCC-The Conference Center

Section on Statistics in Genomics and Genetics

79 Incorporating Nonpedigree Estimates of Relatedness in Modeling the Approximate Likelihood of Pedigree Data for Linkage Analysis—◆ Fiona Grimson,

WNAR

 80 Illustrating, Quantifying, and Correcting for Bias in Post-Hoc Analysis of Gene-Based Rare Variant Tests of Association—
 ◆ Kelsey Grinde, University of Washington

562

CC-4B

SPEED: Topics in Statistics in Sports and Education, Part 2—Contributed

Section on Statistical Education, Section on Statistics in Sports Chair(s): Catherine Crespi, UCLA

Section on Statistics in Sports

- Major League Baseball Free Agent Fits: Examining Production Output Distributions Through Simulation—
 ◆ Pamela Badian-Pessot, Smith College; Daniel Aucoin, University of Massachusetts Amherst; Austin Champagne, University of Massachusetts Amherst
- 2 The Winner of the 2014 Heisman Memorial Trophy Is .→ Jessica Sanders; Tracy Morris, University of Central Oklahoma
- 3 Survive and Advariance— Caitlin Phelps, North Carolina State University; Nicholas Kapur, North Carolina State University; Marschall Furman, North Carolina State University
- 4 Punt, Pass, or Kick? What the Numbers Say You Should Do-✦Mary Bayles; Ariel Webb, University of Central Oklahoma; Yuting Wang Manley, University of Central Oklahoma; Tracy Morris, University of Central Oklahoma
- 5 Ranking NCAA Football Teams Through Expected Points—✦Zachary Knowlton; Gilbert Fellingham, Brigham Young University
- 6 NFL Play Predictions—✦William Burton, North Carolina State University; Michael Dickey, North Carolina State University
- 7 The Quality of Pitches in Major League Baseball—
 ◆ Philippa Swartz, Simon Fraser University; Michael Grosskopf, Simon Fraser University; Derek Bingham, Simon Fraser University; Tim Swartz, Simon Fraser University

Section on Statistical Education

- 8 Regression Hoochie Koo: Using Music to Reinforce Regression Concepts—◆ Steven Patch, The University of North Carolina at Asheville
- 9 The Relationship Between Verbal Reasoning Skills and Statistical Literacy in Undergraduate Students—
 ◆ Elizabeth Johnson, George Mason University; Diana Keosayian, Wilkes University
- 10 A Randomized Trial in a Massive Online Open Course Shows People Don't Know What a Statistically Significant Relationship Looks Like, but They Can Learn—✦Aaron Fisher, The Johns Hopkins University; G. Brooke

Anderson, Colorado State University; Roger Peng, The Johns Hopkins University; Jeff Leek, The Johns Hopkins University

11 Reinforcing Experimental Design with Activities—✦Paul Stephenson, Grand Valley State University; Phyllis Curtiss, Grand Valley State University; Mary Richardson, Grand Valley State University; Diann Reischman, Grand Valley State University

Social Statistics Section

12 Course Enrollment Optimization System in the Insufficient Teaching Resources—✦Guanyu Hu,

Section on Statistical Education

- 13 Changing How Students Think About Statistics—**+** Paul Plummer, University of Central Missouri
- 14 Methods for Improving Student Success in Introductory Statistics Courses at Oregon State University—✦Katie Jager, Oregon State University; Juliann Moore, Oregon State University
- 15 Using the Raspberry Pi and Arduino for Teaching Data Analysis—✦ Benjamin Ogorek,
- 16 Are Pie Charts Really So Bad? An Experiment on Data Visualization—♦ Michael Posner, Villanova University; Joseph Reiter, Villanova University
- 17 Integrating Statistics Across Disciplines: A Secondary School Case Study—✦Kyle Barriger, Castilleja School
- Statistics Bootcamp: Enhancing Student Performance During the First Year of Graduate Training in Biostatistics—
 Jo Wick, University of Kansas Medical Center; Devin C. Koestler, University of Kansas Medical Center

Contributed Poster Presentations 11:35 a.m.—12:20 p.m.

563

CC-4B

SPEED: Issues in Sample Survey and Government Statistics, Part 2—Contributed Government Statistics Section

Chair(s): Xiaochun Li,

Government Statistics Section

- 1 Who Are the Nonvoters?—◆Bingchen Liu; Lynne Stokes, Southern Methodist University
- 2 Census Tract-Level Disparities: Examining Food Swamps and Food Deserts—✦Lucy D'Agostino McGowan, Vanderbilt University; Alice Toll, Vanderbilt University
- 3 Exploring the Modifiable Areal Unit Problem—◆Talha Ali, Yale School of Public Health; Owais Gilani, University of Michigan School of Public Health
- 4 Determinants of Poverty in U.S.→ Guillermo Basulto-Elias, Iowa State University; Natalia A. Da Silva, Iowa State University

Section on Statistics in Marketing

An Assessment of Developmental Trajectory of Baby 5 Boomers in the United States: A Latent Growth Curve Modeling Application → Kranti Dugar, University of Denver

Government Statistics Section

Optimal and Coherent Data Visualization in R for the 6 Empirical Study of CPI-U Standard Errors-+Harold Gomes, Bureau of Labor Statistics

Survey Research Methods Section

- Results from a CATI Follow-Up of Respondents from a 7 Face-to-Face 2013 National Survey of Egypt-+David Peng, D3 Systems; Samuel Solomon, D3 Systems
- Sensitivity Analysis of Bias of Estimates from Web 8 Surveys with Nonrandomized Panel Selection-◆Vladislav Beresovsky, National Center for Health Statistics

Government Statistics Section

- 0 Travel Price Indexes: Joy and Headaches of Online Collection— Catherine Deshaies-Moreault, Statistics Canada; Martin Beaulieu, Statistics Canada
- The Effect of CE Sample Sizes on CPI Standard Errors-10 ◆ Jenny FitzGerald, Bureau of Labor Statistics

Survey Research Methods Section

Challenges and Rewards of Editing Complex Survey Data 11 from the National Ambulatory Medical Care Survey-✦Kelly Myrick, National Center for Health Statistics

Government Statistics Section

- 12 Gravimetric Anomaly Detection Using Compressed Sensing-+ Ryan Kappedal, Air Force Institute of Technology; Marina Meila, University of Washington; Hoyt Koepke, University of Washington
- Application of Industry-Specific Sample Strata in PPI 13 Variance Estimation—♦Teresa E. Hesley, Bureau of Labor Statistics
- On the Range of Self-Normalized Cramer-Type Moderate 14 Deviations-+Lin Ge, MSU Meridian
- Field-Testing the Collection of New Data Elements in the 15 Occupational Employment Statistics Survey-+Carrie Jones, Bureau of Labor Statistics; Cori Martinelli, Bureau of Labor Statistics
- Decomposing Wage Inequality Using OES Data-16 ✦ Elizabeth Cross, Bureau of Labor Statistics
- Trend Estimation of Multivariate Time Series with 17 Controlled Smoothness-+Lilia L. Ramirez Ramirez, Instituto TecnolÚgico AutÚnomo de MÈxico; Victor Guerrero, Instituto TecnolÚgico AutÚnomo de MÈxico; Aleiandro Islas-Camargo, Instituto TecnolÛgico AutÛnomo de MÈxico

Social Statistics Section

Insurgency Prediction Using Multiple High-Volume Social 18 Media Data Sources—◆Gizem Korkmaz, Virginia Tech; Shane Reese, Brigham Young University; Dave Higdon, Virginia Tech; Sallie Keller, Virginia Tech; Naren Ramakrishnan, Virginia Tech

Survey Research Methods Section

19 Accessing and Exploring NCES Data Through Online Training Modules and Data Tools-+Andrew White, National Center for Education Statistics; Jennifer L. Nielsen, Manhattan Strategy Group

Government Statistics Section

20 Interactive X-13ARIMA-SEATS Seasonal Adjustment Using R—◆James Livsey, U.S. Census Bureau

Speaker with Lunch 12:30 p.m.—1:50 p.m.

564

CC-303

Wednesday

Health Policy Statistics Section Speaker with Lunch (Added fee)—Speaker with Lunch **Health Policy Statistics Section**

Organizer(s): Frank Yoon, Mathematica Policy Research

WL08 The Role of Health Care Data Analytics in Health Policy Decision-Making-+Andrea Cook, Group Health Research Institute; Jennifer Clark Nelson, Group Health Research Institute; Patrick Heagerty, University of Washington

Roundtables with Lunch 12:30 p.m.—1:50 p.m.

565

CC-Ballroom 6E

Biopharmaceutical Section P.M. Roundtable Discussion (Added fee)

Biopharmaceutical Section

Organizer(s): Olga Marchenko, Quintiles

- WL09 Social Media and Drug Trials—◆ Darcy Hille, Merck; T. Ceesay, Merck
- Practical Bayesian Approaches, Applications, and WL10 Software/Packages for Different Types of Clinical Trial Projects-+ Aijun Gao, inVentiv Health Clinical

● Themed Session 🔳 Applied Session 🔶 Presenter 🛛 CC-Washington State Convention Center S-Sheraton Seattle GH-Grand Hyatt TCC-The Conference Center

CC-Ballroom 6E 566 **CANCELLED-** Government Statistics Section P.M. Roundtable Discussion (Added fee)

Government Statistics Section Organizer(s): Morgan Earp, Bureau of Labor Statistics

567

CC-Ballroom 6E

Mental Health Statistics Section P.M. Roundtable Discussion (Added fee)

Mental Health Statistics Section

Organizer(s): Zhehui Luo, Michigan State University Statistical and Study Design Issues in Clinical and WL13 Translational Research — Mohammad Rahbar, The University of Texas Health Science Center

568 CC-Ballroom 6E Quality and Productivity Section P.M. Roundtable Discussion (Added fee)

Quality and Productivity Section

Organizer(s): John Louis Szarka,

- Quality Excellence in Design and Manufacturing: A **WL14** Roadmap to Customer Delight-+ Daksha Chokshi, Aerojet Rocketdyne
- Statistical Engineering: Talking the Language of WL15 Impact—♦ Christine Anderson-Cook, Los Alamos National Laboratory; Brian P. Weaver, Los Alamos National Laboratory

569 CC-Ballroom 6E Section on Bayesian Statistical Science P.M. Roundtable Discussion (Added fee)

Section on Bayesian Statistical Science

Organizer(s): David B. Dahl, Brigham Young University Bayesian Drug/Device Development—♦ Scott M. WL16 Berry, Berry Consultants

570 CC-Ballroom 6E Section on Statistical Computing P.M. Roundtable Discussion (Added fee)

Section on Statistical Computing

Organizer(s): Wendy Martinez, Bureau of Labor Statistics WL17 What Are the Statistical Challenges of Big Data Science?—◆Kaiser Fung, New York University

571 CC- Ballroom 6E Section on Statistical Consulting P.M. Roundtable Discussion (Added fee)

Section on Statistical Consulting

Organizer(s): Isabella R. Ghement, Ghement Statistical Consulting Company Ltd.

WL18 Creating Research Infrastructure in Developing Countries— Fric A. Vance, LISA, Virginia Tech

572 CC-Ballroom 6E Section on Statistical Education P.M. Roundtable Discussion (Added fee)

Section on Statistical Education

Organizer(s): Patricia Humphrey, Georgia Southern University WL19 **Designing Undergraduate Programs in Business** Analytics and Data Science-+ Amy L. Phelps, Duquesne University; Diane Fisher, University of Louisiana at Lafayette

Invited Sessions 2:00 p.m.—3:50 p.m.

CC- Ballroom 6E

573 Medallion Lecture IV: Spectral Clustering, with Applications in Gene Microarrays and Social Networks—Invited

IMS, International Chinese Statistical Association, International Indian Statistical Association

Organizer(s): Igor Pruenster, University of Torino Chair(s): Peter Hall, The University of Melbourne

2:05 p.m. New Approaches to Spectral Clustering, with Applications to Gene Microarrays and Social Network Community Detection— Jiashun Jin, Carnegie Mellon University; Zheng Tracy Ke, The University of Chicago; Pengsheng Ji, University of Georgia; Wanjie Wang, The Wharton School

3:35 p.m. Floor Discussion

574

CC-608

Statistics in Diagnostic Medicine: Prediction and Improvement—Invited Section on Statistics in Epidemiology, Biometrics Section

Organizer(s): Jialiang Li, National University of Singapore Chair(s): Jialiang Li, National University of Singapore

2:05 p.m. Semiparametric Canonical Correlation Analysis for Harvard Medical School; Tianxi Cai, Harvard

GENERAL PROGRAM SCHEDULE

Seattle JSM 2015

	University	2:55 p.m.	Bayesian Lattice Filters for Time-Varying Autoregression and Time-Frequency Analysis—
2:25 p.m.	The Challenge in Making Inference About a Biomarker's Predictive Capacity—✦ Holly Janes, Fred Hutchinson Cancer Research Center2:45 p.m. Evaluation of Prediction Models and New Markers—		◆Scott H. Holan, University of Missouri; Wen-Hsi Yang, CSIRO; Christopher K. Wikle, University of Missouri
	✦Ewout Steyerberg, Erasmus Medical Center	3:20 p.m.	Switching Dynamic Factor Models for High-
3:05 p.m.	Disc: Jason Fine, The University of North Carolina		Dimensional Time Series— ♦ Rong Chen, Rutgers University
3:25 p.m.	Disc: Michael Pencina, Duke University	3:45 p.m.	Floor Discussion
3:45 p.m.	Floor Discussion		
		577	CC-609
575	CC-4C4	-	cent Advances in Mental Health
	panding the Statistics Curriculum:		Trial Design: Statistical Challenges and
	g Electives for Modern		unities—Invited
	raduates—Invited	ENAR, WN	AR, Mental Health Statistics Section, Biometrics Sec-
	n Statistical Education, Section on Teaching of n the Health Sciences, Section on Statistics and the		s): Pilar Lim, Janssen R&D
Environme			lar Lim, Janssen R&D
	s): Jessica L. Chapman, St. Lawrence University		- 5
Chair(s): Jes	ssica L. Chapman, St. Lawrence University	2:05 p.m.	Novel Outcome Measures for Clinical Trials Targeting
2:05 p.m.	Introduction to Data Science: An Interdisciplinary Course for Undergraduates— Alyson Wilson ,		the Earliest Stages of Alzheimer's Disease—◆ Steven D. Edland, UC San Diego; M. Colin Ard, UC San Diego
	North Carolina State University	2:25 p.m.	Secondary Prevention Trials for Dementia: Lessons
2:30 p.m.	Broaden Your Statistical Horizons: GLMs and Multilevel Models for Undergraduates— ♦ Paul		Learned from a Primary Prevention Trial— +Richard J. Kryscio, University of Kentucky
	Roback, St. Olaf College; Julie Legler, St. Olaf College	2:45 p.m.	A New Approach for the Analysis of a Sequential Parallel Comparison/Doubly Randomized Delayed
2:55 p.m.	Environmental Statistics Practicum— ◆Brian Eder , North Carolina State University		Start (SPCD/DRDS) Design—✦George Y.H. Chi, Janssen R&D Yihan Li, AbbVie; Yanning Liu, Janssen R&D David Lewin, Janssen R&D Pilar
3:20 p.m.	Kaggle as a Course—✦Michael Schuckers, St. Lawrence University		Lim, Janssen R&D
3:45 p.m.	Floor Discussion	3:05 p.m.	Design Consideration for High Dropout Problem in Psychiatric Trials—✦Jinglin Zhong, FDA; Peiling Yang, FDA; Ni A. Khin, FDA; H.M. James Hung, FDA
576	TCC-202	3:25 p.m.	Disc: Ralph D'Agostino Sr., Boston University
	cent Advances in Bayesian Time Series nometrics—Invited	3:45 p.m.	Floor Discussion
	and Economic Statistics Section, Section on Bayesian		
	Science, International Society for Bayesian Analysis	578	CC-310
	s): David S. Matteson, Cornell University illiam B. Nicholson, Cornell University	Heavy 7 Invited	Fails with Applications to Networks—
2:05 p.m.	Stochastic Volatility Filtering and Estimation with Intractable Likelihoods—Emilian Vankov, Rice University; ◆Katherine Bennett Ensor, Rice		s): Richard A. Davis, Columbia University chard A. Davis, Columbia University
2:30 p.m.	University A Bayesian Multivariate Functional Dynamic Linear	2:05 p.m.	Nonstandard Regular Variation of In-Degree and Out-Degree in the Preferential Attachment Model—

2:30 p.m. A Bayesian Multivariate Functional Dynamic Linear Model— David S. Matteson, Cornell University; Daniel Kowal, Cornell University; David Ruppert, **Cornell University**

Seattle, Washington 233

◆Gennady Samorodnitsky, Cornell University;

Sidney Resnick, Cornell University; Don Towsley,

University of Massachusetts Amherst; Richard A.

Davis, Columbia University; Amy Willis, Cornell University; Phyllis Wan, Columbia University

- 2:35 p.m. Tauberian Theory for Multivariate Regularly Varying Distributions with Application to Preferential Attachment Networks—✦Sidney Resnick, Cornell University; Gennady Samorodnitsky, Cornell University
- 3:05 p.m. Change Point Detection in Evolving Network Models—✦Shankar Bhamidi, The University of North Carolina
- 3:35 p.m. Floor Discussion

579 CC-4C1 ■ ● Statistical Approaches for Risk-Benefit

Tradeoffs in Health Settings—Invited

Health Policy Statistics Section, Section on Medical Devices and Diagnostics, Biometrics Section

Organizer(s): Sherri Rose, Harvard Medical School Chair(s): Sherri Rose, Harvard Medical School

2:05 p.m.	Learning Optimal Personalized Treatment Rules
	Under Risk Constraint— Yuanjia Wang, Columbia
	University; Haoda Fu, Eli Lilly and Company;
	Donglin Zeng, The University of North Carolina

- 2:30 p.m. Limitations of Screening Trials in Developing Cancer Screening Policies—♦ Ruth Etzioni, Fred Hutchinson Cancer Research Center
- 2:55 p.m. Modeling Multiple Outcomes to Inform Patient Treatment Decisions—✦ Laura Hatfield, Harvard Medical School
- **3:20 p.m.** Disc: Telba Irony, FDA
- 3:45 p.m. Floor Discussion

580 CC-307 ■ ● Imputation Methods: Challenges with

Complex Designs and Complex Data—Invited

Survey Research Methods Section, Government Statistics Section

Organizer(s): Katherine Jenny Thompson, U.S. Census Bureau Chair(s): Katherine Jenny Thompson, U.S. Census Bureau

- 2:05 p.m. Fractional Imputation with Missing Data Analysis— Shu Yang, Harvard School of Public Health; ✦Jaekwang Kim, Iowa State University
- 2:30 p.m. SRMI Multiple Imputation in the CPS ASEC— Charles Hokayem, Centre College; Trivellore Raghunathan, University of Michigan; ✦ Jonathan Rothbaum, U.S. Census Bureau
- 2:55 p.m. Exact Balanced Random Imputation—◆Guillaume Chauvet, ENSAI (CREST); Wilfried Do Paco, INSEE

3:20 p.m.	Disc: Nicholas Horton, Amherst College
3:45 p.m.	Floor Discussion

581 CC-4C2 ■ ● Big Data Issues in Biosciences—Invited

International Chinese Statistical Association

Organizer(s): Charmaine Dean, University of Western Ontario Chair(s): Charmaine Dean, University of Western Ontario

- 2:05 p.m. Constructing Predictive Models of Human Diseases via the Integration of Panomic, Imaging, and Clinical Data to Better Diagnose and Treat Patients—**+**Eric Schadt, Icahn School of Medicine at Mount Sinai Toward a Complete Genome: Statistical Problems in 2:30 p.m. the Analysis of Large DNA Molecules-+Michael Newton, University of Wisconsin Distributed Random Forests-+Adam Bloniarz, UC 2:55 p.m. Berkeley; Bin Yu, UC Berkeley; Ameet Talwalkar, UCLA Discovery Research with Electronic Medical Records 3:20 p.m. Data-+Tianxi Cai, Harvard University
- 3:45 p.m. Floor Discussion

582 TCC-101 ■ ● Statistics: The Secret Weapon of Successful Web Giants—Invited

Section on Statistics in Marketing, Committee on Applied Statisticians

Organizer(s): Marianna Dizik, Google Chair(s): Tim Hesterberg, Google

2:05 p.m. Challenges of A/B Testing at Scale—**♦**Ya Xu, LinkedIn 2:30 p.m. Performance of Marketing Attribution Models-◆ Stephanie Sapp, Google; James Koehler, Google; Jon Vaver, Google; Neil Bathia; Minghui Shi, Google Using Prediction Statistics to Plan Effective Marketing 2:55 p.m. Campaigns-+Yuri Smirnov, Yahoo! Recommendation Engines and Science of Sales-3:20 p.m. ✦Marianna Dizik, Google 3:45 p.m. Floor Discussion

● Themed Session 🔳 Applied Session 🔶 Presenter 🛛 CC-Washington State Convention Center 🛛 S-Sheraton Seattle 🛛 GH-Grand Hyatt TCC-The Conference Center

583 CC-2B 585 JASA (Applications and Case Studies) Invited Session—Invited

JASA, Applications and Case Studies, Korean International Statistical Society, SSC

Organizer(s): Joseph Ibrahim, The University of North Carolina Chair(s): Joseph Ibrahim, The University of North Carolina

- Wanna' Get Away? Regression Discontinuity 2:05 p.m. Estimation of Exam School Effects Away from the Cutoff—♦ Miikka Rokkanen, Columbia University; Joshua Angrist, MIT
- Semiparametric Bayesian Density Estimation with 2:55 p.m. Disparate Data Sources: A Meta-Analysis of Global Childhood Undernutrition— Mariel M. Finucane, Mathematica Policy Research; Christopher J. Paciorek, UC Berkeley; Gretchen A. Stevens, World Health Organization; Majid Ezzati, Imperial College London
- Disc: James Hodges, University of Minnesota 2:40 p.m.
- Disc: Thomas Lemieux, The University of British 3:30 p.m. Columbia
- Floor Discussion 3:45 p.m.

Invited Panels 2:00 p.m.—3:50 p.m.

584

CC-606

Marvin Zelen: Statistical Scientist, Leader, Mentor, and Advocate—Invited

Memorial, IMS, International Indian Statistical Association Organizer(s): Xihong Lin, Harvard School of Public Health Chair(s): David Harrington, Dana-Farber Cancer Institute Panelists:

♦ Mitchell Gail, National Cancer Institute

Thomas A. Louis, Johns Hopkins Bloomberg School of Public Health/U.S. Census Bureau

- ◆ Sandra Lee, Dana-Farber Cancer Institute
- ◆Louise Ryan, University of Technology, Sydney

3:45 p.m. Floor Discussion

CC-3B Leadership Opportunities Within ASA: A Guide for the Young in Body or Spirit—Invited Committee on Career Development, International Chinese Statistical Association, International Indian Statistical Association, Statistics Without Borders, Section on Statistical Consulting, **Committee on Applied Statisticians** Organizer(s): Ofer Harel, University of Connecticut Chair(s): Ofer Harel, University of Connecticut Panelists: ◆Bonnie Ghosh-Dastidar, RAND Corporation ◆Shane Reese, Brigham Young University ◆ Sally Morton, University of Pittsburgh ◆Jeffrey Morris, MD Anderson Cancer Center

3:35 p.m. Floor Discussion

CC-206

586 Worldwide Statistics Without Borders **Projects: SWB Helping Organizations Make** Better Decisions—Invited **Statistics Without Borders**

Organizer(s): Cathy Furlong, SWB

Chair(s): Cathy Furlong, SWB

Panelists: ♦ Michiko Wolcott, Statistics without Borders

> ◆ Michelle Vanchu-Orosco, Statistics without Borders

✦Monica Dashen, Statistics without Borders

Floor Discussion 3:35 p.m.

Topic-Contributed Sessions 2:00 p.m.—3:50 p.m.

587

CC-201

Mining Big Data in Computational Neuroscience: Top-Down Methods-Topic-Contributed

Section on Statistical Learning and Data Mining, International **Chinese Statistical Association, Government Statistics Section** Organizer(s): Hongtu Zhu, The University of North Carolina at

Chapel Hill

Chair(s): Haipeng Shen, The University of North Carolina at Chapel Hill

2:05 p.m. MWPCR: Multiscale Weighted Principal Component Regression for High-Dimensional Prediction-◆ Hongtu Zhu, The University of North Carolina at Chapel Hill; Dan Shen, University of South Florida

Wednesday

American Statistical Association Conference on STATISTICAL PRACTICE

Calling all statistical practitioners! Are you a data analyst, researcher, or data scientist?

CSP 2016 will bring you a full program of concurrent sessions, as well as short courses, tutorials, practical computing demonstrations, exhibits, poster sessions, and the Career Service. Learn new statistical methodologies and best practices in statistical analysis, design, consulting, and programming.

Hone your skills by following a track, or choose from each area:



Communication, Impact, and Career Development



Data Modeling and Analysis



Big Data Prediction and Analytics



Software, Programming, and Graphics

KEY DATES:

Poster Abstract Submission Deadline: August 27, 2015 Early Registration Opens: October 1, 2015 Regular Registration Opens: January 6, 2016 Hotel Reservation Deadline: January 19, 2016 Registration Deadline: February 4, 2016

Find out more at www.amstat.org/csp.



● Themed Session 🔳 Applied Session 🔶 Presenter 🛛 CC-Washington State Convention Center S-Sheraton Seattle 🛛 GH-Grand Hyatt TCC-The Conference Center

ace
ysis—
ig,
Hill;
ina
ty of

- Noise Quantification in MR Experiments-+Joerg 2:45 p.m. Polzehl, Weierstrass Institute for Applied Analysis and Stochastics; Karsten Tabelow, Weierstrass Institute for Applied Analysis and Stochastics
- Flexible State-Space Models with Application to Brain 3:05 p.m. Signals—✦Hernando Ombao, UC Irvine; Zhe Yu, UC Irvine ; Raquel Prado, UC Santa Cruz
- 3:25 p.m. Floor Discussion

588 **CC-620** Recent Developments in Methodology for Time-to-Event Analysis—Topic-Contributed **Biometrics Section**

Organizer(s): Tony Sit, The Chinese University of Hong Kong Chair(s): Yunxiao Chen, Columbia University

2:05 p.m.	Quantile Regression with Survival Data Under
	General Biased Sampling Schemes—+Gongjun Xu,
	University of Minnesota; Tony Sit, The Chinese
	University of Hong Kong; Lan Wang, University of
	Minnesota; Chiung-Yu Huang, The Johns Hopkins
	University

2:25 p.m. On the Dependence Structure of Bivariate Recurrent Event Processes— Jing Ning, MD Anderson Cancer Center; Yong Chen, The University of Texas School of Public Health; Chunyan Cai, The University of Texas Health Science Center; Xuelin Huang, MD Anderson Cancer Center; Mei-Cheng Wang, The Johns Hopkins University

- 2:45 p.m. Testing Goodness-of-Fit for the Proportional Hazards Model Based on Nested Case-Control Data-+Wenbin Lu, North Carolina State University; Mengling Liu, New York University School of Medicine; Yi-Hau Chen, Academia Sinica
- Accelerated Failure Time Model Under General 3:05 p.m. Biased Sampling Scheme-+Tony Sit, The Chinese University of Hong Kong
- Estimation of Transformation Model for Mortgage 3:25 p.m. Prepayment Data-+Junyi Zhang,
- 3:45 p.m. Floor Discussion

589

CC-211

Recent Advances in Bayesian Latent Variable Modeling—Topic-Contributed

Section on Bayesian Statistical Science, International Society for Bayesian Analysis (ISBA)

Organizer(s): Xiaojing Wang, University of Connecticut Chair(s): Dipak K. Dey, University of Connecticut

2:05 p.m. Bayesian Analysis of Transformation Latent Variable Models with Multivariate Censored Data-◆Xinyuan Song; Deng Pan, Huazhong University of Science and Techonology; Pengfei Liu, Jiangsu Normal University; Jingheng Cai, Sun Yat-Sen University 2:25 p.m. Bayesian Regularized Regression for Treatment Effect Estimation: A Latent Error Modeling Approach-◆ Richard Hahn, The University of Chicago Booth School of Business; Carlos M. Carvalho, The University of Texas at Austin 2:45 p.m. A Bayesian Statistical Model for Online Crowdfunding— Jason Duan, The University of Texas at Austin; Zhouxin Li, The University of Texas at Austin 3:05 p.m. Real-Time Bayesian Inference for Latent Ability Models—**♦** Ruby Chiu-Hsing Weng, National Chengchi University 3:25 p.m. Bayesian Analysis of Joint Modeling Response Times with Dynamic Latent Ability in Educational Testing-✦Xiaojing Wang, University of Connecticut; Abhisek Saha, University of Connecticut; Dipak K. Dey, University of Connecticut 3:45 p.m. Floor Discussion

590

■ ● The World of Statistical Analysis **Professionals**—Topic-Contributed

Section for Statistical Programmers and Analysts, Section on Statistics in Defense and National Security, International Chinese Statistical Association, Government Statistics Section, Section on Statistical Consulting

Organizer(s): Nancy Wang, Celerion Chair(s): Nancy Wang, Celerion

- Becoming a Successful Young Collaborator: 20 2:05 p.m. Strategies for the MS-Level Statistician— Lirette. Among the Mathematicians: A Statistician at the 2:25 p.m. National Security Agency-Adam Cardinal-Stakenas, National Security Agency
- Product Support to Product Innovation: The Role 2:45 p.m. of Analysts at Data-Driven Companies— + McCall McIntyre, Simulmedia

CC-401

● Themed Session ■ Applied Session ◆ Presenter CC-Washington State Convention Center S-Sheraton Seattle GH-Grand Hyatt TCC-The Conference Center

North Carolina State University; Elizbeth Allman,

3:05 p.m.	My Food and Beverage Industry Experience as a Statistician— Chun-Yen Cochrane, Hill's Pet Nutrition	3:05 p.m.	Some Caveats for Outcome Adaptive Randomization in Clinical Trials—
3:25 p.m.	Disc: Michael Carniello, Astellas	3:25 p.m.	SMART with Adaptive Randomization for Quality
3:45 p.m.	Floor Discussion		Improvement in Depression Treatment Program—
591	CC-213	3:45 p.m.	Floor Discussion
	ge-Scale Spatial Processes:	5.45 p.m.	1001 Discussion
	entals, New Developments, ons—Topic-Contributed		
1 1	Statistics and the Environment	593	CC-4C3
	Sucharita Ghosh, Swiss Federal Research Institute WSL		Data Challenge 2015—Topic-
0 ()	narita Ghosh, Swiss Federal Research Institute WSL	Contribu Governmen tion	ted t Statistics Section, Survey Research Methods Sec-
2:05 p.m.	A Quasi-Likelihood Approach to Zero-Inflated Spatial Count Data— Anthea Monod ,	Organizer(s):	Wendy Martinez, Bureau of Labor Statistics ady Martinez, Bureau of Labor Statistics
2:25 p.m.	Application of Karhunen-Loeve Expansion for Multivariate Spatial Processes — Hao Zhang, Purdue University	2:05 p.m.	Tailoring Outreach to Boost Mail Self-Response in Geographic Areas with Similar Low Response
2:45 p.m.	Spatially Varying SAR Models and Bayesian Inference for High-Resolution Lattice Data—◆Chiranjit Mukherjee, Google; Prasad S. Kasibhatla, Duke	2:25 p.m.	Scores— ◆ Darryl Creel, Exploring the Census Bureau's 2014 Planning Database Using Topological Data Analysis—
	University; Mike West, Duke University		◆Robert Baskin,
3:05 p.m.	On Parametric and Nonparametric Estimation of the Dependence Function in Multivariate Extremes— ◆ Sabrina Vettori, KAUST; Raphael Huser, KAUST; Marc Genton, KAUST	2:45 p.m.	Informing Natural Disaster Response with Census Data—◆ Jonathan Auerbach; Christopher Eshleman, New York City Council
3:25 p.m.	Disc: Jan Beran, University of Konstanz	3:05 p.m.	Optimizing Survey Cost-Error Tradeoffs: A Multiple Imputation Strategy Using the Census Planning
3:45 p.m.	Floor Discussion		Database—◆Shin-Jung Lee, University of Michigan
		3:25 p.m.	Disc: Jill Montaquila, Westat
592	CC-615	3:45 p.m.	Floor Discussion
Developm	nse-Adaptive Randomization: Recent nents and Controversies—Topic-		
Contribu		594	CC-619
	eutical Section, International Chinese Statistical International Indian Statistical Association		cal Phylogenetics—Topic-Contributed Section, WNAR, Section on Bayesian Statistical Sci-
Organizer(s):	Brian Hobbs, MD Anderson Cancer Center		ational Indian Statistical Association
Chair(s): Pete	r F. Thall, MD Anderson Cancer Center		Arindam RoyChoudhury, Columbia University limir Minin, University of Washington
2:05 p.m.	Response-Adaptive Randomization: Recent Developments and Controversies— J. Jack Lee, MD Anderson Cancer Center; Nan Chen, MD Anderson Cancer Center	2:05 p.m.	A Probabilistic Model for Gene Family Evolution— ◆Liang Liu, University of Georgia; Jing Zhao, University of Georgia; David Liberles, Temple
2:25 p.m.	Group Response-Adaptive Randomization in Clinical Trials—✦Feifang Hu, The George Washington University; Yang Li, Renmin University of China;		University; Ashley Teufel, Temple University; Lili Yu, Georgia Southern university
	Lixin Zhang, Zhejiang University	2:25 p.m.	Anomalous Unrooted Gene Trees— ↓James Degnan ,
2:45 p.m.	Novel Response-Adaptive Randomization Designs for Clinical Trials with Time-to-Event Outcomes— ◆Oleksandr Sverdlov, EMD Serono	2:45 p.m.	Statistically Consistent K-Mer Methods for Phylogenetic Tree Reconstruction— Seth Sullivant , North Carolina State University: Elizbeth Allman

Seattle JSM 2015

University of Alaska - Fairbanks; John Rhodes, University of Alaska - Fairbanks

- 3:05 p.m. Likelihood Estimation of Large Species Trees Using the Coalescent Process—✦Arindam RoyChoudhury, Columbia University
- 3:25 p.m. Split Scores on Phylogenetic Trees and Applications—✦ Elizbeth Allman, University of Alaska - Fairbanks; Laura Kubatko, The Ohio State University; John Rhodes, University of Alaska -Fairbanks

3:45 p.m. Floor Discussion

595

CC-614

■ ● Statistical Discrimination and Classification Tools in the Health Care Setting: Challenges and Opportunities for Statisticians, Patients, and Providers—Topic-Contributed Biopharmaceutical Section, Biometrics Section

biopharmaceutical section, biometrics section

Organizer(s): Rakhi Kilaru, PPD Chair(s): Rakhi Kilaru, PPD

- 2:05 p.m. Algorithms for Prediction and Subgroup Formation in Personalized Medical Decision-Making—✦Kelci Miclaus, SAS Institute; Richard Zink, SAS Institute; Russ C. Wolfinger, SAS Institute
- 2:25 p.m. Correcting for Over-Optimism in Metrics of Prognostic Model Improvement—✦Megan Neely, Duke University; Michael Pencina, Duke University
- 2:45 p.m. Methods for Reclassification Calibration in the Survival Setting—✦Olga Demler, Brigham and Women's Hospital; Nina Paynter, Brigham and Women's Hospital; Nancy Cook, Brigham and Women's Hospital
- 3:05 p.m. Estimation and Inference for Optimal Treatment Regimes Under Constraints—✦Shuping Ruan, North Carolina State University; Eric Laber, North Carolina State University

3:25 p.m. Disc: Mary Poole, PPD

3:45 p.m. Floor Discussion

596

CC-610

Statistical Challenges and Novel Methodologies for Evaluating the Clinical Performance of Diagnostic Devices—Topic-Contributed

Section on Medical Devices and Diagnostics Organizer(s): Arkendra De, FDA/CDRH Chair(s): Janel Huang, Abbott Laboratories

	2:05 p.m.	Study Design and Analysis Issues for Diagnostic Monitoring Devices— ◆ Bipasa Biswas, CDRH/FDA
	2:25 p.m.	Measuring Agreement in Method Comparison Studies with Repeated Measurements— ◆ Zhiheng Xu, FDA; Meijuan Li, FDA
2	2:45 p.m.	A Statistical Method for Method Comparison Studies When Outcomes Can Only Assume Monotone— ✦Yuqing Tang, FDA; Meijuan Li, FDA; Jincao Wu, FDA
ŀ	3:05 p.m.	Dynamic Placement Values: A Basis for Evaluating Prognostic Potential— Aasthaa Bansal, University of Washington; Patrick Heagerty, University of Washington ; Paramita Saha-Chaudhuri, McGill University; Jason Liang, University of Washington
-	3:25 p.m.	Reference Interval of the Posterior Distribution— ✦Jeng Mah, Beckman Coulter; Mark D. Holland, Beckman Coulter
	3:45 p.m.	Floor Discussion

597

CC-607

■ ● Recent Issues in Applying Causal Inference Methods to Health Disparities: Making Informed Decisions on Interventions— Topic-Contributed

Social Statistics Section, Health Policy Statistics Section, Biometrics Section

Organizer(s): Kenneth Wilkins, NIH; Xinzhi Zhang, National Institute of Minority Health and Health Disparities Chair(s): Yoshio Hall, University of Washington

2:05 p.m. Comparing Methods of Racial and Ethnic Health Harvard Medical School 2:25 p.m. Improving the Understanding of Racial/Ethnic Disparity in Health Care Through a Within-Geographic-Unit Analysis—**♦**Guofen Yan, University of Virginia School of Medicine 2:45 p.m. Methods of Estimating or Accounting for Neighborhood Associations with Health Using Complex Survey Data—◆ Babette Brumback, University of Florida; Amy Dailey, Gettysburg College; Zhuangyu Cai, University of Florida 3:05 p.m. On Causal Interpretations of Race in Regressions Adjusting for Confounding and Mediating Variables— Whitney Robinson, The University of North Carolina Gillings School of Global Public Health Disc: Jing Cheng, UC San Francisco 3:25 p.m. 3:45 p.m. Floor Discussion







The 2016 International Conference on Questionnaire Design, Development, Evaluation, and Testing (QDET2) will take place November 9–13 at the Hyatt Regency in Miami, Florida.

Keynote Speakers

Mario Callegaro, Google UK **Gordon Willis**, National Cancer Institute, National Institutes of Health

QDET2 will be the first international conference in more than a decade devoted to both the design of survey questionnaires and the methods used for their development, evaluation, and testing. It will provide a creative environment for researchers from across the world working in government, academia, and the private sector to share new solutions and fresh approaches to survey measurement, questionnaire design, and evaluation.

Details at www.amstat.org/meetings/qdet2.

● Themed Session 🔳 Applied Session 🔶 Presenter 🛛 CC-Washington State Convention Center S-Sheraton Seattle GH-Grand Hyatt TCC-The Conference Center

Topic-Contributed Panels 2:00 p.m.—3:50 p.m.

598

CC-204

Strategies for the Recruitment, Retention, and Successful Career Development of the Collaborative Biostatistician in an Academic Health Center—Topic-Contributed

Section on Statistical Consulting, Korean International Statistical Society, Section on Teaching of Statistics in the Health Sciences, Section for Statistical Programmers and Analysts, **Committee on Applied Statisticians**

Organizer(s): Manisha Desai, Stanford University

Chair(s): Erinn Hade, The Ohio State University

- ◆ J. Richard Landis, University of Pennsylvania Panelists: Perelman School of Medicine
 - ✦Manisha Desai, Stanford University
 - ♦ Mimi Kim, Albert Einstein College of Medicine
 - ◆ Soledad Fernandez, The Ohio State University
 - Christopher Lindsell, University of Cincinnati College of Medicine
- Floor Discussion 3:45 p.m.

Contributed Sessions 2:00 p.m.—3:50 p.m.



- University of Washington Casual Inference for Marketing Program 2:20 p.m.
- Evaluation— Fei Wang,
- More Than Just Words: On Discovering Themes in 2:35 p.m. Online Reviews to Explain Restaurant Closures-◆ Shawn Mankad, University of Maryland; Anand Gopal, University of Maryland; Jorge Mejia, University of Maryland
- Rating Websites' Promoting Approaches: A Study 2:50 p.m. of Yelp.com Reviews and Related Business Revenue, 2010–2013—**♦**Yao Wang, Loyola University Chicago

3:05 p.m.	Assessing the Use of Google Trends Search Query Data to Forecast Number of Nonresident Hotel Registrations in Puerto Rico— A Roberto Rivera, University of Puerto Rico at Mayaguez
3:20 p.m.	Online Versus Offline Experimentation— + Roger Longbotham, Process Performance Management
3:35 p.m.	A Unified Model for Measuring Customer-Based Brand Equity— + Tung Phan, The Wharton School
600	

CC-304 600 Model Selection and Sparsity—Contributed IMS

Chair(s): Maryclare Griffin, University of Washington

- 2:05 p.m. Statistical Inference When Fitting Simple Models to High-Dimensional Data-+ Lukas Steinberger, University of Vienna; Hannes Leeb, University of Vienna
- False Discovery Rate Control for Sequential Hypothesis 2:20 p.m. Testing— Ang Li, The University of Chicago; Rina Foygel Barber, The University of Chicago
- Limits of False Discovery Rate Control with Lasso-2:35 p.m. ♦ Weijie Su, Stanford University; Malgorzata Bogdan, Wroclaw University of Technology; Emmanuel Candes, Stanford University
- 2:50 p.m. Optimality of the Estimates of the Means After Selection— Alexandra Bolotskikh, Cornell University; Claudio Fuentes, Oregon State University; Martin Wells, Cornell University
- Valid Confidence Intervals for Post-Model-Selection 3:05 p.m. Predictors-+ Francois Bachoc, University of Vienna; Hannes Leeb, University of Vienna; Benedikt M. P^{tscher}, University of Vienna
- Confidence Sets Based on the Lasso Estimator-3:20 p.m. ✦Karl Ewald, Vienna University of Technology; Ulrike Schneider, Vienna University of Technology
- Classically Motivated Inference on Increasingly 3:35 p.m. Many Parameters in Certain Statistical Models ✦Abhimanyu Gupta, University of Essex
- 601

CC-212

Bayesian Semiparametric and Nonparametric Modeling and Applications—Contributed Section on Bayesian Statistical Science, International Society for Bayesian Analysis (ISBA), Section on Statistics and the Environment

Chair(s): Steven MacEachern, The Ohio State University

Bayesian Semiparametric Approach for Stochastic 2:05 p.m. Volatility Model—♦ Peng Sun, Virginia Tech; Inyoung Kim, Virginia Tech; Kiahm Lee, Seoul National University

- Themed Session 🔳 Applied Session 🔶 Presenter 🛛 CC-Washington State Convention Center S-Sheraton Seattle GH-Grand Hyatt TCC-The Conference Center
- 2:20 p.m. Bayesian Regression Trees for Modeling the Health Effects of Environmental Stressors—♦ Gregory Watson, UCLA; Donatello Telesca, UCLA
- 2:35 p.m. Bayesian Nonparametric Causal Models for Point Treatments and Continuous Outcomes—◆Kirsten Lum, University of Pennsylvania; Michael J. Daniels, The University of Texas at Austin; Jason Roy, University of Pennsylvania
- 2:50 p.m. Nonparametric Bayesian Model for Spatial Point Processes—✦Gavino Puggioni, University of Rhode Island; Lance Waller, Emory University; Luca Gerardo-Giorda, Basque Center for Applied Mathematics; Leslie Real, Emory University
- 3:05 p.m. A Poisson Mixture Model for Clustering and Feature Selection of High-Dimensional Count Data—✦Qiwei Li, Rice University; Michele Guindani, MD Anderson Cancer Center; Brian J. Reich, North Carolina State University; Howard Bondell, North Carolina State University; Marina Vannucci, Rice University
- 3:20 p.m. A General Semiparametric Bayesian Model and Software Package for Multistate Data—✦Adam King, California Polytechnic State University; Robert E. Weiss, UCLA
- 3:35 a.m. Floor Discussion

602 CC-214 Environmental Detection and Clustering— Contributed

Section on Statistics and the Environment

Chair(s): Jeffrey Switchenko, Emory University

- An Alternative Cluster Detection Test in Spatial 2:05 p.m. Scan Statistics-+ Suja Aboukhamseen, Kuwait University; Ahmed Reza Soltani, Kuwait University Covariate-Adaptive Clustering of Exposures for 2:20 p.m. Air Pollution Epidemiology Cohorts-+Joshua Keller, University of Washington; Adam Szpiro, University of Washington; Mathias Drton, University of Washington Quantifying the Impact of Volcanic Aerosol Forcing 2:35 p.m. Uncertainties on Lower Troposphere Temperature-✦ Francisco Beltr·n, Lawrence Livermore National Laboratory; Benjamin D. Santer, Lawrence Livermore National Laboratory; Gardar Johannesson, Lawrence Livermore National Laboratory
- 2:50 p.m. Evaluating Model Independent Stochastic De-Clustering Using Synthetic Earthquake Catalogs— ◆ Kevin Nichols, California State University at Fullerton
- 3:05 p.m. Optimal Detection of Abrupt Changes in Gaussian Processes: Fixed and Increasing Domain Analysis—
 ◆ Hossein Keshavarz Shenastaghi, University of Michigan

- 3:20 p.m. Detecting Changes in the Quality and Ecology of a Freshwater Lake—◆Thomas Fisher, Miami University
 3:35 p.m. On a Temporal Investigation of Hurricane Strength and Frequency—◆Moinak Bhaduri, The University
 - and Frequency—✦Moinak Bhaduri, The University of Nevada, Las Vegas; Chih-Hsiang Ho, The University of Nevada, Las Vegas

603 CC-613 ■ ● SIE CP7: Environmetal Epidemiology— Contributed

Section on Statistics in Epidemiology, Section on Statistics and the Environment

Chair(s): Julia (Jungwha) Lee, Northwestern University

2:05 p.m. Detection of Space-Time Clusters via Adaptive Likelihood Ratio Statistics— Luiz Duczmal, Universidade Federal de Minas Gerais; Max Sousa de Lima, Universidade Federal do Amazonas 2:20 p.m. On the Shape of an Exposure-Disease Relationship, the Average Effect of Exposure, and the Impact of Exposure Measurement Error-+Li Xing, Indiana University; Paul Gustafson, The University of British Columbia; Igor Burstyn, Drexel University 2:35 p.m. Evaluation of Source-Specific Health Effects on Low Daily Mortality Accounting for Uncertainty in Source Apportionment—**+** Eun Sug Park, Texas A&M Transportation Institute; Man-Suk Oh, Ewha Womans University Assessment of Residential History Generation in the 2:50 p.m. Spatial Analysis of Disease Risk—◆David Wheeler, Virginia Commonwealth University 3:05 p.m. Estimating Associations Between Source-Apportioned Particulate Matter and Emergency Department Visits in Multicity Studies-+Jenna Krall; James A. Mulholland, Georgia Institute of Technology; Armistead G. Russell, Georgia Institute of Technology; Sivaraman Balachandran, University of Cincinnati; Andrea Winquist, Emory University; Paige E. Tolbert, Emory University; Lance Waller, Emory University; Stefanie Ebelt Sarnat, Emory University Generalization of Health Effects from Subgroups 3:20 p.m. to Study Populations of Interest-Amber J. Hackstadt, Social & Scientific Systems; Matthew D. Curry, Social & Scientific Systems; Lawrence S. Engel, The University of North Carolina at Chapel Hill; Richard K. Kwok, National Institute of Environmental Health Sciences; Dale P. Sandler, National Institute of Environmental Health Sciences 3:35 p.m. Floor Discussion

GENERAL PROGRAM SCHEDULE

Seattle JSM 2015

● Themed Session ■ Applied Session ◆ Presenter CC-Washington State Convention Center S-Sheraton Seattle GH-Grand Hyatt TCC-The Conference Center

604	CC-306		RTI International/UNC Chapel Hill
■ ● Statistical Methods for Neuroimaging Data Analysis III—Contributed Section on Statistics in Imaging		2:35 p.m.	Bayesian Multiple Imputation for Count Data with Zero Inflation— ◆Chin-Fang Weng, U.S. Census Bureau
Chair(s): Do Hill	Chair(s): Dong Wang, The University of North Carolina at Chapel		Methods to Impute Household Income in the National Crime Victimization Survey—✦Andrew Moore, RTI International; Marcus Berzofsky, RTI International; Darryl Creel; Tommy Holder, RTI
2:05 p.m.	Fixed Versus Random Effects Models for fMRI Meta-Analysis—✦Han Bossier; Beatrijs Moerkerke, Ghent University; Ruth Seurinck, Ghent University	3:05 p.m.	International A Fresh Imputing Survey Methodology Using
2:20 p.m.	Introducing Alternative-Based Hypothesis Testing for Defining Functional Regions of Interest in fMRI— Jasper Degryse, Ghent University; Ruth Seurinck, Ghent University; Joke Durnez, Ghent University; Beatrijs Moerkerke, Ghent University		Sensible Constraints on Study and Auxiliary Variables— ◆ Sarjinder Singh, Texas A&M University; Choukri Mohamed, Texas A&M University; Stephen A. Sedory, Texas A&M University
2:35 p.m.	Projected Principal Component Analysis in Factor Models for Populations of Images— ♦ Maximillian Chen, Sandia National Laboratories; Hongtu Zhu,	3:20 p.m.	Latent Class Analysis with Planned Missingness: Best Approach?—✦Nadra Lisha; Kevin Delucchi, UC San Francisco; Pamela Ling, UC San Francisco
2:50 p.m.	The University of North Carolina at Chapel Hill A Bayesian High-Dimensional Poisson Graphical Model for Identifying Functional Coactivation Patterns—◆Caprichia Jeffers, Emory University Rollins School of Public Health; Jian Kang, Emory University	3:35 p.m.	Restricted Latent Class Multiple Imputation Method of Categorical Missing Data—◆Qiao Ma, NORC at the University of Chicago; Allan McCutcheon, University of Nebraska - Lincoln
3.05 n m	•	606	CC-3A
 3:05 p.m. Statistical Approaches for Exploring Brain Connectivity with Multi-Modal Neuroimaging Data— ◆ Phebe Kemmer, Emory University; Ying Guo, Emory University; DuBois Bowman, Columbia University 		Survey Res tion	Allocation—Contributed search Methods Section, Government Statistics Sec-
3:20 p.m.	Multilevel Functional Principal Components Analysis of Surfaces with Application to CT Image Data of Pediatric Thoracic Shape— Lucy Robinson, Drexel University; Jonathan Harris, Drexel University; Sriram Balasubramanian, Drexel University	2:05 p.m.	Size-Based Probability Sampling with Constraints on Costs— A Randall Powers, Bureau of Labor Statistics; John L. Eltinge, Bureau of Labor Statistics
3:35 p.m.	Improving Signal-to-Noise Ratio in Large-Scale Multiple Testing with High-Dimensional Covariates—	2:20 p.m.	Optimal Sampling Fractions for Two-Phase Sampling for Nonresponse in the Real World— Barbara Carlson, Mathematica Policy Research
	CC-2A ion of Missing Data—Contributed search Methods Section, Government Statistics Sec-	2:35 p.m.	A Simple and General Algorithm for Exact Optimal Sample Allocation That Is More Efficient Than Neyman Allocation—✦Tommy Wright, U.S. Census Bureau/Center for Statistical Research & Methodology
tion, Committee on Applied Statisticians Chair(s): Donsig Jang, Mathematica Policy Research		2:50 p.m.	A Re-Evaluation of the Statistical Learning Approach to Optimal Sample Allocation— + Ismael Flores Cervantes, Westat
2:05 p.m. 2:20 p.m.	Multiple Imputation for Data That Are Missing Not at Random: Extending the Fully Conditional Specification Procedure— Finbarr P. Leacy, MRC Biostatistics Unit/University of Cambridge; Ian R. White, MRC Biostatistics Unit Addressing Item Nonresponse in a Complex Survey	3:05 p.m.	Constructing Strata of PSUs for the Residential Energy Consumption Survey— Achel Harter, RTI International; Patrick Chen, RTI International; Joseph McMichael, RTI International; Edgardo Cureg, Energy Information Administration; Samson Adeshiyan, Department of Energy;
p.m.	Using Full Information Maximum Likelihood Methods—✦ Susan Edwards, RTI International; Marcus Berzofsky, RTI International; Paul Biemer,	3:20 p.m.	Katherine Morton, RTI International Empirical and Constrained Empirical Bayes Variance Estimation Under a One-Unit-Per-Stratum Sample

THIS IS STATISTICS

HELP US RECRUIT THE **NEXT GENERATION** OF STATISTICIANS

The field of statistics is growing fast. Jobs are plentiful, opportunities are exciting, and salaries are high. So what's keeping more kids from entering the field?

Many just don't know about statistics. But the ASA is working to change that, and here's how you can help:

- Send your students to www.ThisIsStatistics.org and use its resources in your classroom. It's all about the profession of statistics.
- Download a handout for your students about careers in statistics at *www.ThisIsStatistics.org/educators*.

If you're on social media, connect with us at www.Facebook.com/ThisIsStats and www.Twitter.com/ThisIsStats. Encourage your students to connect with us, as well. Site features:

 Videos of young statisticians passionate about their work

• A myth-busting quiz about statistics

- Photos of cool careers in statistics, like a NASA biostatistician and a wildlife statistician
- Colorful graphics displaying salary and job growth data
- A blog about jobs in statistics and data science

• An interactive map of places that employ statisticians in the U.S.



Design—♦ Sepideh Mosaferi, University of Maryland

607

CC-210

Nonparametric Methods for Big Data, Empirical Likelihood, and Additive Model— Contributed

Section on Nonparametric Statistics

Chair(s): Li-Shan Huang, National Tsing Hua University

2:05 p.m.	Additive Partially Linear Quantile Regression in Ultra-
	High Dimension — Ben Sherwood, The Johns
	Hopkins University; Lan Wang, University of
	Minnesota

- Confidence Regions for Level Differences in Growth 2:20 p.m. Curve Models: Low- and High-Dimensional Under Non-Normality-+Solomon Harrar, University of Kentucky; Jin Xu, East China Normal University
- Scalable Bayesian Nonparametric Learning for 2:35 p.m. High-Dimensional Lung Cancer Genomics Data-◆ Subharup Guha, University of Missouri; Veera Baladandayuthapani, MD Anderson Cancer Center; Chiyu Gu, University of Missouri
- Improving Efficiency in Structural Equation 2:50 p.m. Modeling by an Easy Empirical Likelihood Approach + Hanxiang Peng, Indiana University Purdue University Indianapolis; Shan Wang, Indiana University Purdue University Indianapolis
- Oracally Efficient Estimation of Vector Nonlinear 3:05 p.m. Additive Autoregressive Models— Joshua Patrick; Jiaming Xie, UC Davis
- Permutation-Based Maximum Covariance 3:20 p.m. Analysis (PMCA)-+ Robyn L. Ball, The Jackson Laboratory; Yasuhiro Fujiwara, The Jackson Laboratory; Fengyun Sun, The Jackson Laboratory; Jianjun Hu, The Jackson Laboratory; Mary Ann Handel, The Jackson Laboratory; Gregory W. Carter, The Jackson Laboratory

Floor Discussion 3:35 p.m.

CC-618 608 Bayesian Analysis with Health Applications-Contributed

Biometrics Section, ENAR, International Chinese Statistical Association

Chair(s): Jodi Lapidus, Oregon Health & Science University

A Semiparametric Bayesian Approach for 2:05 p.m. Instrumental Variable Analysis with Arbitrarily Censored Time-to-Event Outcome— Xuvang Lu, UCLA; Gang Li, UCLA Fielding School of Public

Health; Hulin Wu, University of Rochester

- Quantile Regression for Mixed Models with 2:20 p.m. Application to Recent Blood Pressure Trends in China-+Luke Smith, Westat; Montserrat Fuentes, North Carolina State University; Penny Gordon-Larsen, The University of North Carolina at Chapel Hill; Brian J. Reich, North Carolina State University
- A Flexible Cure Rate Model for Spatially Correlated 2:35 p.m. Survival Data Based on Generalized Extreme Value Distribution and Gaussian Process Priors-+Dan Li, University of Cincinnati; Xia Wang, University of Cincinnati; Dipak K. Dey, University of Connecticut
- A Semiparametric Bayesian Hierarchical Frailty Model 2:50 p.m. for Evaluating Pathway Effects on Survival Time-◆ Lin Zhang, Virginia Tech; Inyoung Kim, Virginia Tech
- 3:05 p.m. Empirical Bayesian Approach to High-Sensitivity Variant Calling in Circulating Tumor DNA Samples-◆Oleg Mayba; Thomas Sandmann, Genentech, Inc.; Yinghui Guan, Genentech, Inc.; Rachel Tam, Genentech, Inc.; Yulei Wang, Genentech, Inc.; Rajesh Patel, Genentech, Inc.; Rajiv Raja, Genentech, Inc.; Eric Peters, Genentech, Inc.; Richard Bourgon, Genentech, Inc.
- 3:20 p.m. Dynamic Predictions from Joint Models for Multivariate Longitudinal Measurements and Survival Data-+Sheng Luo, The University of Texas Health Science Center; Jue Wang, The University of Texas at Houston
- Density Estimation from Ranked Set Samples in the 3:35 p.m. Presence of Ranking Error— Kaushik Ghosh, The University of Nevada, Las Vegas; Manoj Chacko, University of Kerala

CC-617 Methodological Advances in Model Selection-

Biometrics Section, International Chinese Statistical Association

Chair(s): Catherine Crespi, UCLA

609

Contributed

- 2:05 p.m. Quantitative Bayesian Lasso for Detecting Effects of Rare Haplotype Variants and Environmental Factors on Complex Diseases—+ Han Zhang, The Ohio State University; Shili Lin, The Ohio State University
- Fitting L1-Penalized Models by Weighted Maximum 2:20 p.m. Frequency— Hongmei Liu, University of Miami; J. Sunil Rao, University of Miami
- Variable Selection for Discriminant Analysis with 2:35 p.m. Quadratic Multinomial Regression-+Yang Li, Harvard University; Jun S. Liu, Harvard University

611

2:50 p.m.	Post-Selection Estimation-+Amit Meir, University
	of Washington; Yoav Benjamini, Tel Aviv
	University
	2

A Connection Between Discrepancy Function 3:05 p.m. Estimation and the P-Value— Andrew Neath, Southern Illinois University Edwardsville; Joseph Cavanaugh, The University of Iowa; Benjamin Riedle, The University of Iowa

Sparse Semiparametric Nonlinear Mixed Effects 3:20 p.m. Models-+Michael Wierzbicki, The EMMES Corporation; Li-Bing Guo, Guangdong College of Pharmacy; Qing-Tao Du, Guangdong College of Pharmacy; Wensheng Guo, University of Pennsylvania

Study Design and Data Analysis for Pharmacokinetics 3:35 p.m. in Patients with Impaired Renal/Hepatic Function-✦Xiaoli Hou,

CC-616 610 Innovations in Design and Analysis of Clinical Trials—Contributed

Biometrics Section, ENAR

Chair(s): Martha Cao, BioMarin Pharmaceuticals

2:05 p.m.	Single-Arm Phase II Trial Design Under Parametric Cure Models—✦Jian Rong Wu, St. Jude Children's Research Hospital
2:20 p.m.	Predicting the Timing of Final Events in Blinded Clinical Trials— Marc Sobel, Temple University; Ibrahim Turkoz, Janssen R&D
2:35 p.m.	A Useful Design via the Information Fraction in a Group Sequential Clinical Trial with Censored Survival Data—✦ Chen-Hsin Chen, Academia Sinica; Chih-Yuan Hsu, Academia Sinica; Ken-Ning Hsu, Academia Sinica; Ya-Hung Lu, Academia Sinica
2:50 p.m.	A Sequential Test for Treatment Effects Using Censored Data†in Multi-Center Clinical Trials— ✦ Dong-Yun Kim, NHLBI/NIH

- Evaluating Treatment Effect in Multicenter Trials 3:05 p.m. with Small Centers Using Survival Modeling-◆ Usha Govindarajulu, SUNY Downstate; Elizabeth J. Malloy, American University
- 3:20 p.m. Randomization Inference for Stepped Wedge Cluster Randomized Trials— Xinyao Ji, The Wharton School; Dylan Small, University of Pennsylvania
- A Maximum Likelihood Approach to Power 3:35 p.m. Calculations for the Risk Difference in a Stepped Wedge Design—✦Lauren Kunz, NIH/NHLBI; Sharon-Lise Normand, Harvard Medical School; Donna Spiegelman, Harvard School of Public Health

CC-612

Medical Device Benefit-Risk, Cost-Benefit, and Health Management—Contributed

Section on Medical Devices and Diagnostics, ENAR, International Chinese Statistical Association

Chair(s): Zengri Wang, Covidien

2:05 p.m.	A Longitudinal Bayesian Hierarchical Model to Compare Health Care Costs Between Spinal Cord Stimulation and Conventional Therapy—✦Sherry Lin, Boston Scientific; Dat Huynh, Boston Scientific; Nitzan Mekel-Bobrov, Boston Scientific
2:20 p.m.	Joint Semiparametric Mixed Effect Model of Hospital Admission and Readmission— † Yuqi Chen, UC Santa Barbara; Yuedong Wang, UC Santa Barbara
2:35 p.m.	Joint Evaluation of Benefit and Risk in Ophthalmic Clinical Studies— ♦ Chul H. Ahn, FDA; Mourad Atlas, FDA/CDRH/OSB/DBS
2:50 p.m.	Wired for Health: A Randomized Controlled Trial of Individuals with Hypertension Utilizing Self- Monitoring via Wireless Medical Devices— Anthan E. Wineinger, Scripps Translational Science Instititute; Lauren Ariniello, Scripps Translational Science Instititute; Melissa Peters, Scripps Translational Science Instititute; Cinnamon Bloss, UC San Diego; Eric Topol, Scripps Translational Science Instititute
3:05 p.m.	Predictors of Trial Success with Spinal Cord Stimulation (SCS) from National Claims Database— ◆Dat Huynh, Boston Scientific; Sherry Lin, Boston Scientific; Nitzan Mekel-Bobrov, Boston Scientific
3:20 p.m.	A Comparison of Sample-Size Calculations for Cluster-Randomized Crossover Trials with a Binary Outcome—✦ Rui Zhuang, University of Washington; Erin Case, University of Washington; Siobhan Brown, University of Washington; Susanne May, University of Washington
3:35 p.m.	Floor Discussion

TCC-204 612 Product Reliability and Life Testing— Contributed

Quality and Productivity Section, International Chinese Statistical Association, Section on Physical and Engineering Sciences Chair(s): William Meeker, Iowa State University

A Study of Degradation Data with Measurement 2:05 p.m. Errors—+ Chien-Yu Peng, Institute of Statistical Science, Academia Sinica Optimal Design for Accelerated-Stress Acceptance 2:20 p.m. Test Based on Wiener Process-+Chih-Chun Tsai; Chien-Tai Lin, Tamkang University;

Narayanaswamy Balakrishnan, McMaster University

- 2:35 p.m. Lower Tolerance Bounds in Accelerated Life Testing for the Weibull Distribution-+Ananda Jayawardhana, Pittsburg State University; V.A. Samaranayake, Missouri University of Science and Technology
- Mixture of Failure Rates in Quadratic Form-+Yi-2:50 p.m. Kuan Jong, St. John's University
- Estimating Latent Ability from the Nondestructive 3:05 p.m. Test Results When the Test Items Difficulties Are Unknown Beforehand-+Emil Bashkansky, ORT Braude College; Vladimir Turetsky, ORT Braude College
- Cluster Analysis for Facies Grouping—♦ Mingqi 3:20 p.m. Wu, Shell Global Solutions (U.S.) Inc.
- A Two-Threshold Replacement Policy for a Two-3:35 p.m. Unit System with Failure Interaction-+Shey-Huei Sheu, Providence Univesrity; Tzu-Hsin Liu, Providence University; Zhe-George Zhang, Western Washington University; Hsin-Nan Tsai, Providence University

613

CC-308

Statistical Testing—Contributed

Section on Statistical Computing, Government Statistics Section

Chair(s): Jason Brinkley, East Carolina University

- Sampling for Conditional Inference on Contingency 2:05 p.m. Tables— **Robert Eisinger**, On Test of Association Using Attributable Risk 2:20 p.m.
- for a 2x2 Contingency Table— Tanweer Shapla, Eastern Michigan University; Khairul Islam, Eastern Michigan University
- A New Transformed T-Test with a Univariate 2:35 p.m. Normal Goodness of Fit-+ Khairul Islam, Eastern Michigan University; Tanweer Shapla, Eastern Michigan University
- 2:50 p.m. Parametric Bootstrap Approach for Comparing the Means of Two Independent Lognormal Distributions— Ahmet Sezer, Anadolu University: Berna Yazici, Anadolu University; Evren ÷zkip, Ankara Police Collage
- 3:05 p.m. Testing for Hidden Additivity in Factorial Experiments Using the Hiddenf Package in R-◆ Christopher Franck, Virginia Tech; Jason Osborne, North Carolina State University
- Comparing High-Dimensional Bernoulli Vectors-3:20 p.m. ◆ Reza Modarres, The George Washington University
- 3:35 p.m. Likelihood Ratio Tests for Comparing Several Gamma Distributions-+Meesook Lee, South

Louisiana Community College; Kalimuthu Krishnamoorthy, University of Louisiana; Wang Xiao, University of Louisiana

CC-205

614

Advances in Clustering—Contributed

Section on Statistical Learning and Data Mining, Government Statistics Section, SSC

Chair(s): Xiwei Tang, University of Illinois

2:05 p.m.	A Pseudo-Supervised Clustering Approach— ✦Xinying Mu, Boston University; Mark Kon, Boston University
2:20 p.m.	Noisy Data Clusters Are Hollow— Francois Leonard, Hydro-Quebec
2:35 p.m.	Model-Based Clustering for Large-Scale Dynamic Networks—✦Kevin Lee, Penn State; Lingzhou Xue, Penn State; David R. Hunter, Penn State
2:50 p.m.	Clustering of High-Dimensional Categorical Data—
3:05 p.m.	Optimality of Training/Test Size and Resampling Effectiveness of Cross-Validation Estimators of the Generalization Error—✦Georgios Afendras, SUNY Buffalo; Marianthi Markatou, SUNY Buffalo
3:20 p.m.	Robust Sparse Hierarchical Clustering— Hongyang Zhang, The University of British Columbia; Andrew Leung, The University of British Columbia; Ruben Zamar, The University of British Columbia
3:35 p.m.	Statistical Significance for Hierarchical Clustering— ✦ Patrick Kimes, The University of North Carolina at Chapel Hill; Yufeng Liu, The University of North Carolina; James Stephen Marron, The University of North Carolina; D. Neil Hayes, The University of North Carolina at Chapel Hill
615 Statistica IV—Con	CC-611 I Issues Specific to Therapeutic Areas tributed

IV—Contributed

Biopharmaceutical Section

Chair(s): Eric Pulkstenis, MedImmune

2:05 p.m.	POS Calculation for Binary Endpoint Based on Small Samples— ♦ Gang Jia, Merck; Yang Song, Merck
2:20 p.m.	Basket Trial Using Bayesian Hierarchical Models— ✦Zijiang Yang,
2:35 p.m.	Bayesian Adaptive Randomization: A Mixture of Response-Based and Covariate-Balanced Approach— ◆Shanhong Guan,

● Themed Session ■ Applied Session ◆ Presenter CC-Washington State Convention Center S-Sheraton Seattle GH-Grand Hyatt TCC-The Conference Center

2:50 p.m.	Use of Utility Functions That Combine Safety and Efficacy Endpoints for Early-Phase Trials for Oral Mucositis— Kevin Lawson, PPD; Tingting Song, PPD	617 Methods i Biopharmace
3:05 p.m.	Using Continual Reassessment Method to Design an Intracerebral Hemorrhage Trial to Estimate Maximum Tolerated Dose—Harry Shi, Pfizer Inc.; ◆Inna Perevozskaya, Pfizer Inc.; Gerry Li, Pfizer Inc.	Chair(s): Matth 2:05 p.m.
3:20 p.m.	A New Approach to Multiple Testing of Grouped Hypotheses with Some Applications— ♦ Yanping Liu, Temple University; Sanat Sarkar, Temple University; Zhigen Zhao, Temple University	2:20 p.m.
3:35 p.m.	Floor Discussion	2:35 p.m.
616 Trial Mo	onitoring—Contributed	2:50 p.m.
Biopharma	aceutical Section ushik Patra, MedImmune	
Chan (5). Ixa		3:05 p.m.
2:05 p.m.	A Case Study for Handling the Treatment Crossover in Oncology Clinical Trial—✦ Grace Liu, Johnson & Johnson, Janssen R&D Lixia Pei, Johnson & Johnson, Janssen R&D Steven Sun, Johnson & Johnson; Sudhakar Rao, Janssen R&D	3:20 p.m.
2:20 p.m.	Operational Benchmarks for Clinical Trials— ◆ Steven Schwager, Medidata Solutions; Joshua Hartman, Medidata Solutions; John Savage, Medidata Solutions; David Lee, Medidata Solutions	3:35 p.m.
2:35 p.m.	Estimation and Prediction of Longitudinal Biomarker Distributions Using Bayesian Nonparametric Beta Regression—◆ Shouhao Zhou, MD Anderson Cancer Center; Xuelin Huang, MD Anderson Cancer Center	
2:50 p.m.	Combining Individual Patient Data and Aggregated Data in Network Meta-Analysis with Correlated Outcomes— ◆Chengxing Lu,	Invited S
3:05 p.m.	Efficiency of Adaptive and Individualized Designs Relative to Fixed Treatment— Russell Reeve , Quintiles	618 COPSS Av ASA, ENAR, II
3:20 p.m.	Current Sample Size Re-Estimation Methods for Censored Survival Data in Light of Noninferiority Studies— Hwasoon Kim; Jeff Szychowski, The University of Alabama at Birmingham	International ety for Bayes cal Society, S Societies, Roy
3:35 p.m.	Bayesian Analysis on Multiple Comparison and Optimal Decision-Making in Clinical Development— ◆Guohui Liu, Takeda Pharmaceutical International Co.; Jianchang Lin, Takeda Pharmaceutical International Co.; Yi Liu, Takeda	Organizer(s): J 4:05 p.m.

Pharmaceutical International Co.; Zhaoyang Teng,

Takeda Pharmaceutical International Co.

517 CC-603 Methods in Clinical Trials 1—Contributed Biopharmaceutical Section

Chair(s): Matthew Gribbin, MedImmune

2:05 p.m.	Practical Issues in Calculating Sample Size for Ordinal Data with Repeated Measures—◆Alfred Balch, University of Utah; Tom Greene, University of Utah; Colby Hansen; C.M.T. Sherwin,
2:20 p.m.	Statistical Issues in Analytical Method Validation— ✦ Pin Ren, MedImmune; Lingmin Zeng, MedImmune; Binbing Yu, MedImmune
2:35 p.m.	Considerations for Pediatric Trial Designs and Analyses—✦Meehyung Cho, Sanofi; Zhiying Qiu, Sanofi-Aventis; Jenny Ye, Sanofi; Hui Quan, Sanofi; Peng-Liang Zhao, Sanofi
2:50 p.m.	Multiple Imputations for Missing Responder Endpoint— ♦ Anjela Tzontcheva, Merck; Susan Huyck, Merck
3:05 p.m.	Joint Evaluation of Oncology Endpoints with Multi- State Counting Process—✦Xiaofei Hu; Guang Chen, Celgene; Xiaolong Luo, Celgene
3:20 p.m.	Data Monitoring Committees Operations— ◆ Tingting Li, Axio Research; Yao Yao, Axio Research; David Kerr, Axio Research; Kent Koprowicz, Axio Research
3:35 p.m.	Robust Platform Adjustment for Calling Breast Cancer Subtypes—✦ Minya Pu, UC San Diego Moores Cancer Center; Karen Messer, UC San Diego Moores Cancer Center; Loki Natarajan, UC San Diego Moores Cancer Center

Invited Sessions 4:00 p.m.—5:50 p.m.

8 CC-Ballroom 6ABC DPSS Awards and Fisher Lecture—Invited

ASA, ENAR, IMS, International Chinese Statistical Association, International Indian Statistical Association, International Society for Bayesian Analysis (ISBA), Korean International Statistical Society, SSC, WNAR, Committee of Presidents of Statistical Societies, Royal Statistical Society

Organizer(s): Jane Pendergast, The University of Iowa

4:05 p.m. R.A. Fisher and the Statistical ABCs—**♦** Steven Fienberg, Carnegie Mellon University

GENERAL PROGRAM SCHEDULE

Seattle JSM 2015

THURSDAY AUGUST 13

Session Tag Descriptions

We expect both theme and applied sessions to draw a diverse audience.

• THEME

JSM theme sessions are directly relevant to the JSM 2015 theme, "Statistics: Making Better Decisions." Theme sessions are designed to expand the frontiers of statistical thought, emphasize new directions, and promote interdisciplinary collaboration.

APPLIED

JSM applied sessions have applications at the heart of the presentations. Because these sessions are grounded in applications across many areas of science and engineering, they may involve interdisciplinary work and include presentations by nonstatisticians. Applied sessions vary in scope, ranging from presentations on state-of-the-art statistical methodology applied to real-world problems to those that are tutorial in nature.

JSM hours		Invited Sessions 8:30 a.m.—10:20 a.m.	
7:00 a.m.—10:30 a.m. Speaker Management Room	CC-604	619	CC-4C4
7:30 a.m.—10:30 a.m. Cyber Center	CC-Atrium Lobby	■ Bayes Data—I	ian Approaches for Complex Health nvited
7:30 a.m.—10:30 a.m. ASA Membership/Help Desk/Press Desk	CC-Atrium Lobby	ety for Bay	on on Bayesian Statistical Science, International Soci- resian Analysis (ISBA), Biometrics Section): Amy Herring, The University of North Carolina at
7:30 a.m.—10:30 a.m.	CC-Atrium Lobby	Chair(s): An	ny Herring, The University of North Carolina at Chapel Hill
JSM Main Registration 8:00 a.m.—1:00 p.m. JSM Luggage Storage	CC-454	8:35 a.m.	Bayesian Evidence Synthesis for Estimating Infectious Disease Burden—✦Anne Presanis, MRC Biostatistics Unit
Committee/Business Meeting & Other Activities	JS	9:00 a.m.	Nonparametric Bayes Models for Mixed-Scale Longitudinal Surveys—◆Tsuyoshi Kunihama, Duke University; Amy Herring, The University of North Carolina at Chapel Hill; Carolyn Halpern, The University of North Carolina; David Dunson, Duke University
8:00 a.m.—10:30 a.m. Council of Sections Response Meeting (Clo	TCC-102	9:25 a.m.	Bayesian Inference on Group Differences in Brain Networks—✦Daniele Durante, University of Padova; David Dunson, Duke University
Chair(s): Stephen Gulyas, Optum Inc. 10:30 a.m.—1:00 p.m. Council of Sections Governing Board Closi Meeting (Closed)	TCC-102 ng Business	9:50 a.m.	Bayesian Nonparametric Approaches for the Analysis of Compositional Data Based on Bernstein Polynomials—Alejandro Jara, Pontificia Universidad CatÛlica de Chile; ✦AndrÈs F. Barrientos, Duke University
Chair(s): Stephen Gulyas, Optum Inc.		10:15 a.m.	Floor Discussion

● Themed Session ■ Applied Session ◆ Presenter CC-Washington State Convention Center S-Sheraton Seattle GH-Grand Hyatt TCC-The Conference Center

Products ENAR, Secti Policy Statis Organizer(s)	CC-608 efit-Risk Assessment for Medical and Diagnostics—Invited on on Medical Devices and Diagnostics, Health stics Section : Martin Ho, FDA/CDRH ri Johnson, FDA/CDRH	622 CC-310 • Tradeoffs in Resource-Constrained Statistical Learning—Invited IMS Organizer(s): Aarti Singh, Carnegie Mellon University Chair(s): John Lafferty, The University of Chicago	
8:35 a.m.	Incorporating Patient Preferences in Medical Treatment Development and Review: The MDIC Patient-Centered Benefit-Risk Assessment Project— ◆ Bennett Levitan, Johnson & Johnson	8:35 a.m. 9:00 a.m.	Batched Bandits—✦Philippe Rigollet, MIT; Vianney Perchet, University Paris 7; Sylvain Chassang, Princeton University; Erik Snowberg, California Institute of Technology Local Privacy, Data Processing Inequalities,
9:00 a.m.	Benefit-Risk Determinations at the FDA-Center for Devices and Radiological Health— +Telba Irony , FDA		and Minimax Rates—✦John Duchi, Stanford University; Martin Wainwright, UC Berkeley; Michael Jordan, UC Berkeley
9:25 a.m.	Evaluating Benefit Risk for Diagnostic Devices— ✦Norberto Pantoja-Galicia, FDA/CDRH; Gene Anthony Pennello, FDA	9:25 a.m.	Error, Measurement, and Computational Tradeoffs via Adaptive Sampling— Aarti Singh, Carnegie Mellon University
9:50 a.m.	Disc: Donald Berry, MD Anderson Cancer Center	9:50 a.m.	Disc: Alekh Agarwal, Microsoft Research
10:10 a.m.	Floor Discussion	10:15 a.m.	Floor Discussion
Invited Transportat Section Organizer(s)	TCC-204 w Tools for Transportation Statistics— tion Statistics Interest Group, Government Statistics : David Banks, Duke University .eung, Bureau of Transportation Statistics	Analyzin Data—I Section on cal Associa Organizer(s)	Statistical Graphics, International Chinese Statisti-
8:35 a.m.	Unstructured Social Media Data for Transportation Applications: Benefits and Challenges— ✦ Piyushimita (Vonu) Thakuriah, University of Glasgow	8:35 a.m.	Estimate Information Flow in Brain Networks—✦Xi Luo, Brown University; Yi Zhao, Brown University
8:55 a.m.	Design of a Micro-Simulation for Mobility: A Case Study from Nebraska—Clifford Spiegelman, Texas A&M University; Laurence Rilett, University of Nebraska - Lincoln; Bhaven Naik, Ohio University	9:00 a.m.	Brain Imaging and Personalized Medicine in Psychiatry—✦R. Todd Ogden, Columbia University; Adam Ciarleglio, New York University; Bei Jiang, Columbia University/New York University; Eva Petkova, New York University
9:15 a.m.	A New Generalized Heterogeneous Data Model (GHDM) to Jointly Model Mixed Types of Dependent Variables—✦ Chandra R. Bhat, The University of Texas at Austin	9:25 a.m.	School of Medicine; Thaddeus Tarpey, Wright State University A High-Dimensional State-Space Model for the Joint Analysis of EEG and MEG Data—◆Farouk Salim
9:35 a.m.	Disc: Feng Guo, Virginia Tech		Nathoo, University of Victoria
9:55 a.m.	Disc: Pradeep Mohan, SAS Institute	9:50 a.m.	Independent Component Analysis for Spatial Stochastic Processes on a Lattice— Haipeng Shen,
10:15 a.m.	Floor Discussion		The University of North Carolina at Chapel Hill
		10:15 a.m.	Floor Discussion

nvited Singh, Carnegie Mellon University erty, The University of Chicago

8:35 a.m.	Batched Bandits—✦ Philippe Rigollet, MIT; Vianney Perchet, University Paris 7; Sylvain Chassang, Princeton University; Erik Snowberg, California Institute of Technology
9:00 a.m.	Local Privacy, Data Processing Inequalities, and Minimax Rates— John Duchi, Stanford University; Martin Wainwright, UC Berkeley; Michael Jordan, UC Berkeley
9:25 a.m.	Error, Measurement, and Computational Tradeoffs via Adaptive Sampling— Aarti Singh, Carnegie Mellon University
9:50 a.m.	Disc: Alekh Agarwal, Microsoft Research
10:15 a.m.	Floor Discussion

8:35 a.m.	Estimate Information Flow in Brain Networks—✦Xi Luo, Brown University; Yi Zhao, Brown University
9:00 a.m.	Brain Imaging and Personalized Medicine in Psychiatry—✦R. Todd Ogden, Columbia University; Adam Ciarleglio, New York University; Bei Jiang, Columbia University/New York University; Eva Petkova, New York University School of Medicine; Thaddeus Tarpey, Wright State University
9:25 a.m.	A High-Dimensional State-Space Model for the Joint Analysis of EEG and MEG Data— ◆Farouk Salim Nathoo, University of Victoria
9:50 a.m.	Independent Component Analysis for Spatial Stochastic Processes on a Lattice—✦ Haipeng Shen, The University of North Carolina at Chapel Hill
10:15 a.m.	Floor Discussion

● Themed Session 🔳 Applied Session 🔶 Presenter 🛛 CC-Washington State Convention Center S-Sheraton Seattle GH-Grand Hyatt TCC-The Conference Center

624

■ ● Big Data Techniques for Survey Data Integration—Invited

Survey Research Methods Section, Government Statistics Section, Section on Statistics and the Environment

Organizer(s): Shu Yang, Harvard School of Public Health Chair(s): Shu Yang, Harvard School of Public Health

- 8:35 a.m. Survey Data, Big Data, State Space Models, and Official Statistics—◆Siu-Ming Tam, Australian Bureau of Statistics
 9:00 a.m. Crop Acreage Prediction Combining Several
- 9:00 a.m. Crop Acreage Prediction Combining Several Sources of Information—Jae-kwang Kim, Iowa State University; ✦Zhonglei Wang, Iowa State University
- 9:25 a.m. Integrating Survey Data with Auxiliary Sources of Information to Estimate Crop Yields—✦Nathan Cruze, USDA/NASS
- 9:50 a.m. Disc: Bob Fay, Westat
- 10:15 a.m. Floor Discussion

625 TCC-202 ● Non- and Semiparametric Models for Complex High-Dimensional Data—Invited

International Chinese Statistical Association, SSC

Organizer(s): Ming-Yen Cheng, National Taiwan University Chair(s): Roger Longbotham, Process Performance Management

8:35 a.m. Bandwidth Selection for High-Dimensional Covariance Matrix Estimation—✦ Song Xi Chen, Peking University/Iowa State University; Yumou Qiu, University of Nebraska - Lincoln

- 9:00 a.m. Segmenting Multiple Time Series by Contemporaneous Linear Transformation—
 ◆ Jinyuan Chang, The University of Melbourne; Bin Guo, Peking University; Qiwei Yao, London School of Economics
- 9:25 a.m. Minimax Matrix Regression Function Estimation for Symmetric Positive Definite Matrices—✦Peter T. Kim, University of Guelph
- 9:50 a.m. Forward Variable Selection for Sparse Ultra-High-Dimensional Varying Coefficient Models—✦Ming-Yen Cheng, National Taiwan University; Toshio Honda, Hitotsubashi University; Jin-Ting Zhang, National University of Singapore

10:15 a.m. Floor Discussion

CC-4C1 | 626

626 TCC-101 ● New Methodology for Learning Low-Dimensional Structure in High-Dimensional Data—Invited

Statistical and Applied Mathematical Sciences Institute, SSC

Organizer(s): Richard L. Smith, SAMSI Chair(s): David Dunson, Duke University

8:35 a.m. Correlation-Fusion for Variable Clustering in High-Dimensional G-Models: Theory and Algorithms-✦Florentina Bunea, Cornell University 9:00 a.m. Modeling Surfaces and Shapes—Katharine Turner, The University of Chicago; + Sayan Mukherjee, Duke University; Doug Boyer, Duke University A Local Approach to Estimation in Discrete 9:25 a.m. Loglinear Models-+ Helene M. Massam, York University; Nanwei Wang, York University Disc: Richard L. Smith, SAMSI 9:50 a.m. Floor Discussion 10:10 a.m.

627

CC-2B

■ ● Network Science: Moving from Complex Data to Practical Insights—Invited Section on Statistical Learning and Data Mining

Organizer(s): Bailey K. Fosdick, Colorado State University Chair(s): Thiago Costa, University of Washington

8:35 a.m.	Multiple Questions on Multiple Scales: Multiresolution Social Network Models— ◆Bailey K. Fosdick, Colorado State University; Ted Westling, University of Washington; Tyler McCormick, University of Washington
9:00 a.m.	Continuous Latent Factor Models for Cognitive Social Structure Data— Abel Rodriguez, UC Santa Cruz
9:25 a.m.	An Inferential Framework for Mechanistic Network Models— ♦Jukka-Pekka Onnela, Harvard University
9:50 a.m.	Networks on the Right-Hand Side: Relating Networks to Outcomes— + Tyler McCormick, University of Washington
10:15 a.m.	Floor Discussion

● Themed Session 🔳 Applied Session 🔶 Presenter 🛛 CC-Washington State Convention Center S-Sheraton Seattle GH-Grand Hyatt TCC-The Conference Center

628

■ ● Tools for Policy: Bayesian Assessments to Support Decision-Makers—Invited

Health Policy Statistics Section, Section on Bayesian Statistical Science, International Society for Bayesian Analysis (ISBA) Organizer(s): Mariel M. Finucane, Mathematica Policy Research

Chair(s): Randall Brown, Mathematica Policy Research

- Evolving Needs of Policymakers for Drawing 8:35 a.m. Inferences from Evaluation Results—**+**Timothy James Day, Centers for Medicare and Medicaid Services; Renee Mentnech, CMS Innovation Center; David M. Bott, CMS Innovation Center
- Causal Methods for Evaluating Air Quality Control 9:00 a.m. Policies-+Corwin Zigler, Harvard School of Public Health
- 9:25 a.m. Hierarchical Bayesian Evaluation of Health System Change Using Administrative Data-+ Frank Yoon, Mathematica Policy Research; Mariel M. Finucane, Mathematica Policy Research; Lauren N. Vollmer, Mathematica Policy Research; Randall Brown, Mathematica Policy Research
- Disc: Sharon-Lise Normand, Harvard Medical 9:50 a.m. School
- Floor Discussion 10:15 a.m.

629

CC-4C3

Default Bayesian Versus Empirical Bayesian Methods and Their Large- and Small-Sample Properties—Invited

Section on Bayesian Statistical Science, International Society for Bayesian Analysis (ISBA)

Organizer(s): Yisheng Li, MD Anderson Cancer Center Chair(s): Francesco Stingo, MD Anderson Cancer Center

8:35 a.m.	Bayes and Empirical Bayes: Will They Agree?— ✦ Sonia Petrone, Bocconi University; Catia Scricciolo, Bocconi University; Judith Rousseau, UniversitÈ Paris-Dauphine/CREST
9:05 a.m.	False Discovery Rate Smoothing—✦James Scott, The University of Texas at Austin; Wesley Tansey, The University of Texas at Austin
9:35 a.m.	Catalytic Priors—✦Nathan Stein, University of Pennsylvania; Samuel Kou, Harvard University; Donald B. Rubin, Harvard University
10:05 a.m.	Floor Discussion

CC-619 630

Journal of Survey Statistics and Methodology Invited Session—Invited

CC-4C2

Journal of Survey Statistics and Methodology

Organizer(s): Joseph Sedransk, Case Western Reserve University Chair(s): Joseph Sedransk, Case Western Reserve University

8:35 a.m.	Accuracy in Estimation with Nonresponse: A Function of Degree of Imbalance and Degree of Explanation— ✦Carl-Erik Sarndal, Statistics Sweden
9:05 a.m.	Representative Surveys in Insecure Environments: A Case Study of Mogadishu, Somalia— \$ Jesse Driscoll, UC San Diego; Nicholai Lidow, Independent
9:35 a.m.	Disc: Michael Elliott, University of Michigan
10:05 a.m.	Floor Discussion

Topic-Contributed Sessions 8:30 a.m.—10:20 a.m.

631

CC-612 Statistical Methods for Electronic Medical

Records: A New Frontier in Health Care Research—Topic-Contributed

Section on Statistics in Epidemiology, Biometrics Section Organizer(s): Ani Eloyan, The Johns Hopkins University Chair(s): Russell Shinohara, University of Pennsylvania

- 8:35 a.m. Machine Learning Techniques for Plan Payment Risk Adjustment-+Sherri Rose, Harvard Medical School Linking Electronic Health Records from Distinct 8:55 a.m. Data Sources for Patient Care and Research-✦Xiaochun Li, Indiana University School of Medicine; Huiping Xu, Indiana University Richard M. Fairbanks School of Public Health; Changyu Shen, Indiana University; Shaun Grannis, **Regenstrief Institute** 9:15 a.m. Causal Inference for Electronic Medical Records Data: Application to Prostate Cancer-+Rebecca Yates Coley, The Johns Hopkins University; Scott L. Zeger, The Johns Hopkins University Statistical Methods for Electronic Medical Records: A 9:35 a.m. New Frontier in Health Care Research—+ Jennifer Clark Nelson, Group Health Research Institute Imputing Missing Demographic Information Using 9:55 a.m. Hopkins Bloomberg School of Public Health
- Floor Discussion 10:15 a.m.

GENERAL PROGRAM SCHEDULE Seattle JSM 2015

● Themed Session ■ Applied Session ◆ Presenter CC-Washington State Convention Center S-Sheraton Seattle GH-Grand Hyatt TCC-The Conference Center

Methods Health Poli Organizer(s)	CC-620 vanced Topics in Propensity Score —Topic-Contributed cy Statistics Section :: Wei Pan, Duke University nle Chen, Biogen	9:55 a.m.	Pharmaceuticals; Mingxiu Hu, Takeda Pharmaceuticals Bayesian Adaptive Trial Design with Multiple Efficacy Endpoints for Heterogeneous Subpopulations— ◆ Lindsay Renfro, Mayo Clinic; Bradley P. Carlin, University of Minnesota; Daniel Sargent, Mayo Clinic
	-	10:15 a.m.	Floor Discussion
8:35 a.m.	Propensity Score Estimation with Boosted Regression— Claude Setodji, RAND Corporation; Daniel F. McCaffrey, Educational Testing Service; Lane Burgette, RAND Corporation; Beth Ann Griffin, RAND Corporation; Daniel Almirall, University of Michigan	634 ■● Imj Characte	CC-203 proved Estimation of Small-Area eristics—Topic-Contributed earch Methods Section
8:55 a.m.	Critical Issues in Propensity Score Matching— ✦ Haiyan Bai, University of Central Florida; Wei Pan, Duke University	Organizer(s) Bureau	: Gauri S. Datta, University of Georgia/U.S. Census
9:15 a.m.	Quantile Prognostic Scores— + Ben Kelcey, University of Cincinnati; Chris Swoboda, University of Cincinnati; Jiaqi Zhang, University of Cincinnati; Zuchao Shen, University of Cincinnati	Chair(s): Ak 8:35 a.m.	hil Vaish, RTI International Robust Small-Area Estimation Under Semiparametric Mixed Models— ♦ Sanjoy Sinha, Carleton College
9:35 a.m.	Implementing Propensity Score Methods: A Review of the Statistical Software— Megan S. Schuler, Penn State	8:55 a.m.	Improving Small-Area Estimates of Disability: A Model-Based Approach to Combining the American Community Survey with the Survey of Income
9:55 a.m.	Disc: Wei Pan, Duke University		and Program Participation— Jerry Maples, U.S. Census Bureau; Amy Steinweg, U.S. Census
10:15 a.m.	Floor Discussion		Bureau
Clinical Section on for Bayesia Association Organizer(s)	CC-307 ative Bayesian Designs for Exploratory Trials—Topic-Contributed Bayesian Statistical Science, International Society n Analysis (ISBA), International Chinese Statistical : Wei Zhong, Takeda Pharmaceuticals anjun Shi, Takeda Pharmaceuticals	9:15 a.m. 9:35 a.m.	Prediction Intervals of Small-Area Means Under Semiparametric Measurement Error Models— ◆ Gauri S. Datta, University of Georgia/U.S. Census Bureau; Aurore Delaigle, The University of Melbourne; Peter Hall, The University of Melbourne; Lily Wang, Iowa State University Robust Bayesian Small-Area Estimation for Area- Level Data—◆ Adrijo Chakraborty, NORC at the University of Chicago; Gauri S. Datta, University of Georgia/U.S. Census Bureau; Abhyuday Mandal, University of Georgia
8:35 a.m.	Challenges and Opportunities Posed by 'small Data': Bayesian Methods for Early-Phase Clinical Trials in Rare Diseases— ♦ Qiuling Ally He, Novartis Institutes for BioMedical Research	9:55 a.m.	Mixture Model and EM Algorithm in Small-Area Estimation—◆Jiashen You, U.S. Census Bureau; Gauri S. Datta, University of Georgia/U.S. Census Bureau
8:55 a.m.	Dose-Finding Using Hierarchical Modeling for Multiple Subgroups—✦Kristen Cunanan, University of Minnesota; Joe Koopmeiners, University of Minnesota	10:15 a.m.	Floor Discussion CC-606
9:15 a.m.	A New Bayesian Sample Size in Exploratory Clinical Trials with Two Coprimary Endpoints—✦Wei Zhong, Takeda Pharmaceuticals; Xin Wang, AbbVie; Yifan Huang, AstraZeneca	Clinical ' Biopharma	vanced Randomization Techniques in Trials—Topic-Contributed ceutical Section Dr Olga M. Kuznetsova, Merck
9:35 a.m.	Multistage, Bayesian Adaptive Design for Non- Small Cell Lung Cancer: A Step Toward Choosing Right Subpopulation— ♦ Serap Sankoh, Takeda Pharmaceuticals; Zhaowei Hua, Takeda Pharmaceuticals; Hongliang Shi , Takeda	Chair(s): Yuo 8:35 a.m.	e Shentu, Merck Minimization as a Preferred Method of Treatment Allocation in Randomized Trials— + Marc Buyse , Hasselt University

Thursday

JSM 2015 Seattle GENERAL PROGRAM SCHEDULE

- Themed Session Applied Session ◆ Presenter CC-Washington State Convention Center S-Sheraton Seattle GH-Grand Hyatt TCC-The Conference Center
- 8:55 a.m. Restricted Randomization in Studies with Unequal Allocation—✦Olga M. Kuznetsova, Merck
- 9:15 a.m. Considerations for a Practical Use of Brick Tunnel Randomization Procedure—✦Yevgen Tymofyeyev, J&J PRD
- 9:35 a.m. A Unified Family of Covariate-Adjusted Response-Adaptive Designs Based on Efficiency and Ethics—Jianhua Hu, MD Anderson Cancer Center; ✦ Hongjian Zhu, The University of Texas School of Public Health; Feifang Hu, The George Washington University
- 9:55 a.m. Disc: William F. Rosenberger, George Mason University
- 10:15 a.m. Floor Discussion

636 CC-607 ■ Concepts and Methods of Interim Adaptation with Conditional Power—Topic-Contributed

Biopharmaceutical Section

Organizer(s): Alison Pedley, Merck Chair(s): Alison Pedley, Merck

Futility Monitoring with Conditional Power: A 8:35 a.m. Rationale for the Choice of Theta Assumption Based on Type II Error Probability—**♦** Thomas Dobbins, Merck Sample Size Adjustment Based on Promising Interim 8:55 a.m. Results and Its Application in Confirmatory Clinical Trials-+Joshua Chen, Sanofi Pasteur Changing Course Midstream or Giving Up Entirely: 9:15 a.m. Making Decisions on the Basis of Ongoing Data from Clinical Trials-+Janet Wittes, Statistics Collaborative Cautions in Interpretation of Conditional Power-9:35 a.m. Based Interim Action Thresholds-+Paul Gallo, Novartis Pharmaceuticals Disc: Keaven Anderson, Merck 9:55 a.m. Floor Discussion 10:15 a.m. **CC-609** 637 Statistical Methods for Observational Health Studies—Topic-Contributed **Biometrics Section, Health Policy Statistics Section**

Organizer(s): Tian Zheng, Columbia University Chair(s): Shirin Golchi, Columbia University

8:35 a.m. Predicting Health Outcomes from High-Dimensional Longitudinal Health Histories Using Relational Random Forests—◆Zach Shahn, Columbia University; David Madigan, Columbia University; Patrick Ryan, Observational Health Data Sciences

8:55 a.m. The Use of Area-Based Poverty Measures in Observational Studies of Health Disparities: Some Practical Considerations—✦ Kevin Konty, ; Donald Olson, NYC DOHMH; Stuart Sweeney, UC Santa Barbara

- 9:15 a.m. Using Bayesian Evidence Synthesis to Estimate Hepatitis C Prevalence Among Adults in New York City—✦Hui Fen Tan, Cornell University; Susanna M. Makela, Columbia University; Daliah Heller, City University of New York School of Public Health; Kevin Konty, ; Sharon Balter, New York City Department of Health and Mental Hygiene; Tian Zheng, Columbia University; James H. Stark, Pfizer Inc.
- 9:35 a.m. Interpretable Feature Creation and Model Uncertainty in Observational Medical Data—✦Rebecca Ferrell, University of Washington; Tyler McCormick, University of Washington

Disc: Tian Zheng, Columbia University

10:15 a.m. Floor Discussion

CC-205

638 CC-2 ■ Advances in Finite Mixture Modeling with Applications—Topic-Contributed

Section on Statistical Computing, International Indian Statistical Association

Organizer(s): Volodymyr Melnykov, The University of Alabama Chair(s): Semhar Michael, The University of Alabama

Probabilistic Assessment of Model-Based 8:35 a.m. Clustering-+Xuwen Zhu, The University of Alabama; Volodymyr Melnykov, The University of Alabama 8:55 a.m. Simulating Mixtures of Multivariate and Regression Data in FSDA with MIXSIM-+Domenico Perrotta, EC Joint Research Centre; Marco Riani, University of Parma; Andrea Cerioli, University of Parma; Francesca Torti, EC Joint Research Centre 9:15 a.m. Fast Multinomial Clustering with Applications to Genetic Population Structure— Karin Dorman, Iowa State University; Arun Sethuraman, Temple University; Wei-Chen Chen, FDA On Finite Mixtures of Some Skew Distributions-9:35 a.m. ◆Geoffrey McLachlan, The University of Queensland Non-Central Generalized Gamma Mixtures for 9:55 a.m. the Classification of High-Dimensional Data-✦Alejandro Murua, University of Montreal; Bertrand Saulnier, UniversitÈ de MontrÈal 10:15 a.m. Floor Discussion

GENERAL PROGRAM SCHEDULE Seattle JSM 2015

● Themed Session ■ Applied Session ◆ Presenter CC-Washington State Convention Center S-Sheraton Seattle GH-Grand Hyatt TCC-The Conference Center

for Dich Topic-Co Biopharma Organizer(s)	CC-611 allenges in Optimizing Cut-Off Point otomizing Continuous Variables— ontributed acceutical Section): Yanzhi Hsu, Eli Lilly and Company nzhi Hsu, Eli Lilly and Company	Studies: Methods ENAR, Bion sociation Organizer(s)	CC-615 allenges in Large Epidemiological Applications of Survival Analytical — Topic-Contributed netrics Section, International Indian Statistical As-): Rajeshwari Sundaram, NIH esten Lum, University of Pennsylvania	
8:35 a.m.	Dichotomizing Continuous Biomarkers for Different Drug Development Objectives— ♦ Yafeng Zhang , Gilead Sciences; Liang Fang, Gilead Sciences	8:35 a.m.	Accounting for Complex Sampling in Survival Analyses of Screening Data— ♦ Noorie Hyun,	
8:55 a.m.	Modeling Prognostic Factors in Gastric Cancer with Binary and Continuous Variables— + Peipei Shi, Eli Lilly and Company; Yanzhi Hsu, Eli Lilly and Company		National Cancer Institute; Li Cheung, The George Washington University; Qing Pan, The George Washington University; Hormuzd Katki, National Cancer Institute	
9:15 a.m.	Identify Subset of Patients Benefiting from Treatment for Patients with Liver Cancer— + Yihuan Xu, Eli Lilly and Company; Yanzhi Hsu, Eli Lilly and Company; Ling Yang, Eli Lilly and Company	8:55 a.m.	Survival Analyses of Screening Data: Interval- Censored Outcomes and Undiagnosed Baseline Disease—✦ Li Cheung, The George Washington University; Hormuzd Katki, National Cancer Institute; Noorie Hyun, National Cancer Institute;	
9:35 a.m.	Permutation Test in Biomarker Design— • Qi Gong,		Qing Pan, The George Washington University	
9:55 a.m. 10:15 a.m.	Disc: Jonathan Denne, Eli Lilly and Company Floor Discussion	9:15 a.m.	Joint Scale-Change Models for Recurrent Events and Failure Time—◆ Sy Han Chiou, University of Minnesota, Duluth; Gongjun Xu, University of Minnesota; Chiung-Yu Huang, The Johns Hopkins	
640	CC-204		University; Mei-Cheng Wang, The Johns Hopkins University; Jun Yan , University of Connecticut	
■ ● Privacy Preservation and the Use of Synthetic Data for Public Use Statistics—Topic- Contributed		9:35 a.m.	Competing Risks Model for Cross-Sectional Sampled Length Biased Data— Alexander McLain, University of South Carolina	
Business and Economic Statistics Section, Survey Research		9:55 a.m.	Analysis of Inter-Arrival Times in Presence of Panel	
Methods Section Organizer(s): Lars Vilhuber, Cornell University Chair(s): Jerry Reiter, Duke University			Count Data with Intermittent Examination Times: An Application to Spontaneous Labor in Women— ✦ Rajeshwari Sundaram, NIH; Ling Ma, Eunice Kennedy Shriver National Institute of Child Health and Human Development	
8:35 a.m.	Synthetic Data Generation for Firm Links— ✦ Satkartar Kinney, NISS; Jerry Reiter, Duke University	10:15 a.m.	Floor Discussion	
8:55 a.m.	Assessing the Data Quality of Public Use Tabulations Produced from Synthetic Data: Synthetic Business Dynamics Statistics— + Lars Vilhuber, Cornell University; Javier Miranda, U.S. Census Bureau	Topic-C	Contributed Panels	
9:15 a.m.	Editing, Imputation, and Synthesis: A Public Use File for the Census of Manufactures— + Hang Kim, NISS/Duke University; Jerry Reiter, Duke University	8:30 a.r 642	m.—10:20 a.m. CC-3B	
9:35 a.m.	Differential Privacy and Verification of Results— ✦ David McClure, ; Jerry Reiter, Duke University; Ashwin Machanavajjhala, Duke University	■● Qu Methodo	ality Assurance of Agile Survey ology in Informing Better Decisions anitarian Emergencies—Topic-	
9:55 a.m.	Disc: John Abowd, Cornell University	Contribu		
10:15 a.m.	Floor Discussion	Section on	stics Section, Quality and Productivity Section, Physical and Engineering Sciences, Government ection, Statistics Without Borders, Committee on atisticians	

Seattle, Washington 255

JSM 2015 Seattle **GENERAL PROGRAM SCHEDULE**

● Themed Session ■ Applied Session ◆ Presenter CC-Washington State Convention Center S-Sheraton Seattle GH-Grand Hyatt TCC-The Conference Center

644

Organizer(s): Asaph Young Chun, U.S. Census Bureau

Chair(s): Justin Fisher, Government Accountability Office

- Chris Barker, Statistical Planning and Analysis Panelists: Services, Inc.
 - ◆Asaph Young Chun, U.S. Census Bureau
 - ◆James J. Cochran, The University of Alabama
 - Edward Gracely, Drexel University
 - ♦Yu-chieh Lin, University of Michigan

Floor Discussion 10:15 a.m.

Contributed Sessions 8:30 a.m.—10:20 a.m.

643 **CC-211 Time Series Forecasting and Regression** Analysis—Contributed

Business and Economic Statistics Section, Section on Statistics and the Environment

Chair(s): Haileab Hilafu, University of Tennessee

8:35 a.m.	Unbiased Forecast of Autoregressive Process Under LINEX Loss Function— ↓Jin-Rong Yang,
8:50 a.m.	Imposing Frequency-Domain Restrictions on Time- Domain Forecasts— Marek Chudy, University of Vienna; Erhard Reschenhofer, University of Vienna
9:05 a.m.	Testing for Predictability in Financial Returns Using Statistical Learning Procedures—◆Ignacio Lobato, Instituto TecnolÚgico AutÛnomo de MÈxico; Imanol Arrieta, Stanford University
9:20 a.m.	Enterprise Business Metric Forecasting— + Beatriz Etchegaray Garcia, IBM Research; Yasuo Amemiya, IBM Research
9:35 a.m.	Basel III and the Prediction of Financial Crises— ✦Simon Van Norden, HEC Montreal; Marc Wildi, ZHAW
9:50 a.m.	Modeling and Prediction of Pharmaceutical Utilization via Bayesian Structural Time Series— ◆Grant Weller, Savvysherpa, Inc.
10:05 a.m.	An Alternative Approach of Fitting a Regression Line Not Based on Least Square Estimates—◆Silvey Shamsi, Jahangirnagar University; Mian Adnan, Ball State University; Rahmatullah Shams Imon, Ball State University

CC-304 Bayesian Disease Mapping and Modeling of

Infectious Disease—Contributed Section on Bayesian Statistical Science, International Society for Bayesian Analysis (ISBA), Section on Statistics and the Environment

Chair(s): Matthew Heaton, Brigham Young University

- A Bayesian Hierarchical Model with Novel Prior 8:35 a.m. Specifications for Estimating HIV Testing Rate— ♦ Oian An, CDC; Jian Kang, Emory University; Ruiguang Song, CDC; Irene Hall, CDC
- Bayesian Ranking of Health Care-Associated 8:50 a.m. Infection Metrics Using Triple-Goal Estimates-◆Jonathan R. Edwards, CDC
- A Nonseparable Multivariate Space-Time Model 9:05 a.m. for Analyzing County-Level Heart Disease Death Rates— Harrison Quick, CDC; Lance Waller, **Emory University**
- Spatially Explicit Survival Modeling for Small-Area 9:20 a.m. Cancer Data—◆Georgiana Onicescu, Medical University of South Carolina; Andrew B. Lawson, Medical University of South Carolina; Jiajia Zhang, University of South Carolina; Mulugeta Gebregziabher, Medical University of South Carolina; Kristin Wallace, Medical University of South Carolina; Jan Eberth, University of South Carolina
- 9:35 a.m. Semiparametric Bayesian Beta Binomial Model for a Cohort of HIV High-Risk Men-+Victor Sal Y Rosas, Pontificia Universidad Catolica del Peru; Luis Mauricio Castro, Universidad de ConcepciÛn; James P. Hughes, University of Washington
- A Bayesian Hierarchical Spatial Model for Dental 9:50 a.m. Caries Assessment Using Non-Gaussian Markov Random Fields—**♦** Ick Hoon Jin, The Ohio State University; Ying Yuan, MD Anderson Cancer Center; Dipankar Bandyopadhyay, University of Minnesota

10:05 a.m. Floor Discussion

645 **CC-212** Clinical Trials and Survey Design—Contributed

Government Statistics Section, Committee on Applied Statisticians

Chair(s): Iris Shimizu, National Center for Health Statistics

Statute of Limitations Effect on Forensic DNA 8:35 a.m. Testing Outcomes for Biological Evidence from Sexual Assault Kits: Results from the Detroit Sexual Assault Kit Action Research Project-+Dhruv Sharma, Michigan State University; Steven Pierce, Michigan State University; Rebecca Campbell, Michigan State University

GENERAL PROGRAM SCHEDULE

Seattle JSM 2015

8:50 a.m.	Comparing the Performance of Drug Court with
	an Alternative—
	County Department of Community Justice;
	Jessica Wyse, Multnomah County Department of
	Community Justice

- 9:05 a.m. Pediatric Clinical Trials: Designing the Right Trial for the Right Population-+Jennifer Clark, FDA
- A Comparison of Disability Prevalence Estimates 9:20 a.m. Across Three Federal Population-Based Surveys-◆Courtney-Long Elizabeth A., CDC; Dianna D. Carroll, CDC; Stevens Alissa, CDC; Qing (Cathy) Zhang, CDC; Vincent Campbell, CDC
- Testing the Addition of the Social Insurance Number 9:35 a.m. to the Canadian Census of Population-+Cilanne Boulet, Statistics Canada; Patrice Mathieu, Statistics Canada
- Patient-Provider Relationships and Disparities in 9:50 a.m. End-of-Life Care Among Medicare Beneficiaries: Methodological Approaches Using the Medicare Current Beneficiary Survey— Jennifer Hasche, NORC at the University of Chicago; Kirk Wolter, NORC at the University of Chicago; Sai Loganathan, NORC at the University of Chicago; Kevin Koenig, NORC at the University of Chicago; Debra Reed-Gillette, Centers for Medicare and Medicaid Services; Paul Guerino, Centers for Medicare and Medicaid Services; Chris Haffer, Centers for Medicare and Medicaid Services
- 10:05 a.m. On the Relationship Between Missing Information and Missing Data in the 2012 NAMCS Physician Workflow Mail Survey—◆Qiyuan Pan, CDC/ NCHS/DHCS; Rong Wei, CDC/NCHS/ORM

646 Wildlife Modeling—Contributed

Section on Statistics and the Environment

Chair(s): Sergii Babkin, Rice University

- 8:35 a.m. Scale and Analysis of Spatially Confounded Ecological Data-+ Trevor Hefley, Colorado State University; Mevin Hooten, Colorado State University; Ephraim Hanks, Penn State; Daniel Walsh, U.S. Geological Survey; Robin Russell, U.S. Geological Survey
- 8:50 a.m. Partial Stratification in Two-Sample Capture-Recapture Experiments— Lasantha Premarathna, Simon Fraser University; Carl J. Schwarz, Simon Fraser University
- A Comparison of Models for Analyzing Occupancy 9:05 a.m. Sonderegger, Northern Arizona University
- Sparse Priors in Bayesian Hierarchical Models of 9:20 a.m. Predator Prey Preferences— + Christopher Wolf, ; Alix I. Gitelman, Oregon State University; Mark

Novak, Oregon State University

r	9:35 a.m.	Mapping the Distribution of Marine Birds in the Northeast and Mid-Atlantic: Making Better Decisions in Ocean Planning—✦Earvin Balderama, ; Beth Gardner, North Carolina State University; Brian J. Reich, North Carolina State University
	9:50 a.m.	Dynamic Linear Models for Phenophase Identification in Remotely Sensed MTCI Data— ✦Maggie Johnson, Iowa State University; Petrutza Caragea, Iowa State University
er	10:05 a.m.	A Flexible Class of Spatio-Temporal Model for Mountain Pine Beetle Damage—✦Kimberly Kaufeld, SAMSI/North Carolina State University; Sujit Ghosh, SAMSI/North Carolina State University

Statistical Issues in Environmental

CC-610

Epidemiology—Contributed Section on Statistics in Epidemiology, Section on Statistics and the Environment, Committee on Applied Statisticians

Chair(s): Xiaohong Zhu, HRSA

647

s for Haffer, ices rmation	8:35 a.m.	Recent Advancements in Kernel Estimation of Spatial Relative Risk—✦Tilman Davies, University of Otago; Martin L. Hazelton, Massey University; Khair Jones, Massey University
vsician DC/ DRM	8:50 a.m.	Gene-Environment Independence in Case-Control Studies: Issues of Parameterization and Bayesian Inference—✦ Hao Luo, ; Igor Burstyn, Drexel University; Paul Gustafson, The University of British Columbia
CC-213	9:05 a.m.	Bayesian Multi-Level Quantile Regression for Longitudinal Data—✦Chih-Chieh Chang, University of Southern California; Kiros Berhane, University of Southern California
d ado	9:20 a.m.	Time Series Modeling of Pathogen-Specific Disease Probabilities with Incomplete Data— Leigh Fisher, ; Jon Wakefield, University of Washington
lo State Daniel Issell, U.S. re- marathna, z, Simon occupancy Derek ity	9:35 a.m.	Using Bayesian Hierarchical Models to Simultaneously Evaluate Multiple Pollutants Associated with Spina Bifida—✦ Michael Swartz, The University of Texas Health Science Center; Yi Cai, The University of Texas at Houston; Wenyaw Chan, The University of Texas School of Public Health; Elaine Symanski, The University of Texas Health Science Center; Laura Mitchell, The University of Texas Health Science Center; Heather Danysh, Baylor College of Medicine; Peter Langlois, Texas Department of State Health Services; Philip Lupo, Baylor College of Medicine
lels of r Wolf, ; w Mark	9:50 a.m.	A Two-State Markov Mixture Model for Renal Colic Emergency Room Admission Counts During the

Summer Months in Houston, Texas—+ Thomas

Greene, The University of Texas Health Science Center; Kai Zhang, The University of Texas Health Science Center

 10:05 a.m. Statistical Models to Investigate the Declining Seasonal Malaria Patterns 1990–2014 in an Area of Expanding Vector Control Along the Kenyan Coast—◆Stella Karuri, KEMRI-Wellcome Trust Research Programme; Abdisalan Noor, KEMRI-Wellcome Trust Research Programme; Philip Bejon, University of Oxford; Robert Snow, KEMRI-Wellcome Trust Research Programme

648 CC-614 ■ ● SIE CP11: Genetic Epidemiology— Contributed

Section on Statistics in Epidemiology Chair(s): Allen Heller, Independent

- 8:35 a.m. An Alternative Method to Find Origin of Replication of Human Cytomegalovirus-+Arnab Chakrabarti, Indian Statistical Institute 8:50 a.m. Proportion of False Discoveries Within a Subset of the Smallest P-Values in Genetic Association Studies with Large Number of Tests-+Dmitri Zaykin, National Institute of Environmental Health Sciences; Olga Vsevolozhskava, Michigan State University; Chia-Ling Kuo, University of Connecticut Unbiased Penetrance Estimates with Unknown 9:05 a.m. Ascertainment Strategies-+Kristen Gore, Hewlett-Packard Ordinary Linear Mixed Model Approaches May 9:20 a.m. Lead to Invalid Inference in Genetic Association Studies for Binary Traits— + Han Chen, ; Chaolong Wang, Genome Institute of Singapore; Matthew Conomos, University of Washington; Adrienne Stilp, University of Washington; Zilin Li, ; Tamar Sofer, University of Washington; Adam Szpiro, University of Washington; Timothy Thornton, University of Washington; Cathy Laurie, University of Washington; Kenneth Rice, University of Washington; Xihong Lin, Harvard School of Public Health Identification of Causal Pathways in Studies with a 9:35 a.m. Large Number of Mediators— Andriy Derkach, National Cancer Institute; Joshua Sampson, National Cancer Institute A Multivariate Phenotype Quasi-Likelihood Score 9:50 a.m. Test for Genetic Association in Samples with Known or Cryptic Structure— Timothy Thornton, University of Washington; Mingdong Liu, University of Washington
- **10:05 a.m.** Latent Class and Genetic Stochastic Process Models: Implications for Analyses of Longitudinal Data on Aging, Health, and Longevity—**♦** Konstantin

Arbeev, Duke University; Liubov Arbeeva, Duke University; Igor Akushevich, Duke University; Alexander Kulminski, Duke University; Svetlana Ukraintseva, Duke University; Anatoliy Yashin, Duke University

649

CC-201

CC-308

Longitudinal and Panel Data—Contributed Survey Research Methods Section

Chair(s): Jacob Bournazian, Energy Information Administration

Forecasting Survey Panel Turnover Using Discrete 8:35 a.m. Time Survival Analysis-+Jun Ruan, Nielsen Audio; Frank Fasinski, Nielsen Audio 8:50 a.m. Adjust for Bounding and Time in Sample Effects in NCVS Property Crime Rate Estimation-+Hui Yang, ; Asuman Turkmen, The Ohio State University; Elizabeth Stasny, The Ohio State University 9:05 a.m. Hierarchical Models for State-Level AK Estimators in the Current Population Survey-Yuan Li, The George Washington University; Michael Larsen, The George Washington University 9:20 a.m. The Implications of Questionnaire Redesign on Trend Estimates in the 2011 Police Public Contact Survey—◆Glynis Ewing, RTI International; Marcus Berzofsky, RTI International; Lynn Langton, Bureau of Justice Statistics; Michael Planty, Bureau of Justice Statistics 9:35 a.m. Outlier Mitigation for Panels Using Indirect Estimation— + William Waldron, Nielsen; Ekaterina Sotiris, ; Daniel Bonnery, Nielsen/JPSM Survival Modeling of Cumulative MLB Season 9:50 a.m. Audience-+ Ekaterina Sotiris, 10:05 a.m. Modeling Incomplete Longitudinal Bounded Outcomes: An Application Study-+Nai-Wei Chen, The University of Texas Medical Branch; Yongfang Kuo, The University of Texas Medical Branch; Kyriakos S. Markides, University of Texas Medical Branch

650

Advances in High-Dimensional Data Nonparametrics: Part 1—Contributed Section on Nonparametric Statistics

Chair(s): Xin Qi, Georgia State University

8:35 a.m. Ranking-Based Subset Selection for High-Dimensional Data—◆ Rafal Baranowski, ; Piotr Fryzlewicz, London School of Economics
 8:50 a.m. NOVELIST Estimator of Large Correlation and Covariance Matrices and Their Inverses—◆Na

GENERAL PROGRAM SCHEDULE Seattle JSM 2015

Huang, London School of Economics; Piotr Fryzlewicz, London School of Economics

- An Iterative Hard Thresholding Estimator for 9:05 a.m. Low-Rank Matrix Recovery with Explicit Limiting Distribution-+Arlene Kyoung Hee Kim, University of Cambridge; Alexandra Carpentier, University of Cambridge
- Video-Based Action Recognition Using Rate-9:20 a.m. Invariant Analysis of Covariance Trajectories-◆Zhengwu Zhang, ; Anuj Srivastava, Florida State University; Huiling Le, University of Nottingham; Jingyong Su, Texas Tech University; Eric Klassen, Florida State University
- 9:35 a.m. Inference for Nonparametric Function-on-Function Regression-+Andrada Ivanescu, Montclair State University
- A Dimension-Reduction Approach for Conditional 9:50 a.m. Kaplan-Meier Estimators— Valentin Patilea, ENSAI - Campus de Ker-Lann; Weiyu Li, CREST-Ensai
- 10:05 a.m. Single Index Quantile Regression for Heteroscedastic Data-+Eliana Christou, Penn State

651 **CC-616** Large-Scale Hypothesis Testing and Biomarker Evaluation—Contributed

Biometrics Section, International Chinese Statistical Association

Chair(s): Dongjun Chung, Medical University of South Carolina

- A Fast Multiple-Kernel Method with Applications to 8:35 a.m. Detect Gene-Environment Interaction— **Achel** Marceau, North Carolina State University; Wenbin Lu, North Carolina State University; Fang-Chi Hsu, Wake Forest School of Medicine; Jung-Ying Tzeng, North Carolina State University
- A Novel Kernel-Based Statistical Approach to Testing 8:50 a.m. Association with Body Mass Index in a Longitudinal Genetic Study—**♦**Zuoheng Wang, Yale University; Zhong Wang, Cornell University; Xinyu Zhang, Yale University; Ke Xu, Yale University
- Kernel Machine-Based Testing with Paired Genetic 9:05 a.m. Michael C. Wu, Fred Hutchinson Cancer Research Center
- 9:20 a.m. A GWAS Model on the Interaction of Functional-Valued Traits— Han Hao, ; Rongling Wu, Penn State
- 9:35 a.m. Optimal Detection of Weak Positive Dependence Between Two Mixture Distributions-+Sihai Zhao, University of Illinois at Urbana-Champaign; Tony Cai, University of Pennsylvania; Hongzhe Li, University of Pennsylvania

9:50 a.m. Rare Variant Association Analysis of Quantitative Traits in Pedigrees of Arbitrary Size and Structure-◆Yunxuan Jiang, Emory University Rollins School of Public Health; Michael Epstein, Emory University; Karen Conneely, Emory University

A Matrix-Variate Approach to Efficient Mean 10:05 a.m. Estimation with Dependent Observations- Michael Hornstein, University of Michigan; Kerby Shedden, University of Michigan; Shuheng Zhou, University of Michigan

652 CC-617 Novel Methods for Analysis of Categorical Data—Contributed

Biometrics Section

Chair(s): Paul Plummer, University of Central Missouri

- 8:35 a.m. Exact Tests of Umbrella Ordered Dose-Response for Binary Outcomes-+William Brady, Roswell Park Cancer Institute; Gregory Wilding, Roswell Park **Cancer** Institute
- 8:50 a.m. A Power Study of the GFfit Statistic as a Lack-of-Fit Diagnostic-+Junfei Zhu, ; Mark Reiser, Arizona State University; Silvia Cagnone, University of Bologna
- Exact Methods of Testing the Homogeneity of 9:05 a.m. Prevalence for Binary Correlated Data— Xiaobin Liu, SUNY Buffalo; Changxing Ma, SUNY Buffalo; Song Liu, Roswell Park Cancer Institute; Zhengyu Yang, SUNY Buffalo
- Array-Based Group Testing Algorithms for Multiple 9:20 a.m. Infections— Peijie Hou, University of South Carolina; Dewei Wang, University of South Carolina; Joshua M. Tebbs, University of South Carolina
- Group Testing Regression with Dilution 9:35 a.m. Submodels-+Md Shamim Sarker Warasi. University of South Carolina; Joshua M. Tebbs, University of South Carolina; McMahan S. Christopher, Clemson University
- Diversity and the Polylog-+Michael Anderson, 9:50 a.m. The University of Texas at San Antonio
- Novel Approach in Analyzing Difference in Binomial 10:05 a.m. Proportions in Stratified Clinical Trials— Vivek Pradhan, Pfizer Inc.; Anindita Banerjee, Pfizer Inc.

CC-401

653 CC-618 Finite Mixture and Random Effects Models-Contributed

Biometrics Section

Chair(s): Ronald Gangnon, University of Wisconsin

- Group Association Test Using Hidden Markov 8:35 a.m. Model—♦ Yichen Cheng, Fred Hutchinson Cancer Research Center; James Y. Dai, Fred Hutchinson Cancer Research Center; Charles Kooperberg, Fred Hutchinson Cancer Research Center
- Classification by Longitudinal Data with Latent 8:50 a.m. Class Models-+ Huijing Wang, Simon Fraser University; X. Joan Hu, Simon Fraser University
- Using Latent Variables with Longitudinal Data to 9:05 a.m. Identify Traits with Common Underlying Disease Processes— Jesse Raffa.
- A Finite Mixture Logistic-Gaussian Model for Zero-9:20 a.m. Inflated Clustered Binary Data-+John Kwagyan, Howard University; Victor Apprev, Howard University; Nana Osafo, Howard University
- A Comparison of Model-Based Clustering 9:35 a.m. Approaches for Skewed Data— Meredith Wallace, University of Pittsburgh; Daniel Buysse, University of Pittsburgh; Martica H. Hall, University of Pittsburgh; David Kupfer, University of Pittsburgh; Satish Iyengar, University of Pittsburgh
- Testing Homogeneity in a Contaminated Normal 9:50 a.m. Model with Correlated Data-+Meng Qi, University of Kentucky; Richard Charnigo, University of Kentucky
- 10:05 a.m. Confidence Interval Methods of Fixed Effects in Mixed Models: A Comparison Study—◆Hatice Tul Kubra Akdur, Gazi University; Deniz Ozonur, Gazi University; Hulya Bayrak, Gazi University

654 New Ideas in Introductory Statistics-Contributed

Section on Statistical Education

Chair(s): Ping-Hung Hsieh, Oregon State University

8:35 a.m.	Using Active Learning to Teach Data Analysis to Undergraduate Students— ♦ Therri Usher, The Johns Hopkins University
8:50 a.m.	Illustrating the Effect of Leading Questions in an Introductory Statistics Course—✦Ulrike Genschel, Iowa State University
9:05 a.m.	Peer Assessment in the Statistics Classroom— ✦ Dennis Sun, Stanford University/Google
9:20 a.m.	Talking Social Justice in Intro Stats— Silas Bergen , Winona State University

er	S-Sheraton Seattle	GH-Grand Hyatt	TCC-The Conference Center
----	--------------------	----------------	---------------------------

9:35 a.m. Innovative Changes to Stat Ed Curriculum I: Motivating Students to Read the Text Using Daily Quizzes— George Recck, Babson College

- Innovative Changes to Stat Ed Curriculum II: 9:50 a.m. Teaching Introductory Statistics Using In-Class Activities → William Rybolt, Babson College; George Recck, Babson College
- 10:05 a.m. How Normal Is Normal? How Symmetric Is Symmetric? How Local Is the Location for a Symmetric Distribution?— + Silvia Sharna, Jahangirnagar University; Mian Adnan, Ball State University; Rahmatullah Shams Imon, Ball State University

655

CC-2A

Advances in Classification—Contributed

Section on Statistical Learning and Data Mining

- Chair(s): Jill Young, Southeast Missouri State University
- 8:35 a.m. Improving Discrete Adaboost for Classification by Randomization Methods-+Fengjiao Dong, 8:50 a.m. Binormal Precision-Recall Curves for Optimizing Classification of Imbalanced Data-+Zhongkai Liu, North Carolina State University; Howard Bondell, North Carolina State University 9:05 a.m. Random Projection Ensemble Classification— Cannings, University of Cambridge; Richard J. Samworth, University of Cambridge 9:20 a.m. Robust Classification for Functional Data-✦Abhirup Mallik, University of Minnesota; Snigdhansu Chatterjee, University of Minnesota A Regularized Approach to Sparse Linear 9:35 a.m. Discrimination Analysis for Two-Class Classification— Angang Zhang, ; Xinwei Deng, Virginia Tech 9:50 a.m. Structured Sparse Linear Discriminant Analysis-◆ Sandra Safo, Emory University; Qi Long, Emory University Low-Rank Effects Models for Link Prediction-10:05 a.m. ◆Yun-Jhong Wu, University of Michigan: Elizaveta Levina, University of Michigan; Ji Zhu, University of Michigan 656 CC-3A Advances in Variable Selection—Contributed Section on Statistical Learning and Data Mining

Chair(s): Georgiy Bobashev, RTI International

8:35 a.m. Feature Selection Using Regularized Trees in Online Fraud Detection-+Nitin Sharma, PayPal, Inc. Logistic-Normal Mixture Models with High-8:50 a.m.

GENERAL PROGRAM SCHEDULE Seattle JSM 2015

Dimensional Covariates— **Yingchuan Wang**, University of Michigan; Xuming He, University of Michigan

- 9:05 a.m. Provable Sparse Tensor Decomposition—+Wei Sun, Purdue University; Junwei Lu, Princeton University; Han Liu, Princeton University; Guang Cheng, Purdue University
- Model Selection in Mixed Effects Models Based on 9:20 a.m. the Relative Quadratic Risk-+Rositsa Dimova, SUNY Buffalo; Marianthi Markatou, SUNY Buffalo
- Robust Variable Selection with a Multiple Step 9:35 a.m. Bootstrap Procedure—✦Marie-Helene Roy, HEC Montreal; Denis Larocque, HEC Montreal; Debbie Dupuis, HEC Montreal
- Indirect Multiple Response Regression— Aaron 9:50 a.m. Molstad, University of Minnesota; Adam Rothman, University of Minnesota
- Maximum Tangent Likelihood Estimation and Robust 10:05 a.m. Variable Selection → Shaobo Li, University of Cincinnati; Yichen Qin, University of Cincinnati Lindner College of Business; Yan Yu, University of Cincinnati

657 **CC-603** Clinical Trial Design V—Contributed

Biopharmaceutical Section

Chair(s): Diqiong Xie, FDA

8:35 a.m.	Nonparametric Method for Analyzing Reoccurrence of Adverse Events in Randomized Clinical Trials—Masanori Ito, Astellas Pharma Global Development; Misun Lee, Astellas Pharma Global Development
8:50 a.m.	Conservativeness of T-Test Following Stratified Randomization— ◆ Yanqing Hu, West Virginia University

- Phase I Dose-Finding in Clinical Trials-+Yunfei 9:05 a.m. Wang, Children's National
- 9:20 a.m. A Flexible Cure Rate Model in Population-Based Cancer Survival Analysis— Myron Chang, University of Florida; Yang Li, University of Florida
- Exchangeability and Nonexchangeability in Subgroup 9:35 a.m. Analysis—◆ Margaret Gamalo-Siebers, FDA/ CDER; Ram Tiwari, FDA/CDER/OT/OB
- Merging Enrollment with Trial Design in Phase 9:50 a.m. 1 Dose-Escalation Trials—◆ Bradley Ferguson, Quintiles; Valerii Fedorov, Quintiles
- 10:05 a.m. Sample Size Calculations for Equivalence Trials with Poisson Data-+ Lori Davis, ProNAi Therapeutics

658 **CC-605** • Statistical Issues Specific to Therapeutic Areas II—Contributed

Biopharmaceutical Section

Chair(s): Yanli Zhao, MedImmune

- A Novel Approach in Subgroup Identification Using 8:35 a.m. a Quantitative Benefit-Risk Index-+Ramin Arani, AstraZeneca; Ian Hirsch, AstraZeneca; Jonathan Norton, MedImmune; Christy Chuang-Stein, Pfizer Inc.; Weili He, Merck; Shihua Wen, AbbVie; Qi Jiang, Amgen
- Tolerance Intervals for Assessing Biosimilarity-8:50 a.m. ✦Ginto Pottackal, University of Maryland, Baltimore County; Thomas Mathew, University of Maryland, Baltimore County
- Combining Survival Trials Using Aggregate Data 9:05 a.m. Based on Misspecified Models: Method and Application— + Yabing Mai, Merck; Tinghui Yu, FDA/CDRH; Sherry Liu, FDA/CDRH; Xiaofei Hu,
- Sample Size Considerations for Dose-Finding with 9:20 a.m. MCP-Mod-Sergei Leonov, ICON Clinical Research; Tobias Mielke, ICON PLC
- Power Analysis and Sample Size Calculation of 9:35 a.m. Statistical Interaction Model for Evaluation of Biomarker Predictive Effect—◆Dung-Tsa Chen, Moffitt Cancer Center; Hui-Yi Lin, Moffitt Cancer Center; Po-Yu Huang, National Chung Hsing University
- 9:50 a.m. Equivalence Test and Margin Determination for Biosimilar Analytical Assessment—**♦**Yi Tsong, FDA; Xiaoyu Dong, FDA; Meiyu Shen, FDA/CDER/OB
- Dose-Finding in Early Phase I/II Cancer Clinical 10:05 a.m. Trial Using Drug Combinations of Cytotoxic Agents—✦Mourad Tighiouart, Cedars Sinai Medical Center; Quanlin Li, ; Andre Rogatko, Cedars Sinai Medical Center

CC-613

Methods in Clinical Trials 2—Contributed **Biopharmaceutical Section**

Chair(s): Maureen Reiner, Amgen

659

- Validity and Power Considerations on Hypothesis 8:35 a.m. Testing Under Minimization— **Zhenzhen Xu**, FDA; Michael Proschan, NIH/NIAID; Shiowjen Lee, FDA
- 8:50 a.m. Establishing Equivalence Margins for a Ph3 Biosimilar Trial in Rheumatoid Arthritis: From Choice of Endpoints to Regulatory Experience-+Steven Y. Hua, Pfizer Research and Development; Kerry Barker, Pfizer Inc.

9:05 a.m. Treatment Response Subgroup Identification Using

JSM 2015 Seattle GENERAL PROGRAM SCHEDULE

● Themed Session 🔳 Applied Session 🔶 Presenter CC-Washington State Convention Center S-Sheraton Seattle GH-Grand Hyatt TCC-The Conference Center

CC-210

Penalized Regression Spline and Mixture Models— ✦ Hongjie Zhu, Sanofi; Lin Wang, Sanofi; Lynn Wei, Sanofi; Hui Quan, Sanofi

- 9:20 a.m. Using Tree-Based Methods for Identifying Predictive Biomarker in Clinical Trials—✦ Michael Man, ; Wei-Yin Loh, University of Wisconsin
- 9:35 a.m. Statistical Considerations in Detecting Circulating Tumor DNA Using Digital PCR—♦Shibing Deng, Pfizer Inc.; Maruja Lira, Pfizer Inc.
- 9:50 a.m. Assurance Calculations in Clinical Trials: Monte-Carlo Simulation-Based Approach—♦ Din Chen, University of Rochester; Shuyen Ho, GSK
- 10:05 a.m. Using a Predictive Probability Design for Faster Decision-Making in an Early-Phase Oncology Trial—
 ◆ Sharon Murray, PAREXEL International; Grace Zhang, Merck; Allison Florance, GlaxoSmithKline

660 Topics in Computational Methods— Contributed

Section on Statistical Computing, Korean International Statistical Society

Chair(s): Wen Zhou, Colorado State University

- 8:35 a.m. K-Means Clustering with Missing Data— Juwon Song, Korea University
- 8:50 a.m. Deleting and Annexing Data from and to the Least-Squares Linear Regression Matrix Inverse— ◆Timothy Hall, PQI Consulting
- 9:05 a.m. Maximum Likelihood Estimate for a Generalized Gamma Distribution Under Progressive First Failure Censoring—✦Yuhlong Lio, University of South Dakota; Yu-Jau Lin, Chung Yuan Christian University; Nan Jiang, University of South Dakota; Tzong-Ru Tsai, Tamkang University
- 9:20 a.m. Simple Closed-Form Confidence Intervals for a Two-Parameter Exponential Distribution: Oneand Two-Sample Problems—✦Yanping Xia, Southeast Missouri State University; Kalimuthu Krishnamoorthy, University of Louisiana
- 9:35 a.m. Avoiding Extrapolation in High-Dimensional Prediction Space with Application to Glacier Melt Rate Prediction—✦ William Christensen, Brigham Young University; Natelie Blades, Brigham Young University; Aaron Havens, Brigham Young University; Summer Rupper, Brigham Young University
- 9:50 a.m. Aster Models and Envelope Models— Daniel Eck,

10:05 a.m. Floor Discussion

Invited Sessions 10:30 a.m.—12:20 p.m.



662

CC-4C3

New Techniques for Confident Model Selection—Invited

Section on Statistical Computing

Organizer(s): Samuel Mueller, University of Sydney Chair(s): Mehdi Maadooliat, Marquette University

- 10:35 a.m. The Fence Methods: An Overview—◆Jiming Jiang, UC Davis; Thuan Nguyen, Oregon Health & Science University; J. Sunil Rao, University of Miami
- 10:55 a.m. The E-MS Algorithm: Model Selection with Incomplete Data—◆J. Sunil Rao, University of Miami; Jiming Jiang, UC Davis; Thuan Nguyen, Oregon Health & Science University

11:15 a.m. Variable Selection with Exclusion Frequency-Based Weights: Application to a Neuroimaging Study of Huntington's Disease—◆Tanya P. Garcia, Texas A&M University; Samuel Mueller, University of Sydney; Karen Marder, Columbia University

11:35 a.m. Model Selection with Mplot—◆Samuel Mueller, University of Sydney; Garth Tarr, Australian National University; Alan H. Welsh, Australian National University

GENERAL PROGRAM SCHEDULE

Seattle JSM 2015

11:55 a.m.	Disc: Alan H. Welsh, Australian National University): Thomas R. Belin, UCLA ward R. Hogan, U.S. Census Bureau
12:15 p.m.	Floor Discussion		
663	CC-4C2	10:35 a.m.	A Historical Perspective on the Development of Ethical Guidelines Within the American Statistical Association— ◆Duane Steffey, Exponent, Inc.
IMS, Intern	Id Lecture III—Invited ational Indian Statistical Association): Antonio Lijoi, University of Pavia	10:55 a.m.	Ethics and Cultural Dynamics Surrounding Statisticians in the Workplace— ♦ Steven Bailey , Pfizer Inc.
0 ()	d van der Vaart, Leiden University	11:15 a.m.	Principles Recognizing Trust and Understanding as Twin Pillars of Statistical Ethics— ♦Thomas R.
10:35 a.m.	Continual, Online Learning in Sequential Decision- Making— + Susan A. Murphy, University of Michigan	11:35 a.m.	Belin, UCLA Ethics and Cross-Cultural Perspectives in Statistics Education—◆Alan Elliott, Southern Methodist
12:10 p.m.	Floor Discussion	11:55 a.m.	University Disc: Rochelle Tractenberg, Georgetown University
	66.600	12:15 p.m.	Floor Discussion
664	CC-608 king Better Decisions in Cancer		
Invited Biopharma Association Organizer(s)	h: Accelerating Statistical Innovation— aceutical Section, International Chinese Statistical h, Biometrics Section): Satrajit Roychoudhury, Novartis Pharmaceuticals rajit Roychoudhury, Novartis Pharmaceuticals	Electron WNAR, Sec Governme Organizer(s	CC-607 tistical Methods and Learning from hic Health Records—Invited tion on Teaching of Statistics in the Health Sciences, nt Statistics Section, Biometrics Section): Ying Wei, Columbia University ng Wei, Columbia University
10:35 a.m. 10:55 a.m.	New Developments in Biomarker-Based Oncology Trial Design— ◆Daniel Sargent, Mayo Clinic An Audit Strategy for Blinded Independent Central Review of Progression in Cancer Clinical Trials	10:35 a.m.	Perils and Solutions for Comparative Effectiveness Research in Massive Observational Databases— Marc A. Suchard, UCLA
	Using Bayesian Predictive Model—✦Soumi Lahiri, Novartis Pharmaceuticals; Satrajit Roychoudhury, Novartis Pharmaceuticals	11:05 a.m.	Post-Selection Inference for Generalized Linear Models with Many Controls—✦Alexandre Belloni, Duke University; Victor Chernozhukov, MIT; Ying
11:15 a.m.	Statistical Challenges in Oncology Clinical Trials in the Era of Targeted Therapy— ◆Rajeshwari Sridhara, FDA	11:35 a.m.	Wei, Columbia University Determining Risk Profiles for Parkinson's Disease Using Electronic Medical Records— DuBois
11:35 a.m.	Incorporating the SMART Design into Oncology: Overcoming Challenges to Reap the Benefits— ✦Kelley McLain Kidwell, University of Michigan		Bowman, Columbia University; Ying Wei, Columbia University; Daniel Drake, Emory University; Ying Li, Columbia University
11:55 a.m.	Disc: Pandurang M. Kulkarni, Eli Lilly and Company	12:05 p.m.	Floor Discussion
12:15 p.m.	Floor Discussion		CC-204 uctural Equation Modeling and Analysis
Training	TCC-202 ssionalism, Professional Identity, and for Ethical Statistical Practice—Invited on Professional Ethics, Section on Teaching of Sta-	for Social Social Stat	ng and Estimating Causal Relationships al Science Data—Invited istics Section, Conference on Statistical Practice ommittee, Committee on Applied Statisticians

onare tistics in the Health Sciences, Section on Statistical Education, Statistics Without Borders, Conference on Statistical Practice Steering Committee, Section on Statistical Consulting, Committee on Applied Statisticians, Scientific and Public Affairs **Advisory Committee**

Structural Equation Modeling Applied in Service 10:35 a.m.

Organizer(s): Marie Kraska, Auburn University

Chair(s): Juanita Tamayo Lott, Retired

JSM 2015 Seattle GENERAL PROGRAM SCHEDULE

Industries-+Marie Kraska, Auburn University

10:55 a.m.	Structural Equation Modeling (SEM) in the Business/
	Policy Context— Sam Woolford, Bentley
	University

- **11:15 a.m.** Structural Equation Modeling as a Global Modeling Framework with Examples from the Health Sciences—◆Sharon L. Christ, Purdue University
- 11:35 a.m. Structural Equation Modeling and Barriers to Employment for Individuals Living with HIV and AIDS—◆K.B. Boomer, Bucknell University; Liza Conyers, Penn State
- 11:55 a.m. Learning with Social Networks: A Data Mining Perspective—✦ Umashanger Thayasivam, Rowan University
- 12:15 p.m. Floor Discussion

668 CC-310 ■ Bayesian Nonparametric Models for Bioinformatics and Beyond—Invited

IMS, Section on Bayesian Statistical Science, International Society for Bayesian Analysis (ISBA), Biometrics Section

Organizer(s): Wesley O. Johnson, UC Irvine Chair(s): Wesley O. Johnson, UC Irvine

- 10:35 a.m. Feature Allocation Models for Tumor Heterogeneity—Juhee Lee, UC Santa Cruz;
 ◆ Peter Mueller, The University of Texas at Austin; Subhajit Sengupta, Northshore University HealthSystem; Kamalakar Gulukota, Northshore University HealthSystem; Yuan Ji, NorthShore University Health System
- 11:00 a.m. A Bayesian Modeling Approach of Multiple-Subject fMRI Data—◆ Marina Vannucci, Rice University; Michele Guindani, MD Anderson Cancer Center; Linlin Zhang, Rice University
- 11:25 a.m. A Dynamic Bayesian Model for Detecting Neuronal Communities—◆ Babak Shahbaba, UC Irvine; Bo Zhou, UC Irvine; Hernando Ombao, UC Irvine; Sam Behseta, California State University at Fullerton; David Moorman, University of Massachusetts Amherst
- 11:50 a.m. Disc: Steven MacEachern, The Ohio State University
- 12:10 p.m. Floor Discussion

669 TCC-101 Memorial Session: M.L. (Susio) Revent

Memorial Session: M.J. (Susie) Bayarri—Invited Memorial, International Society for Bayesian Analysis (ISBA), Section on Bayesian Statistical Science, IMS

Organizer(s): James Berger, Duke University Chair(s): Sonia Petrone, Bocconi University

10:35 a.m.	Desiderata for Prior Distributions in Bayesian Model Selection— Merlise Clyde, Duke University
11:00 a.m.	P-Values for Composite Null Models— ↓ James M. Robins, Harvard University
11:25 a.m.	The Bayesian Approach to Analysis of Selection Models and Weighted Distributions— ↓ James Berger, Duke University
11:50 a.m.	Computer Models and Uncertainty Quantification— ✦Jerome Sacks, NISS
12:15 p.m.	Floor Discussion
670	CC-201

■ ● Beyond Block Models: New Directions in Network Analysis—Invited

- Section on Nonparametric Statistics
- Organizer(s): Peter J. Bickel, UC Berkeley

Chair(s): Purnamrita Sarkar, The University of Texas at Austin

- 10:35 a.m. Optimal Design of Experiments in the Presence of Network Interference + Edo Airoldi, Harvard University 11:00 a.m. Inference in Nonparametric Latent Variable Network Models-→ Sharmodeep Bhattacharvva, Oregon State University; Peter J. Bickel, UC Berkeley; Patrick J. Wolfe, University College London 11:25 a.m. Overlapping Community Detection-Yuan Zhang, University of Michigan; Elizaveta Levina, University of Michigan; Ji Zhu, University of Michigan Disc: Peter J. Bickel, UC Berkeley 11:50 a.m.

 - 12:05 p.m. Disc: Patrick J. Wolfe, University College London

671

CC-606

• Statististics, the Microbiome, and Human Health—Invited

Section on Statistics in Epidemiology, Biometrics Section Organizer(s): Glen Alan Satten, CDC

Chair(s): Hongzhe Li, University of Pennsylvania

- 10:35 a.m. An Introduction to the Statistical Issues in Analyzing Microbiome Data—✦Glen Alan Satten, CDC
- 10:55 a.m. Denoising and Modeling the Dynamics of Microbiome Data—✦Susan Holmes, Stanford University; Ben Callahan, Stanford University
- 11:15 a.m. Differential Abundance Analysis of Metagenomic Whole-Genome Sequencing—◆Joseph N. Paulson, University of Maryland; Hector Bravo, University of Maryland; Mihai Pop, University of Maryland;

Seattle JSM 2015 GENERAL PROGRAM SCHEDULE

Chris Hill, University of Maryland

- 11:35 a.m. Estimating Taxonomic and Functional Diversity in Shotgun Metagenomes—**Katherine Snowden** Pollard, Gladstone Institutes, UCSF
- 11:55 a.m. Misuse of Diversity Indices in the Analysis of Microbial Community Composition Data— Willis, Cornell University; John Bunge, Cornell University
- Floor Discussion 12:15 p.m.

672 **CC-603** Analytical Challenges and New Modeling Frameworks for Recurrent Event Data—Invited **ENAR**

Organizer(s): Chiung-Yu Huang, The Johns Hopkins University Chair(s): Chiung-Yu Huang, The Johns Hopkins University

- Insights into the Analysis of Recurrent Events with 10:35 a.m. Dependent Censoring and Future Directions-◆ Jennifer Rogers, London School of Hygiene and **Tropical Medicine**
- Recurrent Event Processes with Shape and Size 11:00 a.m. Parameters— Mei-Cheng Wang, The Johns Hopkins University; Chiung-Yu Huang, The Johns Hopkins University
- 11:25 a.m. Recurrent Events Data with Missing Event Category—◆ Jianwen Cai, The University of North Carolina at Chapel Hill; Feng-Chang Lin, The University of North Carolina at Chapel Hill; Jason Fine, The University of North Carolina at Chapel Hill; Huichuan J. Lai, University of Wisconsin -Madison
- Estimating the Effect of a Time-Dependent State 11:50 a.m. Transition on the Recurrent Event Rate— Douglas Earl Schaubel, University of Michigan; Abigail Smith, University of Michigan; Nathan Goodrich, Arbor Research Collaborative for Health
- Floor Discussion 12:15 p.m.

Topic-Contributed Sessions 10:30 a.m.—12:20 p.m.

673

CC-3A **Parameter Estimation and Statistical Inference** with High-Dimensional Data-Topic-Contributed

Section on Statistical Learning and Data Mining Organizer(s): Yongli Zhang, University of Oregon

Chair(s): Yongli Zhang, University of Oregon

10:35 a.m.	Bootstrap Model Averaging in High-Dimensional Regression—
10:55 a.m.	High-Dimensional Inference of Graphical Models Using Regularized Score Matching— Lina Lin , University of Washington; Mathias Drton, University of Washington; Ali Shojaie, University of Washington
11:15 a.m.	Integrative Analysis of Incompatible High- Dimensional Data Sets with Different Resolutions— Yuan Jiang, Oregon State University
11:35 a.m.	Scaled Predictor Envelopes and Partial Least Squares Regression—✦Zhihua Su, University of Florida; Dennis Cook, University of Minnesota
11:55 a.m.	Disc: Lin Huang, Microsoft
12:15 p.m.	Floor Discussion

674 **CC-213** Data Depth for Robust Multivariate and High-Dimensional Analysis-Topic-Contributed

Section on Nonparametric Statistics

Organizer(s): Ying Sun, King Abdullah University of Science and Technology

Chair(s): Ying Sun, King Abdullah University of Science and Technology

- Multivariate Rank Functions and Related Depth 10:35 a.m. and Quantile Functions— **A Robert Serfling**, The University of Texas at Dallas; Yunfei Wang, The University of Texas at Dallas 10:55 a.m. Influence Ranking for Multivariate Functional Data
- Based on Tilting-+Yuan Yan, King Abdullah University of Science and Technology; Marc Georges Genton, King Abdullah University of Science and Technology
- 11:15 a.m. A Multivariate Volume Depth for Image Data Analysis— Sara Lopez-Pintado, Columbia University
- 11:35 a.m. High-Dimensional Outliers and Depth: The Outliergram— Juan Romo, Universidad Carlos III de Madrid; Ana Arribas-Gil, Universidad Carlos III de Madrid
- 11:55 a.m. Robust Bivariate Error Detection in Skewed Data with Application to Historical Radiosonde Winds-✦Amanda Hering, Colorado School of Mines; Ying Sun, King Abdullah University of Science and Technology; Joshua Browning, Colorado School of Mines

12:15 p.m.	Floor	Discussion
12.13 p.m.	1 1001	D13Cu331011

JSM 2015 Seattle GENERAL PROGRAM SCHEDULE

● Themed Session 🔳 Applied Session 🔶 Presenter 🛛 CC-Washington State Convention Center S-Sheraton Seattle GH-Grand Hyatt TCC-The Conference Center

675 CC-615 Accounting for Errors in Location and Identification in Individual-Based Ecological Models—Topic-Contributed Section on Statistics and the Environment

Organizer(s): Simon J. Bonner, University of Kentucky Chair(s): Carl J. Schwarz, Simon Fraser University

- 10:35 a.m. Linking Long-Distance Animal Movement Behavior and Landscapes Using Multiscale Functional Models— Mevin Hooten, Colorado State University
- Modeling Animal Movement Using the Argos 10:55 a.m. Satellite Telemetry Location Error Ellipse—**+**Brett McClintock,
- Multivariate-State Hidden Markov Models for Mark-11:15 a.m. Recapture Data— Devin Johnson, NOAA National Marine Mammal Lab; Jeff Laake, NOAA National Marine Mammal Lab; Rod Towell, NOAA National Marine Mammal Lab
- 11:35 a.m. Accounting for Behavioral Response to Capture When Estimating Population Size from Hair Snare Studies with Missing Data-+Ben Augustine, Virginia Tech; Simon J. Bonner, University of Kentucky; Catherine Tredick, The Richard Stockton College of New Jersey
- 11:55 a.m. Disc: Bill Link, U.S. Geological Survey
- Floor Discussion 12:15 p.m.

676

Innovations in the Medicare Current Beneficiary Survey: Improving Data Quality and **Dissemination to Advance Scientific Knowledge** and Inform Health Policy—Topic-Contributed Survey Research Methods Section, Committee on Applied **Statisticians**

Organizer(s): Kimberly Lochner, Centers for Medicare and Medicaid Services

Chair(s): Kimberly Lochner, Centers for Medicare and Medicaid Services

- 10:35 a.m. Improvements in the Medicare Current Beneficiary Survey Sample Design—**♦** Kirk Wolter, NORC at the University of Chicago; Whitney Murphy, NORC at the University of Chicago; Nicholas Davis Davis, NORC at the University of Chicago; Cheryl Sharpless, CMS; Debra Reed-Gillette, Centers for Medicare and Medicaid Services
- Using Extant Lists to Improve CAPI Instruments 10:55 a.m. and Expedite Record Linkage— Felicia LeClere, NORC at the University of Chicago; Jennifer Vanicek, NORC at the University of Chicago; Joe

Matise, NORC at the University of Chicago; Sandra Tilmon, NORC at the University of Chicago; John Christopher McCormick, Centers for Medicare and Medicaid Services

- 11:15 a.m. Enhancements to the Collection of Data on Race, Ethnicity, Primary Language, and Other Characteristics to Improve Research on Health Disparities-+Paul Guerino, Centers for Medicare and Medicaid Services
- 11:35 a.m. Development of a MCBS Public Use File: Ensuring Ease of Use and Access for Researchers-+Jessie Parker, Centers for Medicare and Medicaid Services
- Disc: Debra Reed-Gillette, Centers for Medicare 11:55 a.m. and Medicaid Services
- Floor Discussion 12:15 p.m.

677

CC-2B

CC-4C1

Use of Simulations in Drug Development and Decision-Making-Topic-Contributed

Section on Bayesian Statistical Science, International Chinese Statistical Association, International Society for Bayesian Analysis (ISBA)

Organizer(s): Fei Wang, Chiltern International Chair(s): Peter Muller, The University of Texas

10:35 a.m. Use of Modeling and Simulations to Facilitate Potential Switch from Noninferiority to Superiority-◆ Guoliang 'Charlie' Cao, Takeda Pharmaceuticals; Wenwen Zhang, Takeda Pharmaceuticals 10:55 a.m. Bayesian Dose-Finding Designs for Combination of Molecularly Targeted Agents Assuming Partial Stochastic Ordering-Beibei Guo, Louisiana State University; + Yisheng Li, MD Anderson Cancer Center 11:15 a.m. Bayesian Evidence Synthesis and Simulations for Design and Decision-Making-+Forrest Williamson, Eli Lilly and Company Simulation in Enrichment Designs-+Todd Graves, 11:35 a.m. **Berry Consultants** Disc: Amy H. Xia, Amgen 11:55 a.m. Floor Discussion 12:15 p.m.

678

CC-610

Modeling the Human Growth Lifecycle to Guide Development of Targeted Interventions—Topic-Contributed

Biometrics Section

Organizer(s): Jayson D. Wilbur, Metrum Research Group Chair(s): Jonathan L. French, Metrum Research Group

GENERAL PROGRAM SCHEDULE Seattle JSM 2015

● Themed Session 🔳 Applied Session 🔶 Presenter 🛛 CC-Washington State Convention Center S-Sheraton Seattle 🛛 GH-Grand Hyatt TCC-The Conference Center

- 10:35 a.m. Modeling the Human Growth Lifecycle to Guide Development of Targeted Interventions-+Shasha Jumbe, Bill and Melinda Gates Foundation 10:55 a.m. Modeling Growth Patterns for the First Two Years of Age in a Cohort of Bangladesh Children-◆ Jennie Z. Ma, University of Virginia; Yin Zhang, University of Virginia ; Jianhui Zhou, University of Virginia; William A. Petri Jr., University of Virginia
- Modeling Growth in Children Above Two Years-11:15 a.m. ◆ Samer Mouksassi, Pharsight Consulting Services
- Methodological Developments in Growth 11:35 a.m. Modeling-+Stef van Buuren, TNO
- Disc: Jayson D. Wilbur, Metrum Research Group 11:55 a.m.
- Floor Discussion 12:15 p.m.

679

CC-205

Cross-Cultural Survey Design and Implementation—Topic-Contributed

Social Statistics Section, Government Statistics Section, Statistics Without Borders, Survey Research Methods Section

Organizer(s): Beth-Ellen Pennell, University of Michigan

Chair(s): Bruce Webster, U.S. Census Bureau

10:35 a.m.	Improving Cross-National/Cultural Comparability
	Using the Total Survey Error Paradigm— + Tom
	Smith, NORC at the University of Chicago

- New Ideas in Sampling for Surveys in the 10:55 a.m. Developing World-+Stephanie Eckman, Institute for Employment Research; Jill Dever, RTI International; Kristen Himelein, The World Bank
- Innovations in Data Collection in Resource-Poor 11:15 a.m. Settings—**+**Beth-Ellen Pennell, University of Michigan; Sarah Hughes, NORC at the University of Chicago; Kristen Cibelli-Hibben, University of Michigan; Jennifer Kelley, University of Michigan; Yu-chieh Lin, University of Michigan
- Case Studies on Monitoring Interviewer Behavior 11:35 a.m. in Cross-National and International Surveys-◆ Sharan Sharma, University of Michigan; Lars Lyberg, Stockholm University; Zeina Mneimneh, University of Michigan
- Disc: Brad Edwards, Westat 11:55 a.m.
- Floor Discussion 12:15 p.m.

680

CC-611

Benefit-Risk Assessment to Support Decision-Making in Drug Development and **Regulatory Assessment—Topic-Contributed** Biopharmaceutical Section, Committee on Applied Statisticians

Organizer(s): Bo Fu, AbbVie

Chair(s): Ziliang Li, Merck Research Laboratories

10:35 a.m. Two Statistical Approaches to Incorporate Data Uncertainty into Multiple Criteria Decision Analysis (MCDA) for Benefit-Risk Assessment of Medical Products-+Shihua Wen, AbbVie 10:55 a.m. The Influence of Clinically and Statistically Meaningful Differences in Risk Benefit: A Case Study of the First Approved Allergenic Sublingual Immunotherapy (SLIT) Products—**+Tammy** Massie, Developing a Benefit-Risk Process That Becomes 11:15 a.m. Fully Integrated into Developmental Processes and Decision-Making Within a Biopharmaceutical Organization— Mondira Bhattacharya, AbbVie; Rebecca B. Reindel, AbbVie Benefit-Risk Assessment in the Absence of 11:35 a.m. Established Definition of Responders-+Amarjot Kaur, Merck Research Laboratories; Ziliang Li, Merck Research Laboratories Disc: Jerald Schindler, Merck Research 11:55 a.m. Laboratories Floor Discussion 12:15 p.m.

Topic-Contributed Panels 10:30 a.m.—12:20 p.m.

681

Recipe to Becoming a Successful Biostatistician in a Collaborative Environment— **Topic-Contributed**

Section for Statistical Programmers and Analysts, Committee on Applied Statisticians, Section on Statistical Consulting

Organizer(s): Sumithra J. Mandrekar, Mayo Clinic

Chair(s): Cheng Zheng, University of Wisconsin - Milwaukee

- ✦Terry Hyslop, Duke University Panelists:
 - ◆ Sumithra J. Mandrekar, Mayo Clinic
 - ◆Emily Van Meter, University of Kentucky
 - ◆ John Crowley, Cancer Research and Biostatistics

Floor Discussion 12:15 p.m.

682

CC-206 Data Presentation Standards Within the Federal Statistical System—Topic-Contributed Government Statistics Section, International Chinese Statistical Association, Scientific and Public Affairs Advisory Committee

CC-3B

JSM 2015 Seattle GENERAL PROGRAM SCHEDULE

● Themed Session 📱 Applied Session 🔶 Presenter CC-Washington State Convention Center S-Sheraton Seattle GH-Grand Hyatt TCC-The Conference Center

◆Ron S. Jarmin, U.S. Census Bureau

✦Art Hughes, Substance Abuse and Mental Health Services Administration

- ◆Virginia Lesser, Oregon State Univeristy
- 12:15 p.m. Floor Discussion

Contributed Sessions 10:30 a.m.—12:20 p.m.

683 CC-211 Financial Econometrics—Contributed

Business and Economic Statistics Section

Chair(s): Beatriz Etchegaray Garcia, IBM Research

10:35 a.m.	Recent Updates to the USDA NASS Prices Received and Prices Paid Index Series—◆ Christopher Taylor, USDA/NASS; Daryl Brinkman, USDA/NASS; Kuan Chen, USDA/NASS; Mark Gorsak, USDA/ NASS
10:50 a.m.	Information Content of Credit Rating Changes: Evidence from Trading Volume Using a New Nonparametric Test— Andrew Siegel, University of Washington; Jonathan Brogaard, University of Washington; Jennifer L. Koski, University of Washington
11:05 a.m.	Empirical Issues with Level III Limit Order Book Data—✦Raja Velu, Syracuse University; Krzysztof Herman, Syracuse University
11:20 a.m.	Bridging Joint and Grouped Sufficient Dimension Reduction: Application in Forecasting the Equity Risk Premium— Haileab Hilafu, University of Tennessee

- 11:35 a.m. Evaluating Interest Rate Derivatives with Discretely Observed Non-Gaussian Hull-White Models—
 ◆Takayuki Shiohama, Tokyo University of Science
- 11:50 a.m. Determining the Number of Factors in Affine Term Structure Models—◆Tao Zou, Peking University; Song Xi Chen, Peking University/Iowa State University
- 12:05 p.m. Floor Discussion

684 **CC-304** Stochastic Processes in Computation and Inference—Contributed IMS Chair(s): Marek Chudy, University of Vienna 10:35 a.m. On Convergence Diagnostics for Adaptive MCMC-♦ Winfried Barta. Inference for Bellman-Harris Branching Process-10:50 a.m. ◆Xin Cao, George Mason University: Anand Vidyashankar, George Mason University On the Use of Running Trends as Summary Statistics 11:05 a.m. for Time Series Analysis— Mario Trottini, University of Alicante; M. Isabel Vigo, University of Alicante; Santiago Belda PalazÛn, University of Alicante Exploring Online Learning Response Data Using 11:20 a.m. Stochastic Processes with Dependence— Hongwen Guo. 11:35 a.m.

- **11:35 a.m.** Estimation of Change-Point and Post-Change Means by an Adaptive CUSUM Procedure—**♦** Yanhong Wu, California State University at Stanislaus
- 11:50 a.m. Asymptotic Properties of Bootstrap Parameter Estimator for the AR(2) Model—✦Bambang Suprihatin, Sriwijaya University; Suryo Guritno, Gadjah Mada University; Sri Haryatmi, Gadjah Mada University
- 12:05 p.m. Stationary Gaussian Markov Processes That Evolve as Functions of Their Local Derivatives—✦ Philip Ernst, Rice University; Lawrence D. Brown, University of Pennsylvania; Robert Wolpert, Duke University

. _ _

685

CC-307

Bayesian Methodology for Spatial, Temporal, and Functional Data—Contributed

Section on Bayesian Statistical Science, International Society for Bayesian Analysis (ISBA), International Chinese Statistical Association, Section on Statistics and the Environment

Chair(s): Jianghua He, University of Kansas Medical Center

10:35 a.m.	Comparitive Study and Sensitivity Analysis of Skewed Spatial Processes— Jiangyan Wang, Soochow University; Miao Yang, Soochow University; Anandamayee Majumdar, Soochow University
10:50 a.m.	False Discovery Control in Gaussian Models with Misspecified Covariance—
11:05 a.m.	Sequential Analysis and Bayesian Model Emulation

11:05 a.m. Sequential Analysis and Bayesian Model Emulation for Dynamic Latent Threshold Models—**♦** Kaoru

GENERAL PROGRAM SCHEDULE

	Irie, Duke University; Mike West, Duke University	687	
11:20 a.m.	Approximate Bayesian Inference with Pseudo- Likelihood—✦Mike K.P. So, The Hong Kong University of Science and Technology; Ray S.W. Chung, The Hong Kong University of Science and Technology	Large ar Contribu Section on	nd Multisca uted Statistics and erek Sonderegge
11:35 a.m.	Bayesian Functional Data Fitting with a Transformed B-Spline Basis—✦Songqiao Huang, University of South Carolina; David Hitchcock, University of South Carolina	10:35 a.m.	Approximati for Large Sp KAUST; Yin Science and
11:50 a.m.	A Probabilistic Model for Simultaneous Changepoints in Multiple Data Sequences—✦Zhou Fan, Stanford University; Lester Mackey, Stanford University	10:50 a.m.	Multi-Resolu Spatial Proce State Univer
	Floor Discussion CC-308 ian Modeling in the Social Sciences and on—Contributed	11:05 a.m.	for Atmosph Analysis of 1 Ann Dixon 1 University; 1 Fei, Purdue University
for Bayesia	Bayesian Statistical Science, International Society In Analysis (ISBA), Section on Statistical Education anna House, Virginia Tech	11:20 a.m.	High-Dimen with Local D Rice Univer Katherine B
10:35 a.m.	Spatiotemporal Model Fusion: Multiscale Modeling of Civil Unrest—✦Andrew Hoegh, Virginia Tech; Marco A.R. Ferreira, Virginia Tech; Scotland Leman, Virginia Tech	11:35 a.m.	A Semiparan Approach Ba Transformat Universit y
10:50 a.m.	Bayesian Hierarchical Models for Student Outcomes in Cyber-Enabled Science Classrooms—✦Yuanzhi Li, ; Daniel Coster, Utah State University	11:50 a.m.	Rare Binary North Carol North Carol
11:05 a.m.	Inference on Self-Exciting Jumps in Prices and Volatility Using High-Frequency Measures— ✦Worapree Maneesoonthorn, The University of Melbourne	12:05 p.m.	Conditional S Data—✦Pu Emily L. Kat Braverman,
11:20 a.m.	A Hierarchical Bayesian Approach to Modeling Multivariate Nonlinear Longitudinal Data: Visual World Paradigm—✦ Melissa Pugh, The University of Iowa; Jacob Oleson, The University of Iowa	688	Nguyen, Jet University o
11:35 a.m.	Bayesian Object-Orientated Data Model for Sequence Analysis in Social Sciences—✦Maria Tackett, University of Virginia; Dan Spitzner, University of Virginia	■ ● Ep Contribu Section on	Statistics in E
11:50 a.m.	A Bayesian Test of Independence of Two Categorical Variables with Covariates— ◆Dilli Bhatta, Truman State University		Vithout Border hmy Efird, Stan
12:05 p.m.	An Integrated Latent Traits Modeling Approach for Measuring Influence and Susceptibility Among Multilaterally Interacted Individuals with Application	10:35 a.m.	Estimating th Outcome At Survey Data-
	to Fashion Contagion-+Jiali Ding, NCEPU/PKU	10:50 a.m.	Statistical An Retrospective

CC-616

ale Data Modeling-

the Environment er, Northern Arizona University

ing Likelihoods Through Precision Matrix atial Data Sets-+Huang Huang, g Sun, King Abdullah University of Technology

tion Kriging for Anisotropic Gaussian ess—**♦**Siddhartha Nandy, Michigan rsity; Doug Nychka, National Center heric Research

- Multiscale Ecological Data-+Kelly-Hamil, ; Whitney Huang, Purdue Hao Zhang, Purdue University; Songlin University; Basil Iannone, Purdue
- sional Vector Autoregressive Processes Dependence-Michael Schweinberger, sity; + Sergii Babkin, Rice University; Bennett Ensor, Rice University
- netric Multivariate Spatial Modeling ased on Karhunen-Loeve tion—✦Yong Wang, ; Juan Hu, DePaul
- Spatial Regression— Samuel Morris, ina State University; Brian J. Reich, lina State University
- Simulation for Downscaling Large Spatial long Ma, University of Cincinnati; ng, University of Cincinnati; Amy Jet Propulsion Laboratory; Hai Propulsion Laboratory; Noel Cressie, of Wollongong

CC-605

c Methods for Survey Data—

pidemiology, Biometrics Section, rs

ford Alumni

- he Number of Cases of a Health ttributable to Risk Factors Using Complex —✦Lin Tian, CDC
- nalysis of Partner Concurrency Using e Sexual History Survey Data—+Hilary Aralis, UCLA; Pamina Gorbach, UCLA; Ron Brookmeyer, UCLA

JSM 2015 Seattle GENERAL PROGRAM SCHEDULE

- Themed Session Applied Session ◆ Presenter CC-Washington State Convention Center S-Sheraton Seattle GH-Grand Hyatt TCC-The Conference Center
- 11:05 a.m. Logistic Analysis of Epidemiologic Studies with Augmentation Sampling Involving Re-Stratification and Population Expansion—◆ Barry I. Graubard, National Cancer Institute; Yan Li, University of Maryland; Mahboobeh Safaeian, National Cancer Institute; Hilary Robbins, National Cancer Institute
- 11:20 a.m. Consideration of Challenges to Longitudinal Sample Weights in a Community-Based Epidemiological Study—◆ Melissa Danielson, CDC; Susanna Visser, CDC; Joseph Holbrook, CDC; Robert McKeown, University of South Carolina; Marc Elliott, RAND Corporation
- 11:35 a.m. Comparison of Stratification Method and Its Application Using National Population Health Survey Data—◆ Sunita Ghosh, Alberta Health Services Cancer Care; Qiaohao Zhu, Government of Alberta
- 11:50 a.m. Analysis of Longitudinal Data Gathered Using Outcome-Related Sampling Designs—↓John Neuhaus, UC San Francisco; Charles McCulloch, UC San Francisco
- 12:05 p.m. Floor Discussion

689

CC-2A

Privacy, Confidentiality, and Sensitive Data— Contributed

Survey Research Methods Section, Government Statistics Section, Committee on Applied Statisticians

Chair(s): Daniel Yang, Bureau of Labor Statistics

- 10:35 a.m. AL-PUF: A Natural Generalization of K-Anonymization and Micro-Aggregation to Improve Analytic Utility—◆Joshua Borton, NORC at the University of Chicago; Avinash Singh, NORC at the University of Chicago
- 10:50 a.m. A Forced Odds Ratio (To Be Equal to One) Leads to a New Estimator for Randomized Response Sampling—✦Augustus Jayaraj, ; Stephen A. Sedory, Texas A&M University; Sarjinder Singh, Texas A&M University; Olusean Odumade, Deloitte & Touche LLP
- 11:05 a.m. On Estimating at Least Seven Measures Using Randomized Response Sampling: Cramer-Rao Lower Bounds of Variances—◆ Cheonsig Lee, ; Sarjinder Singh, Texas A&M University; Stephen A. Sedory, Texas A&M University; Cheon-Sig Lee, Coastal Bend College
- 11:20 a.m. On Security Properties of Random Matrix Masking—
 ◆ Samuel Wu, University of Florida; Kshitij Khare, University of Florida; Long Zhang, University of Florida; Shigang Chen, University of Florida
- 11:35 a.m. The Christofides' Randomized Response Technique for Multiple Sensitive Attributes—◆Shu-Hui Hsieh, ; Shen-Ming Lee, Feng Chia University; Su-Hao Tu, Academia Sinica

- 11:50 a.m. A Two-Stage Sampling Model for the Estimation of Population Proportion and Cheating with Randomized Response and Direct Questioning—
 ◆ Evrim Oral, LSUHSC School of Public Health; Husam I. Ardah, LSUHSC School of Public Health; Edward J. Trapido, LSUHSC School of Public Health
- 12:05 p.m. Encouraging Participation in a Lengthy Survey That Collects Sensitive Personal Data: Do Large Monetary Incentives Make a Difference?—◆ Catherine Haggerty, The University of Chicago; Shannon Nelson, NORC at the University of Chicago; Becki Curtis, NORC at the University of Chicago; Becki Curtis, NORC at the University of Chicago; Anna Joyce, NORC at the University of Chicago; Joanne Hsu, Federal Reserve Board; Maximilian Schmeiser, Federal Reserve Board

CC-210

690 CC-21 Analyzing the American Community Survey— Contributed

Survey Research Methods Section, Government Statistics Section

Chair(s): Krista Heim, U.S. Census Bureau

- 10:35 a.m. Using Local Knowledge During Data Collection: Does It Make a Difference Who Applies It and When?—◆Rachael Walsh, U.S. Census Bureau; James Christy, U.S. Census Bureau; John Marshall, U.S. Census Bureau
- 10:50 a.m. The Reliability of American Community Survey Five-Year Estimates of Race Groups and American Indian and Alaska Native Populations—✦ Michael Beaghen, ; Karen King, U.S. Census Bureau; Michael Starsinic, U.S. Census Bureau; Adriana Hernandez Viver, U.S. Census Bureau
- 11:05 a.m. Response Model–Based Stratification Using Auxiliary Frame Data for the Tailored Assignment of the Internet and Mail Self-Response Modes—✦John Chesnut, U.S. Census Bureau
- 11:20 a.m. Investigating Methods to Support Subannual Estimates in the American Community Survey—
 ♦ Keith Albright, U.S. Census Bureau; Mark E. Asiala, U.S. Census Bureau
- 11:35 a.m. Preliminary Investigation of Variance Issues Related to Generalized Regression Estimation Used for American Community Survey Five-Year Estimates—
 ◆ Richard Griffin, U.S. Census Bureau
- 11:50 a.m. Multilevel Regression and Post-Stratification for Small-Area Estimation of Population Health Outcomes Using BRFSS: An Evaluation of Cross-Level Inference—◆Xingyou Zhang, CDC; James B. Holt, CDC; Hua Lu, CDC; Paul I. Eke, CDC; Kurt J. Greenlund, CDC; Janet B. Croft, CDC

12:05 p.m. Floor Discussion

GENERAL PROGRAM SCHEDULE Seattle JSM 2015

● Themed Session ■ Applied Session ◆ Presenter CC-Washington State Convention Center S-Sheraton Seattle GH-Grand Hyatt TCC-The Conference Center

691 Methodo Contribu	CC-203 ology: Evaluation Approaches— ted	10:50 a.m.	Influence Functions of Halfspace Depth-Based Trimmed Mean and Covariance Matrix—✦Jin Wang, Northern Arizona University
	stics Section tt O'Hara, U.S. Census Bureau	11:05 a.m.	Convergence Rate of a Class of Multivariate Density Estimators Based on Adaptive Partitioning— + Linxi Liu, ; Wing Hung Wong, Stanford University
10:35 a.m.	Bias Amplification: The Case of Fixed-Effects— ✦Joel Middleton, UC Berkeley; Marc Scott, New York University; Jennifer Hill, New York	11:20 a.m.	Rank-Based Multiple Testing for Detecting Differentially Expressed Genes—Hossein Mansouri, Texas Tech University; ◆Bo Li, Texas Tech University
10.50	University; Ronli A. Diakow, New York University	11:35 a.m.	Handling the Curse of Dimensionality in Multivariate Kernel Density Estimation— ♦Jordan Crabbe ,
10:50 a.m.	Propensity Score Analysis with Missing Data: The Comparison of Multiple Imputation Approaches—	11:50 a.m.	Higher Dimensional Multichannel Wavelet Deconvolution with Fractional Gaussian Fields— ✦Justin Wishart,
	of South Florida; Yan Wang, University of South Florida; Jessica Montgomery, University of South Florida; Reginald Lee, University of South Florida; Patricia Rodriguez de Gil, University of South Florida; Shetay Ashford, University of South Florida; Rheta Lanehart, University of South Florida; Chunhua Cao, University of South Florida	12:05 p.m.	A Nonparametric Divergence Approach to Detect Item Parameter Drift in Multidimensional Computerized Adaptive Testing— Hyeon-Ah Kang, University of Illinois at Urbana-Champaign; Hua-Hua Chang, University of Illinois
11:05 a.m.	The Estimation of Inter-Rater Reliability as a Missing Data Problem— Peter J. Pashley, Law School Admission Council; Charlotte R. Pashley, Yardstick	693 CC-612 ■ ● Evaluation of In Vitro Diagnostics —Contributed	
11:20 a.m.	Validating a Social Network Model of Tobacco Use— ◆ Patrick Finley, Sandia National Laboratories; Theresa Brown, Sandia National Laboratories; Nancy Brodsky, Sandia National Laboratories;	Section on Medical Devices and Diagnostics Chair(s): Li Zhou, Abbot	
	Gregory Lambert, Sandia National Laboratories; Emily Silver, Sandia National Laboratories;		Statistical Considerations in Clinical Specificity Study for In-Vitro Diagnostic Device— ◆Zhen Jiang, FDA
	Katherine Cauthen, Sandia National Laboratories; Stephen Verzi, Sandia National Laboratories	10:50 a.m.	Use of Gray Zone in IVD Tests— ◆Tie-Hua Ng, FDA/CBER; Paul Hshieh, CBER/FDA
11:35 a.m.	Causal Inference Without Control Units— ♦Konstantin Kashin, Harvard University; Adam Glynn, Emory University	11:05 a.m.	Statistical Issues in Evaluating Prostate-Specific Antigen Test for Aid in Prostate Cancer Detection— ✦ Kyungsook Kim, FDA
11:50 a.m.	Sensitivity Analysis for Grouped Data: A New Approach to Bias-Amplification Bounds— Scott, New York University; Ronli A. Diakow, New York University; Joel Middleton, UC Berkeley; Jennifer Hill, New York University	11:20 a.m.	Is HemoGenix Assay HALO 96 PCAEQ Really CFU-Equivalent Progenitor Cell Assay?—◆Pingfu Fu, Case Western Reserve University; Jane Reese, Case Western Reserve University; Brittney Hooper, Case Western Reserve University
12:05 p.m. 692	Floor Discussion CC-212	11:35 a.m.	Error Grid Analysis (EGA) of Glycated Hemoglobin A1c: A Proposed Method—Jesse Canchola, Roche Molecular Systems, Inc.; ◆ Shivani Aggarwal,
Advances Nonpara Section on	s in High-Dimensional Data metrics: Part 2—Contributed Nonparametric Statistics ggie Wen, Missouri University of Science and	11:50 a.m.	University of Southern California Statistical Evaluation of the Analytic Performance of a Clinical Sequencing Assay—✦ Eric Polley, National Cancer Institute; Lun-Ching Chang, National Cancer Institute
10:35 a.m.	Sequential Rank Agreement Methods for Comparison of Ranked Lists—✦Claus Ekstr ⁻ m, University of Copenhagen; Thomas Gerds, University of Copenhagen		

JSM 2015 Seattle **GENERAL PROGRAM SCHEDULE**

Classifying Usual Interstitial Pneumonia in Patients 12:05 p.m. with Interstitial Lung Disease Using Machine Learning on High-Dimensional Transcriptional Data—◆Su Yeon Kim, ; James Diggans, Veracyte, Inc.; Dan Pankratz, Veracyte, Inc.; Jing Huang, Veracyte, Inc.; Moraima Pagan, Veracyte, Inc.; Nicole Sindy, Veracyte, Inc.; Yoonha Choi, Veracyte, Inc.; Giulia C. Kennedy, Veracyte, Inc.

694

TCC-204

Reliability and Related Methods—Contributed Section on Physical and Engineering Sciences, Quality and **Productivity Section**

Chair(s): Sabyasachi Basu, The Boeing Company

10:35 a.m.	Mean Residual Life Function for Additive and
	Multiplicative Hazard Rate Models-+Ramesh
	Gupta, University of Maine

- Nonhomogeneous Poisson Process Inference When 10:50 a.m. There Are Missing Counts— + Peng Liu, SAS Institute; Rajneesh Rajneesh, SAS Institute
- 11:05 a.m. Properties of Reliability Functions of Discrete Distributions-+Pushpa Gupta, University of Maine
- High-Efficiency and High-Breakdown Methods for 11:20 a.m. Interlaboratory Comparisons—+ Hung-Kung Liu, NIST
- Discordancy Tests for Isotropically Distributed 11:35 a.m. Random Rotations— Bryan Stanfill, CSIRO; Ulrike Genschel, Iowa State University
- Testing in the One-Way Layout with Limited Available 11:50 a.m. Data— Yvonne Zubovic, Indiana University Purdue University Fort Wayne; Chand Chauhan, Indiana University Purdue University Fort Wayne
- Higher-Order Accurate Procedures to Compare Two 12:05 p.m. Normal Populations: Objective Bayes Approach-✦Andrew Rukhin,

695 **CC-613** Model Selection Methods for High-Dimensional Data I—Contributed **Biometrics Section**

Chair(s): Karlene Meyer, University of South Alabama

10:35 a.m.	Estimating False Inclusion Rates in Penalized
	Regression Models—✦Patrick Breheny, The
	University of Iowa

- An Integrated Approach to Exploit SNP Correlations 10:50 a.m. for Ultra-High-Dimensional Genome-Wide Data-♦ Michelle Carlsen, Utah State University; Guifang Fu, Utah State University
- 11:05 a.m. Logic Regression with Correlated Data—+Wensong

Wu, Florida International University; Tan Li, Florida International University

11:20 a.m. Reciprocal Regularization for High-Dimensional Regression—♦ Qifan Song, Purdue University; Faming Liang, University of Florida

Model Selection in Genome-Wide Association 11:35 a.m. Studies—◆Kevin Keys, UCLA; Gary Chen, University of Southern California; Kenneth Lange, UCLA

- 11:50 a.m. Penalized Exponential Tilt Model for Analysis of High-Dimensional DNA Methylation Data-◆ Hokeun Sun, Pusan National University; Yong Chen, The University of Texas School of Public Health; Shuang Wang, Columbia University Mailman School of Public Health
- Annotation Regression of Genome-Wide Association 12:05 p.m. Studies (ARoG) with an Application to Psychiatric Genomics Consortium Data—◆Sunyoung Shin, University of Wisconsin; Sunduz Keles, University of Wisconsin

696

CC-401

Sparse Classification and Estimation-Contributed

Section on Statistical Computing, Section on Statistical Learning and Data Mining

Chair(s): Stephen Kaluzny, TIBCO Software Inc.

10:35 a.m.	Sparse Distance Weighted Discrimination— ✦Boxiang Wang, University of Minnesota; Hui Zou, University of Minnesota
10:50 a.m.	Solving Fused Group Lasso Problems via Block- Splitting Algorithms— Tso-Jung Yen, Institute of Statistical Science, Academia Sinica
11:05 a.m.	A Novel Two-Stage Approach to Identify Prognostic Biomarkers for Cancer Genetic Data with Survival Endpoints— † Zheng Li, Penn State; Ming Wang, Penn State
11:20 a.m.	A GLARE Algorithm for Selecting Gaussian Graphical Models— ♦ George Terrell, Virginia Tech
11:35 a.m.	Tweedie's Compound Poisson Model with Grouped Elastic Net— Wei Qian, Rochester Institute of Technology; Yi Yang, University of Minnesota; Hui Zou, University of Minnesota
11:50 a.m.	Regularization Paths for Huber Loss Regression and Quantile Regression via Semismooth Newton Coordinate Descent— Congrui Yi, The University of Iowa; Jian Huang, The University of Iowa
12:05 p.m.	A Generalized Linear Mixed Model with Normal Mixture Random Effects— ◆Lanfeng Pan, Iowa State University; Yehua Li, Iowa State University; Kevin He, University of Michigan; Yi Li, University of Michigan

GENERAL PROGRAM SCHEDULE Seattle JSM 2015

CC-617

697 New Methods for Survival Analysis-Contributed

Biometrics Section Chair(s): Jarcy Zee, Arbor Research Collaborative for Health

- Construct a Simultaneous Confidence Interval 10:35 a.m. for Linear Time-Varying Coefficients in Cox Proportional Hazard Model-+Shizue Izumi, Oita University; Tetsuji Tonda, Prefectural University of Hiroshima; Kenichi Satoh, Hiroshima University
- Metric Learning for Right-Censored Outcomes-10:50 a.m. ◆ Daniel Conn, UCLA; Zhenqiu Liu, Cedars Sinai Medical Center; Christina M. Ramirez, UCLA Fielding School of Public Health; Gang Li, UCLA Fielding School of Public Health
- Stacked Survival Models for Censored Quantile 11:05 a.m. Regression—♦Kyle Rudser, University of Minnesota; Andrew Wey, University of Hawaii; John Connett, University of Minnesota
- Proportional Hazards Model with a Change Point for 11:20 a.m. Clustered Event Data—**\ Yu Deng**, The University of North Carolina at Chapel Hill; Donglin Zeng, The University of North Carolina; Jianwen Cai, The University of North Carolina at Chapel Hill
- 11:35 a.m. Marginal Screening for High-Dimensional Predictors Under Right Censoring— Tzu-Jung Huang, Columbia University; Ian McKeague, Columbia University; Min Qian, Columbia University
- The Historical Cox Model— Jonathan Gellar, 11:50 a.m. Mathematica Policy Research; Fabian Scheipl, Ludwig Maximilians University Munich; Mei-Cheng Wang, The Johns Hopkins University; Dale Needham, Johns Hopkins Bloomberg School of Public Health; Ciprian Crainiceanu, The Johns Hopkins University
- Finite Sample Pointwise Confidence Intervals for a 12:05 p.m. Survival Distribution with Right-Censored Data-♦ Michael Fay, National Institute of Allergy and Infectious Diseases; Erica Brittain, National Institute of Allergy and Infectious Diseases

98

CC-4C4

Methods for Dimension Reduction— Contributed

Section on Statistical Learning and Data Mining, SSC Chair(s): Carla Inclan, Charles River Associates

10:35 a.m. Influence Function in Dimension Reduction-◆ Jiaxi Liang, ; Shoja'eddin Chenouri, University of Waterloo; Christopher Small, University of Waterloo

CC-614	10:50 a.m.	Generalized Principal Component Analysis— ✦Andrew Landgraf, The Ohio State University; Yoonkyung Lee, The Ohio State University
th	11:05 a.m.	Task-Driven Dimension Reduction in the Presence of Nuisance Variables—✦David Shaw, ; Aswin Sankanarayanan, Carnegie Mellon University; Rama Chellappa, University of Maryland
rval ^{xx} niversity of niversity	11:20 a.m.	Selecting the Number of Principal Components: Estimation of the True Rank of a Noisy Matrix— ✦Yunjin Choi, Stanford University; Rob Tibshirani, Stanford University; Jonathan Taylor, Stanford University
mes— ars Sinai CLA i, UCLA	11:35 a.m.	Independent Component Analysis in the Presence of Correlated Gaussian Noise— A Rajesh Nandy, University of North Texas Health Science Center
ntile f	11:50 a.m.	Matrix-Variate Regressions and Envelope Models— ✦ Shanshan Ding, University of Delaware; Dennis Cook, University of Minnesota
lawaii:	12:05 p.m.	Floor Discussion

699

Missing Data I—Contributed

Biopharmaceutical Section

Chair(s): Xiaoyu Dong,

- 10:35 a.m. Data Rescaling for Evaluation Anti-Tumor Effect of Drug Combination from In Vitro Experiments-◆Qin Liu, The Wistar Institute; Xiangfan Yin, The Wistar Institute; Dario Altieri, The Wistar Institute
- 10:50 a.m. Accurate Inference from Chemical Measurement Data Under the Rocke-Lorenzato Model-+Jian Zhao, The EMMES Corporation
- 11:05 a.m. Simultaneous Assessment of Biosimilarity Between Two Biological Products-+Hsiao-Hui Tsou, National Health Research Institutes; Chin-Fu Hsiao, National Health Research Institutes; Jung-Tzu Liu, National Health Research Institutes; Chi-Tian Chen, National Health Research Institutes; Yi-Hsuan Lai, Delta Electronics, Inc.; Wan-Jung Chang, National Health Research Institutes; Chyng-Shyan Tzeng, National Tsing Hua University
- 11:20 a.m. Continuous Tumor Size Change as an Endpoint for Phase II Cancer Clinical Trials-+Masha Kocherginsky, The University of Chicago; Theodore Karrison, The University of Chicago
- Re-Think 'Stop for Success' in the Interim Analysis 11:35 a.m. of a Regional Clinical Trial— Bingming Yi, GSK Shanghai; Linda Luo, GSK Shanghai; Jack Peng, **GSK Shanghai**

JSM 2015 Seattle GENERAL PROGRAM SCHEDULE

● Themed Session ■ Applied Session ◆ Presenter CC-Washington State Convention Center S-Sheraton Seattle GH-Grand Hyatt TCC-The Conference Center

11:50 a.m. 12:05 p.m.	Choice of Estimand and Analysis Methods in Diabetes Trials with Rescue Medication—✦Mouna Akacha, Novartis; Bjoern Holzhauer, Novartis Pharma AG; Georgina Bermann, Novartis Pharma AG Simulations and Asymptotic Theory Illustrate Improvement on a Response-Adaptive Biased Coin Design—✦Aleksandra Stein,	11:05 a.m. 11:20 a.m.	Adaptive Monitoring of HIV Prevention Trials in the Presence of Extreme Treatment Effect— ♦ William Koh, ; Scott Emerson, University of Washington Improved Efficiency in Relative Risk Estimation and Hypothesis Testing with Small Samples— ♦ Rengyi Xu, University of Pennsylvania; Pamela Shaw, University of Pennsylvania; Devan Mehrotra, Merck
700 CC-619 Topics in Clinical Trials 3—Contributed Biopharmaceutical Section Chair(s): Grace Hyun Kim, UCLA 10:35 a.m. Adjust for Subsequent Therapies in Overall Survival		11:35 a.m. 11:50 a.m.	Software for Meta-Analysis in Clinical Studies—
10:50 a.m.	Analyses—✦Lixia Pei, Johnson & Johnson, Janssen R&D Grace Liu, Johnson & Johnson, Janssen R&D Youn Park, Janssen Bioequivalence Study Design with Unknown Variance on PK Parameters—✦Jialin Xu, Merck	12:05 p.m.	Using Co-Data in Clinical Trials with Time-to-Event Endpoint—◆Satrajit Roychoudhury, Novartis Pharmaceuticals; Beat Neuenschwander, Novartis Pharma AG

THE ASA COMMUNITY'S NEW ALL-MEMBER FORUM

Collaborate with other ASA members

Exchange resources and best practices

Discuss critical statistical issues and receive input from members

Network with statistical experts

ASA^{*}Connect

Start connecting today at community.amstat.org!

GENERAL PROGRAM SCHEDULE

Seattle JSM 2015

● Themed Session ■ Applied Session ◆ Presenter CC-Washington State Convention Center S-Sheraton Seattle GH-Grand Hyatt TCC-The Conference Center

CC-618

701 C Dose Finding, Dose Response in Clinical Trials—Contributed

Biopharmaceutical Section Chair(s): Bojena Bitman, Amgen

- 10:35 a.m. Dose-Response Modeling Methods to Identify the Minimum Effective Dose (MED)—◆ Danielle Sullivan, ; Yihan Li, AbbVie; Wangang Xie, AbbVie; Su Chen, AbbVie; Yuanyuan Tang, AbbVie; Ying Zhang, AbbVie; Yijie Zhou, AbbVie
- 10:50 a.m. A Bayesian Repeated Measures Design with Temporal Trend for Delayed Toxicity Outcomes—◆ Rui Qin, Mayo Clinic; Jun Yin, Mayo Clinic; Sumithra J. Mandrekar, Mayo Clinic; Daniel Sargent, Mayo Clinic
- 11:05 a.m. Centered Isotonic Regression: Point and Interval Estimation for Dose-Response Studies—✦Assaf Oron, Seattle Children's Research Institute; Nancy Flournoy, University of Missouri - Columbia
- 11:20 a.m. A Response-Adaptive Covariate-Balanced Randomization for Multi-Arm Clinical Trials—
 ◆ Cassandra Ballou, OHSU; Yiyi Chen, Oregon Health & Science University
- 11:35 a.m. Bayesian Dose-Finding Designs for Drug Combination Using the Times to Response-Toxicity Trade-Offs Assuming Partial Ordering—◆Xiao Su, The University of Texas Health Science Center; Yisheng Li, MD Anderson Cancer Center
- 11:50 a.m. A New Bayesian Dose-Finding Design for Drug Combination Trials—✦Jin Xu, East China Normal University; Rongji Mu, East China Normal University
- 12:05 p.m. Selection of Multiplicity Adjustment Strategy in Confirmatory Trials with a Targeted Subgroup—
 ◆ Cheng Zheng, Novartis Pharmaceuticals; Zhichao Sun, University of Michigan; Kalyanee Appanna, Novartis Pharmaceuticals; Kaushal Mishra, Novartis Pharmaceuticals; Yong Zhang, Novartis Pharmaceuticals; Feng Tai, Novartis Pharmaceuticals

702

CC-620

General Methodology and Applications in Biostatistics—Contributed

Biometrics Section, ENAR, Section on Statistics and the Environment

Chair(s): Jiaqi Li, University of Pennsylvania

- 10:35 a.m. Choosing a Working Correlation Structure for GEE: Making Use of Selection Penalties—◆ Philip Westgate, University of Kentucky; Woodrow Burchett, University of Kentucky
- **10:50 a.m.** Versatile Tests for Comparing Survival Curves Based on Weighted Logrank Statistics—**♦** Theodore

Karrison, The University of Chicago

- 11:05 a.m. A Probability Model for Comparing Estimates of Influenza Vaccine Effectiveness from Case-Control Studies—✦ Michael Haber, Emory University; Qian An, Emory University; Meng Shi, Emory University
- 11:20 a.m. A Comparison Study on Distributional Assumption Tests for Poisson Regression Model—◆ Deniz Ozonur, Gazi University; Hatice Tul Kubra Akdur, Gazi University; Hulya Bayrak, Gazi University
- 11:35 a.m. Disease Risk Estimation by Combining Case-Control Data with Aggregated Information on the Population at Risk—◆Xiaohui Chang, Oregon State University; Rasmus Waagepetersen, Aalborg University; Xiaomei Ma, Yale University; Theodore Holford, Yale University; Rong Wang, Yale University; Yongtao Guan, University of Miami
- 11:50 a.m. Interpretable Treatment Regimes—◆Yichi Zhang, North Carolina State University; Eric Laber, North Carolina State University; Anastasios Tsiatis, North Carolina State University ; Marie Davidian, North Carolina State University
- 12:05 p.m. Explicit Integrated Population Modeling: Escaping the Conventional Assumption of Independence—
 ◆ Audrey Beliveau, Simon Fraser University; Roger Pradel, Centre d'Ècologie fonctionnelle et Èvolutive; Michael Schaub, Swiss Ornithological Institute; Richard Lockhart, Simon Fraser University; Carl J. Schwarz, Simon Fraser University

JSM 2015 Seattle LIST OF PARTICIPANTS & CE INSTRUCTORS

Name	Session	Name	Session	Name	Session	Name	Session
Abaalkhail, Bahaa	445	Alexeeff, Stacey	116	Arab, Ali	471	Baccini, Michela	116
Abdurasul, Emad	498	Alfaro-CÛrdoba,	91	Arai, Natsuki	23	Bach, Ruben	77
Abe, Takayuki	193	Marcela		Aralis, Hilary	688	Bachoc, Francois	600
Ables, Erin	494	Alho, Juha	151	Aramin, Ramin	324	Badian-Pessot,	487, 562
Aboukhamseen, Suja	602	Ali, Talha	488, 563	Arani, Ramin	658	Pamela	
Abowd, John	640	Aliaga, Pablo	296	Aras, Girish	160, 416	Bae, Harold	313
Abrahamowicz,	67	Alissa, Stevens	174, 270, 645	Arbeev, Konstantin	648	Bae, Taehan	373
Michal		Aljehani, Mayada Ali	554	Arbeeva, Liubov	648	Baek, Changryong	132
Abrahamsen, Tavis	133	Allen, Andrew	291	Archer, Kellie J.	253	Baek, Jonggyu	76
Abreu, Denise	251	Allen, David	372	Ard, M. Colin	3, 577	Baer, Ryan	128, 202
Acar, Elif	236	Allen, Elena	512	Ardah, Husam I.	689	Bagchi, Pramita	71
Acharyya,	353, 449	Allen, Genevera I.	53, 178	Aregay, Mehreteab	116	Baggerly, Keith	20
Suddhasatta		Allman, Elizbeth	594	Ariniello, Lauren	611	Baggett, Aaron	184
Achintya, Dey	30	Allpress, Justine	251	Arnold, Richard	81	Bagyan, Armine	73
Adams, Benjamin	186	Almirall, Daniel	319, 632	Aronow, Peter M.	109, 525	Bahnson, Henry	364
Adams, Marv	501	Almquist, Zack	79, 542	Arora, Vipin	164	Bai, Haiyan	632
Adams, Ryan P.	8	Alter, Orly	348	Arribas-Gil, Ana	674	Bai, Jiawei	174, 270
Adamu, Birtukan	437	Alterman, Toni	554	Arrieta, Imanol	643	Bai, Lu	183
Addo, Emmanuel	238	Altieri, Dario	699	Arshad, Hasan	198	Bailer, John	12
Adeleke, Ismail	553	Altman, Rachel	544	Asafu-Adjei,	7	Bailey, April	436
Adedeji		Alvarez, Ignacio	263	Josephine		Bailey,	91
Adeshiyan, Samson	245, 606	Alverson,	444	Asakura, Koko	191, 526	Barbara Ann	
Adhikari, Deepak	554	Clinton J.		Asarta, Carlos J.	40	Bailey, Brittney	308, 377
Adhikari, Samrachana	441	Alvo, Mayer	262, CE_24C	Ash, Arlene	14	Bailey, Mark	264
Adnan, Mian	30, 142, 643,	Alzaatreh, Ayman	312	Ash, Stephen	137, 251, 422	Bailey, Steven	665
	654	Alzahrani, Sami	445	Ashby, Valerie	308, 377	Bailey, Vanessa L.	61
Adragni, Kofi Placid	41	Amemiya, Yasuo	643	Ashford, Shetay	691	Baillie, Mark	353, 449
Adrian, Daniel	415	Amer, Safaa	251, 445, 541	Ashmead, Robert	122	Bajuk, Louis	84
Afendras, Georgios	614	Ameyaw,	37	Asiala, Mark E.	690	Baker, Michael	436
Agarwal, Alekh	111,622	Edmund Essah		Asif, Salman	504	Bakshy, Eytan	480
Aggarwal, Shivani	693	Amezziane,	87, 262, 318	Asthana, Saurabh	348	Balabdaoui, Fadoua	28
Agniel, Denis	574	Mohamed		Aston, John	169, 286,	Balachandran,	603
Ahlstrom, Benjamin	384	Amin, Raid	301		328, 329,	Sivaraman	
Ahmad, Faiz	354, 450	Amiri, Saeid	614		355, 512	Balachova, Taniana	42
Ahmed, Mariam	372	An, Baiguo	249, 375	Atchade, Yves	244	Baladandayuthapani,	20, 313,
Ahmed, S. Ejaz	87	An, Ming-Wen	363	Atem, Folefac	7	Veera	354, 450, 607
Ahn, Chul H.	132, 611	An, Qian	174, 270, 644	Atherton, Juli	330	Balakrishnan,	266, 612
Ahn, Mihye	415	An, Qian	702	Atkinson,	444	Narayanaswamy	
Airoldi, Edo	54, 72, 309,	An, Xinming	CE_31T	Michael J.		Balasubramanian,	90
	378, 490, 670	An, Xuebei	543	Atlas, Mourad	611	Krishnakumar	
Ajani, Umed	30	Anderson, Billie	486	Attia, Evelyn	418	Balasubramanian,	604
Ajavon, Ayi	268	Anderson, C. Lindsay	297	Attygalle, Suneth	360	Sriram	
Akacha, Mouna	290, 353,	Anderson, Craig	75	Atwood, Amy K.	39	Balasurya, Rasika	141
	449, 699	Anderson, G. Brooke	487, 562	Au, Kin Fai	19, 555	Kelum	
Akarawak, Eno	553	Anderson, Keaven	44, 636	Aucoin, Daniel	487, 562	Balch, Alfred	617
Akdur, Hatice Tul	653, 702	Anderson, Kirk	143, 460	Aue, Alexander	161, 286	Balderama, Earvin	646
Kubra		Anderson, Michael	652	Auerbach, Jonathan	593	Ball, Patrick	472
Akinyemi, Mary	173	Anderson, Steven	364	Augustine, Ben	675	Ball, Robyn L.	607
Akpinar-Elci, Muge	177	Anderson, Stewart	183, 262	Augustine, Cynthia	541	Ballman, Karla	420
Akushevich, Igor	648	Anderson, Willie	30	Bland		Ballou, Cassandra	701
Al Nassir, Fawzi	34	Anderson-Cook,	104, 568	Augustson, Erik	129, 203	Bally, MichËle	539
Alabiso, Audry	316	Christine		Austin,	375	Balter, Sharon	637
Alaoui Ismaili, Moulay	437	Andrews, Beth	334	Benjamin P.		Bandyopadhyay,	187, 396, 644
Hicham		Andridge, Rebecca	174, 270, 300	Austin, Peter	227	Dipankar	
Alarcon, Walter	554	Ane, Cecile	354, 450	Avery, Christy	194	Bandyopadhyay,	17
Alawadhi, Shafiqah	444	Anezinos, Hanine	437	Avery, Matthew	370	Soutir	
Albalawi, Abdullah	142	Anglin, Greg	324	Aviran, Sharon	320	Banerjee, Anindita	85, 372, 652
Alberg, Sharon	537	Angrist, Joshua	583	Awe, Olawale	323	Banerjee, Anjishnu	72, 365
Albert, Jeffrey M.	319	Anitescu, Mihai	89	Awosoga,	418	Banerjee, Arunava	133
Albert, Paul S.	367, 394, 475	Antonelli, Joseph	314	Oluwagbohunmi		Banerjee,	247
Albert-Green, Alisha	48	Antonijevic, Zoran	232	Ayele, Dejene	308	Buddhananda	
Albright, Keith	690	Antonio, Anna Liza M.		Azen, Stan P.	136	Banerjee, Moulinath	82, 393, 551
Aldea, Mihai	418	Antoun, Christopher	63	Aziz, Tariq	444	Banerjee, Sayantan	235
Aleong, Chandra	256	Aoki, Yoshimitsu	373	Azose, Jonathan	151, 492	Banerjee,	554
Aleong, David	599	Appanna, Kalyanee	45, 701	Ba, Shan	501	Shailendra N.	
Aleong, J.	256	Apprey, Victor	37, 187, 653	Babkin, Sergii	646, 687	Banerjee, Sudipto	6, 354, 396,
, acong, s.	250			, - 5			450, 521

450, 521

LIST OF PARTICIPANTS & CE INSTRUCTORS Seattle JSM 2015

Name	Session	Name	Session	Name	Session	Name	Session
Banerjee, Swarnali	146	Bausell, Casey	263	Berzofsky, Marcus	77, 137, 426,	Blades, Natalie	193, 660
Banks, David	154, 301, 621	Bayles, Mary	487, 562		445, 605, 649	Blaha, Ondrej	353, 449
Banner, Katharine	263	Bayrak, Hulya	653, 702	Best, Alvin	39	Blair, Aaron	354, 450
Bansal, Aasthaa	596	Beaghen, Michael	690	Best, Andrea	160	Blair, Somer	263
Banterle, Marco	8	Bean, Andrew	263	Betancourt, Michael	8, 511	Blando, James	177
Bao, Jingyu	182	Beasley, T.	194	Betchel, Laura	409	Blanton, Caroline	426
Bao, Junshu	135	Beaudry, Isabelle	361	Betensky, Rebecca	7	Blei, David	54, 157
Bao, Shan	172	Beaulieu, Martin	488, 563	Beyeler, Walt	315	Bleich, Justin	229
Bao, Warren	353, 449	Becker, Gabriel	84	Beyene, Joseph	87	Blejec, Andrej	545
Bao, Weichao	506, 549	Becker, Matt	29	Beyl, Robbie A.	193, 497, 544	Blizzard, Leigh	73
Bar, Haim	309, 378	Becker, Michael	527	Bezandry, Paul	37, 187	Bloniarz, Adam	581
Barahona, Igor	537	Beckett, Megan	358	Bhadra, Anindya	244	Bloomfield, Peter	173
Baran, Andrea	527	Beckfield, Jason	38	Bhaduri, Moinak	602	Bloss, Cinnamon	611
Baraniuk, Richard	504	Beckman, Matt	529	Bhamidi, Shankar	309, 378, 578	Blumenstock, Joshua	492
Baranowski, Rafal	650	Becknell, Amy	552	Bhat, Chandra R.	621	Blumenthal, Marjory	115
Barbar∙, Daniel	304	Bedford, Trevor	248	Bhat, K. Sham	501	Boatman, Dana	123
Barber, Jarrett	69	Bee, Adam	57, 245	Bhatta, Dilli	686	Boatman, Jeffrey	174, 270
Barber, Rina Foygel	600	Beesley, Lauren	194	Bhattacharjee, Arnab	310	Bobashev, Georgiy	656
Barberan, Albert	552	Begum, Munni	193, 326	Bhattacharya,	305, 410	Boca, Simina M.	59
Barboza, Wendy	251	Behseta, Sam	668	Anirban		Bodea, Corneliu	5
Barch, Deanna	128, 202	Beiser, Julia	175, 271	Bhattacharya,	680	Bodwin, Kelly Nicole	309, 378
Barfield, Richard	359	Bejon, Philip	647	Mondira		Boehm Vock, Laura	184
Barker, Chris	642	Bekelman, Justin	174, 270, 493	Bhattacharya, Rianka	175, 271	Boerwinkle, Eric	168
Barker, Clay	CE_37T	Belcher, Lisa	128, 202	Bhattacharya, Shrijita	547	Bogdan, Malgorzata	600
Barker, Kerry	505, 659	Belda PalazÛn,	684	Bhattacharya,	491	Bohidar, Norm	368
Barker, Richard	332	Santiago	20	Sourabh	470	Bohidar, Norman	45
Barlas, Frances M.	494	Belden, Lisa	29	Bhattacharyya,	479	Bohl, Alex	308
Barnett, lan	542	Belin, Thomas R.	665	Jaydeep	(70	Bohnert, Alexander	301
Baron, Murray	356	Beliveau, Audrey	702	Bhattacharyya,	670	Bohora, Som	42
Barr, Cory	84	Bell, Melanie L.	428, 506	Sharmodeep	205	Bolin, David	89
Barracks, Sharifa	120	Bell, Scott	436	Bhaumik, Prithwish	305	Bolognese, James	479
Barrick, Kelle	77	Bell, William R.	114	Bhuyan, Prakash	160	Bolotskikh, Alexandra	600
Barrientos,	619	Bellavance, FranÁois	369	Bi, Ran Bi, Xuan	543	Bolthausen, Erwin	273
AndrÈs F.	76	Belloni, Alexandre Bellow, Michael	331,666	Bia, Michela	187 252	Bond, Marjorie E.	40
Barrientos-Gutierrez,	76	,	426	Bickel, Peter J.	252	Bondarenko, Irina	493
Tonatiuh Barrigan Kulo	407 560	Beltramo, Alvin Beltr·n, Francisco	372	Bieganski,	128, 202	Bondell, Howard	98, 214, 244,
Barriger, Kyle Barron, Martin	487, 562 369	Bendjilali, Boualem	602 418	Christopher	120, 202		263, 309, 378, 458,
		Bendjilali, Boualem Bendjilali, Nasrine		Biemer, Paul	605		
Barta, Winfried	684 422	Benidt, Samuel	418 320	Bien, Jacob	50, 310	Bondy, Melissa	601, 655 187
Barth, Joseph Bartlett, Andrew	179			Bigelow, Carol	127		87
Bartley, Adam	249	Benjamini, Yoav Benkeser, David	609 118	Biggeri, Annibale	116	Bonner, Ashley Bonner, Simon J.	675
Bartolone, Jake	444	Bennett, Richard	443	Bijak, Jakub	151	Bonnery, Daniel	649
Bashkansky, Emil	612	Bennette, Caroline	308, 377	Bijak, Katarzyna	141	Bonzo, Daniel	260
Baskin, Robert	593	Bentley, Michael	494	Bilder, Christopher	CE_09C	Boomer, K.B.	667
Basse, Guillaume	463	Bera, Prantik	362	Bilgen, Ipek	34	Boone, Edward	32, 150, 302,
Basu, Anirban	308, 377	Beran, Jan	49, 355, 591	Bilgic, Yusuf	180	boone, Eavara	332, 553
Basu, Cynthia	16, 372	Beresovsky, Vladislav	488, 563	Bilisoly, Roger	533	Boos, Dennis	441, 519
Basu, Pallavi	369	Berg, Emily	78, 167, 284	Billard, Lynne	193, 419	Borchers, David	306, 332
Basu, Sabyasachi	205, 694	Bergen, Silas	654	Billig, Erica	554	Borg Debono,	556
Basu, Sanjib	205,051	Berger, James	155, 349, 669	Billor, Nedret	309, 378	Victoria	550
Basu, Sanjib	29	Bergman, Bo	185	Bingham, Derek	487, 501, 562	Borkowf, Craig	177
Basu, Sumanta	221, 326	Berhane, Kiros	647	Bingham, Frederick	264	Bornn, Luke	224, 263,
Basu, Sumanta	551	Berk, Richard	465	Bingham, Melissa	427	Donni, Lanc	349, 373, 502
Basulto-Elias,	488, 563	Berkowitz, Jonathan	97	Binney, Richard	360	Borror, Connie	104
Guillermo	100,000	Berliner, Mark L.	263	Birkner, Thomas	531	Borton, Joshua	689
Bate, Andrew	15	Bermann, Georgina	699	Bishop, Brenden	193	Boruvka, Audrey	319
Bates, Nancy	361	BernabÈ, Eduardo	358	Bishop, Lauren	250	Bose, Jonaki	411
Bateson, Thomas	269	Bernstein, Jason	193	Bissantz, Nicolai	220	Boshankov, Georgi N.	173
Bathia, Neil	582	Bero, Daniel	427	Biswas, Bipasa	596	Bossier, Han	604
Battaile, Brian C.	302	Berrett, Candace	538	Biswas, Swati	350	Bott, David M.	628
Batterman, Stuart	91	Berrocal, Veronica J.	91, 116, 222	Bitler, Marianne	57	Bott, Marjorie J.	263
Battey, Heather	66	Berry, Donald	108, 357, 620	Bitman, Bojena	701	Boulet, Cilanne	645
Bauer, Karin M.	496	Berry, Scott M.	45, 231, 464,	Bjornstad, Ottar	75	Boulet, Sheree	428
	790	Derry, Scott M.	404,				720
Baumer, Ben	22, 224		479, 569	Black, Mary Helen	418	Bourget, Gulhan	138

Т

L

JSM 2015 Seattle LIST OF PARTICIPANTS & CE INSTRUCTORS

Name	Session	Name	Session	Name	Session	Name	Session
Bourien, Anne-Cecile	503	Brown, Kenneth	443	Cabrera, Javier	372	Carlson, Barbara	426, 606
Bournazian, Jacob	423, 649	Brown, Kirk Warren	193	Caffo, Brian	123, 418	Carlson, Josh J.	308, 377
Bowen, Claire	423	Brown, Lawrence D.	159, 465, 684	Cage, Robert A.	379, 489	Carlson, Nichole	128, 174,
Bowman, DuBois	360, 512,	Brown, Mary Jean	554	Cagnone, Silvia	652		202, 270, 421
	604, 666	Brown, Matthew	498	Cai, Bo	357	Carlson, Susan	357
Boyce, Richard D.	15	Brown, Randall	628	Cai, Can	45	Carlton, Matthew	143
Boyd, Adam	138	Brown, Siobhan	85, 611	Cai, Chunyan	588	Carmichael, Owen	288
Boye, Mark Ernest	394	Brown, Theresa	691	Cai, Jianwen	174, 270,	Carnegie, Nicole	33, 539
Boyer, Doug	626	Browning, Brian	55, 248, 353,		495, 672, 697	Carniello, Michael	590
Boyle, Claire	320		449, 557	Cai, Jingheng	589	Carone, Marco	118
Boyle, Linda	172, 241	Browning, Caleb	370	Cai, Katherine	37	Carpenter, Bob	511
Bradburn,	515	Browning,	116, 263, 492	Cai, Li	74	Carpenter, Rachel	250
Norman M.		Christopher		Cai, Liqian	310	Carpentier, Alexandra	
Bradley, Jonathan R.	114, 150	Browning, Joshua	674	Cai, Tianxi	31, 61, 111,	Carriquirry, Alicia	147, 263, 403
Brady, Brady	140	Browning, Sharon	55, 248, 353,		367, 574, 581	Carroll, Dianna D.	174, 270, 645
Brady, William	390, 652		449	Cai, Tianyi	367	Carroll, Kecia	554
Brahim, Brahim	537	Brownstein, John S.	397	Cai, Tony	33, 111, 311,	Carroll, Raymond	236, 299,
Bramer, Lisa	61	Bruckner, Mathew	442		336, 651		407, 503
Branson, Zach	321	Bruhn, Mark	251	Cai, Xizhen	43, 326	Carroll, Regina	442
Brant, Rollin	495	Brumback, Babette	597	Cai, Yi	187,647	Carter, Gregory W.	607
Braun, Danielle	173, 477	Brundage, Richard C.	372	Cai, Zhuangyu	597	Carter, Randy	499
Braun, Henry	340	Bryan, Jennifer	294	Cajka, James	251	Carter, Rickey	94, 249
Braun, Michael	228	Bryan, Matthew	174, 270	Calder, Catherine	91, 116, 263,	Carvalho, Carlos M.	4, 155, 589
Braun, Willard	527	Bryant, Avory	304, 397		302, 305,	Carver, Rob	240, 545
Braverman, Amy	24, 342, 687	Bryant, Christopher	375		349, 492	Case, Erin	611
Bravo, Hector	343, 671	Brynjarsdottir, Jenny	24	Calderhead, Ben	91, 463	Casquilho-Resende,	247
Bravo, Marie-Laure	412	Bucci, Mary Susan	426	Caley, Peter	364	Camila	
Bray, Mathieu	308, 377	Buckland, Stephen	521	Calhoun, Vince D.	512	Castro, Luis Mauricio	644
Brearley, Ann	127, 323	Buckley, Christina	296	Callahan, Ben	671	Castro, Marcia	54
Breheny, Patrick	429, 543, 695	Bugbee, Bruce	354, 450	Cameron, Mark	162	Catelan, Dolores	116
Breidt, Jay	284	Buhr, Kevin	164	Camm, Jeffrey	486	Catler, David	493
Bremer, John	522	Buhule, Olive	475	Campbell, Daniel	421	Caudle, Kyle	547
Brenneman, William	217	Buja, Andreas	180, 465	Campbell, David A.	91	Causey, Trey	513
Breslow, Norman	482, 483	Bulaevskaya, Vera	264	Campbell, Greg	121	Cauthen, Katherine	358, 542, 691
Breto, Carles	502	Bulka, Catherine	538	Campbell, Rebecca	645	Cavanaugh, Joseph	310, 419, 609
Bretz, Frank	60, 290, 372,	Bull, Shelley	359	Campbell, Vincent	645	Cecere, William	68
	526, CE_08C	Bunea, Florentina	626	Canary, Jana	73	Cederbaum, Jona	20
Brice, Joanne	174, 270	Bunge, John	671	Cancado, Andre	129, 203	Ceesay, T.	208, 368, 565
Brick, J.	522	Bunnell, H. Timothy	315	Canchola, Jesse	693	Cefalu, Matthew	330
Bricka, Stacey	241	Burch, Mark	315	Candes, Emmanuel	600	Celhay, Pablo	373
Brigantic, Robert	293	Burchett, Woodrow	702	Cannings, Tim	655	Cellamare, Matteo	437
Briggs, Farren	162	Burden, Sandy	24	Cannon, Ann	408	Cerioli, Andrea	638
Brill, Percy	142	Burgarelli, Denise	373	Cantor, Scott B.	554	Cervato, Cinzia Cervone, Daniel	256
Brinkley, Jason	613	Burgess, Gregory	128, 202	Canty, Angelo	495 353, 449	,	349
Brinkman, Daryl	683	Burgette, Lane	341, 632, CE_16C	Cao, Anjun Cao, Chunhua		Cetinkaya-Rundel, Mine	223
Brisebois, FranÁois Brittain, Erica	541	Burke, Lora	262	Cao, Guoliang	691 677	Chabot-Couture,	554
Broatch, Jennifer	56, 697 340	Burkey, Andrew	522	'Charlie'	0//	Guillaume	554
,	555	Burkom, Howard	30		475		608
Brock, Guy N. Broderick, Tamara	54, 157	Bursac, Zoran	128, 175,	Cao, Hongyuan Cao, Jing	473	Chacko, Manoj Chaganty, N. Rao	129, 183, 203
Brodie, Virginia		Duisac, Zolali	202, 271	Cao, Martha	610	Chakladar, Sujatro	129, 183, 203
Brodsky, Nancy	424 542, 691	Burstyn, Igor	603, 647	Cao, Sha	420	Chakrabarti, Arnab	648
	683	Burton, Jeffrey	193, 497, 544	Cao, Xin	684	Chakraborti, Subha	430
Brogaard, Jonathan Broglio, Kristine	231	Burton, William	487, 562	Cao, Yongtao	321	Chakrabortty,	430
	158	Bush, Phillipe		Cao, Yuan	311	Abhishek	21
Broman, Karl W. Brookhart, Alan		Buskirk, Trent	418 35	Cao, Yuanpei	548	Chakraborty, Adrijo	634
	67, 117						
Brookmeyer, Ron	76, 688	Busse, Jason Butar Butar Forry	556 443	Capen, Robert	129, 203, 260 246	Chakraborty, Bibhas	25, 592, CE 20C
Brown, Alexandra	26 122	Butar Butar, Ferry		Cappelleri, Joseph		Chalurahartu Cauar	CE_20C
Brown, Andrew	26, 123	Buttermore, Nicole	494	Caragea, Petrutza	646	Chakraborty, Sayan	433
Brown, Ben	221	Buttrey, Samuel	316	Carden, Stephen	504	Chakraborty, Sounak	29
Brown,	313	Buyse, Marc	144, 635	Cardinal-Stakenas,	590	Chakravarty, Aloka	160
Christopher D.	100 000	Buysse, Daniel	653	Adam Cardat HarvÈ	42	Chalise, Prabhakar	61
Brown, Derick	129, 203	Buzbas, Erkan	72	Cardot, HervÈ	43	Chambers, Raymond	114
Brown, Emery N.	110	By, Kunthel	44	Carlin, Bradley P.	16, 122, 345,	Champagne, Austin	487, 562
Brown, Ethan Brown, Karen	529	Byers, Lauren A. Byrne Daniel	86 266	Carlson Michelle	372, 416, 633 695	Chan, Hock Peng	161 462 549
Brown Karon	430	BVrno Lianiol	166	I arison Wicholio	645		46/5/0

266

Carlsen, Michelle

695

Chan, Ivan S.F.

462, 549

Brown, Karen

430

Byrne, Daniel

LIST OF PARTICIPANTS & CE INSTRUCTORS Seattle JSM 2015

Name	Session	Name	Session	Name	Session	Name	Session
Chan, Kung-Sik	527	Chen, Chi-Tian	699	Chen, Song Xi	538	Chiou, Jeng-Min	286
Chan, Kwun Chuen	10, 483	Chen, Chun-Shu	253, 314	Chen, Su	243, 318	Chiou, Sy Han	641
Gary		Chen, Chyong-Mei	131	Chen, Su	701	Chipman, Hugh	154
Chan, Leighton	246	Chen, Cong	62, 406	Chen, Tian	369, 506	Chipman, Jonathan	173
Chan, Wenyaw	554, 647	Chen, Din	659	Chen, Tianle	325, 632	Chiu, Chia-Yi	152
Chandra, Noirrit Kiran	491	Chen, Dung-Tsa	555, 658	Chen, Wansu	136, 371, 418	Chkrebtii, Oksana	91, 492
Chandra, Saksham	91	Chen, Elva	552	Chen, Wei	420, 540	Chmura, Lukasz	436
Chandrasekhar,	84	Chen, Fang	325, 464,	Chen, Wei-Chen	15, 372, 638	Cho, B. Shine	444
Rameela Chang, Changgee	244	Chan Fugi	CE_10C	Chen, Wen-Hung	531	Cho, Haeran	161
Chang, Chih-Chieh	647	Chen, Fuqi Chen, Gary	317 695	Chen, Xiaohui Chen, Xueying	476 60	Cho, Hyunkeun Cho, Meehyung	156, 344 617
Chang, Ching-Wei	81, 320	Chen, Guang	412,617	Chen, Yakuan	31	Cho, MoonJung	132
Chang, Guang-Hwa	353, 449	Chen, Hailu	543	Chen, Yang	502	Cho, Sanghoon	41
Chang, Hsiu-Ching	493	Chen, Han	648	Chen, Yen-Chi	74	Choe, Michael	312
Chang, Hua-Hua	79, 445, 692	Chen, Hao	161	Chen, Yi-Hau	107, 193, 588	Choeurng, Voleak	555
Chang, Jinyuan	193, 347, 625	Chen, Heng	21	Chen, Ying Qing	36, 117, 131	Choi, David	525
Chang, Joseph	65, 421	Chen, Huaihou	493	Chen, Yin-Hsiu	309, 378	Choi, Dongseok	307, 559
Chang, Joyce	227	Chen, Huann-Sheng	193	Chen, Yiyi	701	Choi, Eun-Hee	250
Chang, Lun-Ching	254, 693	Chen, James J.	36	Chen, Yong	59, 187, 253,	Choi, InKyung	396
Chang, Mark	372	Chen, Jiahua	347, 495		407, 588, 695	Choi, Jeea	343, 418
Chang, Myron	657	Chen, Jie	429	Chen, Yu-Chuan	36	Choi, Jungsoon	29
Chang, Shih-Han	155	Chen, Jinbo	106, 153	Chen, Yue-Ming	353, 449	Choi, Sangbum	499, 520
Chang, Shu-Ching	359	Chen, Jin-Hua	253	Chen, Yuguo	126, 289, 548	Choi, Seo-Eun	180
Chang, Wan-Jung	699 413	Chen, Jiong	353, 449	Chen, Yunxiao	252, 588	Choi, Seokwoo	181
Chang, Wan-Ying Chang, Weiren	532	Chen, Joshua Chen, Jun	636 420	Chen, Yuqi Chen, Zhen	611 523	Choi, Sou-Cheng Choi, Taeryon	258 263
Chang, Winston	158	Chen, Kang	143	Chen, Zhengjia	353, 449	Choi, Yoonha	693
Chang, Won	89	Chen, Kehui	170, 490	Chen, Zhongxue	36, 365	Choi, Yunjin	698
Chang, Xiaohui	702	Chen, Kuan	683	Cheng, Guang	656	Chokshi, Daksha	568
Chang, Yu-Mei	173	Chen, Kun	305	Cheng, Jenhao	552	Chon, Yun	191
Chang, Yu-Wei	131	Chen, Li	264	Cheng, Jerry	372	Choo-Wosoba,	82
Chang, Yu-Wei	520	Chen, Li	258	Cheng, Jing	597	Hyoyoung	
Chao, Chang-Tai	536	Chen, Lie Hong	174, 270	Cheng, Ming-Yen	625	Chopik, William	445
Chaplin-Kramer,	424	Chen, Lin S.	428	Cheng, Nancy F.	358	Choudhary, Pankaj	128, 202
Rebecca		Chen, Ling	45, CE_28T,	Cheng, Susan	428	Chough, Keumhee	437
Chapman, Jessica L.	575		CE_30T,	Cheng, Wen	421	Carriere	
Charles, Janelle K.	399		CE_32T,	Cheng, Wenqian	433	Chouldechova,	543
Charnigo, Richard	180, 653		CE_35T, CE_38T	Cheng, Xiaoyue	158	Alexandra Chow, Mosuk	443
Chartier, Maggie Chassang, Sylvain	358 622	Chen, Lisa	45	Cheng, Yan Cheng, Yansong	269 546	Chowdhury, Dhuly	312
Chatrchi, Golshid	541	Chen, Mario	251	Cheng, Yichen	106,653	Chowdhury,	255
Chatterjee, Arpita	298	Chen, Maximillian	604	Cheng, Yu	25	Shrabanti	255
Chatterjee, Nilanjan	107, 153, 291	Chen, Menghui	45	Cheng, Yu-Jen	315, 527	Christ, Sharon L.	667
Chatterjee, Samrat	293	Chen, Mengjie	348	Chenouri,	698	Christensen, William	660
Chatterjee,	24, 71, 78,	Chen, Mi	234	Shoja'eddin		Christophe, Deion	418
Snigdhansu	342, 655	Chen, Min	194	Chernozhukov, Victor	331,666	Christopher,	367, 652
Chatterjee, Sourav	336	Chen, Ming	90	Cherukuri, Rajasekhar	41	McMahan S.	
Chattopadhyay,	485	Chen, Ming-Hui	121, 464, 511	Chesnut, John	690	Christou, Eliana	650
Rita R.		Chen, Nai-Wei	649	Cheung, Charles Y.K.	248	Christy, James	690
Chauhan, Chand	40, 694	Chen, Nan	524	Cheung, Ken	344, 507, 592	Chu, Haitao	59, 253
Chaurasia, Ashok	523	Chen, Nan	592	Cheung, Li	641	Chu, Jufen	74
Chauvet, Guillaume	580	Chèn, Oliver	418	Cheung, Siu Hung	546	Chu, Wanghuan	90
Chaves, Paulo Chawla, Akshita	76 528	Chen, P.H. Allen Chen, Patrick	501 251,606	Chevarley, Frances Chi, An	445 260	Chu, Yiyi Chuang-Stein, Christy	372
Che, Xuan	246	Chen, Qiaolin	700	Chi, Eric	504	Chudy, Marek	643, 684
Chebon, Sammy	80	Chen, Qixuan	120	Chi, George Y.H.	577	Chun, Asaph Young	183, 642
Chekouo, Thierry	72, 429	Chen, Rong	355, 576	Chi, Xuedong	44	Chun, Hyonho	190, 547
Chellappa, Rama	698	Chen, Sheau-Chiann	364	Chi, Yueh-Yun	533	Chung, Dongjun	5, 177, 651
Chen, Jarvis	38	Chen, Shigang	689	Chiang, Chin-Tsang	527	Chung, Moo	89, 166
Chen, Baojiang	327	Chen, Shizhe	548	Chiang, Thomas C.	419	Chung, Ray S.W.	685
Chen, Baoline	169	Chen, Shuo	26	Chiaromonte,	124	Chung, Yujin	354, 450
Chen, Bei	414	Chen, Sixia	284	Francesca		Chung, Yunro	506
Chen, Bingshu	62, 195	Chen, Sixing	367	Chifman, Julia	292	Churchwell, Kendell	129, 203
Chen, Cathy W.S.	419	Chen, Song Xi	130, 195,	Chihara, Laura	238	Ciarleglio, Adam	170, 243,
Chen, Chen-Hsin	610		261, 311,	Childs, Jennifer	77, 413		356, 623
Chen, Chien-Chang	131		625, 683	Chiodi, Sarah	75		

JSM 2015 Seattle LIST OF PARTICIPANTS & CE INSTRUCTORS

Name	Session	Name	Session	Name	Session	Name	Session
Cibelli-Hibben,	679	Cooley, Scott K.	104, 321	Culpepper, Steven A.	143, 535	Davenport, Ernest	143
Kristen		Coombes, Kevin R.	86	Cummins, Kevin	354, 450	Davey, Victoria J.	358
Cid-Serrano, Luis	32, 38	Cooner, Freda	16,60	Cunanan, Kristen	633	Davicioni, Elai	555
Cioffi, Matthew	398	Cooper, David	76	Cureg, Edgardo	606	Davidian, Marie	25, 452, 702
Cisewski, Jessi	335	Coopersmith, Lewis	186	Curran, Walter J.	353, 449	Davidson, Jeffrey A.	372
Citraro, Dino	472	Copeland, Kennon	35, 162, 541	Curry, Matthew D.	603	Davidson, Karina	592
Claassen, Elizabeth	143	Coppersmith, Glen	397	Curtis, Becki	689	Davies, Jennifer	169
Clark, Ashley	494, 541	Cormier, Janice	520	Curtiss, Phyllis	143, 487, 562	Davies, Kalatu R.	554
Clark, Jennifer	645	Corrado, Carol	23	Cutler, Adele	43, 221, 257	Davies, Molly	67
Clarke, Bertrand	354, 450, 614	Correa da Rosa, Joel	437	Cutter, Gary R.	553	Davies, Tilman	647
Clarke, Jennifer	614	Correa, Solange	250	Czajka, John	391, 515	Daviglus, Martha	194
Clayton, Murray	352	Cortese, Giuliana	505	Czaplicki, Nicole	242	Davis, Barry R.	353, 449
Clemens, Mark	499	Cortina-Borja, Mario	318	Czarnota, Jenna	364	Davis, Carter	419
Warren		Costa, Thiago	627	Da Rosa, Joel Correia	489	Davis, Jennifer	444
Clement, Jessica M.	429	Coster, Daniel	686	da Silva, Cibele	129, 203	Davis, Lori	206, 657
Clifford, David	496	Costilla, Roy	81	Queiroz		Davis, Nicholas Davis	676
Clifton, David A.	552	Cotterman, Carolyn	175, 271	da Silva, Felipe ¡lvares	373	Davis, Richard A.	273, 334, 578
Cloyd, James C.	372	Cotton, Cecilia	363	Da Silva, Natalia A.	488, 552, 563	Davison, Anthony C.	32
Clyde, Merlise	123, 229, 669	Couban, Rachel	556	Dabbs, Beau	441	Davison, Mark	143
Cobain, Mark	129, 203	Coull, Brent	38, 314, 543	D'Agostino	488, 563	Dawid, Philip	58
Cochran, James J.	553, 642	Couper, David	483	McGowan, Lucy		Dawson, Deborah	185, 554
Cochrane, Chun-Yen	590	Couper, Mick	494	D'Agostino Sr., Ralph	577	Dawson, Jeffrey	82
Coffey, Stephanie	361	Couto, Ricardo	373	Dahabreh, Issa J.	227	Day, Joshua	552
Coffman, Donna	425	Couton, Julie	143	Dahl, David B.	210, 305,	Day, Timothy James	628
Cohen, Bruce	428	Couzens, George	137, 445		385, 534, 569	Dayton, James	445
Cohen, Elan	227	Cox, Kenneth	296	Dahlen, Heather	308, 377	Dazard, Jean-Eudes	312
Cohen, Jeffrey	162	Cox, Martin	332	Mattson		De Gruttola, Victor	539
Cohen, Mitchell J.	138, 308, 377	Cox, Nancy	428	DahlÈn, Unn	264	de Leon, Alexander	260
Cohen, Stephen	137, 444	Coyle, Jeremy	138	Dahlhamer, James	541	de Luna, Xavier	330
Cohen, Steven	358	Crabbe, Jordan	692	Dai, James Y.	106, 653	De Oliveira, Victor	247
Colantuoni, Elizabeth	408	Crager, Michael	700	Dai, Lanting	411	de Souza, Camila	470
Coleman, John	328	Craig, Bruce	352	Dai, Tian	81	De Veaux, Richard	65
Coleman, Nastaran	496	Craigmile, Peter F.	230, 521	Dai, Xiaotian	41	De Yoreo, Maria	478
Coley, Rebecca Yates	631	Crainiceanu, Ciprian	20, 128, 162,	Dai, Xiongtao	262	De, Arkendra	374, 596
Collins, David	146		170, 174,	Dai, Yunfeng	439	Dean, Angela	501
Collins, John	246		202, 270,	Dailey, Amy	597	Dean, Charmaine	48, 581
Collins, Joseph	76		308, 377,	Dailey, Ashlee	146	Dean, Natalie	462
Collins, Sean	363		418, 697	Dajani, Aref	423	Dean, Nema	75
Colombo, Diego	109	Cram, Peter	308, 377	Dalal, Siddhartha	1	Deaton, Matt	251
Colopy, Glen	98, 369, 552	Crandall, Phil	442	Dalbo, Vincent J.	439	DeCastro, Rey	500
Colpe, Lisa	296	Crandell, Ian	323	Daldorff, Lars K.S.	129, 203	Decker, Anna	437
Comiskey,	424	Crane, Kathryn	147	Dalzell, Nicole	112	Decrouez, Geoffrey	129, 203
Christopher		Crawford, Sara	428	Damberg, Cheryl	358	Degnan, James	594
Conlon, Anna	219	Creek, Michelle M.	353, 449	D'Amour, Alex	349	Degras, David	43
Conn, Daniel	697	Creel, Darryl	593,605	Danaher, Michelle	174, 270	Degryse, Jasper	128, 202, 604
Conneely, Karen	651	Crespi, Catherine	138, 198,	Daniels, Michael J.	149, 407, 601	DeHart, Stephanie	255, 274,
Connelly, Todd	312	Currente Maral	487, 562, 609	Danielson, Melissa	688	D. H. H. H. L.	CE_41P
Connett, John	697	Cressie, Noel	24, 342, 687	Danila, Oana	363	Dehbi, Hakim-	318
Connor, Jason	16, 231	Cribben, Ivor	89, 236	Danysh, Heather	647	Moulay	100
Conomos, Matthew	648	Crider, Leif E.	426	Darnell, Ian	267	del Junco, Deborah J.	499
Conrad, Frederick G.	426	Crimin, Kim	103	Darras, Basil	243	Delaigle, Aurore	66, 220, 328,
Conroy, Sara	175, 271	Crist, Jace	444	Das, Ritabrata	82		634
Consortium, Vaginal	140	Croft, Janet B.	690	Dasgupta, Abhijit	175, 271,	Delaney, Joseph Chris	33
Microbiome		Crook, Julia	81		308, 377	Delk, Joanne	541
Conyers, Liza	667	Cross, Chad L.	439	Dasgupta, Sayan	36	Delucchi, Kevin	605
Cook, Andrea	554, 564	Cross, Elizabeth	488, 563	Dasgupta, Tirthankar	321	DeMichele, Matthew	77
Cook, Benjamin	597	Crotty, Michael	CE_37T	Dash, Sanjeeb	468	Demirtas, Hakan	428
Cook, Bruce	521	Crowe, Brenda	160	Dashen, Monica	586	Demler, Olga	595
Cook, Dennis	673, 698	Crowley, John	681	Dassanayake,	252	Demuth, Gabriel	78
Cook, Dianne	306, 552	Crowther, Michael	394	Maduranga Kasun	-	Den, Robert	555
Cook, Nancy	595	Crum, Jarrod V.	104	Datta, Abhirup	6	Deng, Alex	CE_04C
Cook, Richard	327, 420,	Cruze, Nathan	624	Datta, Gauri S.	26, 634	Deng, Min	532
	495, 546	Cui, Lihong	308, 377	Datta, Jyotishka	244	Deng, Shibing	659
	272	Cui, Lu	62	Datta, Somnath	82, 262, 427	Deng, Xinwei	332, 501, 655
Cook-Wiens, Galen	372						
Cook-Wiens, Galen Cooley, Dan	372 32, 91, 101, 176, 247, 396	Cui, Yuehua Cui, Yunwei	107, 431 310	Dau, Andrew Davatzikos, Christos	245 162	Deng, Xinyi Deng, Yi	128, 202

LIST OF PARTICIPANTS & CE INSTRUCTORS Seattle JSM 2015

Name	Session	Name	Session	Name	Session	Name	Session
Deng, Yihao	175, 271	Divine, George	185	Dudovitz, Rebecca	441	Eisinger, Robert	613
Deng, Yu	697	Dixon Hamil,	687	Duembgen, Lutz	218	Eke, Paul I.	690
Denis, Marie	138	Kelly-Ann		Duffy, Erin Lindsey	441	Ekstr⁻m, Claus	692
Denne, Jonathan	639	Dixon, John	250	Dugar, Kranti	488, 563	El Emam, Khaled	125
Deonovic, Benjamin	555	Dizik, Marianna	582	Dugoni, Bernard	79	Elam-Evans, Laurie	35
Derkach, Andriy	648	Dmitrienko, Alex	44, 285, 325,	Duke, Susan P.	324	Elashoff, David	441, 552
Desai, Manisha	39, 142, 598		CE_14C	Dumbacher, Brian	163	Eley, Greg	166
Deshaies-Moreault,	488, 563	Do Paco, Wilfried	580	Dunn, Robert	552	El-Horbaty, Yahia S.	445
Catherine		Do, Kim-Anh	72, 288, 429,	Dunn, Van	38	Elizabeth A.,	174, 270, 645
Deshpande,	184	a 1	503, 543	Dunnavant, Nicki	369	Courtney-Long	100
Sameer K.	220 206 510	Doan, Jon	418	Dunning, Andrew	118	Elkins, Jacob	103
Dette, Holger	220, 286, 518	Doane, David	22	Dunson, David	341, 354,	Ellenberg, Susan S.	398
Devamitta-Perera,	323	Dobbins, Thomas	636		410, 450,	Ellingson, Leif	61,360
Muditha	96 550	Dobra, Adrian	39	Dun ant William D	534, 619, 626	Elliot, Daniel	174, 270
Devanarayan, Viswanath	86, 550	Dobriban, Edgar Dodd, Lori	130	Dupont, William D.	554	Elliott, Alan	238,665
Devarajan, Karthik	120 202	Doecke, James	56, 462 429	Dupuis, Debbie Durante, Daniele	656	Elliott, Duncan	169, 444
DeVeaux, Michelle	128, 202 260	Doehler, Kirsten	429	Durbin-Johnson,	619 320	Elliott, John Elliott, Marc	341 358
Dever, Jill	63, 129, 203,	Doerge, Rebecca	128, 202	Blythe	520	Elliott, Marc	688
Dever, Jili	679 os, 129, 203,	Doerge, Rebecca Doksum, Kjell	520	Durnez, Joke	128, 202, 604	Elliott, Michael	167, 172,
Devlin, Sean	499	Doll, Jennifer A.	428	Durow, Jen	426	EIIIOLL, MICHAEI	219, 630
DeVries, Sara	262	Domenico, Henry	266	Durrant, Gabriele	250	Ellis, Yukiko	409
Dewey, Blake	162	Dominici, Francesca	477	Durso, Catherine	448, 494	Elman, Miriam	559
Dey, Dipak K.	193, 305,	Donev, Alexander	255	Dutta, Sandipan	427	Eloyan, Ani	162, 408,
DCy, Dipart.	589,608	Dong, Fanglong	194	Dwivedi, Alok	82, 185	Lioyan, Ani	481, 631
Dey, Kushal	365	Dong, Fengjiao	655	Dwivedi, Sada Nand	82	Eltinge, John L.	77, 114, 338,
Dey, Rajarshi	262	Dong, Tuochuan	500	Dyckman, Kara A.	375	Littinge, John L.	413,606
Dey, Rounak	433	Dong, Xiaoyu	260, 658	Dye, Timothy	533	Ely, E. Wesley	84
Di Fonzo, Tommaso	169	Dong, Xiaoyu	699	Dziak, John	135	Emerson, John D.	65
Di, Chongzhi	174, 270	Dong, Zhiyuan	553	Eadie, Gwendolyn	335	Emerson, John W.	65
Di, Yanming	124, 372	Donoho, David	336	Eakin, Mark	373	Emerson, Sarah	231, 320, 372
Diakow, Ronli A.	691	Dorie, Vincent	469	Earls, Cecelia	328	Emerson, Scott	138, 290,
Diallo, Mamadou S.	78	Dorman, Karin	638	Early, Jeffrey	83	Emerson, scott	353, 449, 700
Diamond, L. Kaili	409	Dorso, Claudio	267	Earp, Morgan	68, 93, 207,	Emsermann, Caroline	553, 449, 700
Diao, Guoging	363	Dos Santos, Daiane	489	Larp, morgan	362, 381,	Enders, Felicity Boyd	530
Diao, Lixia	86	Rodrigues	105		445, 566	Engeda, Joseph	194
Dias, Aline Carrara	263	Doshi, Jimit	162	Eben, Krystof	314	Engel, Lawrence S.	603
Dias, Ronaldo	470	Doss, Charles	28	Eberly, Lynn	524	Engel, Lawrence S.	354, 450
Dicasoli, Carl	372	Dou, Jinhui	260	Eberth, Jan	644	Engelhardt, Barbara	72, 313, 534
Dicker, Adam	555	Douc, Randal	8	Eck, Daniel	660	Engler, David	532
Dicker, Lee H.	119	Doucet, Arnaud	52	Eckel, Sandrah P.	136, 175, 271	English, Ned	35
Dickey, Michael	487, 562	Douglas, Jeff	152	Eckles, Dean	480, 525	Enriquez, Jacob	251
Dickinson, Rebecca	370	Dovoedo, Yinaze	430	Eckley, Idris	306, 329	Ensor, Katherine	576, 687
Diegel, Scott	372	Doyle, Maureen	552	Eckman, Stephanie	77, 679	Bennett	
Dienes, Erin	234	Dragalin, Vlad	479	Eddings, Wesley	227	Epstein, Michael	651
Dienes, Erin	445	Drake, Daniel	666	Eden, Uri	128, 202	Erdman, Chandra	361, 541
Dietz, Patricia	136	Drake, Daniel	360	Eder, Brian	575	Erebholo, Francis	187
Diez-Roux, Ana V.	76	Draper, David	13, 58, 373	Edgar, Jennifer	426	Erhard, Laura	536
Diggans, James	693	Drechsler, Joerg	411	Edland, Steven D.	3, 577	Erhardt, Erik	512
Diggle, Peter J.	102, 174,	Drezner, Zvi	142	Edmiston, Kelly	444	Ericsson, Neil R.	23
	270, 466	Drineas, Petros	248	Edmonds, Patrick	73	Ernst, Kacey	174, 270
Dikta, Gerhard	28	Driscoll, Jesse	630	Edwards, Brad	679	Ernst, Philip	684
Dimairo, Munyaradzi	372	Drton, Mathias	2, 354, 450,	Edwards, David	140	Erosheva, Elena	54, 484, 547
Dimova, Rositsa	656		602, 673	Edwards, Jonathan R.	644	Errickson, Josh	441
DiNenno, Elizabeth	554	Dryden, lan	421	Edwards, Melanie	418	Ertefaie, Ashkan	25
Ding, Jiali	686	Du, Chao	130	Edwards, Susan	605	Escobar, Gabriel	554
Ding, Peng	484	Du, Qing-Tao	609	Efird, Jimmy	688	Escobar, Luis	298
Ding, Shanshan	76, 698	Du, Yu	406	Efromovich, Sam	74	Eshebli, Ahmed	266
Ding, Wei	83	Duan, Jason	589	Eftekharzadeh,	426	Eshleman,	593
Ding, Ying	420	Duan, Leo	305	Ardeshir		Christopher	
Dini, Anthony	322	Duan, Yuanyuan	372	Egami, Naoki	469	Espinosa, Valeria	542
Dinov, Ivo D.	166	Dubey, Sheri A.	462	Egger, Marlene	212	Estes, Jason	355
Director, Hannah	434	DuBois, Chris	29	Eggleston, Casey	413	Esteves, Luls Gustavo	263
Diferra Charles	522	Duchi, John	622	Eikstadt, Richard	308, 377	Etchegaray Garcia,	643, 683
DiSogra, Charles							
Distiller, Greg Ditlevsen, Susanne	332 467	Duczmal, Luiz	129, 203, 373, 603	Eisenberg, Matthew Eisenhauer, William	493	Beatriz Ettner, Susan L.	308, 377

JSM 2015 Seattle LIST OF PARTICIPANTS & CE INSTRUCTORS

Session	Name	Session	Name	Session	Name	Session
354, 450	Feng, Derek	309, 378	Flores-Cervantes,	34	Fritsch, Kathleen	16, 164
267	Feng, Limin	180	Ismael		Fronczyk, Kassie	370
128, 202	Feng, Qing	178	Flournoy, Nancy	237, 482, 701	Frost, Charles	171
421	Feng, Wentao	260		538	Fry, Elizabeth	529
425				87	Fry, James	184
	-			246	Fryzlewicz, Piotr	50, 161, 433,
56, 191, 324,				91		650
372, 526						124
			,			368, 372, 680
	,					41, 543, 695
			,		Fu, Haoda	234, 345,
					5 M ·	372, 416, 579
						128, 202
		489	,		-	693
		264	-			367 412
						74
					., .	
						320, 490, 600
					ruentes, montserrat	91, 150, 264, 418, 608
					Eujiwara Vacubira	418,608
	· ·					167
						296
						296
	,					
		-		441		468, 570 123
	Fienberg, Steven			262		586
	Fiorer Neah				5. ,	
	· ·				· ·	487, 562 313
		-				
						117 594
					,	117, 584
						538
	· · · · · · · · · · · · · · · · · · ·	412				45, 194, 263,
		121			Gajewski, byforfj.	45, 194, 205, 357
					Galaa Sandro	120
						265
	Filley, Faulck					203
	Finucano Mariel M	,				367
			,			183
				5/4		402
	,			267 553		372, 546, 636
						128, 202, 354
						657
						007
						428
				35		23
						23
						192
						189
						35, 77, 541
				445	-	,-,-
	_		-			127, 653
				428	J	326, 432
						325
						435
	_					358
				678	Ganz, Peter	353, 449
	J .	547		314	Gao, Aijun	565
				445	Gao, Chao	331
	_					254
						72, 313
						193
79	Florance, Allison	357, 437, 659	Fridley, Brooke	61	Gao, Dexiang	193
		, ., .,		01	Land, Denning	
48	Flores Cervantes,	35, 606	Fried, Brett	358	Gao, Feng	191
	354, 450 267 128, 202 421 425 297 56, 191, 324,	354,450 Feng, Derek 267 Feng, Limin 128,202 Feng, Qing 421 Feng, Wentao 425 Feng, Xiang-Nan 297 Feng, Ziding 372, 526 Feng, Ziding 649 Ferguson, Bradley 649 Ferguson, Bradley 649 Ferguson, Gwyn 583 Ferkingstad, Egil 364 Fernandez, Kaitlyn 245 Fernandez, Kaitlyn 245 Fernandez, Kaitlyn 245 Ferreira, Marco A.R. 312 Ferreira, Marco A.R. 312 Ferreira, Marco A.R. 313 Fields, Alison 503 Fienea, Sciedad 404 Ferreira, Marco A.R. 311 Sat 420 Fierer, Noah 63 Fienean, Bouce 431 Fields, Alison	354,450 Feng, Derek 309,378 267 Feng, Limin 180 128,202 Feng, Qing 178 421 Feng, Wentao 260 425 Feng, Xiang-Nan 535 297 Feng, Xiang-Nan 535 297 Feng, Xiang-Nan 441 372,526 Feng, Ziding 503 240 Ferbinteanu, Janina 402 600 Ferguson, Gwyn 423,536 583 Ferkingstad, Egil 133 364 Fernandez, Cristiano 489 80,116 Augusto Coelho 489 404 Ferrata, Kaitlyn 364 Fernandez, Kaitlyn 364 Fernandez, Soledad 598 404 Ferreira, Marco A.R. 686 312 Ferreira, Marco A.R.	354,450 Feng, Derek 309,378 Flores-Cervantes, Ismael 267 Feng, Ving 178 Flournoy, Nancy 421 Feng, Wentao 260 Flournoy, Christopher 425 Feng, Xiang-Nan 535 Flournoy, Christopher 426 Feng, Xiang-Nan 535 Flournoy, Cheryl 56, 191, 324, Feng, Ziding 503 Follin, Jack 719 Ferbinteanu, Janina 402 Foraker, Randi 720 Fernguson, Bradley 657 Forman, Jennifer 649 Fernandez, Cristiano 449 Forsherg, Ole 7678-67, Ole Forsherg, Ole Forsherg, Ole 7678-78, Ole Forsherg, Ole Forsherg, Ole 7678-78, Ole Forsherg, Ole Forsherg, Ole 7678-78, Ole Forsherg, Nisten Forster, Jonathan J. 743 Fett, Nicholas 245 Forster, Jonathan J. 7431 Fett, Nicholas 245 Forster, Jonathan J. 7431 Fett, Nicholas 245 Foster, Dean 74220,	354,450 Feng, Derek 309,378 Flores-Cervantes, 34 128,202 Feng, Qing 178 Flournoy, Nancy 237,482,701 421 Feng, Xiang-Nan 533 Flournoy, Nancy 237,482,701 425 Feng, Xiang-Nan 533 Flournoy, Nancy 237,482,701 244 56,191,324, Feng, Xingdong 344 Foley, Kristen 91 322,526 Feng, Zing 633 Foley, Kristen 91 720 Ferber, Georg 435 Foreman, Jennifer 194 649 Ferdynson, Gwyn 423,336 Foreman, Jennifer 194 649 Fernandez, Kattyn 364 Formandez, Kattyn 364 Forster, Jonathan 151 34,250 Ferrel, Marco AR, 686 Forthey, Kristen 130 Forthey, Kristen 130 341 Fett, Nicholas 245 Forster, Jonathan 151 342,50 Ferrel, Marco AR, 686 Forthey, Kristen 130 341 Fett, Nicholas 245 Foster, Jonanhal	354,450 Feng, Derek 309,378 Flores-Cervantes, 14 Fritsch, Kathleen 128,202 Feng, Qing 178 Bournoy, Nancy 237,482,701 Fritsch, Kathleen 421 Feng, Xiang-Nan 533 Flowers, Christopher 538 56,191,332, Feng, Xiang-Nan 533 Flowers, Christopher 538 56,191,332, Feng, Xiang-Man 533 Flowers, Christopher 538 7600 Ferguson, Boundley 637 Foroker, Randi 308,377 600 Ferguson, Boundley 637 Foroman, Jonennfer 194 644 Ferguson, Boundley 637 Foroman, Jonennfer 194 645 Fernandes, Cristiano 489 Foroster, Jonathan J. 193 781 Fernandes, Kaityn 364 Fernandes, Kaityn 364 Foroster, Jonathan J. 151 782 Fernandes, Kaityn 364 Foroster, Jonathan J. 151 Fuettes, Gaudio 783 Fernandes, Kaityn 364 Foroster, Jonathan J. 151 Fuettes, Ga

LIST OF PARTICIPANTS & CE INSTRUCTORS Seattle JSM 2015

Name	Session	Name	Session	Name	Session	Name	Session
Gao, Jingjing	42, 479	Gerber, Mathieu	502	Goldberg, Judith	164	Green, Jennifer L.	223, 340
Gao, Lucy	165	Gerdes, Geoffrey	21	Goldhaber, Dan	252, 340	Green, Lee	493
Gao, Ping	232	Gerds, Thomas	692	Goldin, Ilya	128, 202	Green, Timothy A.	234
Gao, Qi	553	Gershunskaya, Julie	78	Goldsberry, Kirk	349	Greene, Michael	225,
Gao, Zhong	259	Gertseva, Arina	445	Goldsmith, Charles	185		CE_22C
Gaonkar, Bilwaj	162	Gerzoff, Robert	269	Goldsmith, Jeff	20, 31, 135,	Greene, Thomas	647
Garcet, Sandra	437	Geys, Helena	80		265, 528	Greene, Tom	617
Garcia, Maria M.	409	Ghamsary, Mark	554	Goldstein, David	291	Greenhouse, Joel B.	217
Garcia, Nancy	470	Ghangurde,	541	Goldstein, Joshua	75	Greenlund, Kurt J.	690
Garcia, Rafael	129, 203	Prabhakar		Golm, Gregory	88	Greenwell, Brandon	179
Garcia, Tanya P.	358, 662	Ghement, Isabella R.	97, 212, 225,	Golzy, Mojgan	499	Greenwood, Mark C.	69, 552
Gardenier, George H.	246		278, 388, 571	Gomaa, Abdel-Salam	140, 430	Gregoire, Timothy	182
Gardenier, John S.	246	Ghosal, Subhashis	305, 421	Gomes, Antonio	129, 203	Greif, Evan	365
Gardenier, Turkan	246	Ghosh, Indranil	491	Eduardo		Greif, Evan	67
Kumbaraci		Ghosh, Jagannath	371	Gomes, Harold	488, 563	Gresh, Lionel	175, 271
Gardner, Beth	646	Ghosh, Kaushik	608	Gong, Lei	502, 524	Greve, Paula	485
Garfield, Joan	529	Ghosh, Kaushik	493	Gong, Qi	639	Greven, Sonja	20, 74, 308,
Gargiullo, Paul	192	Ghosh, Malay	313	Gonzalez, Jeffrey	30, 77		377, 528
Garner, Thesia	57	Ghosh, Subhomoy	247	Gonzalez, Sebastian	245	Gribbin, Matthew	617
Garner, William	373	Ghosh, Subir	255	Goodacre, Steve	259	Gribkova, Svetlana	518
Garrard, Lili	263	Ghosh, Sucharita	355, 591	Goodman, William	256	Griffin, Beth Ann	632
Gaskins, Jeremy	313	Ghosh, Sujit	81, 263, 646	Goodrich, Nathan	672	Griffin, Jamie	63
Gassiat, Elisabeth	392	Ghosh, Sunita	688	Goonesekera, Sunali	554	Griffin, Maryclare	484, 600
Gastwirth, Joseph L.	510	Ghoshal, Subhashis	235, 263, 392	Gopal, Anand	599	Griffin, Paula J.	72
Gathright, Graton	57, 252	Ghosh-Dastidar,	585	Gopal, Vikneswaran	490	Griffin, Richard	690
M.R.		Bonnie		Gopalan, Giri	263	Griffith, Sandy	480
Gattiker, James	195, 434	Giannakis, Dimitrios	524	Gorajala, Venkata	444	Griffith, William	266
Gaudioso, Jennifer	315	Gib, Roxana	257	Sesha Raghava		Grill, Diane	420
Gause, Christine	44	Gidding, Samuel S.	315	Gorbach, Pamina	688	Grimson, Fiona	561
Gauss, C. Heath	128, 175,	Gideon, Rudy	262	Gordon, Mae	175, 271	Grinde, Kelsey	561
	202, 271	Giessing, Alexander	354, 450	Gordon, Nancy	451	Groendyke, Chris	532
Gavish, Matan	336	Gijbels, Irene	518	Gordon-Larsen,	136, 608	Grogan, Tristan	552
Gaynor, Sheila	309, 378	Gilani, Owais	91, 182, 488,	Penny	640	Groh, David	440
Ge, Lin	488, 563		563	Gore, Kristen	648	Groshen, Susan	433
Gebregziabher,	253, 644	Gilbert, Peter B.	118, 219,	Gorfine, Malka	661	Gross, Sam	50
Mulugeta		Cile Kriste I	327, 367, 431	Gorfine, Malka	477	Gross, Todd M.	551
Gebretsadik, Tebeb	554	Gile, Krista J.	361	Gorham, Jack	239	Grosser, Stella	550
Gel, Yulia R.	14, 154, 228	Gill, Paramjit Gill, Richard David	447	Gorsak, Mark	683	Grosskopf, Michael	487, 501, 562
Gelernter, Joel Gelfand, Alan	5 182, 534	Gillen, Daniel	401 99, 183, 279,	Gotwalt, Christopher Gou, Jiangtao	140 437	Grossmann, Heiko	37 494
	295	Gilleri, Darlier	337 ³⁹⁹ , 185, 279,		437	Grosul, Maya Groth, Caroline	494 354, 450
Gelfond, Jonathan Gellar, Jonathan	697	Gillespie, Cathleen	129, 203	Gould, A. Lawrence Gould, Michael	185	Grover, Vaneeta Kaur	278, 430
Geller, Nancy	403, 482	Gilmour, Steven G.	37	Goulding, Audrey	308, 377	Gruber, Susan	15,67
Gelman, Andrew	68, 120, 308,	Giloni, Avi	242	Govindarajulu, Usha	610	Grunwald, Gary K.	193
Geiman, Andrew	351, 377, 511	Gindi, Renee	413, 541	Gracely, Edward	642	Gruskin, Sofia	38
Gende, Scott	173	Ginestet, Cedric	289	Graettinger, Andrew	496	Gu, Chenyang	308, 377
Geng, Pei	262	Ginsburg, Geoffrey S.	534	Graham, Daniel	496	Gu, Chiyu	607
Gennings, Chris	73, 364	Giordano, Ryan	157	Graham, Patricia	494	Gu, Lijie	92, 432
Genovese,	74	Giorgi, Emanuele	102	Gramacy, Robert B.	6	Gu, Mengyang	349
Christopher R.	,,	Giraitis, Liudas	49	Grambow, Steven	127, 530	Gu, Quanquan	311
Genschel, Ulrike	308, 377,	Girard, James E.	443	Granat, Robert	24	Gu, Yuwen	369
Centrelly Chine	654, 694	Girard, Timothy	84	Grannis, Shaun	631	Guan, Maime	230
Gensler, Lianne	498	Girolami, Mark	8, 52, 91	Grant, Lauren P.	73	Guan, Shanhong	615
Gentili, Monica	113	Giroux Wells, Stacey	494	Grantham, Neal	552	Guan, Xuesong	233
Gentle, James	432	Gitelman, Alix I.	182, 424, 646	Graubard, Barry I.	299, 483, 688	Guan, Yawen	91
Gentleman, Robert	84	Gladish, Daniel	182	Graves, Todd	677	Guan, Yinghui	608
Genton, Marc	150, 591	Glickman, Mark	22, 184	Gray, Genetha	485	Guan, Yongtao	48, 177, 182,
Genton, Marc	674	Glimm, Ekkehard	60, 192, 372	Gray, J. Brian	322	eddil, rengtae	297, 702
Georges		Glusman, Gustavo	166	Gray, Kathy	263, 443	Guan, Yongtao	29
George, Edward I.	155, 229,	Glynn, Adam	691	Gray, Mary W.	14, 510	Guan, Zhong	181
5,7, 5, 7, 5, 5, 5, 5, 5, 5, 5, 5, 5, 5, 5, 5, 5,	235, 398	Glynn, Robert	227	Gray, Simone	308, 377	Guarino, Jenny	484
George, Nysia	81, 320	Godwin, Jessica	492	Grazian, Clara	8	Guarino, Peter	357
George, Stephen L.	474	Gogate, Jagadish	325	Grazier G'Sell,	50, 190	Gudrais, Marisa	57
George, Varghese	540	Goh, Gyuhyeong	305	Maxwell	.,	Gueorguieva, Ralitza	300
Geraci, Marco	180, 318	Golbeck, Amanda	14, 237	Greby, Stacie	77	Guerino, Paul	536, 645, 676
Gerard, David	71, 178	Golchi, Shirin	410, 637	Green, Annette	445	Guerrero, Victor	488, 563

JSM 2015 Seattle LIST OF PARTICIPANTS & CE INSTRUCTORS

Name	Session	Name	Session	Name	Session	Name	Sessior
Guestrin, Carlos	157	Hague, Doug	146	Hardnett, Felicia	174, 270	Heagerty, Patrick	76, 262, 333
Guha, Nilabja	313	Hahn, Erin	185	Hardy, Shakia	194		363, 483
Guha, Subharup	607	Hahn, Georg	189	Hare, Eric	306, 545		564, 59
Guhaniyogi, Rajarshi	313, 396	Hahn, Paul Richard	155	Harel, Daphna	356	Healy, Brian	22
Guidici, Teal	429	Hahn, Richard	589	Harel, Ofer	585	Heaps, Sarah	55
Guindani, Michele	72, 512, 601,	Haik, Kristi	552	Haris, Asad	504	Heath, Elisabeth	13
· · · · ·	668	Haines, Tracy	134	Harland, Chris	480	Heaton, Kristin	308, 37
Guinness, Joseph	17, 91, 150	Hakhu, Navneet	353, 449	Harney, Tamara	430	Heaton, Matthew	301, 538, 64
Gul, Evren	501	Hakonarson, Hakon	540	Harper, William	267	Heavlin, William	32
Gulukota, Kamalakar	668	Halabi, Susan	128	Harrar, Solomon	607	Heching, Aliza	19
Gumpertz, Marcia	14	Haley, Charlotte	247	Harrell, Frank	266, 363, 405	Heckman, Nancy	180, 47
Gunawardena,	139	Hall, Charles B.	554	Harrell, Melissa Blythe	541	Hedeker, Donald	187, 47
Harsha		Hall, Irene	644	Harrington, David	482, 584	Hedlin, Haley	19
Gunson, Michael	24	Hall, Kathryn	267	Harris, Eva	175, 271	Heeringa, Steven	29
Guntuboyina,	218	Hall, Martica H.	653	Harris, Jonathan	604	Hefley, Trevor	64
Adityanand		Hall, Peter	328, 336,	Harris, LaTreace	77	Heggeseth, Brianna	174, 27
Gunzler, Douglas	162, 277, 402		573, 634	Harris, William	335	Heideker, Johanna	19
Guo, Beibei	677	Hall, Timothy	323, 660	Harshaw, Christopher	504	Heilbrun, Lance	13
Guo, Bin	625	Hall, Yoshio	128, 202, 597	Harter, Rachel	251,606	Heim, Krista	69
Guo, Cui	348	Hallin, Marc	518	Hartert, Tina V.	554	Heiss, Gerardo	19
Guo, Feng	134, 172,	Halloran, M. Elizabeth		Hartman, Brian	532	Heitjan, Daniel	483, 50
	241, 496, 621	Hallow, Karen Melissa	193	Hartman, Joshua	616	Helenowski, Irene	42
Guo, Hongwen	684	Hallquist, Michael	170	Haruta, Daisuke	554	Heller, Allen	64
Guo, Hua	371	Halpern, Carolyn	619	Harwood, Jessica	308, 377	Heller, Daliah	63
Guo, Huizhong	172	Halverson, Marie	444	Haryatmi, Sri	684	Heller, David	77,44
Guo, Jia	309, 378	Hamasaki, Toshimitsu		Hasan, Tarigul	317	Heller, Katherine	18
Guo, Junchi	505, 578	Hamdani, Kausar	444	Hasche, Jennifer	645	Hellmayr, Christoph	53
Guo, Li-Bing	609	Hammerling, Dorit	6, 89, 342	Hasenstab, Kyle	470	Helu, Amal	49
Guo, Shaojun	476	Hampton, Brittany	263	Hashimoto, Tatsunori	72	Henderson, James	50
Guo, Wenge	325	Han, Baoguang	357	Hatfield, Laura	579	Henderson,	243, 37
Guo, Wensheng	609	Han, John	324	Hattab, Mohammad	43	Nicholas C.	243, 37
Guo, Ying	81, 356, 481,	Han, LingLing	546	Hattori, Satoshi	253	Hendrix, Albert	17
Guo, ning	604 of the second s	Han, Peisong	167	Haut, Sheryl	82	Hendry, David	3'
Guo, Zifang	45	Han, Qiuyi	309, 378, 504	Havens, Aaron	660	Hendryx, Michael	30
Guo, Zijian	311	Han, Sung Won	548			Henley, Jessica B.	55
Guo, Zizheng	172	Han, Yu	18	Haverstock, Daniel Haviland, Amelia	372 493	Hennessy, Jonathan	22, 18
Gupta, Abhimanyu	600	Hanayama,	438	Hawes, Michael B.	495	Henrey, Andrew	36
Gupta, Pushpa	694	Nobutane	430	Hawkins, Daryl	501	Hensley, Harvey	128, 20
Gupta, Ramesh	83, 694	Hancock, Stacey	12, 389	Hawkins, Jared	397	Heppell, Scott	41
Gupta, Resmi	136, 502	Handcock, Mark	542	Hayden, Douglas	223	Herbei, Radu	302, 52
Guritno, Suryo	684	Handcock, Mark S.			223		
Gurler, Ulku		Handel, Mary Ann	361 607	Hayek, Lee-Ann		Herbstritt, Matthew Heredia-Langner,	53
Gurley, Michael J.	357 428			Hayek, Samah	136	Alejandro	0
Gustafson, Paul		Handel, Michelle Van	136	Hayes, Christopher	264		67
,	477, 603, 647	Handley, John	376	Hayes, D. Neil	614	Hering, Amanda	67
Gutman, Roee	308, 377	Handorf, Elizabeth	493	Haynes, Kaylea	306	Herman, Krzysztof	68
Guttorp, Peter	91, 168	Haneuse, Sebastien	99	Hazelton, Martin L.	647	Hernan, Miguel	22
Gwon, Yeongjin	464	Hanford, Kathryn	366	Haziza, David	284	Hernandez Viver,	69
Ha, Neung	478	Hanis, Craig	555	He, Bing	9	Adriana	50
Haag-Molkenteller,	435	Hanks, Ephraim	247,646	He, Chad	254, 359	Hern•ndez, Daria	53
Cornelia	10	Hanley, Daniel F.	128, 202	He, Jianghua	36, 685	Micaela	
Haaland, Ben	69	Hanley, James A.	76	He, Jing	311	Hernandez, Lola	2
Haas, Ann	358	Hanlon, Bret	239	He, Jingjiang	288	Herring, Amy	136, 41
Haber, Michael	702	Hannah, Lauren	141, 433	He, Kevin	346, 398,		534, 61
Haberman, Shelby	443	Hannig, Jan	178, 400		473, 696	Hesley, Teresa E.	488, 56
Habiger, Joshua	685	Hannigan, Ailish	76	He, Kun	62, 337	Hess, James	458, CE_42
Habtzghi, Desale	118, 316	Hans, Chris	133, 217, 263	He, Li	260	Hess, Nancy J.	6
Hackstadt, Amber J.	603	Hansen, Colby	617	He, Qiuling Ally	633	Hesterberg, Tim	276, 58
Haddad, Nick	424	Hanson, Timothy	135	He, Shiyuan	309, 335, 378	Heymach, John V.	8
Haddad, Zaid	555	Hao, Han	651	He, Weili	324, 658	Heyman, Megan	34
Haddadian, Rojiar	317	Hao, Ning	90	He, Wenqing	477	Higdon, Dave	488, 56
Hade, Erinn	598	Hao, Wei	555	He, Xin	520	Higgs, Megan	30
Hadgu, Alula	554	Haran, Murali	75, 91, 247,	He, Xuming	126, 283,	Hilafu, Haileab	643, 68
Haffer, Chris	645		463, 524		354, 450, 656	Hildebrandt, Thimo	22
Hagemann, Andreas	344	Hardin, Johanna	12	He, Yulei	234	Hildreth, Laura	25
Haggerty, Catherine	689	H‰rdle, Wolfgang	92	He, Zhouqin	373	Hill, Chris	67
H‰gastr^m lenny	330	Karl		He Zibuai	5	Hill Elizabeth	-

He, Zihuai

Hill, Elizabeth

H‰ggstr^m, Jenny

Karl

LIST OF PARTICIPANTS & CE INSTRUCTORS Seattle JSM 2015

Name	Session	Name	Session	Name	Session	Name	Session
Hill, Holly A.	35, 77, 493	Hong, Hwanhee	477	Hu, Jianjun	607	Huang, Yuan	504
Hill, Jennifer	469, 691	Hong, Hyokyoung	156, 344	Hu, Jianying	308, 377	Huang, Yunda	341
Hill, Ryan A.	521	Hong, Shengyan	550	Hu, Jie Kate	483	Huang, Zijian	181
Hille, Darcy	565	Hong, Yili	200	Hu, Jingchen	79, 484	Hubbard, Alan	138, 308, 377
Hillis, Stephen	500	Hooker, Giles	328, CE_11C	Hu, Juan	687	Hubbard, Rebecca	168, 407
Himelein, Kristen	679	Hooks, Tisha	143	Hu, Kuolong	44	Hudgens, Michael	33
Hinton, Alice	38	Hooper, Brittney	693	Hu, Liangyuan	122	Hudson, Marie	356
Hirsch, lan	658	Hooten, Mevin	91, 247, 302,	Hu, Mingxiu	44, 633	Hudson, Nathaniel	552
Hirsch, Jana A.	76	, .	471, 646, 675	Hu, Nan	419	Huerta, Gabriel	43
Hitchcock, David	421,685	H [^] rmann, Siegfried	286, 476	Hu, Shaohua	445	Hughes, Art	411,682
Hitczenko, Marcin	21	Horn, Paul	83	Hu, Tao	193	Hughes, James P.	644
Hitt, Brianna	256	Horne, Amelia Dale	118	Hu, Tianle	144	Hughes, John	524
Hitt, Lucas	108	Hornstein, Michael	651	Hu, Wenhao	196	Hughes, Sarah	679
Ho, Chih-Hsiang	602	Horton, Kenneth	175, 271	Hu, X. Joan	653	Humphrey, Patricia	95, 96, 213,
Ho, Lam	73	Horton, Nicholas	12, 506, 580	Hu, Xiaofei	617,658		276, 389,
Ho, Martin	531,620	Horvath, Steve	248	Hu, Yanging	657		404, 456, 572
Ho, Nhat Pham Minh	262	Hoshino, Takahiro	532, 537	Hu, Yi-Juan	291	Hung, H.M. James	285, 577
Ho, Shuyen	372,659	Hosking, Jonathan	432	Hu, Yingjie	128, 202	Hung, Ying	501
Ho, Yu-Yun	86	Hosmer, David W.	73	Hu, Yiran	368	Hunsberger, Sally	363
	59			Hu, Yue	53	Hunter, David R.	
Hoaglin, David		Hossain, Md Jobayer	315 37				289, 326, 614
Hobbs, Brian	13, 16, 149,	Hossain, Mohammad	57	Hu, Yue-Qing	254	Huo, Zhiguang	253
	288, 592	Zakir	250 272	Hua, Chen	256	Hurvich, Clifford	242
Hobbs, Jonathan	24	Hou, Kevin	259, 372	Hua, Steven Y.	659	Hurwitz, Shelley	187
Hobert, James P.	133	Hou, Peijie	652	Hua, Wen-Yu	170	Huser, Raphael	496, 591
Hochberg, Marc C.	520	Hou, Xiaoli	609	Hua, Zhaowei	633	Hutchinson, John	40
Hockey, Hans	503	Hougaard, Philip	80, 319	Huang, Chao	375, 415	Huyck, Susan	617
Hocking, Toby	158	Hough, Richard	536	Huang, Chien-Min	536	Huynh, Dat	611
Hodges, James	59, 122, 583	House, Leanna	29, 456, 686	Huang, Chiung-Yu	117, 364,	Huynh, Minh	246
Hoegh, Andrew	184, 686	Houwing-	359, 661		588, 641, 672	Huzurbazar, Aparna	146
Hofer, Eduard	303	Duistermaat, Jeanine		Huang, Chunfeng	314	Hwang, Dar Shong	372
Hoff, Peter	178, 289	Hovey, Peter	267	Huang, Haiyan	105	Hwang, Jimmy	145
Hoffer, Tom	444	Howard, Annie Green	136	Huang, Hanwen	36, 365	Hwang, Kai	170
Hoffman, F. Owen	303	Howard, Marylesa	146	Huang, Hsin-Cheng	41, 468	Hwang, Wen-Han	139
Hoffman, Owen	303	Howells, Thomas	169	Huang, Huang	314, 687	Hwang, YoungDeok	414
Hoffman, Risa	246	Howing-Duistermaat,	394	Huang, Huei-Chung	555	Hydorn, Debra	238
Hoffmann, Raymond	442	Jeanine		Huang, Hui	48, 297	Hylton, Kim	34
Hofmann, Heike	308, 377, 432	Hoynes, Hilary	57	Huang, Janel	596	Hyndman, Rob J.	181
Hogan, Howard R.	665	Hshieh, Paul	372, 693	Huang, Jian	696	Hyrien, Ollivier	527
Hogan, Joseph	122	Hsiao, Chin-Fu	699	Huang, Jianhua	31, 181, 288,	Hyslop, Terry	681
Hogue, Carma R.	163	Hsiao, Chuhsing Kate	558		309, 335, 378	Hyun, Jung Won	375
Hohman, Elizabeth	370	Hsiao, Wei-Cheng	193	Huang, Jiayu	359	Hyun, Noorie	641
Leeds	0.0	Hsieh, Fu-Chi	269	Huang, Jie	345	Hyun, Saang Yoon	193
Hokayem, Charles	580	Hsieh, Matilda	353, 449	Huang, Jing	693	lachan, Ronaldo	250
Holan, Scott H.	114, 150, 576	Hsieh, Ping-Hung	654	Huang, Jing	319	lannone, Basil	687
Holbrook, Joseph	688	Hsieh, Shu-Hui	689	Huang, Lin	673	lasonos, Alexia	153
Holcomb, John	499	Hsu, Chih-Yuan	610	Huang, Liping	144	Ibrahim, Joseph	249, 253,
Holden, Richard J.	245	Hsu, Chiu-Hsieh	506	Huang, Li-Shan	527, 607	ibranini, Joseph	375, 464, 583
Holder, Tommy	605	Hsu, Chyi-Hung	372	Huang, Mei Ling		Ibrahim, Joseph	139, CE_13C
				5. 5	142		
Holford, Theodore	48, 182, 702	Hsu, Fang-Chi	651	Huang, Na	650	Ibrahimou, Boubakari	424
Holland, Mark D.	596	Hsu, Jason	86, 526	Huang, Po-Yu	658	Im, Hae Kyung	428
Holliday, Katelyn	194	Hsu, Jin-Wen	418	Huang, Rebecca	555	Imai, Kosuke	469
Holloman,	352	Hsu, Joanne	689	Huang, Shuang	175, 271, 428	Imaizumi, Masaaki	262
Christopher		Hsu, Ken-Ning	610	Huang, Songqiao	685	Imbens, Guido	525
Holmes, Chris	395	Hsu, Li	661	Huang, Tzu-Jung	697	Imon, Rahmatullah	643, 654
Holmes, Susan	671	Hsu, Margaretha	436	Huang, Weichun	427	Shams	
Holmgren, Eric	406	Hsu, Nan-Jung	131	Huang, Wei-Min	418	Inan, Gul	189
Holt, James B.	690	Hsu, Valerie	338	Huang, Whitney	32, 687	Inclan, Carla	698
Holtan, Marius	41	Hsu, Wei-Wen	193	Huang, Xianzheng	74	Ingraham Lopresto,	129, 203
Holzaepfel, Aaron	501	Hsu, Yanzhi	639	Huang, Xin	86	Bailey C.	
Holzhauer, Bjoern	699	Hu, Chengcheng	175, 271	Huang, Xin	550	Ingram, Deborah	362
Homering, Martin	372	Hu, Feifang	42, 592, 635	Huang, Xuelin	520, 588, 616	Injamuri, Sahitya	193
Honda, Toshio	625	Hu, Fengjiao	540	Huang, Yen-Tsung	61, CE_06C	Inoue, Lurdes	301, 322
Honerkamp-Smith,	117	Hu, Guanyu	487, 562	Huang, Yifan	633	lonita-Laza, Iuliana	55, 254
Gordon		Hu, Hao	552	Huang, Yijian	10, 86, 344	losif, Ana Maria	265
Hong, Chuan	59, 407, 499	Hu, Jianhua	288, 353,	Huang, Ying	153, 341, 428	lpsen, Ilse C.F.	17
Hong, Guanglei	64		449, 543, 635	Huang, Yisong	497	Irie, Kaoru	395, 685
J,			.,,	,			,

JSM 2015 Seattle LIST OF PARTICIPANTS & CE INSTRUCTORS

Name	Session	Name	Session	Name	Session	Name	Session
Irimata, Kyle	175, 271	Jeong, Jaesik	42	Johnsen, David C.	554	Justice, Nicola	40
Irony, Telba		Jeste, Shafali	470	Johnson, Alicia	524	Kabaila, Paul	490
Irvine, John	308, 377	Jeung, Eunjoo	444	Johnson, Barry	134	Kachman, Stephen	365
Irvine, Kathryn		Jewell, Nicholas P.	14, 80, 159	Johnson, Bradley	418	Kadane, Joseph B.	147, 510
lscoe, lan	373	Jeyarajah, Jenny	35	Johnson, Christopher	554	Kafle, Ram C.	136, 315
Ishida, Eiji	325	Jezorwski, John	42	Johnson, Dallas	405	Kaiser, Mark	264
Islam, Khairul	613	Jhong, Jae-Hwan	196	Johnson, David	57	Kakamu, Kazuhiko	373
Islas-Camargo,	488, 563	Jhuang, An-Ting	418	Johnson, Devin	247, 675	Kalbfleisch, John D.	308, 377,
Alejandro		Ji, Hao	267, 328	Johnson, Elizabeth	487, 562		398, 544
Isom, S. Clay	353, 449	Ji, Hongkai	9, 408	Johnson, Faye M.	86	Kali, Jennifer	34
lto, Masanori	657	Ji, Pengsheng	573	Johnson, Glenn	443	Kalicin, Sarah	255, 485
Ito, Shunsuke	38	Ji, Tieming	429	Johnson, Harry Dean	352	Kallitsis, Michael	547
Itzcovich, Norberto	245	Ji, Xinyao	610	Johnson, Kory	434	Kaluzny, Stephen	84, 696
Ivanescu, Andrada	650	Ji, Yuan	51, 123, 133,	Johnson, Laura Lee	417, 531	Kamakura, Toshinari	39
Iwasaki, Manabu	193		229	Johnson, Lynelle	308, 377	Kamarianakis, Yiannis	310
Iwase, Kosei	264	Ji, Yuan	149, 668	Johnson, Maggie	646	Kane, Michael	260
lyengar, Satish	353, 449, 653	Ji, Zhanglong	125	Johnson, Paul	146	Kanefuji, Koji	264
lyer, Hari	287	Jia, Cheng	320	Johnson, Terri	620	Kang, Chaeryon	420
lyer, Vishwanath	325	Jia, Gang	615	Johnson, Timothy D.	149	Kang, Emily L.	314, 424, 687
Izenman, Alan	258	Jia, Jia	372	Johnson, Valen E.	19, 244, 305,	Kang, Huining	193
Izmirli, Ilhan	185	Jia, Shengji	18		371	Kang, Hyeon-Ah	445, 692
Izumi, Shizue	697	Jia, Yanan	116, 492	Johnson, Wesley O.	235, 668	Kang, Hyunseung	33
Izurieta, Hector	364	Jiang, Bei	356	Johnson, William	193, 497, 544	Kang, Jian	26, 349, 360,
Jackson, Charles	43	Jiang, Bei	243, 623	Johnston, Carl	434	-	421, 481,
Jackson, Christian D.	541	Jiang, Bo	19	Johnston, Elgin	256		604, 644
Jackson, Michael	250	Jiang, Depeng	495	Johnston, Patrick	193	Kang, Jian	371
Jacob, Pierre Etienne	52	Jiang, Duo	18, 55, 353,	Johnstone, lain	336	Kang, John	88
Jacobs, Jon	61	5,	449	Jona-Lasinio,	182	Kang, Le	193
Jager, Katie	487, 562	Jiang, Fei	473	Giovanna		Kang, Shan	506
Jager, Leah		Jiang, Han	71	Jones, Byron	191, CE_08C	Kang, Suhyun	36
Jajosky, Ruth	30	Jiang, Honghua	505	Jones, Carrie	488, 563	Kang, Xinyu	432
Jakubek, David		Jiang, Jiming	226, 662	Jones, Cathy	444	Kankam, Kwame	321
James, Addison Dolin	90	Jiang, Nan	660	Jones, David	83, 255	Kanki, Phyllis	122
James, David A.		Jiang, Qi	122, 324,	Jones, Galin	244, 463, 502	Kannan, Nandini	298
James, Gareth	436		399, 658	Jones, Khair	647	Kao, Tzu-Cheg	296
James, Thomas R.	267	Jiang, Qi	60	Jones, M.C.	180	Kao, Wen-Hsin	558
Jamroz, Benjamin		Jiang, Qi	298	Jones, Michael P.	540	Kapelner, Adam	229
Jana, Kaushik	491	Jiang, Runchao	25	Jones, Thomas	190	Kaplan, Andrea	306, 545
Janes, Holly		Jiang, Songtao	121, 188	Jong, Yi-Kuan	612	Kaplan, Jennifer	443
Jang, Donsig	605	Jiang, Thomas	534	Jonker, Nicole	21	Kappedal, Ryan	488, 563
Jang, Woncheol		Jiang, Wenhua	119	Jonsson Funk,	67	Kappeler, Christian	372
Jang, Woo Sung	498	Jiang, Wenyu	62, 195	Michele		Kapphahn,	39, 142
Janicki, Ryan		Jiang, Yu	291	Joo, Seang-Hwane	691	Kristopher	,
Jans, Matt	445	Jiang, Yu	84, 357	Jordan, Michael	54, 622	Kapur, Kush	243
Jansson, Ingegerd		Jiang, Yuan	18, 175, 271,	Josefsson, Maria	174, 270	Kapur, Nicholas	487, 562
Janszen, Derek	437		673	Joseph, Antony	154	Karabatsos, George	59
Jara, Alejandro	619	Jiang, Yunxuan	651	Joseph, V. Roshan	501	Karagiannis, Georgios	182, 502
Jarman, Kristin H.		Jiang, Zhen	693	Joshi, Adarsh	406	Karalus, Noel	503
Jarmin, Ron S.	542, 682	Jiao, Juhui James	544	Josserand, Etienne	309, 378	Karmakar, Moumita	41
Jasti, Srichand		Jin, Bo	85, 372, 505	Joutz, Frederick	23	Karmaus, Wilfried	198
Javanmard, Adel	465	Jin, Chan	183	Jovanovic, Borko D.	428	Karnes, Jeffrey	555
Javanmard, Adel		Jin, Ick Hoon	644	Joyce, Anna	689	Karr, Alan F.	115
Jayaraj, Augustus	689	Jin, Jiashun	190, 465, 573	Ju, Hyunsu	503	Karrer, Brian	525
Jayaram, Lata		Jin, Lei	497	Juan, Hung-Hui	131	Karrison, Theodore	699, 702
Jayawardhana,	404, 612	Jin, Shaobo	252	Judkins, David	189	Karuri, Stella	647
Ananda		Jin, Yuying	333	Julious, Steven A.	259, 372	Kasala,	309, 378
Jeffers, Caprichia	604	Jin, Zhezhen	347, 473	Jullion, Astrid	86	Subramanyam	505,570
Jeffers, Robert		Jo, Booil	469	Jumbe, Shasha	678	Kashin, Konstantin	691
Jeffries, Robin	166, 443	Jo, Seongil	263	Jun, Mikyoung	48, 89, 91,	Kashyap, Vinay L.	335
Jemielita, Thomas		Joffe, Marshall	401	Jun, Mikyoung	48, 89, 91, 129, 203	Kasibhatla, Prasad S.	591
Jenkins, Brenda		Johannesson, Gardar	602	Jun, Mikyoung	494	Kass, Robert	261, 282, 512
JETIKITIS, DIETIUd	435	Johansen, Adam	463, 512		494	Kassekert, Tony	201, 282, 512
lonking Cathy	363	Jonansen, Audin	405,512	Jung, Sungkyu			
Jenkins, Cathy	184 220 242	Michael		lung Voongung		Katonka Natallia V	
Jensen, Shane T.		Michael	400	Jung, Yoonsung	197	Katenka, Natallia V. Katki Hormuzd	222
	280, 329	Michael John, Majnu Johndrow, James	402 410	Jung, Yoonsung Junker, Brian Jupiter, Daniel	441 554	Katenka, Natallia V. Katki, Hormuzd Kato, Kengo	641 331

LIST OF PARTICIPANTS & CE INSTRUCTORS Seattle JSM 2015

Name	Session	Name	Session	Name	Session	Name	Session
Katzfuss, Matthias	24, 89, 342	Kim, Arlene Kyoung	218, 650	Kleiber, William	6, 17	Koprowicz, Kent	372, 617
Kaufeld, Kimberly	646	Hee		Klein, Martin	163, 423	Kopylev, Leonid	269
Kaufman, Cari	6	Kim, Dongsoo	264	Klein, Roger	493	Kordzakhia, George	325
Kaul, Abhishek	528	Kim, Dong-Yun	610	Klesges, Bob	175, 271	Korkmaz, Gizem	488, 563
Kaur, Amarjot	680	Kim, Doo Young	38	Kley, Tobias	518	Kornak, John	360
Kawahara, Takuya	259	Kim, Eun Sook	129, 203, 691	Klinglmueller, Florian	526	Kornbau, Michael	163
Kawakubo, Yuki	444	Kim, Grace Hyun	700	Klipp, Angela	250	Kornblum, Megan	418
Kawasaki, Yohei	263, 552	Kim, Hang	478, 640	Kluberg, Sheryl	397	Korthauer, Keegan	343
Kawasaki, Yoshinori	373	Kim, Hea-jung	263	Kluetz, Paul	531	Kosel, Alison	262
Kay, Kenneth	128, 202	Kim, Hwasoon	616	Kluetz, Paul	145	Koski, Jennifer L.	683
Kay, Lisa	443	Kim, Inyoung	135, 180,	Knickmeyer, Rebecca	26	Koslovsky, Matthew	492
Kaye, David	510		326, 601, 608	С.		Kosorok, Michael	46, 393, 431
Kazor, Karen	264	Kim, Jae-kwang	135, 167,	Knowles, David A.	4	Kostis, John	372
Ke, Chunlei	324		445, 580, 624	Knowles, L. Lacey	354, 450	Kostov, Svetoslav	198
Ke, Zheng Tracy	465, 573	Kim, Janet S.	528	Knowlton, Zachary	487, 562	Kotamarthi, Rao	89
Keehan, Michael	557	Kim, Jessica	44	Knutson, Jeremy	409	Kotanko, Peter	346
Keele, Luke	64, 493	Kim, Jibum	445	Ko, Chia-Wen	145, 259	Kotnik, Kacie	552
Keeter, Scott	34	Kim, Jinheum	80	Ko, Daijin	146	Kott, Phil	137, 167
Keich, Uri	9	Kim, Jinsu	511	Ko, Jinnie	86	Kou, Samuel	502, 629
Keiding, Niels	466	Kim, Jong-Min	197, 264, 503	Ko, Kyungduk	489	Kounaves, Samuel P.	83
Kejriwal, Mohitosh	70	Kim, Jongphil	88	Kobayashi, Genya	373, 532	Kovalchik, Stephanie	22
Kelcey, Ben	632	Kim, Junghi	350	Kobe, Rich	396	Kovtun, Vladimir	242
Keles, Sunduz	105, 695	Kim, Kyoungmi	193	Kobie, Julie	540	Kowal, Daniel	576
Keller, Andrew	77, 516	Kim, KyungMann	193, 474	Koch, Gary	192, 285	Kowalski, Donna L.	300
Keller, Joshua	602	Kim, KyungMi	444	Kocherginsky, Masha	699	Kowalski, Jeanne	353, 449
Keller, Sallie	488, 563	Kim, Kyungsook	693	Kociuba, Mary	415	Kozey-Keadle, Sarah	236, 299
Kelley, George	442	Kim, Mimi	598	Koehler, James	582	Krachey, Elizabeth	357
Kelley, Jennifer	679	Kim, Mi-Ok	156, 344	Koehn, Hans-	152	Kraft, Peter	540
Kelly, Maureen	445	Kim, Moosup	132	Friedrich		Krafty, Robert	421
Kemmer, Phebe	604	Kim, Peter T.	625	Koenig, Kevin	645	Krakow, Elizabeth	25
Kendall, Wilfrid S.	512	Kim, Sang II	133	Koenker, Roger	283	Krall, Jenna	603
Kendziorski, Christina	343, 418, 555	Kim, Sehee	346	Koepke, Amanda	174, 270	Kramer, Katherine	554
Kennedy, Courtney	34	Kim, Seongho	132	Koepke, Hoyt	488, 563	W.O.	
Kennedy, Edward	33	Kim, Seong-Tae	489	Koestler, Devin C.	487, 562	Kraska, Marie	57,667
Kennedy, Giulia C.	693	Kim, Seonjin	156	Koh, William	700	Kratzke, Diem-Tran	68
Kennickell, Arthur	134	Kim, Song-Hee Hailey	113	Koh, Yew-Meng	179	Krause, Richard	117
Kent, Brian P.	258	Kim, SoYoung	428	Koike, Yuta	141	Krebsbach, Craig	374
Kenward, Michael G.	523	Kim, Steven	337	Kokoszka, Piotr	135	Kreider, Scott	37
Keosayian, Diana	487, 562	Kim, Stuart	130	Kolaczyk, Eric	249, 289,	Krenzke, Thomas	411
Kerby, April	143	Kim, Su Yeon	693		326, 432	Kretschmann, David	255
Kerns, Lucy	199	Kim, Sun Ah	359	Kolar, Mladen	31	Kreuter, Frauke	115, 215, 426
Kerr, David	372, 474, 617	Kim, Sun Woong	250	Kolassa, John E.	307	Krieger, Nancy	38
Kertesz-Farkas, Attila	9	Kim, SungHwan	168	Kolenikov, Stanislav	34, 522	Krischer, Jeffrey	420
Keshavarz	602	Kim, Sungjin	372	Kolesnyk, Petro	218	Krishnamoorthy,	613,660
Shenastaghi, Hossein		Kim, Sungmin	230	Kollath, Jeff	366	Kalimuthu	
Kessler, Dave	CE_34T	Kimes, Patrick	614	Kolm, G.	174, 270	Kromrey, Jeffrey	441, 691
Kessler, Ronald	296	Kincaid, Chuck	388, 517	Komo, Scott	531	Krotki, Karol	445
Ketchum, Jessica	39	Kincaid, Kristi	40	Kon, Mark	614	Krut, Christopher	91, 264
Kettenring, Jon	14	Kincaid, Thomas M.	521	Kondo, Yumi	193	Kryscio, Richard J.	3, 174, 264,
Keys, Kevin	695	King, Adam	601	Kone, Bazoumana	247		270, 554, 577
Khachatryan, Davit	408	King, David	355	Kong, Dehan	181, 249, 288	Krystal, John H.	300
Khan, Tareq F.	142	King, Eileen C.	223	Kong, Linglong	131, 165, 623	Kshirsagar, Onkar	425
Khanna, Sadhvi	325	King, Karen	690	Kong, Shengchun	7, 544	Ku, Hung-Chih	350
Khanna, Tarun	542	King, Rosie	494	Kong, Yinfei	309, 378	Kuang, Haijiang	143
Khare, Kshitij	313, 689	King, Susan	251	Konicki, Scott	516	Kubatko, Laura	130, 292, 594
Khare, Meena	35, 541	Kinney, Satkartar	403, 478, 640	Konietschke, Frank	497	Kubokawa, Tatsuya	444, 445
Khavari, Sepideh	353, 449	Kirby, Russel S.	116	Konikoff, Jacob	28, 76	Kuhnert, Petra	182
Khin, Ni A.	577	Kirchner, Antje	63	Konomi, Bledar	179, 182, 502	Kuk, Deborah	549
Khuri, Fadlo	353, 449	Kirchner, Antje D.	63	Konty, Kevin	637	Kulasekera,	262, 497
Kidwell, Kelley	664	Kirk, Jennifer	540	Konvalina, John	257	Karunarathna	
McLain		Kirkwood, Katherine	353, 449	Konz, John	462	Kulkarni, Madhura	552
Kiguchi, Ryo	538	Kitada, Heather	445	Koo, Bonyong	444	Kulkarni,	295, 505, 664
Kilaru, Rakhi	595	Kittelson, John	138	Koo, Ja-Yong	196	Pandurang M.	
Killiany, Ronald J.	249	Kitts, Brendan	11	Kooperberg, Charles	106, 653	Kulminski, Alexander	648
						Kumar, Arun	261
Killick, Rebecca	329	Klasnja, Predrag	319	Koopmeiners, Joe	13, 633	Rumal, Alum	201

JSM 2015 Seattle LIST OF PARTICIPANTS & CE INSTRUCTORS

Name	Session	Name	Session	Name	Session	Name	Session
Kundu, Suprateek	26, 244	Lange, Kenneth	695	Lee, JungAe	184	Levina, Elizaveta	53, 87, 309,
Kunihama, Tsuyoshi	619	Lange, Markus Reiner	191	Lee, Kang Bok	430	,	378, 548
Kunz, Lauren	610	Langlois, Peter	647	Lee, Kerry	417		655, 670
Kunz, M. Ross	309, 378	Langrock, Roland	332	Lee, Kevin	614	Levine, Richard	256
Kuo, Chia-Ling	648	Langton, Lynn	426, 445, 649	Lee, Kiahm	601	Levitan, Bennett	620
Kuo, Lynn	511	Lapidus, Jodi	61,608	Lee, Kuang-Yao	548	Levy, Martin	553
Kuo, Yong-fang	649	Larchuk, Todd	322	Lee, Kwonsang	181	Levy, Michael	554
Kuo, Yong-Fang	554	Larocque, Denis	262, 369, 656	Lee, Kyu Ha	543	Levy, Ronald	511
Kupfer, David	653	Larrivee, Sandra	193	Lee, Meesook	613	Lewin, David	577
Kupresanin, Ana	267	Larsen, Michael	112, 163,	Lee, Mei-Ling Ting	117, 484, 520	Lewinger, Juan Pablo	433
Kurada, Raghavendra	491		516, 542, 649	Lee, MinJae	498	Lewis, Paul O.	511
Kurtek, Sebastian	418	Larson, Martin G.	428	Lee, Misun	657	Li, Haojie	496
Kutner, Michael	353, 405, 449	Latif, A.H.M. Mahbub	37	Lee, Myung Hee	190	Li, Ang	600
Kuzel, Timothy M.	428	Lauger, Amy	411, 423	Lee, Philip	426, 445	Li, Ben	350
Kuzmak, Barbara R.	323	Laurie, Cathy	648	Lee, Reginald	691	Li, Bing	43, 73, 124
Kuznetsova, Olga M.	635	Laurienti, Paul	415	Lee, Sandra	584	, - 5	434, 548
Kwagyan, John	37, 187, 653	LaVange, Lisa	295	Lee, Seonjoo	481	Li, Bo	332, 396
Kwessi, Eddy	318	Lavori, Phil	469	Lee, Seunggeun	5, 248, 433	Li, Bo	692
Kwok, Richard K.	354, 450, 603	Law, Gordon	368	Lee, Shen-Ming	139, 689	Li, Chi-Rong	269, 446
Kwon, Deukwoo	303	Lawley, Ernest	137, 422	Lee, Shin-Jung	593	Li, Chun	80, 175, 271
Kwon, Jaimyoung	41	Lawrence, Michael	84	Lee, Shiowjen	659	Li, Chung-l	145
Kwon, Soohyun	83, 264	Lawson, Andrew B.	48, 116, 177,	Lee, Stephen Man	71	Li, Cong	5
Kwon, Yongchan	167	Lawson, Andrew D.	-40, 110, 177, 644	Sing	7.1	Li, Dan	608
Laake, Jeff		Lawson, Kevin	615	Lee, Sung	434	Li, Dan	68
	675	Lawson, Revin	494	Lee, Sun-Young	250	Li, Daoji	309, 378
Lababidi, Samir	85						
LaBarr, Aric	486	Lazar, Nicole A.	26, 170, 249,	Lee, Tae Wook	132	Li, Dayong	420 522
Laber, Eric	25, 46, 64,	La Davia Maria	375	Lee, Thomas C.M.	400, 553	Li, Dongmei	429, 533
	153, 159,	Le Pape, Marc	533	Lee, Wonyul	20	Li, Fan	252
	383, 552,	Le Teuff, Gwenael	363	Lee, Yoonkyung	698	Li, Gang	608, 697
	595, 702	Le, Can	87	Lee, Yuen Yi	38	Li, Gen	31
achin, John M.	474	Le, Huiling	421,650	Leeb, Hannes	178, 490, 600	Li, Gerry	615
Lachos, Victor	187	Le, Laura J.	323	Leek, Jeff	487, 562	Li, Han P.	332
Lafferty, John	2, 622	Le, Nhu	247	Leek, Jeffrey T.	294, 343, 408	Li, Haocheng	299
LaFleur, Bonnie	CE_42P,	Le, Tri	354, 450	Lefante, John J.	262	Li, Haocheng	236
	CE_42P	Leacy, Finbarr P.	605	Lefebvre, Genevieve	330	Li, Hongying	36
LaFrance, John	63	Leaderer, Brian	182	Leff, Jonathan W.	552	Li, Hongzhe	5, 254, 540
Lagazio, Corrado	116	LeBlanc, Michael	51, 138, 312	Legler, Julie	575		548, 651, 671
Lahiri, Soumendra	91	LeClere, Felicia	676	Lei, Huitian	41	Li, Housen	161
Lahiri, Soumi	664	LeDell, Erin	322	Lei, Jing	490	Li, Hua	546
Lai, Huichuan J.	344, 672	Lederer, David	122	Lei, Yang	357	Li, Huaixiang	30
Lai, Randy C.S.	400	Lee, Ann	335	Leibowitz, Scott G.	521	Li, Jane	411
Lai, Yi-Hsuan	699	Lee, Bu Hyoung	489	Leichtman, Alan	308, 377	Li, Jia	554
Laird, Glen	260	Lee, Carl	312	Leman, Scotland	184, 365,	Li, Jiahui	368
Lakshminarayanan,	307	Lee, Cheonsig	689		456, 686	Li, Jialiang	574
Mani		Lee, Cheon-Sig	689	Lemieux, Thomas	583	Li, Jialiang	117
Lalonde, Trent L.	82, 174, 270	Lee, Chiu-Yen	536	Lemons, Marlow	411, 423	Li, Jiang	260
Lam, Kwok Fai	193	Lee, Chung Eun	489	Lencz, Todd	402	Li, JiaoJiao	63
Lam, Peter	121, 500	Lee, Connie	233	Lendle, Sam	227	Li, Jiaqi	493, 702
Lam, Raymond	368	Lee, Daniel	511	Lenis, David	484	Li, Jingyi (Jessica)	19, 130
_amas, Andrea C.	137	Lee, David	616	Lenzi, Amanda	470	Li, Judy	15, 359, 372
_ambert, Gregory	315, 358,	Lee, Duncan	48, 75, 521	Leonard, Francois	614	Li, Jun	130
, ,	542, 691	Lee, Dung-Yang	555	Leon-Novelo, Luis	320	Li, Junfang	353, 449
.ambert, Jeffrey	138	Lee, Eun-Kyung	555	Leonov, Sergei	658	Li, Lexin	360, 407, 504
aMotte, Lynn Roy	353, 449	Lee, Eva	293	Lerch, Michael	171	Li, Li	264
ampe, Margaret A.	177	Lee, GyuWon	293 83, 264	Leroux, Brian	544	Li, Lie (Nathan)	25
an, Gordon	505	Lee, Ha-na	250	Lesser, Virginia	90, 445, 682	Li, Lie (Nathan)	41
.an, Shiwei	89	Lee, Herbert	250 69	. 5			553
				Leung, Andrew	318, 614	Li, Liubo	
ancaster, Laura	140	Lee, J. Jack	86, 592	Leung, Denis	347	Li, Meijuan	406, 596
ancaster, Mark	552	Lee, Jaechoul	322	Heng-Yan	254 450	Li, Meng	42
Landes, Reid	320, 554	Lee, James	372	Leung, Dennis	354, 450	Li, Ming	162
andgraf, Andrew	698	Lee, Jason	258	Leung, Li	621	Li, Mingfei	173
andis, J. Richard	598	Lee, Ji-Hyun	193	Levant, Shaleah	358	Li, Mingyao	320
Landsittel, Douglas P.	227	Lee, Jinae	375	Levi, Micha	372	Li, Pengfei	18
_ane, Julia	115, 413	Lee, Joseph	103, 321	Levi, Michael D.	108	Li, Phillip	354, 450
Lanehart, Rheta	691	Lee, Juhee	149, 229, 668	Levin, Gregory	371	Li, Qian H.	417
	272		600				-

603

86

Li, Qianqiu

372

Lee, Julia (Jungwha)

Lang, Lixin

Name	Session	Name	Session	Name	Session	Name	Session
Li, Qin	333	Li, Zehang	492	Lin, Sherry	611	Liu, Grace	549, 616, 700
Li, Qing	172	Li, Zhaohai	188	Lin, Shili	55, 168, 254,	Liu, Guohui	44,616
Li, Qing	533	Li, Zhaoyuan	43		350, 609	Liu, Haibo	193
Li, Qingyang	375	Li, Zheng	353, 449	Lin, Shiow-Ing	536	Liu, Haiyan	355
Li, Qiwei	601	Li, Zheng	696	Lin, Tong	193	Liu, Han	31, 258, 287,
Li, Quanlin	372, 658	Li, Zhou	360	Lin, Tsai-Yu	269, 446		311, 326,
Li, Quefeng	258, 372	Li, Zhouxin	589	Lin, Wei	548		331,656
Li, Qunhua	124, 175,	Li, Ziliang	680	Lin, Xihong	248, 291,	Liu, Han	87
	271, 543	Li, Zilin	433, 648		309, 359,	Liu, Honghu	183, 430
Li, Runze	90, 135, 336,	Liang, Chao-Kang	363		367, 378,	Liu, Hongmei	609
	504	Jason			433, 540,	Liu, Huayu	421
Li, Ruosha	283	Liang, Faming	131, 502,		584, 648,	Liu, Hung-Kung	694
Li, Shanshan	117		511,695		CE_06C	Liu, In-Lu	371
Li, Shaobo	656	Liang, Feng	123, 229, 306	Lin, Yi-Chun	494	Liu, Ivy	81
Li, Shaoyi	85	Liang, Hua	369, 470	Lin, Yong	45	Liu, Jingchen	152
Li, Shaoyu	193	Liang, Jason	333, 596	Lin, Yong	193	Liu, Jingyi	160
Li, Sherian Xu	554	Liang, Jiajuan	533	Lin, Yongheng	369	Liu, Juan	373
Li, Shi	145	Liang, Jiaxi	698	Lin, Yu-chieh	642, 679	Liu, Jun	499
Li, Shuo	427	Liang, Xuan	538	Lin, Yu-Jau	173, 660	Liu, Jun	312
Li, Siyu	700	Liang, Ye	685	Lin, Yunzhi	325	Liu, Jun S.	19, 609
Li, Sue	341	Liao, Chen-Tuo	533	Lindberg, David	69	Liu, Jung-Tzu	699
Li, Ta-Hsin	414, 489	Liao, Dan	77, 338	Lindborg, Stacy	103, 357,	Liu, Kaibo	329
Li, Tan	177, 695	Liao, Dandan	484	Rachelle	369, 403	Liu, Ke	194
Li, Tianxi	309, 378	Liao, Eileen	233	Lindon, Michael	229	Liu, Keli	339
Li, Tingting	372, 617	Liao, Jason	145, 549	Lindquist, Martin A.	110, 282,	Liu, Kenneth	88, 462
Li, Weili	495	Liao, Qiming	44		418, 469	Liu, Kevin	191
Li, Weiyu	650	Liao, Terry	121, 188	Lindsell, Christopher	598	Liu, Kevin	375
Li, Wen	372	Liao, Xiyue	74	Lindstr [°] m, Johan	89, 264, 355,	Liu, Kin-yat	327
Li, Wenqing	191	Liao, Yuan	334		538	Liu, Lan	67
Li, Xiang	473	Liberles, David	594	Lineback, Joanna	163	Liu, Lei	368
Li, Xiaochun	42, 631	Lidow, Nicholai	630	Ling, Pamela	605	Liu, Liang	594
Li, Xiaochun	488, 563	Liebhold, Andrew	75	Link, Bill	675	Liu, Lin	145
Li, Xiaoming	42	Liebner, Jeffrey	23	Linn, Kristin	162	Liu, Lingyun	232, CE_33T
Li, Xiaoming	300	Ligozio, Gregory	372	Lio, Yuhlong	173, 660	Liu, Linxi	692
Li, Xiaoou	79	Lijoi, Antonio	148, 273,	Lipkovich, Ilya	103, 285, 505	Liu, Lyrica	505
Li, Xiaoxue	183		452, 508, 663	Lipovetsky, Stan	537	Liu, Mengling	588
Li, Xiaoyun	62	Lill, Jennie	193	Lipshitz, Benjamin	6	Liu, Mingdong	648
Li, Xuemei	372	Lilly, Jonathan	83	Lira, Maruja	659	Liu, Nianjun	540
Li, Yan	100, 215,	Lilly, Kristin	309, 378	Lirette, Seth	590	Liu, Peng	130, 543
	299, 459,	Lim, Chae Young	17	Liseo, Brunero	112	Liu, Peng	694
	483, 484, 688	Lim, Pilar	577	Lisha, Nadra	605	Liu, Pengfei	589
Li, Yang	177	Lim, Pilar	577	Lisic, Jonathan	251, 538	Liu, Piaomu	499
Li, Yang	657	Lin, Alexander	308, 377	Litaker, Mark Stephen	75	Liu, Qi	80, 175, 271
Li, Yang	592	Lin, Chien-Tai	612	Lithio, Andrew	194	Liu, Qiang	258
Li, Yang	87	Lin, Chien-Wei	555	Little, Kristen M.	177	Liu, Qianying	260
Li, Yang	609	Lin, Chunfang	501	Little, Mark Peter	303	Liu, Qin	699
Li, Yanming	346, 398, 473	Lin, Danyu	168, 194,	Little, Roderick	129, 203,	Liu, Regina Y.	66, 339, 400
Li, Yatong	651		291, 416		290, 506,	Liu, Rong	380
Li, Yehua	135, 249,	Lin, Dennis	140, 542		CE_01C	Liu, Senmao	43
	297, 427, 696	Lin, Dong	284	Liu, Zhenqiu	697	Liu, Shen	346
Li, Yi	346, 473, 696	Lin, Feng-Chang	672	Liu, Aiyi	177, 363	Liu, Sherry	658
Li, Yihan	325, 701	Lin, Guang	182, 502	Liu, Bingchen	488, 563	Liu, Song	136, 652
Li, Yihan	577	Lin, Hui	440	Liu, Bo	28	Liu, Suyu	371
Li, Yimei	507	Lin, Hui-Yi	555, 658	Liu, Changlu	353, 449	Liu, Tzu-Hsin	612
Li, Yimei	375	Lin, Ja-An	249	Liu, Chaofeng	144	Liu, Weidong	475
Li, Ying	666	Lin, Jiahe	551	Liu, Charlie C.	551	Liu, Xialu	355
Li, Ying	34	Lin, Jianchang	44, 616	Liu, Chuanhai	339	Liu, Xiang	369
Li, Yingbo	123, 244	Lin, Junli	28	Liu, Dandan	3, 363	Liu, Xiaobin	136, 652
Li, Yingxing	71	Lin, Li-An	142, 353, 449	Liu, Daniel F.	128, 202	Liu, Xiaoxue	554
Li, Yisheng	629, 677, 701	Lin, Lifeng	59	Liu, Danping	523	Liu, Xijian	163
Li, Yuan	649	Lin, Lina	673	Liu, Dawei	357, 369	Liu, Xinhua	473
Li, Yuanzhang	369	Lin, Lizhen	289	Liu, Diane D.	86	Liu, Xiyuan	309, 378
Li, Yuanzhi	686	Lin, Luan	9	Liu, Fang	354, 423, 450	Liu, Xu	431
Li, Yun	5, 55	Lin, Nan	359	Liu, Fang	191, 435	Liu, Xuan	60
Li, Yun R.	540	Lin, Ruitao	546	Liu, Fangfang	130	Liu, Yang	302
Li, Yuping	44	Lin, Shao	554	Liu, Fei	193	Liu, Yang	124
				Liu, G. Frank			

Name	Session	Name	Session	Name	Session	Name	Session
Liu, Yang	439	Love-Myers, Kim	95, 405	Lystig, Theodore	345	Majumder, Mahbubul	257, 432
Liu, Yanning	577	Lovett, Ann	398	Lysy, Martin	236	Mak, Simon	501
Liu, Yanping	615	Low, Ronald	38	Lytras, Demetra	242, 409	Mak, Tak Kwan	373
Liu, Yi	526	Loyet, Kelly	437	Lyubchich,	154, 228	Makela, Susanna M.	351,637
Liu, Yi	116	Lu, Bo	122	Vyacheslav	131,220	Makhlouf, Fairouz	30
Liu, Yi	616	Lu, Chengxing	616	Ma, Changxing	136, 652	Makosso-Kallyth, Sun	537
Liu, Ying	73, 416	Lu, Cui	546	Ma, Fei	506	Makvandi, Monear	315
			131	Ma, Haijun		Malarek, Davod	315
Liu, Yu	74	Lu, Henry			122	,	
Liu, Yue	45, 368	Lu, Hua	690	Ma, Jennie Z.	193, 678	Malec, Donald	100, 263
Liu, Yufan	501	Lu, Junwei	31,656	Ma, Jing	434	Malinovsky, Yaakov	367
Liu, Yufeng	53, 126, 614	Lu, Kaifeng	192, 371	Ma, Jinhui	317	Malioutov, Dmitry	468
Liu, Yukun	347	Lu, Laura	121, 546	Ma, Ling	641	Malkani, Raja I.	541
Liu, Yuliang	553	Lu, Lu	104	Ma, Ping	181, 514	Mallawaarachchi,	82
Liu, Yulun	253	Lu, Miao	193	Ma, Pulong	687	Indika	
Liu, Yu-wen	536	Lu, Nelson	188	Ma, Qiao	605	Mallick, Himel	305
Liu, Zhenyu	134	Lu, Qing	248	Ma, Renjun	317	Mallik, Abhirup	655
Liu, Zhifa	84, 175, 271	Lu, Rong	505	Ma, Shuangge	87, 357	Mallinckrodt, Craig H.	290, 505
Liu, Zhonghua	291, 359	Lu, Tzu-Pin	81	Ma, Shujie	181, 503	Malloy, Elizabeth J.	443,610
Liu, Zhongkai	655	Lu, Wenbin	36, 431, 588,	Ma, Taylur	193	Malone,	. 12
Livsey, James	488, 563		651	Ma, Xiaomei	48, 702	Christopher J.	. –
Lix, Lisa	236	Lu, Wenbin	25	Ma, Xiaoye	253, 477	Mamoun,	440
Llop, Pamela	66	Lu, Wilson	299	Ma, Yan	68, 308, 377	Negmeldeen	440
		,					650
Lloro, Alicia	354, 450	Lu, Xi	407	Ma, Zongming	33, 180	Man, Michael	659
Lo, Joanne	264	Lu, Xuyang	608	Ma, Zongming	331	Manage, Ananda	439
Lobato, Ignacio	643	Lu, Ya-Hung	610	Maadooliat, Mehdi	662	Manatunga, Amita K.	81, 174, 270,
Localio, Russell	174, 270	Lu, Yuefeng	144	Maathuis, Marloes H.	109		356
Lochner, Kimberly	676	Lu, Yuefeng	144	Maca, Jeff	CE_14C	Mance, Steven	242
Lock Morgan, Kari	408	Lu, Zeng-Hua	70	Macaluso, Maurizio	136	Mancenido, Michelle	104
Lock, Amy B.	372	Lu, Zhaohua	26	Macchiavelli, Ra ⁻ I E.	175, 271	Mancuso, James	88
Lock, Eric	297	Lucas, Donald	264	MacEachern, Steven	210, 263,	Mandal, Abhyuday	634
Lock, Robin	366	Lucas, Lindsay M.	496	,	601,668	Mandel, Igor	425
Lockhart, Richard	702	Lucena, Brian	228	Machanavajjhala,	640	Mandel, Jan	314
Loeys, Tom	360	Luedtke, Alexander R.	402	Ashwin	010	Mandrekar, Jayawant	323
					262	Mandrekar,	
Loftus, Joshua	465	Lukanen, Elizabeth	358	MacKay, R. Jock	363		681,701
Loftus, Stephen	29	Lum, Kirsten	601,641	MacKenzie, Todd	10	Sumithra J.	
Loganathan, Sai	645	Lumley, Thomas	139, 299	Mackey, Lester	685	Maneesoonthorn,	686
Loh, Wei-Yin	338, 659,	Luna, Beatriz	170	Macklin, Eric	259	Worapree	
	CE_15C	Lundquist, Anders	174, 270	Maclaurin, Dougal	8	Mankad, Shawn	436, 552, 599
Lohr, Sharon	338, 426	Lunetta, Kathryn L.	428	MacMillan, Laurel	443	Manley, Yuting Wang	487, 562
Lok, Judith	319	Luo, Bin	555	MacQueen, Kate	251	Mann, Amar	245
London, Josh	247	Luo, Hao	647	Macri, Lucas	335	Mann, Charlotte	308, 377
Long, Dustin	248	Luo, Jiangtao	76	Madans, Jennifer	682	Mann, J. John	265
Long, James Patrick	335	Luo, June	201	Maddala, Tara	700	Mannshardt,	91, 264, 342
Long, Leann	141, 442	Luo, Lan	436	Madduri, Ravi	166	Elizabeth	
Long, Qi	244, 309,	Luo, Linda	699	Madigan, David	637	Manrique-Vallier,	478
Long, Qi	372, 378, 655	Luo, Ruiyan	434, 498, 552	Maganti, Lata	505	Daniel	
Longbotham, Roger		Luo, Sheng		Magirr, Dominic	232	Mansouri, Hossein	692
Longbounani, Roger	599,625,	Luo, sheng	80, 353, 449,	-		Mansoun, hossein Mao, Lu	416
1 1 - 1	CE_04C	1	608	Magyar, Andrew	435		
Longini, Ira M.	174, 270, 462	Luo, Tian	245	Francis		Mao, Xuejing	312
Loo, Geok Yan	520	Luo, Wei	43	Mah, Jeng	596	Mao, Xuezhou	507
Looney, Stephen	39, 183	Luo, Xi	89, 623	Mahallah, Rym	444	Maples, Jerry	634
Lopes, Miles	547	Luo, Xianghua	428	Mahmoud, Hamdy	135	Mar, Corinne M.	361
Lopez, Michael J.	316, 513	Luo, Xiaolong	62, 617	Mahnken, Jonathan	372	Marceau, Rachel	651
Lopez, Olivier	518	Luo, Zhehui	277, 356,	Mai, Yabing	658	Marchenko, Olga	206, 281,
Lopez-Pintado, Sara	674		383, 402,	Main, Joyce B.	366		380, 565
Lopman, Benjamin	192		457, 567	Maiti, Tapabrata	17, 310, 433,	Marchenko, Yulia	CE_36T
Lorenz, Tom	426	Lupo, Philip	647		528, 537	Marchese, Scott	431
Loresto, Figaro	554	Luttman, Aaron	146	Maitra, Ranjan	26, 415	Marchette, David	304, 397
Lothian, Jack	134	Ly, Thomas	44	Maity, Arnab	20, 519, 528	Marcy, Peter	69, 501
						Marder, Karen	662
Lott, Juanita Tamayo	667	Lyberg, Lars	679	Maity, Arnab	29		
Lou, Wenjie	554	Lyles, Robert H.	174, 270, 554	Majda, Andrew J.	524	Marder, Karen	473
Loughin, Thomas	369, CE_09C	Lyman, Stephen	68, 308, 377	Majumdar,	685	Mariano, Laura	308, 377
Louis, Thomas A.	13, 466, 584	Lynch, Gavin	325	Anandamayee		Marini, Marco	169
Love, Elizabeth	422	Lynch, Kevin	407	Majumdar,	71	Marion, Michael	132
Love, Tanzy	72, 297, 434	Lynch, Miranda	429	Subhabrata		Markatou, Marianthi	190, 614, 656
LOVE, IdilZy							

Name	Session	Name	Session	Name	Session	Name	Session
Markham, Tim	34	Mazur, Michael	146	McManus, Douglas	141	Michailidis, George	176, 326,
Markides, Kyriakos S.	649	Mbodj, Malick	550	McMichael, Joseph	35, 251, 606		429, 434,
Markovitz, Amanda	493	McAuliffe, Jon	72	McMullen, Edmund	188		502, 547, 551
Marmolejo-Ramos,	432	McCabe, Elizabeth L.	428	McNally, Richard	416	Micheas, Athanasios	264
Fernando		McCaffrey, Daniel F.	418, 477,	McNeil, Shelby	193	Michiels, Stefan	363
Marquette, Erica	163		632, CE_16C	McNerney, Megan E.	124	Miclaus, Kelci	595
Marriott, Paul	82, 318	McCann, Melinda H.	189, 262	McNulty, Erin	536	Middleton, Joel	691
Marron, James	178, 287, 614	McCarroll, James	296	McPeek, Mary Sara	18, 55	Mielke, Tobias	44, 658
Stephen		McCarthy, Daniel	184	McWeeney, Shannon	343	Mietlowski, William L.	506
Marshall, John	690	McClelland, Robyn	33	Mebane, David	501	Miglioretti, Diana	168
Narshall, Teresa A.	554	McClintock, Brett	675	Mecham, Dennis	353, 449	Mikheeva, Ani	471
Martin, Donald	189	Mcclintock, Scott	366	Mee, Robert	321	Mikkelsen, Mark E.	246
Martin, Jared	409	McClish, Donna K.	188	Meeker, William	298, 451, 612	Miles, Caleb	122
Martin, Ryan	400	McClure, David	640	Meekins, Brian	68, 137	Millar, Anne Michele	40
Martin, Steven	85, 372	McCollough, Cynthia	249	Meharenna, Ruth	536	Millard, Steven	11, 545
Martin, Tricia	554	McConnell, Allison	263	Mehrhoff, Jens	169	Miller, Darcy	114, 245
Martineau, Joseph A.	173	McConville, Kelly S.	238	Mehrotra, Devan	45, 86, 191,	Miller, David	170
Martinelli, Cori	488, 563	McCool, John	129, 203		300, 372,	Lawrence	44.2
Martinez, Pablo	541	McCormick, John	676		435, 505,	Miller, Donna	413
Martinez, Wendy	211, 304,	Christopher	110 400	Mohta Amita	700, CE_14C	Miller, Eric	362, 413
Aartinkova Datricia	387, 570, 593	McCormick, Tyler	410, 468,	Mehta, Amita	264, CE_29T	Miller, Eva Miller, Jackie	232, 380, 503
Martinkova, Patricia Martishius,	252 316	McCoy, Croy	492, 627, 637 418	Mehta, Chintan Mehta, Cyrus	604 232	Miller, Jackie Miller, Jeffrey	96 354, 450
Alexander L.	510	McCracken, Courtney	39	Mei, Yajun	329	Miller, Peter	354, 450 93
Martsynyuk, Yuliya	317	E.	59	Meijuan, Li	333	Miller, Philip	175, 271
Marx, David	247	L. McCue, Lee Ann	61	Meila, Marina	221, 488, 563	Miller, Stephen M.	1/3,2/1
Marzjarani, Morteza	108, 553	McCulloch, Charles	688	Meinshausen, Nicolai	221, 400, 505	Mills, Brian	513
Mascha, Edward	440	McCulloch, Robert E.	155	Meir, Amit	609	Milovic, Ivana	178
Aassam, Helene M.	626	McCullough, Thomas	135	Mejia, Amanda	162	Milton, Jacqueline	127
Massaro, Kimberly	366	McCutcheon, Allan	605	Mejia, Gloria C.	358	Min, Xiangjia	353, 449
Massie, Tammy	206, 680	McDaniel, Lee	407	Mejia, Jorge	599	Min, Xiaoyi	685
Massie, Tristan	549	McDermott, Cara L.	308, 377	Mekel-Bobrov, Nitzan	257,611	Minami, Mihoko	424, 538
Nateo, Zenaida	545	McDonald, James	419	Melnykov, Igor	297	Minato, Hiroaki	34
Mather, Frances	262	McDonald-Johnson,	242	Melnykov, Volodymyr		Minin, Vladimir	168, 174,
Mathew, Thomas	30, 658	Kathleen		Melo, Brian	263		270, 292, 594
Mathieu, Patrice	645	McDowell, Ian C.	313	Meloni, Seema	122	Minnier, Jessica	219
Mathlouthi, Walid	262	McDowell, Jennifer E.	26, 375	Mendez, Claudia	175, 271	Mintz, Paul	15
Nathur, Maya	39, 142	McElroy, Tucker	17, 169, 310	Mendoza, Maria C.B.	177	Miranda, Javier	640
Matise, Joe	676	Sprague		Meng, Xiao-Li	12, 255, 339,	Miranda, Roberto	499
Matloff, Norman	139	McFarling, Paula	256	3.	400	Miratrix, Luke W.	64,67
Maton, Pierre	337	McGarigle, Mary	188	Meng, Zhaoling	325	Mirzaei, Arash	241
Matsen, Frederick	354, 450	McGee, Daniel	315	Menis, Mikhail	364	Mishra, Kaushal	45, 701
Natsui, Shigeyuki	435	McGeeney, Kyley	34	Menninger, Holly L.	552	Mitani, Aya	39
Matsuyama, Yutaka	33, 136, 259	McGinnity, Kelly	370	Menon, Sandeep	85	Mitchel, Edward F.	554
Matteson, David S.	297, 310,	McGlaughlin, Alec	243	Mentnech, Renee	628	Mitchell, Colter	296
	481, 576,	McGrath, David	34, 250	Mercatanti, Andrea	252	Mitchell, Emily	174, 270, 554
	CE_05C	McGready, John	404	Mercer, Laina	48, 351	Mitchell, Laura	647
Matthews, Gregory J.	316	Mchugh, Caitlin	561	Merickel, John	38	Mitchell, Matthew	429
Natthews, Jessica	342	McHugh, Matthew	33	Merikangas, Kathleen	308, 377	Mitchell, Shira	120
Matthews, Michael	497	McIllece, Justin J.	169	Merl, Dan	258	Mitra, Amitava	430
Mauler, David J.	419	McInerney, David	32	Mermelstein, Robin	187, 475	Mitra, Animesh	438
Maurer, Willi	60, 372	McIntyre, McCall	590	Mermin, Jonathan	308, 377	Mitra, Nandita	10, 174, 270
Mauro, Christine	10	McIsaac, Michael	236	Mesenbrink, Peter	372		493
Aauromoustakos,	442	McKane, Patricia	428	Messer, Karen	617	Mitra, Priyam	416
Andy		McKane, Scott	188	Messner, Michael J.	341	Mitra, Ritwik	87
/laurya, Ashwini	311	McKay, Lisa	182	Meurer, John	497	Mittag, Nikolas	57
/laurya, Rohit	173	McKeague, lan	159, 697	Meyer, Bruce	57, 176	Mittereder, Felicitas	426
Naus, Adam	39	McKean, Stephen	364	Meyer, Karlene	254, 695	Mixson, Lori A.	505
/laWhinney,	174, 270	McKenna, Laura	423	Meyer, Mary	74, 218	Miyaoka, Etsuo	263, 552
amantha		McKenzie, John	545	Catherine		Miyata, Yoichi	354, 450
Nay, Susanne	138, 611	McKeown, Robert	688	Meyer, Robert	340	Miyazaki, Kei	537
Nayba, Oleg	608	McLachlan, Geoffrey	638	Mi, Zhibao	76	Mizera, Ivan	119, 13
Aayekawa, Shin-ichi	133	McLain, Alexander	193, 641	Miao, Hong	135	Mneimneh, Zeina	679
Mayer, Cristiana	285	McLaren, Christine E.	337	Miao, Weiwen	510	Mo, Qianxing	348
Maziarz, Marlena	128, 202	McLaughlin,	542	Miao, Zhuang	260	Mocko, Megan	240
Mazumdar,	382	Katherine		Michael, Semhar	442,638	Mockovak, William	445, 536

Name	Session	Name	Session	Name	Session	Name	Session
Modarres, Reza	613	Morganstein, David	272, 453	Murray, David M.	300	Neuhaus, John	688
Moerkerke, Beatrijs	128, 202,	Mori, Motomi	237	Murray, Jared S.	125	Neumann, Cedric	370
	360, 604	Moriarity, Chris	35, 541	Murray, Sharon	659	Newton, Michael	555, 581
Mohamed, Choukri	605	Morita, Satoshi	505	Murua, Alejandro	26, 638	Ng, Hon Keung Tony	173, 266
Mohammadi,	4	Moroz, Brian E.	303	Muschelli, John	128, 202	Ng, Marie	351
Abdolreza		Morris, Jeffrey	20, 354, 450,	Museteanu, Lavinia	173	Ng, Tie-Hua	372, 693
Mohammadi,	129, 203		585	Musgrove, Donald	524	Ng, Tsz	296
Siavoush		Morris, Darcy Steeg	409, 516	Muthukumarana,	357	Nghiem, Van T.	554
Mohan, Pradeep	621	Morris, Nathan	162, 402	Saman		Ngo, Long	75
Mohanty, Surya	368, 412, 505	Morris, Samuel	687	Muysers, Christoph	285	Ngo, Theresa	312
Mohd-Zaid, Fairul	504	Morris, Tracy	224, 418,	Mykland, Per A.	467, 509	Nguelifack, Brice	318
Mohr, Anna	263		487, 562	Myrick, Kelly	488, 563	Merlin	
Mojirsheibani, Majid	28	Morton, Katherine	606	Nadarajah, Saralees	491	Nguyen, Dao	133
Molenberghs, Geert	505, 523	Morton, Sally	227, 585	Nagaraja, H.N.	38	Nguyen, Hai	24, 687
Moller, Jesper	102	Mosaferi, Sepideh	606	Naifeh, James	296	Nguyen, Hoang Q.	337
Molshatzki, Noa	175, 271	Mottola, Justyne	142	Naik, Bhaven	621	Nguyen, MyNgoc	177
Molstad, Aaron	656	Moud, Kamyar	436	Nair, Rajesh	121	Nguyen, Thuan	226, 662
Moncrieft, Ashley	194	Mouksassi, Samer	678	Nair, Rajesh	260	Nguyen, XuanLong	262
Mondal, Anirban	179	Moustaki, Irini	252	Nair, Vijay	31, 66, 91	Nguyen, Yet	193
Mondal, Debashis	102	Moyer, Elisabeth	32, 89, 91	Nakamura,	424	Ni, Andy (Ai)	36, 174, 270
Monod, Anthea	591	Mozafari, Barzan	166	Tomoshige		Ni, Yang	313
Monsell, Brian	242, 373	Mpofu, Shephard	372	Nam, Christopher	329	Nian, Hui	266
Monsour, Michael	428	Mu, Rongji	701	Nam, Kijoeng	372	Nichols, Kevin	602
Montague,	354, 450	Mu, Xinying	614	Nan, Bin	7, 82, 346,	Nichols, Tom E.	128, 202, 512
Timothy H.		Mu, Yi	29		544	Nicholson, William B.	310, 576
Montanari, Andrea	331	Mueller,	262, 288, 328	Nandi, Subhrangshu	555	Nickodem, Kyle	143
Montano, Monty	313	Hans-Georg G.		Nandy, Abhishek	78	Nicolae, Dan L.	428
Montaquila, Jill	338	Mueller, Lloyd	48	Nandy, Karabi	142, 491	Nie, Yunlong	429
Montaquila, Jill	593	Mueller, Peter	105, 149, 668	Nandy, Rajesh	142, 491, 698	Niederhuber, John E.	166
Montesano, Matt	184	Mueller, Samuel	662	Nandy, Siddhartha	17, 687	Nielsen, Jennifer L.	488, 563
Montezemolo, Mark	293	Mukherjee, Bhramar	5, 107	Nangia, Narinder	42, 479	Nielsen, Julie	471
Montez-Rath, Maria	39, 142	Mukherjee, Chiranjit	591	Narisetty, Naveen	31, 66, 91,	Niemi, Jarad	263
Montgomery,	104	Mukherjee, Nabanita	398		211	Nieto-Reyes, Alicia	66
Douglas C.		Mukherjee, Sayan	72, 626	Nasrullah, Muazzam	554	Niimura, Naoya	263
Montgomery, Jessica	691	Mukhopadhyay, Nitis	482	Natanegara, Fanni	16	Nikolov, Margaret	424
Montgomery, Robert	369	Mukhopadhyay, Nitis	146	Natarajan,	435	Nikooienejad, Amir	19, 244
Monti , Stefano	313	Mukhopadhyay,	521	Jayalakshmi		Ning, Jing	187, 372,
Moodie, Erica	25, 46,	Sabyasachi		Natarajan, Loki	36, 617		499, 588
	CE_20C	Mulatya, Caroline	193	Nathoo, Farouk Salim	623	Ning, Yang	287, 311,
Moodie, Zoe	341	Munindi		Natividad-Licon,	128, 202		326, 407
Moon, Nathalie	495	Mule, Vincent	516	Carlos	100	Nirelli McNamee, Liza	445
Moore, Andrew	605	Thomas	(02)	Naveau, Philippe	496	Nissenbaum, Helen	115
Moore, Camille	174, 270	Mulholland, James A.	603	Naylor, Caitlin	193	Niu, Xufeng	141
Moore, Danna	445	Mulla, Zuber D.	554	Ndum, Edwin	362	Njagi, Edmund Njeru	523
Moore, Juliann	487, 562	Muller, Peter	677	Neath, Andrew	609	Nkurunziza, SÈvÈrien	261, 317
Moore, Kari A.	76	M, ller, Ursula U.	31, 135	Nebebe, Fassil	373	Nobel, Andrew	309, 378
Moore, Page	175, 271	Mulry, Mary	77	Needham, Dale	697	Noble, William	9
Moore, Sara	308, 377	Mumford, Sunni L.	554	Neelon, Brian	144	Stafford	216 424
Moore, Thomas	315, 542	Mundfrom, Daniel	439	Neely, Megan	595	Noe, Douglas	316, 434
Mooring, Raymond	560	Munjal, Aarti	306	Neerchal, Nagaraj K.	39, 264	Noehren, Brian	184
Moorman, David	668	Munk, Axel	161	Neff, Linda	445	Noguchi, Kimihiro	432
Mor, Vincent	308, 377	Munoz, Breda	251	Negahban, Sahand N.	50, 111	Nolan, Joseph	552
Moradian, Hoora	369	Munoz-Plaza, Corrine	185	Negri, William	322	Noma, Hisashi	193
Morales, Jonathan	128, 202	Munsaka, Melvin	164	Neiman, Danielle	251	Nomura, Taishin	38
Morales,	296	Munsie, JeanPierre	554	Nelson, Jennifer Clark	564, 631	Noon, James	27
Knashawn H.	0.57	Munson, Ashlyn	40	Nelson, Paul	262	Noone, Anne-	174, 270
Morales, Mario	257	Munyon, James	353, 449	Nelson, Pete	540	Michelle	
Morel, Jorge G.	39	Murabito, Joanne M.	428	Nelson, Shannon	689	Noor, Abdisalan	647
Morey, Richard	230	Murakami, Elaine	241	Nerur, Sridhar	373	Noorbaloochi,	491
Morgan, Carolyn	83	Murakami, Peter	484	Nesheim, Steven R.	177	Siamak	_
Bradshaw		Muralidharan, Omkar	119	Nettleton, Dan	130, 193,	Norman, Greg	35
Morgan, Charity J.	553	Murphy, Kevin	22		194, 256, 514	Normand, Sharon-	398, 610, 628
Morgan, Grant B.	184	Murphy, Susan A.	41, 195, 319,	Neuberg, Richard	141	Lise	
Morgan, Kristin	83, 184		407, 452,	Neuenschwander,	464, 700,	North, Kari E.	168
Denise			508, 663	Beat	CE_12C	Norton, Harry James	185
Morgan, Morris	83	Murphy, Whitney	676	Neugebauer, Romain	539	Norton, Jonathan	658

Name	Session	Name	Session	Name	Session	Name	Session
Norton, Jonathan	324	Ommen, Danica M.	370	Pan, Yi	128, 202, 234	Paul, Sofia	353, 449
Novak, Julie	179	Omondi, Emmanuel	236	Pan, Zhi	265	Paul, Subhadeep	126
Novak, Mark	646	Onar-Thomas, Arzu	175, 271	Panaretos, Victor	286, 328, 427	Paul, Sudhir	317
Novick, Steven	372	Onicescu, Georgiana	644	Michael		Paulson, Courtney	436
Novitzky, Dimitri	76	Onnela, Jukka-Pekka	542, 627	Pandharipande,	84	Paulson, Emily	375
Nowacki, Amy	127, 390, 460	Onthank, Kaitlin	CE_28T,	Pratik		Paulson, Joseph N.	671
Nowakowska, Ewa	537		CE_30T,	Panebianco, Deborah	191	Paustian, Michael	493
Nsoesie, Elaine O.	397		CE_32T,	Pang, Lei	406	Pawlikowska, Iwona	175, 193, 271
Nussbaum, Barry D.	307		CE_35T,	Pang, Menglan	67	Pawlovich, Michael	263
lusser, Sarah	251, 284		CE_38T	Pang, Osbert	242, 373	Paynter, Nina	595
luzzo, Regina	108	Opsomer, Jean D.	78, 284	Pankov, Aleksandr	360	Pedley, Alison	636
Iyantakyi, Kwadwo	186	Oquendo, Maria A.	265	Pankratz, Dan	693	Pedlow, Steven	689
lyberg, Lars	174, 270	Oraka, Emeka	554	Panneerselvam,	353, 449	Pedroso Estevam de	180
lychka, Doug	6, 17, 89, 116,	Oral, Evrim	689	Ashok	<i><u><u></u></u></i>	Souza, Camila	(16 70)
1 1	687	Ormson, Elizabeth	35,77	Pantea, Cris	554	Pei, Lixia	616, 700
lygren, Lan	186	Oron, Assaf	482, 701	Pantoja-Galicia,	620	Pelham, William	195
Dakes, David	7	Ortega Villa, Ana	180	Norberto	205	Pena, Edsel	498, 499
Oberlin, Elizabeth	83	Maria	61	Pantula, Sastry	295	Pencina, Michael	574, 595
D'Brien, Jonathon	139	Orwoll, Eric	61	Papageorgiou,	535	Pendergast, Jane	618
Obryan, Corliss	442 554	Osafo, Nana Osborn, Thor	653 173	Georgios Papaspiliopoulos,	52, 467	Peng, Bo Peng, Chien-Yu	353, 449 612
Oda, Keiji Odumade, Olusean	554 689	Osborne, Jason	252	Omiros	52,407	Peng, Chien-Yu Peng, David	488, 563
Ddumade, Olusean Ddumegwu,	318	Osborne, Jason	613	Parast, Layla	219	Peng, David Peng, Hanxiang	488, 563
onathan	516	O'Shea, Amy	308, 377	Parcon, Jason	138, 323	Peng, Ho-Lan	547,451,607
Desterreich, Steffi	168	Oslin, David	407	Pardo, María Carmen	374	Peng, Jack	699
Offen, Walt	60, 325, 416	Oslund, Charlotte	68	Parides, Michael	353, 449	Peng, Jiayu	14(
Ofstedal, Mary Beth	445, 494	Oster, Bob	530	Park, Ah Yeon	355,449	Peng, Limin	81, 283, 344
)ganyan, Anna	443, 494	Ostfeld, Robert	194	Park, Cheolwoo	375	Felig, Limin	356, 499
)gasawara, Kota	532	O'Sullivan, Finbarr	288	Park, DoHwan	30	Peng, Liuhua	19
)gburn, Elizabeth	418, 525, 631	Otto, Mark	182, 354, 450	Park, Eun Sug	603	Peng, Roger	487, 562
Dgden, R. Todd	243, 356, 623	Ouyang, John	353, 449	Park, Heungsun	444	Pennell, Beth-Ellen	679
Dgden, Todd	31	Ouyang, Ming	535	Park, Hyungwook	375	Pennell, Michael	175, 271, 386
Dgilvie, Craig	256	Ouyang, Zhengqing	195	Park, Joon Ha	554	Pennello, Gene	13, 333, 620
Ogle, Kiona	69	Owen, Art	130	Park, Seyoung	126, 322	Anthony	13, 333, 020
Ogorek, Benjamin	487, 539, 562	Owens, Carrie	40	Park, So Young	20	Perchet, Vianney	622
Dh, Dong-Yop	322	Obenland	10	Park, Trevor	535	Percival, Daniel	33
Dh, Ji Hwan	190, 547	Owonikoko, Taofeek	353, 449	Park, Yong Seok	168	Pereira, Carlos	263
Dh, Man-Suk	29,603	Owzar, Kouros	291	Park, Youn	700	Alberto de BraganÁa	200
Dh, Sejin	267	÷zkip, Evren	189, 613	Park, Youngser	258	Perera, Rushika	175, 271
Dh, Sewoong	111	Ozonur, Deniz	653, 702	Parker, Hilary	480	Perevozskaya, Inna	186, 615
D'Hagan, Anthony	58	Ozturk, Omer	137	Parker, Jennifer D.	77, 413, 682	Perez, Adriana	541
D'Hara, Amy	134	Pabst, Laura	77	Parker, Jessie	676	PÈrez, HÈctor Hugo	537
D'Hara, Brett	691	Pacifici, Krishna	552	Parks, Dan	304	Perkins, Neil J.	174, 270
Dhashi, Yasuo	136	Paciorek,	6, 583	Parmigiani, Giovanni	477, 661	Perkins, Susan	530
Okada, Kensuke	133	Christopher J.		Parsons, Van	35, 77, 445	Perls, Thomas T.	313
Okafor, Raymond	553	Pagan, Moraima	693	Pasch, Keryn E.	541	Permutt, Thomas	290, 371
Dkonkwo		Pagan-Rivera, Keyla	554	Paschou, Peristera	248	Perron, FranÁois	268
Olbricht, Gayla	193	Page, Garritt L.	341	Pashley, Charlotte R.	691	Perrotta, Domenico	638
Didford, Wayne	257	Pagendam, Dan	182	Pashley, Peter J.	691	Perry, Charles	432
Dleson, Jacob	75, 686	Paige, Robert	498	Pashova, Hristina	76	Perry, Marcus	140
Olhede, Sofia	83	Paik, Myunghee	167	Paskett, Electra	175, 271	Perry, Patrick	74
Oliveira, Fernando	129, 203	Pailden, Junvie	430	Passemier, Damien	43	Persson, Emma	330
uiz Pereira		Paindaveine, Davy	218, 283	Patch, Steven	487, 562	Peruggia, Mario	230, 263
Olkin, Ingram	CE_26C	Pal, Subhadip	133	Patel, Kayur	517	Peters, Eric	608
Olmsted, Jonathan	522	Palejev, Dean	130	Patel, Nitin	479	Peters, Kurt	25
Olsen, Anthony R.	521	Palmer, Nathan	445	Patel, Rajesh	608	Peters, Melissa	61
Ishen, Adam	348	Palowitch, John	309, 378	Pati, Debdeep	123, 534	Petersen, Ashley	31, 50, 548
Olshen, Richard	348	Pan, Chenyi	427	Patil, Prasad	343	Peterson, Bill	6
Olson, Donald	637	Pan, Chun	357	Patil, Sujata	549	Peterson, Christine	235, 42
Olson, Kristen	35,63	Pan, Deng	589	Patilea, Valentin	650	Peterson, Gilbert	140
D'Malley, A. James	246, 307	Pan, Lanfeng	696	Patra, Kaushik	616	Peterson, Gregg	63
D'Malley, Stephanie	300	Pan, Qing	641	Patra, Rohit	261	Peterson, Kimberly	426, 445
Ombao, Hernando	89, 110, 126,	Pan, Qiyuan	645	Patrick, Joshua	607	Petito, Lucia	80
	193, 512,	Pan, Rong	104	Pattengill-Semmens,	418	Petkau, John	193
	587, 668	Pan, Wei	632	Christy		Petkova, Eva	243, 356, 623
Omelka, Marek	518	Pan, Wei	106, 350, 468	Patterson, Ruth	36	Petralia, Francesca	410

Name	Session	Name	Session	Name	Session	Name	Session
Petri Jr., William A.	678	Pong, Annpey	45	Pugh, Melissa	686	Railkar, Radha	86
Petri, William A.	193	Ponikowski, Chester	422	Pulkstenis, Eric	615	Raim, Andrew M.	39
Petrie, Adam	545	Poole, Mary	595	Purcell, David	308, 377	Raja, Rajiv	608
Petrone, Sonia	629, 669	Poon, Wai Yin	546	Purdon, Patrick L.	110	Rajan, Kumar	421
Petrovski, Slave	291	Pop, Mihai	671	Purkayastha, Das	192, 371	Rajneesh, Rajneesh	694
Peysakhovich, Alex	480	Pope Planchon, Sarah	162	Putt, Mary	372	Rakesh, Leela	318
Pfaffenberger, Roger	532	Pope, Benjamin	174, 270	Qaqish, Bahjat	139	Ram, Karthik	171
Pfeiffer, Ruth	59, 303, 520	Poppick, Andrew	91	Qi, Guanghao	165	Ramachandran,	354, 450
Pfister, Gabriele	116	Popuri, Sai Kumar	264	Qi, Karen	324	Gurumurthy	
Pflaumer, Peter	441	Porter, Aaron	75	Qi, Li	431	Ramakrishnan, Naren	488, 563
Pflughoeft, Kurt	537	Porter, Michael	370, 496	Qi, Meng	653	Ramakrishnan,	39
Phadnis, Milind A.	185	Portnoy, Stephen	181	Qi, Xin	434, 552, 650	Viswanathan	
Pham, Minh	315	Porway, Jake	472	Qian, Jane	60	Ramdas, Aaditya	71, 230
Phan, Tung	599	Poska, Anneli	538	Qian, Jing	7	Ramezan, Reza	82, 190
Phelps, Amy L.	486, 572, 599	Posner, Michael	487, 562	Qian, Lei	136	Ramezani, Niloofar	41, 139
Phelps, Caitlin	487, 562	Post, Justin B.	224	Qian, Min	25, 697	Ramirez Ramirez,	154, 228,
Philbin, Robert	129, 203	P ^{tscher,} Benedikt M.	600	Qian, Tianchen	231, 406	Lilia L.	488, 563
Phillips, David	243	Pottackal, Ginto	658	Qian, Wei	696	Ramirez, Christina M.	262, 697
Phipps, Polly	68, 338	Potter, Frank	34, 129, 203	Qian, Xiyuan	327	Ramirez, Sandra	38
Phoa, Frederick	255, 321	Potter, Kevin	230	Qiao, Xingye	53	Ramler, Ivan	424
Piamjariyakul,	73	Potter, Nicholas	184	Qin, Jing	18, 181, 346,	Ramos, Antonio	362
Ubolrat		Pounds, Stan	84, 175, 271		347	Ramsey, Scott D.	308, 377
Piao, Jin	499	Pourahmadi, Mohsen	553	Qin, Li-Xuan	153, 555	Rand, William	436, 552
Pick, Kenneth	35, 426	Pourmohamad, Tony	69	Qin, Rui	701	Ranola, John Michael	555
Piepel, Greg F.	104, 321	Powers, John	56	Qin, Steve	124, 350	Rantou, Elena	88
Pierce, Steven	645	Powers, Randall	413, 606	Qin, Xiaoting	34	Rao, Arvind	504
Pigoli, Davide	328	Poznyak, Dmitriy	30	Qin, Xu	64	Rao, J. Sunil	226, 503,
Pikounis, Bill	86	Prabhat, Mr.	6	Qin, Yichen	87, 186, 656		609, 662
Pillai, Natesh	29, 67, 463	Pradel, Roger	702	Qin, Yingli	53	Rao, J. Sunil	312
Pimentel, Norma	537	Pradhan, Vivek	652	Qiu, Huitong	322	Rao, Marepalli	193, 309, 378
Estela		Prado, Raquel	512, 587	Qiu, Junshan	193	Rao, Sowmya R.	237
Pimentel, Samuel	493	Prates, Marcos	187	Qiu, Junshan	86	Rao, Sudhakar	412, 505, 616
Pineau, Vicki	77, 541	Pratola, Matthew T.	179	Qiu, Peihua	36, 329	Rao, Vinayak	235
Pinelis, Yevgeniya	146	Preinerstorfer, David	490	Qiu, Xiaomei	173	Rashid, Naim	320
Pinheiro, Jose	505	Preisser, John	37	Qiu, Yumou	130, 343, 625	Raskutti, Garvesh	111
Pires, Bianica	241	Prejean, Joseph	308, 377	Qiu, Zhiying	325, 617	Rassen, Jeremy	15
Pirzamanbein,	538	Premarathna,	61	Qu, Annie	47, 126, 156,	Rathnayake, Lasitha	128, 202
Behnaz		Galkande Arachige			187, 433,	Rathouz, Paul J.	243, 407
Piskorowski, Andrew	34	Iresha Chamanthi			461, 470, 514	Raudenbudsh,	319
Pittavino, Marta	313	Premarathna,	646	Qu, Leming	142	Stephen W.	
Pitts, Holley	252	Lasantha		Qu, Shankang	323	Rausch, Joseph	356
Pizzola, Gail	366	Prematilake, Chalani	360	Qu, Yujie	260	Ray, Bonnie K.	190
Plantinga, Anna	248	Prentice, Ross	219, 407	Quach, Anna	257	Ray, Meredith	421
Planty, Michael	426, 445, 649	Presanis, Anne	619	Quan, Aaron	552	Ray, Pallavi	491
Platt, Robert	67	Presby, Leonard	553	Quan, Hui	88, 325, 550,	Reagan-Steiner,	77
Plumlee, Matthew	6	Preston , Dale	303		617,659	Sarah	
Plummer, Paul	487, 562, 652	Pretz, Christopher	544	Quartey, George	324	Real, Leslie	601
Poczos, Barnabas	71	Prezant, David	554	Quick, Harrison	644	Recck, George	654
Poddar, Arjun	129, 203	Price, Dionne	462	Quinn, Stephen	73	Redden, David	192
Pohlkamp-Hartt,	316	Price, Karen	16	Quintana, Melanie	479	Reddi, Sashank	71
Joshua		Price, Larry R.	263	Quiroz, Jorge	372	Redhu, Suman	192
Poisson, Laila	127	Pricop, Luminita	372	Rabbee, Nusrat	406	Reed-Gillette , Debra	645, 676
Polchlopek, Justin	178	Priebe, Carey E.	186, 258, 547	Rabinowitz, Daniel	122	Rees, Michael	308, 377
Politis, Dimitris	242, 373	Prince, David	138	Raebel, Marsha	554	Reese, Jane	693
Pollack, Simcha	553	Pritchett, Yili	232	Raffa, Jesse	653	Reese, Shane	488, 563, 585
Pollard, Katherine	671	Privitera, Michael	82	Raftery, Adrian	72, 151, 492,	Reese, Timothy	28
Snowden		Profiryakova, Maria	250		538	Reeve, Russell	616
Polley, Eric	254, 693	Proschan, Michael	118, 363,	Raghunathan,	167, 409,	Reich , Daniel	162
Polley, Mei-Yin	507	-	462,659	Trivellore	493, 580,	Reich, Brian J.	91, 101, 187,
Pollock, Murray	463	Pruenster, Igor	2, 216, 392,		CE_01C		263, 264,
Polotsky, Alex	421		393, 573	Raharjo, Hendry	185		342, 396,
Polpo, Adriano	263	Ptukhina, Maryna	435	Rahbar, Elaheh	499		418, 552,
Polson, Nicholas G.	244	Pu, Minya	617	Rahbar, Mohammad	498, 499, 567		601, 608,
Polzehl, Joerg	587	Pu, Yongjia	193	Raheem, Enayetur	41		646, 687
Pomann, Gina-Maria	162	Puggioni, Gavino	222, 374,	Rahman, A.K.M	498	Reich, Christian	15
Ponce, Ninez A.	78		492, 601	Rai, Shesh N.	555	Reicker, Alexander	77
		1		1		Reid, Stephen	50

Reid, Stephen

Name	Session	Name	Session	Name	Session	Name	Session
Reilly, Cavan	498	Rivers, Douglas	522	Rosales, Matt	517	Rundel, Colin	545
Reimherr, Matthew	90, 135	Rizopoulos, Dimitris	394, 523	Rose, Charles	192	Rupper, Summer	660
Reindel, Rebecca B.	680	Ro, Sunhee	192	Rose, Sherri	579, 631	Ruppert, David	159, 481,
Reiner, Maureen	659	Roback, Paul	575	Rosen, Howard	360		576, CE_05C
Reis, Jared	194	Robbins, Hilary	688	Rosen, Ori	421	Rushworth, Alastair	521
Reischman, Diann	487, 562	Robbins, John	193	Rosenbaum, Joshua	251	Russek-Cohen, Estelle	
Reiser, Mark	252, 544, 652	Robbins, Michael	362	Rosenbaum, Paul	398	Russell, Armistead G.	603
Reiss, Philip	170, 528	Robbins, Naomi B.	472	Rosenberg, Noah	72	Russell, James	247
Reist, Benjamin	361	Robert, Christian P.	252,440	Rosenberg, Steve	289	Russell, Robin	646
Reiter, Jerry	112, 341, 478, 484, 640	Roberts, Cody Roberts, Gareth O.	353, 449 463	Rosenberger, James L.	321, 404, 443	Ruth, David Rutkove, Seward	243 243
Reiter, Joseph	478, 484, 040	Roberts, Graham	198	Rosenberger,	372, 482, 635	Rutman, Lori	193
Rekabdarkolaee,	487, 502	Roberts, Rachel	193	William F.	372,402,033	Rutter, Lindsay	306
Hossein Moradi	555	Roberts, Stephen J.	552	Rosenblum, Michael	231,406	Rutter, Michael A.	224
Rembert, Nicole	192	Robeson, Scott	314	Rosner, Bernard	194	Ryan, Louise	584
Rempala, Grzegorz	505	Robieson, Weining	259	Rosner, Gary L.	13	Ryan, Patrick	15,637
Ren, Bin	41	Robins, James M.	401, 508, 669	Ross, Ashley	555	Rybolt, William	654
Ren, Haobo	420	Robinson, Andrew	129, 203	Ross, David	358	Saad, Zabedah	128, 202
Ren, Pin	617	Robinson, Delbert	402	Ross, Michelle	483	Saarela, Olli	76
Ren, Zhao	336	Robinson, Douglas	51	Rossell, David	123	Sabatti, Chiara	19
Renard, Didier	372	Michael		R [^] sslein, Matthias	341	Sabbag, Anelise	529
Renfro, Lindsay	357, 633	Robinson, Lucy	604	Rosychuk, Rhonda	36	Sabbaghi, Arman	103
Renken, Maggie	128, 202	Robinson, Peter	49	Jean		Sabbah, Wael	358
Rennert, Lior	308, 377	Robinson, Robert	166	Rotejanaprasert,	301	Sacks, Jerome	669
Reschenhofer, Erhard	643	Robinson, Timothy	104, 321	Chawarat		Saddiki, Hachem	72
Resnick, Sidney	578	Robinson, Whitney	597	Rothbaum, Jonathan	245, 580	Sadee, Wolfgang	505
Retzer, Joseph	537	Robles, Barbara	245, 444	Rothhaas, Cynthia	494	Sadeghi, Samira	322
Reveille, John	498	Rochani, Haresh	374	Rothman, Adam	656	Sadinle, Mauricio	112, 478
Reyes, Eric	353, 449	Rochon, James	364	Rotnitzky, Andrea	109	Sadler, Bivin	238
Reyna, Monica	445	Rocke, David	320	Rouder, Jeff	230	Saegusa, Takumi	222, 299
Reynolds, Joel	171	Rockhold, Frank	399	Rousseau, Judith	235, 392, 629	Saenz, Mariana	70
Howard		Rockova, Veronika	155, 235, 398	Rovin, Brad	38	Safaeian,	688
Reynolds, Kristi	418	Rockswold, Gaylan L.	45	Rowe, Daniel	249, 375, 415	Mahboobeh	
Rhein, Brad	422	Rode, Richard	372	Rowland, Ben	308, 377	Safari, Abdollah	544
Rho, Yeonwoo	242	Rodenberg, Ryan	513	Roy Choudhury,	82	Safo, Sandra	655
Rhodes, John	594	Rodhouse, Thomas	171	Kingshuk	CE 40C	Sage, Andrew	256
Riall, Taylor Sohn	554	Rodrigues, Agatha	263	Roychoudhury,	CE_12C	Saha Chaudhuri,	125
Riani, Marco Rib, Tamara	638 134, 422	Rodriguez de Gil,	691	Satrajit Bay Anachuman	491	Paramita	500
Rice, Kenneth	648	Patricia Dedriguez Circando	661	Roy, Angshuman Roy, Anindya	259, 310, 367	Saha, Abhisek Saha, Krishna	589 37
Richardson, Diane	139	Rodriguez Girondo, Mar	001	Roy, Dooti	259, 310, 307	Saha, Sumona	64
Richardson, Lee	183	Rodriguez, Abel	395, 627	Roy, Jason	425, 554, 601	Saha-Chaudhuri,	125, 596
Richardson, Mary	487, 562	Rodriguez, Abel	301, CE_03C	Roy, Marie-Helene	656	Paramita	125, 590
Richardson,	109, 362,	Rodu, Jordan	243	Roy, Sudip	129, 203	Sahinoglu, Mehmet	141, 386
Thomas S.	401, 523	Roe, Denise	174, 270	Roy, Vivekananda	193, 524	Sahu, Sujit	521
Richter, Scott	262	Roeder, Kathryn	5	Royal-Thomas,	315	Saigal, Christopher	198
Rickert, Joseph	84	Roels, Sanne P.	360	Tamika		Sain, Steve	17,91
Riddles, Minsun	426	Roey, Shep	411	RoyChoudhury,	292, 594	Sajobi, Tolulope	236
Ridenhour, Jamie	541	Rogatko, Andre	372, 658	Arindam	. ,	Sakamaki, Kentaro	372
Ridolfo, Heather	426	Rogers, Jennifer	672	Roychoudhury,	260, 372,	Sakshaug, Joseph	413
Riedle, Benjamin	609	Rogers, John	554	Satrajit	664, 700	Sal Y Rosas, Victor	644
Riegert, Dave	316	Rogers, Justin	500	Ruan, Jun	649	Salant, Priscilla	445
Ries, Daniel	264	Rogers, Tyson	188	Ruan, Luyao	320	Salganik, Matthew J.	239
Riester, Katherine	103	Rogness, Neal	443	Ruan, Shuping	595	Salihu, Hamisu	424
Rigdon, Joseph	33	Rohan, Patricia	372	Rubenthaler, Sylvain	52	Salim, Bob	322
Riggs, Michael	372	Rohe, Karl	239	Ruberman, Claire	261	Salimans, Tim	4
Rigollet, Philippe	622	Rokkanen, Miikka	583	Rubin, Daniel	56, 371	Salleh, Sh-Hussain	89
Rigsby, John	146, 304	Roland, Kristen	128, 202	Rubin, Donald B.	103, 321,	Salzman, Julia	19
Rilett, Laurence	621	Elizabeth			490, 542, 629	Samadi, Seyed Yaser	419
Rios, Jesus	395	Rolling, Craig	673	Rubio, Francisco	4	Samaranayake, V.A.	193, 266,
Risch, Harvey	48	Rom, Dror	526	Javier			373, 612
Rising, Bill	CE_39T	Romer, Jacob	497	Rudin, Cynthia	113, 126, 468	Samawi, Hani	374, 490, 497
Risk, Benjamin	360, 481	Romo, Juan	674	Rudolph, Kara	477, 484	Samii, Cyrus	525
Risser, Mark	91, 302	Rong, Alan	233	Rudra, Kalyan	491	Sammut-Powell,	255
Rivera, Claudia	139	Roozeboom-Baker,	358	Rudser, Kyle	697	Camilla	
Rivera, Roberto	599	Michelle		Rue, HÂvard	133		
		1		Rukhin, Andrew	694		

694

Rukhin, Andrew

Name	Session	Name	Session	Name	Session	Name	Session
Samorodnitsky,	578	Schaubel,	672	Scott, Marc	691	Shane, Maryann	37
Gennady		Douglas Earl		Scott, Steven	385, CE_18C	Shang, Kan	498
Sampson, Joshua	59, 648	Scheet, Paul	253	Scricciolo, Catia	392, 629	Shang, Nong	315
Sampson, Nancy	296	Scheipl, Fabian	528, 697	Searle, Ross	496	Shao, Hui	372
Sampson, Paul D.	91	Schell, Michael J.	88	Seastrom, Marilyn	237	Shao, Jun	372
Samson, Adeline	467	Schenker, Nathaniel	453	Sebastiani, Paola	313, 535	Shao, Kan	364
Samworth, Richard J.	159, 218, 655	Scherzer, Rebecca	428	Sedory, Stephen A.	605, 689	Shao, Xiaofeng	31, 242
Sanchez, Brisa Ney	76	Scheuren, Fritz	79	Sedory, Stephen A.	689		476, 489
Sanchez, Juana	70, 176	Schield, Milo	366	Sedransk, Joseph	630	Shao, Yongzhao	363
Sanchez, Michael	146	Schildcrout, Jonathan	279, 407, 483	Sedransk, Joseph	120	Shapla, Tanweer	613
Sanchez-Kam,	399	Schindler, Jerald	680	Sedransk, Nell	403	Shappell, Heather	249
Matilde		Schindler, Matthew	162	Seeskin, Zachary H.	242, 422	Shardell, Michelle	425
Sanchez-Pena,	366	Schipper, Matthew	144	Segers, Johan	178	Sharma, Dhruv	645
Matilde		Schisterman,	174, 270,	Sego, Landon	293	Sharma, Nitin	656
Sanders, Jessica	487, 562	Enrique F.	407, 554	Seitz, Andrew	471	Sharma, Sharan	679
Sandler, Dale P.	354, 450, 603	Schleicher ,	267	Sekhon, Jasjeet	64	Sharna, Silvia	654
Sandmann, Thomas	608	Rosemary		Self, Steve	341	Sharp, Adam	185
Sang, Hejian	251	Schliekelman, Paul	248	Seligman, Mark	84	Sharp, Richard	424
Sang, Huiyan	89, 182	Schmeidler, James	128, 202	Sellmann, Olga	323	Sharpless , Cheryl	676
Sang, Peijun	186	Schmeiser,	689	Selukar, Rajesh	553	Shaw, David	698
Sang, Yongli	71	Maximilian		Semmens, Brice X.	418	Shaw, Pamela	700
Sankanarayanan,	698	Schmelter, Thomas	372	Sen, Ananda	205, 274,	Shay, Christina	194
Aswin		Schmid, Christopher	59		298, 454	She, Yiyuan	309, 378
Sankoh, Abdul	60	Schmid, Kendra K.	204, 223, 513	Sen, Bodhisattva	218, 261	Sheather, Simon	404
Sankoh, Serap	633	Schmidler, Scott	8	Sen, Debaraj	37	Shedden, Kerby	651
Sano, Fumiya	193	Schmidli, Heinz	191, 372	Sengupta, Debasis	491	Shekar, Tulin	372
Sanso, Bruno	471	Schmid, Christopher	CE_26C	Sengupta, Pooja	183	Shelley, Mack	362
Santer, Benjamin D.	602	Schmidt, James R.	40	Sengupta, Sanhita	176	Shelton, Brent	264
Santner, Thomas	501	Schmidt, Kristian	263	Sengupta, Srijan	31	Shen , Wei	307
Sapp, Stephanie	582	Schneeweiss,	227	Sengupta, Subhajit	133, 668	Shen, Chan	493
Saran, Rajiv	346	Sebastian		Senturk, Damla	470	Shen, Changyu	42, 353, 449,
Sargent, Daniel	372, 633,	Schneider, Ulrike	600	Serban, Nicoleta	113		631
	664, 701	Schnell, Patrick M.	416	Sereika, Susan	262	Shen, Chung Wei	193
Sarkar, Purnamrita	670	Schnitzer, Mireille E.	330, 539	Serfling, Robert	674	Shen, Dan	587
Sarkar, Sanat	615	Schoenbaum,	296	Seshan, Venkatraman	348	Shen, Dinggang	126, 407
Sarnat, Stefanie Ebelt	603	Michael		Seth, Puja	128, 202	Shen, Ernest	185
Sarndal, Carl-Erik	630	Schoenfeld, David A.	412	Sethuraman, Arun	638	Shen, Haipeng	31, 113, 415,
Satagopan, Jaya M.	153	Schofield, Lynne	238	Setodji, Claude	632		481, 587, 623
Sathe, Neeraja	411	Schofield, Matthew	332	Seurinck, Ruth	604	Shen, Jieli	400
Sato, Yuji	193	Schooley, Alan	246	Sever, Megan	128, 202	Shen, Larry	44
Satoh, Kenichi	697	Schrack, Jennifer	20	Severn, Daniel	363	Shen, Meiyu	658
Satoppa, Ville	349, 398	Schrader, Amy	175, 271	Sewell, Daniel	548	Shen, Rallye	21
Satten, Glen Alan	671	Schreiner, Pamela	194	Sewell, Jenny	308, 377	Shen, Ronglai	348
Saulnier, Bertrand	638	Schr [^] der, Anna Louise	193	Seweryn, Michal	505	Shen, Shihao	320
Saunders,	370	Schroeder,	34, 296	Seymour, J. E.	23	Shen, Xiaotong	47, 221, 433,
Christopher		Heather M.		Seymour, Richard	140		461, 468, 514
Saunders, Garrett	353, 449	Schubert Kabban,	140, 188, 504	Sezer, Ahmet	189, 613	Shen, Yawei	128, 202
Savage, John	616	Christine		Shaby, Benjamin	32, 396	Shen, Yun	416
Saville, Benjamin	479	Schuckers, Michael	22, 575	Shackelford, Brandon	536	Shen, Zhiyuan	28
Savitsky, Terrance	478	Schuette, Paul	372, 387	Shaddick, Gavin	116, 222	Shen, Zuchao	632
Sawant, Pallavi	309, 378	Schuirmann, Donald	30	Shaddox, Trevor	15	Sheng, Elisa	308, 377
Sayal, Homesh	169	Schuler, Megan S.	469, 632	Shafer, James	493	Shentu, Yue	406, 635
Sayer, Bryan	554	Schultz, Melissa	372	Shaffer, Brian	137	Shephard, Neil	373, 509
Sayer, Jim	172	Schulz, Paul C.	296	Shaffer, Michele	193	Shepherd, Bryan	80, 175, 271
Schaalje, Bruce	193	Schwab, Aimee	40, 247	Shaffer, Thomas H.	315	Sherwin, C.M.T.	617
Schacht Reisinger,	308, 377	Schwager, David	645	Shafie, Khalil	128, 202, 249	Sherwood, Ben	607
Heather		Schwager, Steven	616	Shafii, Bahman	38, 367	Shete, Sanjay	106
Schadt, Eric	581	Schwartz, David C.	555	Shah, Jasmit	555	Sheth-Chandra,	177
Schaeffer, Edward	555	Schwarz, Carl J.	646, 675, 702	Shah, Nilesh	316	Manasi	
Schafer, Joseph L.	163	Schweidel, David	228	Shahaf, Dafna	468	Shetterly, Susan	554
Schaffer, Jay	553	Schweiger, Michael J.	321	Shahbaba, Babak	89, 668	Sheu, Shey-Huei	612
Schapire, Robert	221	Schweinberger,	289, 687	Shahn, Zach	637	Shi, Amy	CE_271
Schar, Bryan	411	Michael		Shalizi, Cosma	230	Shi , Hongliang	633
Scharf, Henry	247	Scinto, Phil R.	217	Shamsaei, Behrouz	193	Shi, Haolun	42
Schaub, Michael	702	Scott, James	629	Shamsi, Silvey	643	Shi, Harry	615
Schaub, Michael		Scott, John	324			Shi, Jianjun	

Name	Session	Name	Session	Name	Session	Name	Session
Shi, Jianxin	153, 291	Siangphoe, Uma	253	Smirnov, Yuri	582	Song, Ruiguang	128, 202,
Shi, Jiaxiao	136, 371	Sibuya, Masaaki	178	Smith, Aaron	463	5, 5 5	234, 644
Shi, Mai	254	Siddique, Juned	246, 296	Smith, Abigail	672	Song, Taikgun	41
Shi, Meng	702	Siedentop, Harald	372	Smith, Carol	73	Song, Tingting	615
Shi, Mike	345	Siegel, Andrew	683	Smith, Charles	38, 81	Song, Xiao	18
Shi, Min	193, 554	Siegel, Jonathan	372	Smith, Eric P.	332, 433	Song, Xiaojun	427
Shi, Minghui	582	Siegenthaler, Kim	256	Smith, Fraser	324	Song, Xiaoyu	254
Shi, Peibei	126	Siegmund, Kimberly	433	Smith, Heather	CE_40P	Song, Xinyuan	535, 589
Shi, Peipei	144, 639	Sieling, Hannes	161	Smith, Jacqui	445	Song, Yang	615
Shi, Pixu	246, 254	Siemiginowska,	335	Smith, Jim	328, 395	Song, Yuhyun	365
Shi, Qian	372	Aneta		Smith, Julie K.	23	Soon, Guoxing Greg	233
Shi, Ran	349	Sienkiewicz, Ela	287	Smith, Luke	608	S ⁻ rensen, Michael	467, 509
Shi, Wei Jenny	400	Sievert, Carson	158, 513	Smith, MaryJo O.	225	Sorrentino, Alberto	512
Shi, Xu	76	Silbaugh, Treacy	398	Smith, Matthew A.	261	Sotiris, Ekaterina	649
Shi, Yuanjun	633	Silber, Jeffrey	398	Smith, Michelle L.	266, 439	Sousa de Lima, Max	603
Shic, Frederick	421	Silver, Emily	691	Smith, Peter	134, 151, 250	Sozu, Takashi	372
Shiers, Nathaniel	328	Silver, Sharon	554	Smith, Philip J.	493, 541	Sparapani, Rodney	497
Shiffman, Saul	135, 183	Silverman, Emily	171	Smith, Randy	496	Speed, Terry	105
Shih, Weichung Joe	45	Silveti-Falls, Tony	263	Smith, Richard L.	626	Spencer, Bruce D.	422
Shih, Wendy	248	Simandl, Jenna	496	Smith, Ryan	505	Spiegelman, Clifford	137, 621
Shimizu, Iris	445, 645	Simon, Noah	31, 50, 231,	Smith, Theresa	174, 270	Spiegelman, Donna	610
Shimokawa, Asanao	263, 552		504	Smith, Tom	679	Spieker, Andrew	33
Shimotsu, Katsumi	70	Simon, Steven	303	Smucker, Byran Jay	321, 335	Justin	
Shin, Hee-Choon	445	Simonetti, Arianna	364	Smyth, Jolene D.	63	Spiller, Michael	361
Shin, Heesun	555	Simpson, Sean	415	Smyth, Kristin	422	Spiro, Emma	542
Shin, Minsuk	305	Simsek, Burcin	353, 449	Snapinn, Steven	412	Spitzner, Dan	244, 427, 686
Shin, Sunyoung	105, 695	Sin, C.Y. (Chor-Yiu)	70	Sneddon, Gary	317	Springford, Aaron	354, 450
Shin, Yongyun	319	Sinclair, Tara	23	Snee, Ronald	405	Squiers, Linda	129, 203
Shine, James	432	Sindy, Nicole	693	Snow, Robert	647	Sridhara, Rajeshwari	51, 62, 145,
Shinohara, Russell	162, 170, 631	Singer, Burton	54	Snowberg, Erik	622		664
Shinozaki, Tomohiro	33	Singer, Judith	14	So, Mike K.P.	419, 685	Srihar, Sandhya	323
Shiohama, Takayuki	683	Singh, Aarti	71,622	Soave, David	495	Srinath, K.P.	522
Shiosakai, Kazuhito	193	Singh, Avinash	689	Sobel, Eric M.	353, 449	Srinivasan, Cidambi	180
Shirani Faradonbeh,	326	Singh, Kyra	434	Sobel, Marc	550, 610	Srivastav, Sudesh	262
Mohamad Kazem		Singh, Nakul	38	Sobel, Michael	469	Srivastava, Anuj	650
Shirley, Kenneth	158	Singh, Sarjinder	605, 689	Soe, Minn	174, 270	Staflin, Karin	372
Shirota, Shinichiro	532	Singleton, James A.	35, 77	Sofer, Tamar	648	Staicu, Ana-Maria	20, 162, 528
Shiu, Ji-Liang	70	Sinha, Samiran	528	Sofrygin, Oleg	539	Stallings, Jonathan	255
Shoaibi, Azadeh	554	Sinha, Sanjoy	165, 634	Solanki, Bhavnaba	435	Stamatoyannopoulos,	248
Shoben, Abigail	85, 175, 271,	Sinharay, Sandip	443	Soldan, Anja	243	George	
	300, 308, 377	Sinn , Mathieu	414	Solea, Eftychia	43	Stamler, Jeremiah	194
Shofer, Jane	545	Sinnott, Jennifer	75	Solgi, Reza	373	Stanfill, Bryan	177, 694
Shojaeddin, Chenouri	82	Sinsheimer, Janet S.	353, 449	Solis-Lemus, Claudia	354, 450	Stang, Sharon	536
Shojaie, Ali	222, 309,	Siriwardhana,	262	Solka, Jeffrey L.	304, 397	Stangl, Dalene	147, 403
	378, 548,	Chathura		Solo, Victor	110	Stark, James H.	637
	673, CE_21C	Sit , Tony	588	Solomon, Ghideon	118	Starr, Sonja	510
Shollenbarger, Amy	180	Sivakoff, David	41	Solomon, Samuel	488, 563	Starsinic, Michael	690
Shook-Sa, Bonnie	137, 445	Skalland, Timothy	195	Soltani, Ahmed Reza	602	Stasny, Elizabeth	41, 497, 649
Shore, Marta D.	323	Skripnikov, Andrey	176	Soltys, Steve	366	Staudenmayer, John	236
Short, Kathleen S.	57	Skrivanek, Zachary	368	Somboonsavatdee,	298	Steel, Mark	4, 123
Short, Margaret	471	Skwerer, Sean	82	Anupap		Steele, Russell	356, 539
Shortreed, Susan	25	Slade, Emily	540	Somers, Jeffrey T.	175, 271	Stefanski, Leonard	220, 441
Shou, Haochang	20, 308, 377	Slate, Elizabeth	7	Sonderegger, Derek	646, 687	Steffey, Duane	217, 665
Shou, Qiong	327	Slavkovic,	43, 125, 423	Song, Changhong	500	Steier, David	225, CE_22C
Shpitser, Ilya	109, 122, 330	Aleksandra B.		Song, Guochen	324	Stein, Aleksandra	699
Shrier, Ian	539	Sloan, Chantel	538, 554	Song, Joon Jin	83, 264	Stein, Eli	228
Shu, Lei	372	Sloan, Michelle	174, 270	Song, Jun	434	Stein, Michael L.	17, 32, 89, 91,
Shu, Xinxin	433	Sloughter, J. McLean	25	Song, Juwon	660		182
Shui, Amy	223	Slud, Eric	299	Song, Kai-Sheng	310, 414	Stein, Murray	296
Shukla, Rakesh	82	Small, Christopher	698	Song, Liping	129, 203	Stein, Nathan	103, 335, 629
Shull, Matthew	301	Small, Dylan	10, 33, 174,	Song, Minsun	107	Steinberg, Jose	38
Shum, Marco	318		181, 243,	Song, Peter X.K.	308, 327,	Steinberger, Lukas	600
Shurzinske, Linda	505		246, 270,		377, 432, 523	Steiner, Stefan	363
Shyr, Jing	403		347, 610	Song, Qifan	511,695	Steinweg, Amy	634
Shyr, Yu	364	Small, Robert D.	42, 372	Song, Qiongxia	90	Stenzel, Mark R.	354, 450
Si, Yajuan	78, 120	Smirniotis, Colette	91	Song, Rui	25, 431	Steorts, Rebecca	112, 230
		1				Stephens, David	25

Name	Session	Name	Session	Name	Session	Name	Session
Stephens, Matthew	365	Sun, Dongchu	78, 339	Szczesniak, Rhonda	305	Tapsoba,	139, 367
Stephens, Mia	545, CE_37T	Sun, Fengyun	607	Szpiro, Adam	521, 602, 648	Jean de Dieu	
Stephens-	379	Sun, Franklin W.	418	Szychowski, Jeff	616	Tarassenko, Peter	497
Davidowitz, Seth		Sun, Guoying	30	Tabassi, Elham	287	Tarima, Sergey	497
Stephenson, Paul	487, 562	Sun, Hechao	552	Tabb, Loni Philip	76	Tarpey, Thaddeus	243, 356, 623
Stephenson, W.	256	Sun, Hokeun	695	Tabelow, Karsten	587	Tarr, Garth	662
Stern, Michael	34	Sun, Jianguo	193, 475	Tackett, Julie	555	Tarver, Brett	308, 377
Sternberg, Maya R.	267, 554	Sun, Lei	495	Tackett, Maria	686	Tarwater , Patrick	82
Stevely, Abigail	372	Sun, Peng	601	Taddy, Matt	126, 373, 461	Tate, Robert	495
Stevens, Gretchen A.	583	Sun, Qiang	87, 282	Tadesse, Mahlet	138, 534, 543	Tatonetti, Nicholas	15
Stevens, John	353, 449	Sun, Ryan	540	Taft, Lin	353, 449	Tatsuoka, Kay	372
Stevens, M. Henry H.	424	Sun, Shanshan	32	Tahirovic, Emin	139	Tatum, Richard	304
Stevenson, Ben	306	Sun, Steven	412, 616	Tai, Feng	45, 701	Tavakoli, Shahin	427
Stevenson, Meredith	535	Sun, Tingni	336	Tajima, Rika	136	Taylor Rodriguez,	263
Stewart, Patricia	354, 450	Sun, Wanjie	550	Tak, Hyungsuk	179	Daniel	
Stewart, Thomas G.	18	Sun, Wanjie	435	Takeda, Kentaro	505	Taylor, Allan W.	177
Steyerberg, Ewout	574	Sun, Wei	51	Takeuchi, Ayano	174, 270	Taylor, Amy	445
Stilp, Adrienne	648	Sun, Wei	656	Talavera, Gregory	194	Taylor, Ben	174, 270
Stine, Robert	434	Sun, Xiaoyan	344	Talbot, Denis	330	Taylor, Christopher	683
Stingo, Francesco	72, 313, 429,	Sun, Yan	550	Talwalkar, Ameet	581	Taylor, Jeremy	194, 219
	503, 629	Sun, Yanqing	177, 327, 431	Tam, Rachel	608	Taylor, Jonathan	190, 258,
Stiver, Debra	486	Sun, Yifei	364	Tam, Siu-Ming	624		331, 465, 698
Stoddard, Olga	419	Sun, Ying	17, 674, 687	Tambe, Milind	293	Taylor, Sandra L.	193
Stodder, David	228	Sun, Yiwen	47, 514	Tamhane, Ajit	437	Taylor, Sean	480
Stoev, Stilian	176, 547	Sun, Yizhi	365	Tan, Aixin	524	Tayob, Nabihah	503
Stoimenova, Eugenia	130	Sun, Yuekai	258	Tan, Fei	347	TBD, TBD	46
Stokely, Murray	CE_23C	Sun, Yunting	436	Tan, Hui Fen	637	Tchetgen Tchetgen,	10, 109, 122,
Stokes, Lynne	284, 414,	Sun, Zhaonan	308, 377	Tan, Kay See	187	Eric	425
	488, 563	Sun, Zheng	317	Tan, Kean Ming	190	Tebaldi, Claudia	91
Storlie, Curtis	69, 501	Sun, Zhichao	45, 701	Tan, Linda	410	Tebbs, Joshua M.	318, 652
Storrow, Alan	363	Sundaram,	641	Tan, Lucilla	304	Teh, Yee Whye	235
Stram, Daniel	303	Rajeshwari		Tan, Ming	259, 417	Telesca, Donatello	123, 470, 601
Stranger, Barbara	428	Sung, Chih-Li	69	Tan, Xianming	135	Telkmann, Klaus	355
Stromberg, Arnold	312	Sung, Hsi-Guang	552	Tan, Xijue	165	Tempelman, Arkady	73
Stroup, Walter	143, 435	Sungur, Engin A.	197	Tan, Xin Lu	180	Teng, Zhaoyang	44, 345, 372
Strug, Lisa J.	495	Suprihatin, Bambang	684	Tan, Yanyan	128, 202	Teng, Zhaoyang	616
Strzeszkowski, Julia	494	Surendera Babu,	308, 377	Tan, Yaoyuan Vincent	172	Teplinskya, Anna	269
Stuart, Elizabeth	227, 469,	Aruna		Tan, Zhiqiang	511	Teramoto, Masaru	439
0. 0	477, 484	Suryawanshi, Shailaja	368	Tancredi, Andrea	112	Teran Hidalgo,	431
Stufken, John	165	Sutradhar, Santosh	372	Tanenbaum, Erin	209, 250	Sebastian	500
Su, Haiyan	558	Sverchkov, Michael	132, 478, 522	Tang, Chengyong	200, 347	Terhanian, George	522
Su, Jingyong	650	Sverdlov, Lev	73	Tang, Chuan-Fa	318	Terhune Marti,	494
Su, Pei-Fang	42	Sverdlov, Oleksandr	592	Tang, Fan	310	Heather	(0)
Su, Shu-Chih	549	Sverdlov, Serge	176	Tang, Gong	192	Terrell, George	696
Su, Weijie	600	Swann, Julie	113	Tang, Liansheng	246	Terres, Maria A.	91
Su, Xiao	701	Swanson, David	251	Tang, Nai-En	256	Terry, Shannon Testa, Valerie	539
Su, Xiaogang Su, Yu-Ru	193	Swartz, Michael Swartz, Michael	647 492	Tang, Niansheng	535	Teufel, Ashley	134 594
Su, Zhe	156 356	Swartz, Philippa		Tang, Qi Tang, Qi	368, 372, 416 372	Teuscher, Angela	660
Su, Zhihua	673	Swartz, Tim	487, 562 204, 316,	-	86, 526	Tewari, Ambuj	41, 326
Suarez Farinas, Mayte	437	Svvartz, Titt	487, 562	Tang, Szu-Yu	80, 520	Tfaily, Malak	61
Subias, Thomas	494	Sweeney, Elizabeth	128, 162, 202	Tang, Tania Tang, Tianjia	241	Thabane, Lehana	556
Subramaniam,	322	Sweeney, Marie	554	Tang, Wan	506	Thakur, Manoj	42
Ganesh	522	Sweeney, Patricia	308, 377	Tang, Xiwei	614	Thakuriah,	621
Subramanian,	175, 271	Sweeney, Stuart	637	Tang, Yingyu	264	Piyushimita (Vonu)	021
Sundarraman	175,271	Sweet, Tracy	230		368, 372, 701	Thall, Peter F.	149, 337, 592
Suchard, Marc A.	15, 73, 354,	Swift, Andrew	184	Tang, Yuanyuan Tang, Yuqing	508, 572, 701	Thamer, Mae	425
eachara, march.	450, 666	Swiontkowski, Paul	517	Tangen, Catherine M.	474	Tharanganie,	181
Suess, Eric	443	Switchenko, Jeffrey	538, 602	Taniai, Hiroyuki	355	Thilaksha	101
Sugar, Catherine	443	Swoboda, Chris	632	Tank, Alex	263	Tharu, Bhikhari P.	136
Sugasawa,	444, 445	Sykulski, Adam	83	Tansey, Wesley	547,629	Thayasivam,	667
Shonosuke	,	Symanski, Elaine	647	Tao, Ran	168	Umashanger	007
Sugimoto, Tomoyuki	372	Szabat, Kathryn	486	Tao, Xian	35,77	Theobald, Roddy	362
suginioto, fornoyuki			19	Tao, Yebin	416	Thiagarajah, Ranee	264
	/01	2/400 1004					
Sullivan, Danielle Sullivant, Seth	701 594	Szabo, Linda Szarka, John Louis	209, 280,	Taoufik, Bahaeddine	135	Thibaud, Emeric	32

Name	Session	Name	Session	Name	Session	Name	Session
Thieullen, Michele	467	Tong, Daoqin	174, 270	Tsou, Hsiao-Hui	699	van Dyk, David A.	335
Thimgan, Matthew S.	193	Tong, Pan	86	Tsou, Tsung-Shan	193	Van Keilegom, Ingrid	218
Thomas, Andrew C.	239, 525	Tong, Xin	265	Tsukahara, Hideatsu	178	Van Meter, Emily	681
Thomas, Janet L.	428	Topol, Eric	611	Tu, Su-Hao	689	van Mullekom,	CE_41P
Thomas, Randall K.	494	Topp, Andrew	227	Tu, Wanzhu	431	Jennifer	
Thomas, Rollin	6	Toppin, Kelly	137	Tu, Xin	506	Van Norden, Simon	643
Thomas, Zachary	6	Torabi, Mahmoud	226	Tu, Yundong	261, 427	van Schaijik, Maria	310
Thombs, Brett	356	Toribio, Junilsa	163	Tucker, Thomas	264	Van Zandt, Trisha	230
Thombs, Lori	256	Torres-Saavedra,	175, 271	Tuggle, Chris	193 371	van Zwet, Willem R.	519
Thommes, Erika Thompson, Darby	138 555	Pedro Torti, Francesca	638	Tuglus, Catherine Tuglus, Cathy	192	Vance, Eric A.	217, 323, 405, 571,
Thompson, David	132	Tosteson, Tor	417	Tupper, Laura	297, 419		403, 371, CE_40P
Thompson, Jeffrey	252	Toth, Daniell	68, 207, 338,	Turcicova, Marie	314	Vanchu-Orosco,	586
Thompson, Jennifer	84	loui, Dunien	411,478	Turek, Daniel	133	Michelle	500
Thompson, Katherine		Totty, Evan	70	Turetsky, Vladimir	612	Vandal, Alain C.	503
Thompson,	163, 409, 580	Towell, Rod	675	Turk, Johanna	146	Vandekerckhove,	230
Katherine Jenny	,,	Townsend, Jeffrey P.	292	Turkmen, Asuman	254, 649	Joachim	
Thompson, Kevin	442	Towsley, Don	578	Turkoz, Ibrahim	550, 610	VanderPlas, Susan	158, 306
Thompson, Laura	13, 231	Toyama, Joy	262	Turnbull, Bradley	81	Ruth	
Thompson, Steve	317	Toyoizumi, Kiichiro	435	Turner, Joanna	308, 377	VanderWeele, Tyler	330, 401, 469
Thompson, Wesley	89, 354, 450	Tractenberg, Rochelle	213, 295, 665	Turner, Karen	358	VanDerwerken,	8
Thomson, David J.	354, 450	Tracy, LaRee	531	Turner, Katharine	626	Douglas	
Thornton, Timothy	540, 561, 648	Traiger, Elizabeth	264	Turner, Ralph M.	225	Vangala, Sitaram	246
Thurston, Sally W.	297	Tran, Bac	78	Tymofyeyev, Yevgen	635	Vanicek, Jennifer	676
Tian, Hong	191	Tran, Lesa	40	Tyner, Samantha	432	Vankov, Emilian	576
Tian, Hong	371	Tran, Tan V.	552	Tyson, David	141	Vannucci, Marina	4, 512, 601,
Tian, Lili	500	Trangucci, Robert	120	Tzamourani,	79		668
Tian, Lin	688	Trapido, Edward J.	689	Panagiota		Vansteelandt, Stijn	67, 401
Tian, Lu	219, 473, 550	Traskin, Mikhail	11	Tzeng, Chyng-Shyan	699	Varadhan, Ravi	13, 322
Tian, Weizhong	553	Tredick, Catherine	675	Tzeng, Jung-Ying	5, 55, 558,	Varshney, Kush	468
Tian, Xin	156, 475	Trikalinos, Thomas	59		651	Vatanpour, Shabnam	555
Tian, Yahui	548	Tripathi, Arvind	193	Tzeng, ShengLi	253	Vats, Dootika	463, 502
Tian, Ye	298	Tripathi, Ram	83, 129, 203	Tzontcheva, Anjela	617	Vaughan Sarrazin,	308, 377
Tian, Ying	233	Tripodis, Yorghos	249	Ueshima, Hirotsugu	136	Mary Vaughan, David	317
Tian, Yiqing	263	Trippa, Lorenzo	437	Ugander, Johan	525	Vaver, Jon	582
Tibshirani, Rob Tibshirani, Ryan	50, 190, 698 50, 74	Trites, Andrew W. Trosset, Michael	302 547	Ukraintseva, Svetlana Ullman, Natalie L.	648 128, 202	Veenstra, David L.	308, 377
Joseph	50,74	Trottini, Mario	684	Umbach, David M.	554	Veeraraghavan,	508, 577
Tien, Pao-Lin	23	Troxel, Andrea	187	Unangst, Jennifer	541	Ashok	504
Tighiouart, Mourad	372,658	Truong, Young	481	Unfried, Alana	441	Vegella, Patti	296
Tilmon, Sandra	676	Tryputsen, Volha	360	Upchurch, Leo	176	Veillette, Jim	129, 203
Ting, Chee-Ming	89	Tsai, Chih-Chun	612	Upfill-Brown,	554	Velilla, Santiago	142
Ting, Daniel	239	Tsai, Hsin-Nan	612	Alexander	551	Velleman, Paul	240
Tingley, Martin	32	Tsai, James	269	Ursano, Robert	296	Velu, Raja	683
Tipton, John	91, 302	Tsai, Kao-Tai	88	Usher, Therri	654	Ventura, Ilana	369
Tissier, Renaud	359	Tsai, Kao-tai	324	Usman, Iram	36	Ventura, Samuel	112
Tiwari, Ram	16, 657	Tsai, Kuenhi	191, 435	Uyttendaele, Nathan	178	Ventura, ValÈrie	261
To, Nhien	536	Tsai, Meng-Yuan	131	Vaidyanathan,	158	Ventz, Steffen	437
Todd, Jonathan	67	Tsai, Rung-Ching	131	Ramnath		Ver Hoef, Jay	129, 203
Todd, Susan	372	Tsai, Shin-Fu	533	Vaish, Akhil	634	Veraverbeke, Noel	518
Todem, David	193	Tsai, Shin-Fu	533	Valdes Guerra,	38	Verbeke, Geert	523
Todorov, Viktor	49	Tsai, Tzong-Ru	660	Marcela		Vermeulen, Karel	67
Toh, Darren	125	Tsai, Yi-Fang	255	Valente, Ashlee	534	Vernet, Elodie	392
Tokdar, Surya	534	Tsao, Claire L.	368	Valeri, Linda	38	Verrill, Steve	255
Tokle, Joshua	413	Tsao, Min	347	Valverde, Roberto	445	Vershynin, Roman	87
Tolbert, Paige E.	603	Tsay, Ruey	334	Van Bever, Germain	283	Verzi, Stephen	542, 691
Toledano, Alicia	249	Tsay, Victoria	436	van Buuren, Stef	678	Vestal, Brian	128, 202
Tolkoff, Max	354, 450	Tseng, Chi-hong	246	Van Der Cruijsen,	21	Vettori, Sabrina	591
Toll, Alice	488, 563	Tseng, George C.	168, 555	Carin	227 402	Vidyashankar, Anand	71, 372, 684
Tollar, Eric	293	Tseng, Yi-Kuan	156	van der Laan, Mark	227, 402, 539	Viele, Kert	357
Tolliver, Kevin	409	Tsetsos, Fotis	248	Johannes		Vienna, John D.	104, 321
Tom, Tamara	308, 377	Tsiatis, Anastasios	702	van der Pas,	492	Vierkant, Robert Alan	12
Toman, Blaza	341	Tsokos, Chris P.	38, 136, 315,	Stephanie	140,202	Vigo , M. Isabel	684
Tonda, Tetsuji	697	Teopolis Dev la	323	van der Vaart,	148, 392,	Vilhuber, Lars	411,640
Tong, Cecilia	503	Tsonaka, Roula	359,661	Aad Van Domelen,	421, 492, 663 554	Vincent, Kyle Vinci, Giuseppe	21, 317 261
Tong, Christopher	372	Tsong, Yi	260, 550, 658	van Domeien,	224	vinci, diuseppe	201

Name	Session	Name	Session	Name	Session	Name	Session
Vishnuvajjala, R.	188	Wang, Chaolong	648	Wang, Lu	416, 523	Wang, Yi	191
Lakshmi		Wang, Chen	436	Wang, Lu	372	Wang, Yifan	535
Visser, Susanna	688	Wang, Chenguang	13	Wang, Luyang	193	Wang, Yifan	420
Vock, David	174, 184,	Wang, Chen-Pin	539	Wang, Mei-Cheng	364, 499,	Wang, Yinding	175, 271
	270, 425, 539	Wang, Chi	312		588, 641,	Wang, Ying	261
Vockley, Joseph G.	166	Wang, Ching-Yun	367		672, 697	Wang, Yingchuan	656
Voge, Natalia	175, 271	Wang, Chong	130, 533	Wang, Mengdi	258	Wang, Yining	50
Vogel, Robert	374	Wang, Christina Dan	49	Wang, Min	354, 450	Wang, Yong	74
Volaufova, Julia	353, 449	Wang, Chun	152	Wang, Ming	234, 507, 696	Wang, Yong	687
Volfovsky, Alexander	490	Wang, Cong	143	Wang, Mingjin	532	Wang, Yuan	288
Volgushev, Stanislav	31, 518	Wang, Cong	553	Wang, Naisyin	470, 477	Wang, Yuanjia	265, 416,
Volinsky, Chris	294	Wang, Danxin	505	Wang, Nancy	590		418, 473, 579
Vollmer, Lauren N.	628	Wang, Deli	259, 325, 546	Wang, Nanwei	626	Wang, Yu-Bo	511
von Brzeski, Vadim	58, 373	Wang, Dewei	318, 367, 652	Wang, Pan	78	Wang, Yuedong	611
Voorman, Arend	554	Wang, Dong	587,604	Wang, Panpan	359	Wang, Yueyan	78
Voss, Erica	15	Wang, Dong	481	Wang, Pei	9	Wang, Yulei	608
Voyer, Robert	258	Wang, Dong	431	Wang, Qian	5	Wang, Yunfei	674
Vrtilek, Saeqa	263	Wang, Dongliang	186	Wang, Qin	193, 309, 378	Wang, Yunfei	657
Vsevolozhskaya, Olga	248	Wang, Fang	34	Wang, Qin	553	Wang, Yuyan	258
Vsevolozhskaya, Olga	648	Wang, Fangpo	182	Wang, Qing	498	Wang, Zengri	611
Vu, Duy Q.	289	Wang, Fei	677	Wang, Qinjun	143	Wang, Zheyu	28, 523
Vu, Vincent	553	Wang, Fei	308, 377	Wang, Quanli	484	Wang, Zhong	651
Waagepetersen,	48, 702	Wang, Fei	523	Wang, Rong	48, 702	Wang, Zhonglei	624
Rasmus		Wang, Fei	599	Wang, Rui	533	Wang, Zuoheng	651
Waclawiw, Myron A.	482	Wang, Fulton	126	Wang, Rui	539	Warasi, Md Shamim	652
Waddell, Adrian	257	Wang, Guannan	92	Wang, Shan	607	Sarker	
Waernbaum,	330	Wang, Guoshen	128, 202	Wang, Sheng	308, 377	Ward, Michael M.	498
Ingeborg		Wang, Hao	301	Wang, Sheng	246	Waring, Damon	255
Wager, Stefan	226	Wang, Haonan	287	Wang, Shiyu	79	Warnick, Ryan	512
Wagner, James	34	Wang, Hong	188, 500	Wang, Shuang	407, 695	Warr, Richard	140
Wahed, Abdus	183	Wang, Hong	312	Wang, Shubing	260	Warr, Richard	179
Wainwright, Martin	622	Wang, Hong	549	Wang, Sijian	372	Warren, John J.	554
Wakefield, Jon	48, 102, 174,	Wang, Honggang	309, 378	Wang, Suojin	92	Wasserman, Larry	71,74
Watcherey John	270, 351,	Wang, Hongjun	83	Wang, Tonghui	553	Wasserstein, Ronald	515
	483, 647	Wang, Hongyuan	372	Wang, Wanjie	190, 573	Waterhouse, Lynn	129, 203, 418
Waken, Robert	264	Wang, Huijing	653	Wang, Wanjie	465	Waterman, Michael	105
Waldron, Levi	343	Wang, Huixia Judy	344, 403, 498	Wang, Wei	319	Wathen, Kyle	45, 505
Waldron, William	309, 378, 649	Wang, Jane-Ling	156, 288	Wang, Weichen	311, 334	Watson Hodge,	309, 378
Walejko, Gina	361, 413	Wang, Jiali	89	Wang, Wen	308, 377	Domonique	505,570
Walke, Jeni	29	Wang, Jiangyan	92, 685	Wang, Wenping	193	Watson, David	103
Walker, Michael	140	Wang, Jiebiao	428	Wang, Wenyi	19, 244	Watson, Gregory	490, 601
Wallace, Kristin	644	Wang, Jin	123, 229	Wang, Whedy	44	Weakley, Jessica	554
Wallace, Meredith	653	Wang, Jin	692	Wang, William W.B.	191	Weare, Jonathan	52
Wallach, Hanna	433	Wang, Jing	86	Wang, Xia	305, 354,	Weaver, Brian P.	568
Wallentin, Fan	252	Wang, Jing	345	vvarių, ria	450, 608	Weaver, Jerry	372
Waller, Lance	294, 538,	5, 5	552	Wang, Xiang	396	Webb, Amy	505
Wallel, Lalice	601, 603, 644	Wang, Jingshen		Wang, Xianlong Sean	9	Webb, Ariel	
Walsh, Bernard	418	Wang, Jue Wang, Junhui	608	Wang, Xiao	553	Webb, Aller Webber, Mayris	487, 562 554
Timothy	410	.	433, 514	5,		Webb-Robertson,	
Walsh, Daniel	616	Wang, Junhui	47	Wang, Xiao	544		61
	646	Wang, Junyan	263	Wang, Xiaofei	65	Bobbie-Jo	404
Walsh, Eileen M.	554	Wang, Kaibo	140	Wang, Xiao-Feng	87	Webb-Vargas, Yenny	484
Walsh, Rachael	690	Wang, Ke	173	Wang, Xiaohui	40, 323	Weber, Judith L.	175, 271
Walther, Guenther	161	Wang, Ketong	496	Wang, Xiaojing	535, 589	Weber, Marc H.	521
Walton, Daniel	419	Wang, Lan	353, 449,	Wang, Xiaomu	263	Weber, Victoria	366
Wan, Chi	176		588, 607	Wang, Xiaoyue	124	Weber-Gasparoni,	554
Wan, Fei	10, 174, 270	Wang, Li	556	Wang, Xin	325, 633	Karin	
Wan, Lijie	174, 270	Wang, Li	266	Wang, Xin	78	Webster, Bruce	79,679
Wan, Phyllis	578	Wang, Lianming	80, 357	Wang, Xinhui	433	Wee, Christina	75
Wan, Sabrina	324	Wang, Lifan	309, 378	Wang, Xinlei (Sherry)	253	Weedon-Fekjaer,	76
Wang , Charlotte	558	Wang, Lijia	356	Wang, Xu	373	Harald	
Wang , Lingxiao	483	Wang, Lily	18, 92, 470,	Wang, Y. Samuel	547	Weeks, Daniel E.	420
Wang, Anran	504		634	Wang, Y.X. Rachel	105	Weerahandi, Sam	372, 537
Wang, Bei	128, 202	Wang, Lin	659	Wang, Yan	183, 430, 539	Wegelin, Jacob	193
Wang, Bei	245	Wang, Linbo	523	Wang, Yan	129, 203, 691	Wegkamp, Marten	47
Wang, Boxiang	696	Wang, Liqun	220, 317	Wang, Yanqing	503	Wehbe, Leila	230
Wang Channaul lin	200 279	Wang Lu	02,202	Wang Vao	500	Wai Halan	00

92, 202

Wang, Yao

599

Wei, Helen

88

Wang, Chanpaul Jin

309, 378

Wang, Lu

Name	Session	Name	Session	Name	Session	Name	Session
Wei, LJ	473	Whiteside, Mary	373	Wolf, Robert	398	Wu, Yichao	347, 353, 449
Wei, Lynn	659	Whitmore, G.A.	520	Wolfe, Douglas	497	Wu, Yilei	53
Wei, Peng	350, 353, 449	Whitney, David	557	Wolfe, Patrick J.	670	Wu, Ying Nian	514
Wei, Ran	263	Whitt, Ward	113	Wolfinger, Russ C.	595	Wu, Yuehui	437
Wei, Ran	41	Wick, Jo	73, 185, 487,	Wolford, Monica	358	Wu, Yujun	324
Wei, Rong	77,645		562	Wolpert, Robert	684	Wu, Yun-Jhong	53, 655
Wei, Shaoceng	3	Wickham, Charlotte	424	Wolter, Kirk	35, 77, 645,	Wu, Zhenke	408
Wei, William W.S.	489	Wickham, Hadley	158, 306,		676	Wu, Zhijin	105
Wei, Wutao	552	,	CE_07C	Wong, Conroy	503	Wu, Zizhen	365
Wei, Ying	254, 666	Wickramasinghe,	357	Wong, Philip	173	Wulfhorst, J.D.	445
Wei, Ying	344, 666	Lahiru		Wong, Weng Kee	138, 165, 246	Wynn, Gary	296
Wei, Ying	666	Wiens, Brian	60	Wong, Wing Hung	130, 692	Wyse, Jessica	645
Wei, Yingying	254	Wiens, Douglas	165	Woo, Emily Jane	372	Xi, Dong	60, 526
Wei, Yu-Chung	320	Wierman, John	490	Woo, Yong Ming	423	Xia, Amy H.	677
Weidle, Paul J.	177	Wierzbicki, Michael	609	Jeffrey		Xia, Xiaomao	264
Wein, Avraham	128, 202	Wiest, Michelle	352	Woo, Young-Je	250	Xia, Yanping	660
Weinberg, Clarice R.	193, 554	Wikle, Christopher K.	114, 150,	Wood, Beverly	240	Xia, Yin	111
Weinstein, John N.	86		264, 576	Wood, Caroline	398	Xiang, Anny H.	174, 270
Weirather, Jason	555	Wiksten, Anna	372	Wood, Sally	421	Xiang, Ding	244
Weisman, Michael	498	Wilbur, Jayson D.	678	Woodard, Dawn	52, 113	Xiang, Jim	368
Weiss, Robert E.	198, 349,	Wilcox, Andrew	173	Woolford, Sam	667	Xiang, Qinfang Steve	312
	362, 601	Wildhaber, Mark L.	471	Worrall, Jason	245	Xiang, Ruoxuan	313
Weissman, Judith	413	Wildi, Marc	643	Wright, Melanie	353, 449	Xiao, Han	355, 476
Wejnert, Cyprian	361	Wilding, Gregory	652	Wright, Stephen E.	316	Xiao, Luo	20, 174, 270
Weko, Charles	326	Wilford, John	496	Wright, Tommy	606	Xiao, Wang	613
Weldeselassie, Yonas	183	Wilke, Ralf Andreas	218	Wu , Cen	357	Xie, Diqiong	372
Ghebremichael		Wilkins, Kenneth	38, 175, 271,	Wu, Beilei	260	Xie, Diqiong	657
Weller, Grant	32, 643		597	Wu, Changbao	299	Xie, Hui	187
Wellner, Jon August	148, 299	Wilkinson, Anna	492	Wu, Chengqing	412	Xie, Jiaming	607
Wells , Martin	600	Wilkinson, Leland	11	Wu, Chih-Hsien	75, 554	Xie, John	368
Wells, Christine	606	Wilkinson, Robert G.	217	Wu, Colin O.	156, 475	Xie, Lian	91
Welsh, Alan H.	662	Willard, Brandon	244	Wu, Dongfeng	503	Xie, Minge	339, 400
Welty, Leah J.	530	Williams, D. Keith	128, 175,	Wu, Donghui	269	Xie, Sharon X.	3, 308, 367,
Welvaert, Marijke	364		202, 271	Wu, Fan	176		377, 500
Wen, Meggie	692	Williams, Jacqueline	434	Wu, Fan	346	Xie, Wangang	372, 701
Wen, Shihua	160, 324,	Williams, Jonah	444	Wu, Hao	350, 407	Xie, Weiyi	418
	372, 658, 680	Williams, Matthew	137	Wu, Hao-Tian	535	Xie, Yunlong	523
Wen, Xiaoquan	432	Williamson, Forrest	677	Wu, Hulin	608	Xie, Yuxiang	128, 202
William		Williamson, Tyler	236	Wu, Jeffrey	439	Xie, Zhiheng	554
Wen, Yujin	264	Willis, Amy	578, 671	Wu, Jian Rong	610	Xie, Zidian	533
Wendelberger, James		Wilmoth, John	151	Wu, Jincao	149, 596	Xin, Lu	154
Wendelberger,	83	Wilson, Alyson	263, 370,	Wu, Jingwei	431	Xing, Chao	350
Joanne			454, 575	Wu, Joseph	85, 372	Xing, Eric	157
Weng, Chin-Fang	605	Wilson, Ashia	54	Wu, Michael C.	18, 420, 431,	Xing, Fei	246
Weng, Ruby Chiu-	589	Wilson, Brigid	132		651	Xing, Guan	350
Hsing		Wilson, Jeffrey	128, 202	Wu, Mingqi	612	Xing, Haipeng	173, 373, 489
Wertz, Ingrid	193	Wilson, Stephen	164, 531	Wu, Pan	356	Xing, Li	603
West, Brady T.	63, 68, 426	Windle, Jesse	4	Wu, Pei-Shien	528	Xinping, Cui	254, 543
West, Grace	42	Windle, Richard	426	Wu, Peng	418	Xiong, Chengjie	3, 175, 271
West, Mike	395, 591, 685	Wineinger, Nathan E.	611	Wu, Pingsheng	554	Xiong, Cui	178
Westgate, Philip	702	Winkler, William E.	112, 459	Wu, Rongling	651	Xiong, Momiao	359, 555
Westling, Ted	410, 627	Winquist, Andrea	603	Wu, Rongning	310, 532	Xiong, momiao	420
Wey, Andrew	697	Wirjanto, Tony	318	Wu, Samuel	689	Xu, Dandan	149
Wheeler, David	73, 364, 603	Wise, Scott	140	Wu, Sheng	138	Xu, Gongjun	152, 588, 641
Wheeler, Matthew	173, 534	Wishart, Justin	692	Wu, Siqi	47	Xu, Hang	181
Wheldon, Mark	503	Wisniewski, William	423	Wu, Song	193, 359	Xu, Hongyan	540
Whidden, Chris	354, 450	Wisniowski,	151	Wu, Tianshuang	195	Xu, Huiping	631
Whitaker, Heather J.	183	Arkadiusz	6- - - - - - - -	Wu, Tong Tong	76	Xu, Jason	168
White, Andrew	250, 488, 563	Wisnowski, James	CE_17C	Wu, Tung-Lung	200	Xu, Jiajun	193
White, Ian R.	605	Wit, Ernst C.	4	Wu, Wei Biao	476	Xu, Jiajun	128, 202
White, Kevin P.	124	Witkiewitz, Katie	319	Wu, Weichi	419	Xu, Jialin	700
White, Matthew	3, 500	Witt, Claudia	417	Wu, Wenbo	43	Xu, Jie	71, 372
Thomas		Witten, Daniela	31, 50, 190,	Wu, Wensong	177, 695	Xu, Jin	259
White, Michael	284		504, 548	Wu, Xiao	145	Xu, Jin	178, 607, 701
White, Staci	302	Wittes, Janet	636	Wu, Xingwei	172	Xu, Jing	233
Whiteley, Nick	198	Wolcott, Michiko	586	Wu, Yanhong	684	Xu, Ke	651
		Wolf, Christopher	646	1		1	

646

Wolf, Christopher

Name	Session	Name	Session	Name	Session	Name	Session
Xu, Kevin	309, 378	Yang, Jie	193	Yin, Michelle	413	Yuan, Ying	337, 353,
Xu, Kun	177	Yang, Jing	499	Yin, Qiannan	123	-	449, 644
Xu, Lei	103, 369	Yang, Jin-Rong	643	Yin, Xiangfan	699	Yue, Lilly	121, 188
Xu, Mengyu	476	Yang, Lijian	74, 92, 135,	Yin, Xiangrong	264	Yuen, Robert	91, 176
Xu, Ping	420		432	Yoo, Jae Keun	132	Alohimakalani	
Xu, Qiang	412	Yang, Ling	639	Yoo, Seungyeul	9	Yung, Godwin	248
Xu, Rengyi	700	Yang, Miao	685	Yoo, Willliam Weimin	392	Yung, Yiu-Fai	CE_25C
Xu, Ronghui	117	Yang, Miao	135	Yoo, Woo-Hyun	250	Zadrozny, Peter	169, 310
Xu, Siyan	86	Yang, Michael	79, 444	Yoo, Yun Joo	359	Zahn, Doug	405, CE_40C
Xu, Tianlei	350	Yang, Peiling	577	Yoon, Frank	94, 122, 208,	Zalsha, Shalima	443
Xu, Xiaojian	165	Yang, Ping	546		275, 382,	Zamar, Ruben	318, 614
Xu, Xinyi	263	Yang, Quanhe	129, 203		391, 455,	Zang, Pengfei	334
Xu, Xuesheng	193, 554	Yang, Shu	319, 580, 624		493, 564, 628	Zang, Yong	85
Xu, Ya	582	Yang, Si	492	Yoon, Soweon	287	Zangeneh, Sahar	129, 203
Xu, Yanxun	149	Yang, Su	373	You, Cheng	542	Zaretski, Russell	439
Xu, Yaoyao	372	Yang, Tao	175, 271	You, Jiashen	423, 634	Zaslavsky, Alan	296
Xu, Yihuan	639	Yang, Wen-Hsi	496, 576	You, Zhiying	533	Zaslavsky, Boris	325
Xu, Ying	420	Yang, Xiting	231	Youk, Ada	262	Zaykin, Dmitri	248, 648
Xu, Yingzi	309, 378	Yang, Yandan	266	Younes, Laurent	110	Zee, Jarcy	3, 367, 697
Xu, Yuhang	135	Yang, Yang	79, 360	Young, Derek	257	Zeger, Scott L.	631
Xu, Yunling	188	Yang, Ye	145	Young, Jessica	67, 233, 315	Zeig-Owens, Rachel	554
Xu, Zhenzhen	659	Yang, Yi	696	Young, Jill	655	Zeldow, Bret	425
Xu, Zhiheng	596	Yang, Ying	121, 188	Young, Linda J.	137	Zelevinsky, Katya	398
Xue, Kaijie	288	Yang, Yuchen	264	Young, Randal	554	Zelnick, Leila	483
Xue, Lan 89, 90, 91, 92	2, 135, 193,	Yang, Yuhong	547	Young, Sarah	353, 449	Zelterman, Daniel	260
194, 195, 196, 197, 198,		Yang, Zhengyu	136	Young, William	72	Zeng, Bilin	143, 318
201, 261, 262, 263, 264,	, 265, 266,	Yang, Zhuoran	326	Youngblood, Marston	194	Zeng, Donglin	18, 168, 194,
267, 268, 269, 372, 373,	, 374, 375,	Yang, Zijiang	615	Yousefi, Kasra	555		416, 473,
376, 438, 439, 440, 441,	, 442, 443,	Yankey, David	35, 541	Yu, Alice	445		579, 697
444, 445, 446, 447, 448,		Yao, Bin	80	Yu, Bin	47, 154, 221,	Zeng, Ji	173
552, 553, 554, 555, 556,		Yao, Fang	262, 288		461, 581	Zeng, Leilei	495
559, 560, 561		Yao, Jianfeng	43	Yu, Binbing	549, 617	Zeng, Lingmin	549, 617
Xue, Lingzhou	614	Yao, Lili	443	Yu, Chang	266	Zeng, Wei	35
Xue, Qian-Li	76	Yao, Norman Ying	372	Yu, Ching-Ray	372, 418, 496	Zeng, Xianbin	87
Xue, Wei	555	Yao, Qiwei	625	Yu, Dengdeng	131	Zeng, Yaohui	429
Xue, Wengiong	360	Yao, Ruji	372	Yu, Fei	125	Zeng, Yue	90
Xue, Xiaogiang	39	Yao, Xin	195	Yu, Feng	411	Zerom, Dawit	142
Xue, Zhangxin	418	Yao, Yao	372, 617	Yu, Guan	126	Zha, Kathy	422
Xun, Xiaolei	372	Yao, Yonggang	CE_19C	Yu, Hongjian	78	Zhan, Jia (Joyce)	357
Yajima, Masanao	235, 311	Yap, John	44	Yu, Hua	233	Zhang, Anderson Ye	331
Yamada, Hiroshi	263	Yashin, Anatoliy	648	Yu, Kaixian	190	Zhang, Angang	655
Yamamoto, Tomohisa	38	Yau, Chun Yip	553	Yu, Kebing	193	Zhang, Anru	311, 336
Yan , Jun	641	Yavuz, Idil	25	Yu, Lan	457	Zhang, Bailey	296
Yan, Guofen	597	Yazici, Berna	189,613	Yu, Lili	594	Zhang, Bin	511
Yan, Qi	420, 540	Ye, Chao	19	Yu, Menggang	372	Zhang, Bin	345
Yan, Xiaodong	535	Ye, Han	113	Yu, Philip L.H.	181, CE_25C	Zhang, Bingzhi	88, 550
Yan, Ying	188	Ye, Jenny	617	Yu, Tao	18, 180	Zhang, Bohai	182
Yan, Ying	495	Ye, Jun	249	Yu, Tinghui	658	Zhang, Chao Beatrice	443
Yan, Yuan	674	Ye, Lei	262	Yu, Wanchunzi	544	Zhang, CHI	82
Yan, Zhifei	254	Ye, Shuyun	418, 555	Yu, XIAOLI	495	Zhang, Chi	420
Yan, Zhiwu	192	Yeager, Todd	86	Yu, Yan	656	Zhang, Chong	53
Yanagimoto, Takemi	263	Yee, Chia Chye	244	Yu, Yanjia	547	Zhang, Chunming	18
Yang, Zhengyu	652	Yeh, Fawn	194	Yu, Yao	372	Zhang, Cun-Hui	336
Yang, Bo	62, 546	Yen, Tso-Jung	696	Yu, Yi	89	Zhang, Cun-Hui	87, 119
Yang, Bo	372	Yenigun, Deniz	357	Yu, Zhaoxia	661	Zhang, Donghui	427
Yang, Can	5	Yeung, Ka Yee	72	Yu, Zhe	512, 587	Zhang, Fangyuan	168
Yang, Dake	193	Yi, Bingming	699	Yu, Zhinuan	412	Zhang, Grace	354, 450, 659
Yang, Dan	587	Yi, Congrui	696	Yuan, Ao	30, 246	Zhang, Guangyu	234, 450, 059
Yang, Dana	498	Yi, Grace		Yuan, Jason	233	Zhang, Guangyu Zhang, Haimeng	314
J .	498 68, 411, 413,		327, 477				
Yang, Daniel		Yi, Nengjun	305	Yuan, Jiacheng	372	Zhang, Han	609
Vang Hanfang	689 346	Yildiz, Dilek	134	Yuan, Mengdie	30	Zhang, Hao	591,687
Yang, Hanfang	346	Yin, Guosheng	42, 546,	Yuan, Miao	200	Zhang, Hao Helen	90, 288
Yang, Harry	549		CE_08C	Yuan, Ming	90, 111	Zhang, Heping	470,604
Yang, Hong-Ding	314	Yin, JingJing	374, 497, 500	Yuan, Qingcong	264	Zhang, Hong	100 101
Yang, Hui	649	Yin, Jun	701	Yuan, Shuai	85	Zhang, Hongmei	198, 421
Yang, Huyuan	233	Yin, Lixuan	363	Yuan, Wenlong	335	Zhang, Hongyang	318, 614

Name	Session	Name	Session	Name	Session	Name	Session
Zhang, Jenny	406	Zhang, Ying	194	Zheng, Rong	430	Zhu, Hongtu	604
Zhang, Jiajia	175, 271, 644	Zhang, Ying	194	Zheng, Tian	334, 410,	Zhu, Hongxiao	20, 365
Zhang, Jian	183, 430	Zhang, Yiwei	504		468, 637	Zhu, Ji	53, 91, 309,
Zhang, Jiaqi	632	Zhang, Yiwen	428	Zheng, Wei	260		346, 378,
Zhang, Jinfeng	190	Zhang, Yong	45, 701	Zheng, Wei	144		461, 473,
Zhang, Jing	345, 520	Zhang, Yongli	673	Zheng, Wenying	131		504, 548,
Zhang, Jing	364, 424	Zhang, Yuan	548, 670	Zheng, Zemin	309, 378		655, 670
Zhang, Jingyi	431	Zhang, Yuan	350	Zhong, Bob	505	Zhu, Jiangxiu	425
Zhang, Jin-Ting	128, 202,	Zhang, Yue	136	Zhong, Jinglin	577	Zhu, Jiawen	193
	309, 378, 625	Zhang, Yue	37	Zhong, John	357, 369	Zhu, Jun	9
Zhang, Jun	136	Zhang, Yujia	428	Zhong, Ping-Shou	107, 130	Zhu, Junfei	652
Zhang, Jun	188	Zhang, Yukun	236	Zhong, Rui	86	Zhu, Min	347
Zhang, Junyi	588	Zhang, Yuping	195	Zhong, Sheng	18, 55	Zhu, Ming	86
Zhang, Kai	309, 378, 465	Zhang, Zach	91	Zhong, Wei	345, 633	Zhu, Mu	53, 154
Zhang, Kai	647	Zhang, Zhe-George	612	Zhong, Wen	189	Zhu, Qiaohao	688
Zhang, Kathy	233	Zhang, Zhen	129, 203	Zhong, Wenxuan	514	Zhu, Wei	6
Zhang, Kui	193	Zhang, Zhen	89	Zhong, Yuna	129, 203	Zhu, Xiaohong	647
Zhang, Lan	334, 467, 509	Zhang, Zhengjun	287, 334, 414	Zhou, Bo	668	Zhu, Xuwen	638
Zhang, Lanju	62, 372, 546	Zhang, Zhengwu	650	Zhou, Bu	128, 202	Zhu, Yifang	349
Zhang, Lei Zhang, Lin	129, 203	Zhang, Zhenzhen	314	Zhou, Chunxiao	30	Zhu, Yiliang Zhu, Ying	424 103
Zhang, Lin	608	Zhang, Zhiwei	188	Zhou, Gongfu	259		
Zhang, Lin	20	Zhang, Zugui	75	Zhou, Haibo	495 74	Zhu, Yitan Zhu, Yuda	229 372
Zhang, Linjun	311	Zhao, Bojuan Zhao, Hong	131	Zhou, Haiming Zhou, Hanzhi		Zhu, Yuda Zhu, Yun	372
Zhang, Linlin Zhang, Lixin	668	, 5	122	Zhou, Hanzhi Zhou, Harrison	167, 494	Zhu, Yunzhang	47
Zhang, Long	592 689	Zhao, Hongyu	5, 548	Zhou, Helen	331, 336 416	Zhu, Zhengyuan	78, 251
Zhang, Min	5	Zhao, Huaqing Zhao, Jian	139 699	Zhou, Hong	30	Zhuang, Rui	611
Zhang, Min Zhang, Nan	700	Zhao, Jing	594	Zhou, Hong Zhou, Hua	407, 504	Zhuo, Bin	124, 372
Zhang, Nan	181	Zhao, Jing Zhao, Jing	549	Zhou, Jack	121, 188	Zidek, James	116, 222,
Zhang, Nanhua	136	Zhao, Jiwei	234	Zhou, Jianhui	42, 193, 368,	ZIGCR, James	247, 302
Zhang, Pengyue	554	Zhao, Jun	259, 368	Zhou, Jiannui	42, 195, 500, 678	Ziegler, Laura	529
Zhang, Peter	145	Zhao, Lili	144	Zhou, Jihao	435	Zigler, Corwin	477, 628
Zhang, Qian	353, 449	Zhao, Linda	119, 465	Zhou, Julie	165	Zimmer, Alec	538
Zhang, Qiaoya	309, 378	Zhao, Meng	262	Zhou, Kefei	325	Zimmer, Stephanie	251
Zhang, Qing	174, 270	Zhao, Ni	420	Zhou, Lei	371	Zimmer, Zachary	30
Zhang, Qing (Cathy)	645	Zhao, Peng-Liang	617	Zhou, Li	693	Zimmerman, Dale	129, 203
Zhang, Qunfang	349	Zhao, Qing	372	Zhou, Mai	28	Zimmerman, Jeffrey	533
Zhang, Shu	435	Zhao, Qingyuan	33	Zhou, Ming	44	Zimmerman, Nicole	440
Zhang, Shuguang	141	Zhao, Sen	309, 378	Zhou, Naihui	38	Zink, Richard	85, 437, 595
Zhang, Shunpu	193	Zhao, Shanshan	407	Zhou, Qin	153, 555	Zipunnikov, Vadim	20, 308, 377
Zhang, Tianyang	527	Zhao, Shiwen	72, 313	Zhou, Qingning	193	Zohar, Sarah	337, 372
Zhang, Tingting	123	Zhao, Sihai	119, 540, 651	Zhou, QUAN	29	Zolot, Alex	436
Zhang, Tingting	552	Zhao, Wandi	532	Zhou, Renke	187	Zong, Ping	444
Zhang, Tong	87	Zhao, Xinggiu	327	Zhou, Shouhao	616	Zotti, Allison	361
Zhang, Wei	68, 308, 377	Zhao, Yan	42	Zhou, Shuheng	126, 651	Zou, Changliang	329
Zhang, Wei	550	Zhao, Yang	44	Zhou, Sichen	489	Zou, Chenchen	195
Zhang, Weimin	356	Zhao, Yang	144	Zhou, Weiqiang	9	Zou, Fei	26
Zhang, Wenwen	677	Zhao, Yanli	658	Zhou, Wen	193, 195, 660	Zou, Hui	369, 696
Zhang, Xiang	407	Zhao, Yi	89, 623	Zhou, Wenxin	193	Zou, Jian	131
Zhang, Xianyang	476	Zhao, Yichuan	186, 346,	Zhou, Xiang	124	Zou, Jingjing	122
Zhang, Xiaoke	288		347, 473	Zhou, Xiao-Hua	28, 253, 308,	Zou, Kelly H.	1, 307, 418
Zhang, Xiaoxi	372	Zhao, Yihua	435		333, 377, 523	Zou, Nan	242
Zhang, Xingyou	690	Zhao, Yingqi	64, 372	Zhou, Yan	327, 432	Zou, Tao	683
Zhang, Xinjian	174, 270	Zhao, Yinshan	193	Zhou, Yijie	62, 701	Zou, Yubo	198
Zhang, Xinyu	651	Zhao, Yize	26	Zhou, Yong	431	Zubovic, Yvonne	40, 694
Zhang, Xinzhi	597	Zhao, Yue	47	Zhou, Yuzhen	521	Zucker, David	661
Zhang, Yafeng	639	Zhao, Yufan	259, 372	Zhou, Zhou	419, 475	Zuo, Chandler	105
Zhang, Yan	244	Zhao, Yunpeng	53, 326	Zhu, Bin	414		
Zhang, Yang	192	Zhao, Zhen	35, 493, 541	Zhu, Bin	348		
Zhang, Yi	425	Zhao, Zhigen	615	Zhu, Di	267		
Zhang, Yi	85	Zhen, Boguang	281, 462	Zhu, Haiyuan	145		
Zhang, Yichi	702	Zheng, Cheng	539, 681	Zhu, Hong	187		
Zhang, Yilong	363	Zheng, Cheng	45, 701	Zhu, Hongjian	372, 635		
Zhang, Yimin	189	Zheng, Faye	547	Zhu, Hongjie	659		
Zhang, Yin	678	Zheng, Guoguo	128, 202	Zhu, Hongtu	26, 249, 282,		
	701	Zheng, Jianfei			375, 415, 587	1	



More information: www.amstat.org/jsm2016

SEE YOU NEXT YEAR!

Advertisers

American Institutes for Research	118
Annual Reviews	
Berry Consultants	Cover 2
California University, Pennsylvania	164
Cambridge University Press	
Gilead Sciences	Tuesday tab
Minitab	Monday tab
Salford Systems	Cover 3
Stata Corp	Cover 4
Uber	
University of Washington	18
WH Freeman	108

Advisory Committee on Continuing Education

JOHN G. GABROSEK, CHAIR Grand Valley State University

STEVEN MCKAY CURTIS

The Walt Disney Company

MITHAT GONEN Memorial Sloan-Kettering Cancer Center

BRIAN A. HARRIS-KOJETIN Office of Management and Budget

PARTHASARATHI LAHIRI University of Maryland, College Park

AMITA K. MANATUNGA **Emory University**

MARGARET B. SHORT University of Alaska Fairbanks

MAYA R. STERNBERG U.S. Centers for Disease Control and Prevention

JAMES L. ROSENBERG The Pennsylvania State University

HOLLY B. SHULMAN U.S. Centers for Disease Control and Prevention

ASA Continuing Education

RICK G. PETERSON American Statistical Association

ASA Meetings

KATHLEEN PHILLIPS WERT Director of Meetings

AMANDA CONAGESKI Meetings Planner

NAOMI FRIEDMAN, CMP **Meetings** Planner

CHRISTINA LINK, CMP Meetings Planner

American Statistical Association

732 North Washington Street Alexandria, VA 22314-1943 jsm@amstat.org www.amstat.org

2015 JSM Program Committee

2015 JSM PROGRAM CHAIR Peiyong (Annie) Qu University of Illinois at Urbana-Champaign

anniequ@illinois.edu

INTERNATIONAL BIOMETRIC SOCIETY (ENAR)

Olga Marchenko Ouintiles

olga.marchenko @quintiles.com **INTERNATIONAL BIOMETRIC**

SOCIETY (WNAR) Alexander De Leon

University of Calgary adeleon@ucalgary.ca **INSTITUTE OF MATHEMATICAL**

STATISTICS (INVITED) **Igor Pruenster**

University of Torino igor.pruenster@unito.it

Antonio Lijoi University of Pavia lijoi@unipv.it

INSTITUTE OF MATHEMATICAL STATISTICS (CONTRIBUTED)

Donatello Telesca University of California, Los Angeles donatello.telesca @gmail.com

STATISTICAL SOCIETY OF CANADA (SSC)

Angelo Canty McMaster University cantya@mcmaster.ca

INTERNATIONAL CHINESE STATISTICAL ASSOCIATION (ICSA)

Faming Liang Texas A&M University fliang@stat.tamu.edu

INTERNATIONAL INDIAN STATISTICAL ASSOCIATION (IISA)

N. Rao Chaganty Old Dominion University rchagant@odu.edu

KOREAN INTERNATIONAL STATISTICAL SOCIETY (KISS) **Mikyoung Jun**

Texas A&M University mjun@stat.tamu.edu

INTERNATIONAL SOCIETY OF BAYESIAN ANALYSIS (ISBA) Lurdes Y. T. Inoue University of Washington linoue@u.washington.edu

ROYAL STATISTICAL SOCIETY (RSS) Patrick J. Wolfe

patrick.j.wolfe@gmail.com

COUNCIL OF CHAPTERS, ASA Jennifer Broatch Arizona State University jennifer.broatch@asu.edu

LEADERSHIP SUPPORT **COUNCIL, ASA**

Demissie Alemayehu Pfizer, Inc

alemad@pfizer.com **GENERAL METHODOLOGY, ASA**

Xiaotong Shen University of Minnesota xshen@stat.umn.edu

GENERAL METHODOLOGY, ASA Xiaofeng Shao University of Illinois at Urbana-Champaign xshao@illinois.edu

INVITED AND CONTRIBUTED POSTERS

Lan Xue Oregon State University xuel@stat.oregonstate.edu

SECTION ON BAYESIAN STATISTICAL SCIENCE, ASA

Catherine Calder Ohio State University calder@stat.ohio-state.edu

BIOMETRICS SECTION, ASA

Rebecca Hubbard Group Health **Research Institute** hubbard.r@ghc.org

OPHARMACEUTICAL SECTION, ASA Gary Aras

Amgen garas@amgen.com

BUSINESS & ECONOMIC STATISTICS SECTION, ASA

Beth Andrews Northwestern University bandrews@northwestern.edu

GOVERNMENT STATISTICS SECTION, ASA Jenny Guarino

USDOT / FMCSA jenny.guarino@dot.gov

HEALTH POLICY STATISTICS SECTION, ASA

Yuanjia Wang Columbia University yuanjia.wang@columbia.edu

MENTAL HEALTH STATISTICS SECTION, ASA **Nicholas Horton**

nhorton@amherst.edu

SECTION ON NONPARAMETRIC STATISTICS, ASA

Chunming Zhang University of Wisconsin cmzhang@stat.wisc.edu

SECTION ON PHYSICAL & **ENGINEERING SCIENCES, ASA** William Li

University of Minnesota setosa@yahoo.com

QUALITY & PRODUCTIVITY SECTION, ASA

Alix Ann Robertson Sandia National Labs aarober@sandia.gov

SECTION ON RISK ANALYSIS, ASA **Matthew Wheeler** Centers for Disease Control and Prevention mwheeler@cdc.gov

SOCIAL STATISTICS SECTION, ASA

Barbara Downs U.S. Census Bureau barbara.a.downs @census.gov

SECTION ON STATISTICAL **COMPUTING, ASA**

Feng Liang University of Illinois at Urbana-Champaign liangf@illinois.edu

SECTION ON STATISTICAL **CONSULTING, ASA**

Kim Love-Mvers University of Georgia krlove@uaa.edu

SECTION ON STATISTICAL EDUCATION, ASA

Erin Blankenship University of Nebraska eblankenship2@unl.edu

SECTION ON STATISTICAL **GRAPHICS**, ASA

Matt Shotwell Vanderbilt University Matt.Shotwell@ Vanderbilt.edu

SECTION ON STATISTICS IN IMAGING, ASA

Haipeng Shen University of North Carolina at Chapel Hill shenhaipeng@gmail.com SECTION ON STATISTICAL LEARNING AND DATA MINING, ASA

Matt Taddy

University of Chicago taddy@chicagobooth.edu

SECTION FOR STATISTICAL **PROGRAMMERS AND** ANALYSTS, ASA

Michael Carniello Takeda Global Research & Development carmichael_oneill @yahoo.com

SECTION ON STATISTICS AND THE ENVIRONMENT, ASA

Edward L. Boone Virginia Commonwealth University elboone@vcu.edu

SECTION ON STATISTICS IN DEFENSE AND NATIONAL SECURITY, ASA

Jeffrey Solka Naval Surface Warfare Center jeffrey.solka@navy.mil

SECTION ON STATISTICS IN EPIDEMIOLOGY, ASA

Haitao Chu University of Minnesota at Twin City chux0051@umn.edu

SECTION ON STATISTICS IN MARKETING, ASA

Michael Braun Southern Methodist University braunm@smu.edu

SECTION ON STATISTICS IN SPORTS, ASA

University of Central

tmorris2@uco.edu

SURVEY RESEARCH

Daniell Toth

SCIENCES, ASA

METHODS SECTION, ASA

toth.daniell@bls.gov

SECTION ON TEACHING OF

STATISTICS IN THE HEALTH

Jeffrey Szychowski

jszychow@uab.edu

University of Alabama

Seattle, Washington 305

Bureau of Labor Statistics

Tracy Morris

Oklahoma